Date	Game	TV	Time	Transfer 1 Start
NC	JVEMBER			
SUN. SAT. MON.	4 NORTHERN STATE (EXHIBITION) 10 IUPUI 12 UTAH VALLEY STATE	TWS TWS	6 P.M. 7:30 P.M. 7 P.M.	
EA S	SPORTS MAUI INVITATONAL ette, Arizona St., Duke, Illinois, LSU, Oklahoma St.,	. (Maui, Haw		
Mon. Tue. Wed.	 at Chaminade vs. LSU/Oklahoma State vs. Duke/Princeton/III/Ariz. State 	ESPN2 ESPN/ESPNU ESPN/ESPNU	1:30 p.m. 12:30/6 p.m. TBA	
FRI.	30 UW-MILWAUKEE	WMLW	7:30 P.M.	
DE	CEMBER			
Sat. SAT. MON. FRI. SAT.	8 at Wisconsin 15 SACRAMENTO STATE 17 IPFW 21 COPPIN STATE 29 SAVANNAH STATE	ESPN2 TWS TWS TWS TWS	5 p.m. 1 P.M. 7 P.M. 7:30 P.M. 1 P.M.	
JA	NUARY			
THUR. Sun. TUE. SAT. Thur. Sun. SAT. TUE.	 3 PROVIDENCE • at West Virginia • 8 SETON HALL • 12 NOTRE DAME • 17 at Louisville • 20 at Connecticut • 26 DEPAUL • 29 USF • 	TWS TWS TWS ESPN/ESPN2 TWS ESPNU WMLW	8 P.M. 1 p.m. 8 P.M. 1 P.M. 6 p.m. 1 p.m. 7 P.M. 7 P.M.	ONE FOR
FE	BRUARY			
Sat. MON. Sat. Tue. FRI. Wed. SAT. Mon.	 9 at Notre Dame • 12 at Seton Hall • 15 PITTSBURGH • 20 at St. John's • 23 RUTGERS • 	WMLW ESPN ESPN WMLW ESPN ESPN2 TWS ESPN	11 a.m. 6 P.M. 11 a.m. 6:30 p.m. 8 P.M. 6 p.m. 1 P.M. 6 p.m.	STO NT
MA	ARCH			
SAT. TUE. Sat.	1 GEORGETOWN • 4 FLORIDA GULF COAST 8 at Syracuse •	CBS TWS ESPN	1 P.M. 7 P.M. 1 p.m.	
Mar.	12-15 BIG EAST Conference Champ HOME GAMES IN BOLD CAPS PL • Denot	·		
	All Times listed ar	e Central and subj latest schedule in Dmarquet	ect to change. formation visit	AROUETTE
		OUE		41

23

CUBILLAN

10



MARQUETTE 41

EAST

200708

P

MARQU

П

KET

NARQU

70.

ARQUET



BASKETBALL

MARQUETTE

ROCKETS

20

ARQUETT

20

LEN

GUSA

12

E TT

F

-

F

7

The Bradley Center seats nearly 19,000 people and has developed into one of the top playing environments in the nation. Home of the NBA's Milwaukee Bucks, the arena is consistently near capacity for Marquette games, allowing the program to rank among the top 25 in attendance on an annual basis:

131

Team Lounge

The \$31-million AI McGuire Center features a 4,000-seat arena, practice gym, strength & conditioning area, sports medicine center, team offices, locker room and academic center. The newest addition is the Colorado Altitude Training Chamber, the only one of its kind in collegiate basketball. The chamber aids in the development of the strength of a player's lungs

Marquette University men's basketball players compete and train in two of the finest facilities in the nation - the Al McGuire Center and the Bradley Center.





R

Strength & Conditioning Facilities

Colorado Altitude Training Chamber-

1000

X-13 -

Practice Gym

CONTRACTOR OF THE OWNER

Locker Room

Al McGuire Court.

MARQUETTE BASKETBALL 200708

MARQUETTE BASKETBALL

Storied Past and Bright Future	2-3
Al McGuire Center	4-5
BIG EAST Conference	6-7
Individual Instruction	8-9
Strength and Conditioning	
Student-Athlete Performance	12-13
National Media Exposure	14-15
Game Day at Marquette	16-17
Off the Court	
Marquette and the NBA	20-21
Doc Rivers and Dwyane Wade	22-23
After Marguette	24-25
Quality Education	26-27
Milwaukee	28-29
A Family Affair	
2007 Foreign Tour	32-33
Why Marquette?	34

2007-08 MARQUETTE

PLAYERS

Scott Christopherson	
Dominic James	
Maurice Acker	40
Patrick Hazel	41
Dan Fitzgerald	42-43
David Cubillan	
Dwight Burke	
Lawrence Blackledge	
Jerel McNeal	
Wesley Matthews	52-53
Lazar Hayward	
Trevor Mbakwe	
Golden Eagle Profiles	
Ousmane Barro	
Tommy Brice	60

COACHING AND BASKETBALL SUPPORT STAFF

Tom Crean	62-75
Tim Buckley	
Bennie Seltzer	77
Buzz Williams	78
Jason Rabedeaux	
Basketball Support Staff	80-84

2007-08 SEASON INFO

Roster	
Opponents	
BIG EAST Composite Schedule	

MARQUETTE UNIVERSITY University Overview

University Overview	102-100
Athletics	109-113
BIG EAST Conference	

2006-07 IN REVIEW

Season Review	
Statistics Game Box Score	
Season Superlatives	136

MARQUETTE BASKETBALL HISTORY

All-Time Letterwinners	. 138-139
Year-by-Year Results	. 140-149
Year-by-Year Records	150
Year-by-Year Team Statistics	151
All-Time Coaching Records	152
All-Time Series Records	153
Record vs. Nat'l Ranked Opponents	. 154-156
All-Time Postseason Results	
Coaching Records	158
Coaching Honors	159
Marquette In The Polls	160-161
Retired Jerseys	162
All-America Selections	163
Championship History	164-169
NCAA Tournament Records	170-171
NIT Records	172-173
Pepsi Classic History	174-176
Individual Awards	
Hall of Fame Selections	178-179
Season-by-Season Leaders	180-181
All-Time Leading Scorers	182-185
All-Time Leading Rebounders	186-187

All-Time Career Leaders	188
All-Time Season Leaders	189
Single-Game Team Records	190
Single-Game Individual Records	191
Freshman Season Records	192
Sophomore Season Records	193
Junior Season Records	194
Senior Season Records	195
All-Time Honors	196
Bradley Center Records	197-198

MEDIA INFORMATION

Media Information	200
Marquette Radio Network	
Bradley Center	
Tom Crean Summer Camp	
TV/Radio Roster	204

MARQUETTE BASKETBALL INFO.

GENERAL

School City / Zip Code	Milwaukee, WI 53233
Founded Enrollment	
Nickname	
School Colors	Blue & Gold
Arena	
Affiliation	NCAA Division I
Conference	BIG EAST
President	
Interim Director of Athletics	Steve Cottingham
Athletic Department Phone	(414) 288-6303
Ticket Office Phone	(414) 288-GOMU (4666)
Press Row Phone	(414) 227-0580
University Website	www.marquette.edu

TEAM INFORMATION

2006-07 Overall Record	
Home	
Away	
Away Neutral	3-2
Conference Record / Finish	

HISTORY

First Year of Basketball	
All-Time Record	. 1371-859 (.615)
NCAA Tournament Appearances / Last	
NIT Appearances / Last	
Last Postseason Appearance NCAA To	
Result NCAA First Round, Michig	gan State, 61-49

BASKETBALL STAFF

Head Coach	Tom Crean (C. Michigan, 1989)
Record at Marquette	
	Same
Basketball Office Phone	(414) 288-7130

Assistant Coaches:

..... 102-108

Bennie Seltzer (Washington State, 1993) Tim Buckley (Bemidji State, 1986) Buzz Williams (Oklahoma City University, 1994)

Director of Operations-Men's Basketball Jason Rabedeaux (California-Davis, 1988)

Coordinator of Basketball Operations

Brian Barone (Marquette, 2000)

Special Assistant/Event Coordinator ... Barb Kellaher Coordinator of Student-Ath Performance Jayd Grossman Head Strength & Conditioning Coach Todd Smith

Credits: The 2007-08 Marquette men's basketball media guide was written, designed and edited by Scott Kuykendall. Cover concept and graphic design by Tim Raasch. Photo credit to: Dan Johnson, Maggie Casey, Gary Dineen, David Liam Kyle (NBA Photos), Andrew Bernstein (NBA Photos), Victor Baldizon (NBA Photos), Barry Gossage (Houston Rockets), Fernando Medina (Houston Rockets), NBAE/Getty



The 2007-08 campaign, which marks the 91st year of play for Marquette basketball, promises to continue the rich tradition the program long ago established.

Whether played at Marquette Gym, The Auditorium, Mecca or Bradley Center, Marquette basketball has been a model for success, integrity, dedication and a commitment to excellence.

Marquette basketball has and always will be a source of pride for the University, its fans, students and alumni. From its first All-America selection in 1934, Marquette basketball has produced a myriad of great teams and players. Consider the numbers:



- 40 postseason appearances; ninth most among all Division I programs
- Three trips to the Final Four
- 1977 National Championship
- 1970 NIT Championship
- Over 1,300 victories all time
- One of just 17 schools to have won both an NCAA and NIT Championship



- 21 first team All-Americans
- 20 different players have earned 42 berths on all-conference teams in 18 years of conference affiliation
- 52 National Basketball Association (NBA) draft picks

(Baissing

C INTEL

• Five National Coach of the Year honorees

AL MCGUIRE CENTER

Marquette University provides its student-athletes the opportunity to train in one of the nation's elite practice facilities - The Al McGuire Center.



Practice Gym

Marquette Basketball's private full-size practice gym is located on the lower level of the McGuire Center. The practice court is an exact replica of the team's court at the Bradley Center.

Academic Center

The McGuire Academic Center offers comfort, space and the latest in computing technologies to support Marquette basketball players in achieving academic success. The facility features a completely wireless environment in which student-athletes can work at one of 20 computer stations, four individual tutoring rooms and an adjacent conference room.

Strength & Conditioning/Sports Medicine Facilities

Marquette's state-of-the art 4,000 square-foot strength and conditioning facility, plus sports medicine suite that includes a three-pool hydrotherapy room, were designed to assist student athletes in reaching peak performance.

Video/Film Editing & Screening Rooms

Utilizing the latest in video technology, Marquette basketball coaches and players gather to analyze film in the team's screening room. The room features a 140" screen, DVD, VHS and computer software capabilities, surround sound and theatre-style seating.

Men's Basketball Offices, Player Lounge and Locker Room

The staff's offices, locker room and player lounge are all conveniently located within steps of the practice gym.

L MCGUIRE CENTER

in October 2003, the facility is named after the legendary basketball coach Al McGuire, who led the program to an NCAA championship, an NIT title and 295 victories in 13 seasons.

Opened

Through the generosity of alumni and friends, Marquette Basketball has been provided a facility that is unparalleled as they prepare for competition inthe BIG EAST Conference. The \$31 million practice and play facility features a 4,000 seat arena and full-size practice gym, strength and conditioning area, sports medicine and athletic training areas, coaches' offices, team locker room and lounge, and academic center.

The AI McGuire Center provides the best possible environment for the development of Marquette's student-athletes – academically, athletically and personally.



Marquette is a member of the best college basketball conference ever assembled... the BIG EAST Conference.

The Golden Eagles' membership in the BIG EAST Conference allows them to attract the interest of college basketball fans in the nation's largest media markets. BIG EAST institutions reside in nine of the nation's top 50 largest media markets, including New York, Chicago, Philadelphia, Washington, D.C., Tampa, Pittsburgh and Hartford. BIG EAST markets make up nearly one fourth of all television households in the U.S.

Marquette and the BIG EAST Conference

20 BIG EAST VICTORIES SINCE 2005-06

Most by any league school



The BIG EAST Conference has long been considered a leader in innovative concepts in promotion and publicity, particularly regarding television. Those efforts have resulted in unparalleled visibility for BIG EAST student-athletes. The conference has enjoyed long-standing relationships with CBS, ESPN and ABC.

Some of the BIG EAST Conference's best students are also some of its best athletes. More than 300 student-athletes have earned Academic All-America honors.

Along with sending a total of 10 teams to the postseason last season, BIG EAST basketball's achievements include:

- 14 Final Four appearances
- 5 National Championships
- 2 National Players of the Year
- 20 First Team All-Americans
- Men's basketball participants in the last six Olympic games
- 183 NBA Draft selections



Marquette basketball student-athletes separate themselves from the rest through personal individual instruction.

It's during these personal individual instruction sessions with head coach Tom Crean and his staff that players have the opportunity to maximize their potential and achieve excellence.

8

INSTRUCTION



Marquette Basketball's Individual Instruction Program is designed to help a player show constant improvement in different areas of his game while helping to assure that he is staying ahead of the competition.

Through hard work, commitment, attention to detail, and competition, Marquette Basketball's Individual Instruction Program benefits the player as well as the team.



MU's continued team success in the BIG EAST Conference resulted in continued individual recognition. In 2007-08 sophomore Dominic James captured AP Honorable Mention All-America accolades and was also named to the First Team All-BIG EAST Team. Classmate Jerel McNeal claimed the league's top defensive player award.

In 2006, Steve Novak was one of four unanimous selections to the All-BIG EAST Conference first team and was selected in the second round of the NBA Draft by the Houston Rockets. Guards Dominic James and Jerel McNeal earned All-BIG EAST Rookie team honors, and James was named the league's rookie of the year.

In 2005, Travis Diener became Marquette's fourth consecutive All-Conference USA first team selection and was selected by the Orlando Magic in the 2005 NBA Draft.

In 2003, Dwyane Wade became Marquette's first Associated Press First Team All-America selection since 1978, while also capturing Conference USA Player of the Year honors. The year prior, Wade was a Conference-USA first team selection and an honorable mention AP All-American.

Along with Wade in 2003, Travis Diener and Robert Jackson both were selected to Conference USA's second team, and Steve Novak was picked to the Conference's All-Freshman Team as well as being chosen the league's Sixth Man of the Year.

Other beneficiaries of MU's Individual Instruction Program include Cordell Henry, a second team all-league honoree in 2001-02 and third-team member in 2000-01, and Brian Wardle, a two-time allconference selection who became

the first Marquette player to earn Conference USA first team honors (2000-01).

Overall, Tom Crean has developed 18 All-Conference selections in eight years at Marquette.









Players who have won individual awards during the Tom Crean era

Dwyane Wade

All-American

- Conference USA Player of the Year
- Two-time All-Conference USA
- Conference USA Defensive Player
 of the Year

Travis Diener

- Three-time All-Conference USA selection
- AP Honorable Mention All-America

Dominic James

- BIG EAST Rookie of the Year
- BIG EAST All-Rookie Team
- Honorable Mention All-BIG EAST
- First Team All-BIG EAST
- AP Honorable Mention All-America

Jerel McNeal

- BIG EAST All-Rookie Team
- BIG EAST Def. Player of the Year

Steve Novak

- First Team All-BIG EAST Selection
- · Conference USA Sixth Man of the Year
- Conference USA All-Freshman team

Robert Jackson

All-Conference USA selection

Cordell Henry

• Two-time All-Conference USA selection

9

Brian Wardle

• Two-time All-Conference USA selection

Strength and Conditioning Philosophy at Marquette

Strength and conditioning is an integral part of the athletes' periodized year round training at Marquette University. The Student-Athlete Performance staff works closely with each coaching staff and sports medicine to develop a program appropriate for their sport, catering to the strengths and weaknesses of the individual athletes.

The goal of the athletic performance staff is to prepare the athletes for the physical and mental demands of their sport. Physically, an increase in strength improves durability, decreasing the risk of injury. Strength training focuses on the use of free weight multi-joint exercises. Olympic Weightlifting movements and plyometrics teach athletes explosiveness. Speed, quickness, and agility drills help to transfer the gained strength

10

and power to the athletic arena. In addition, just as athletics places mental demands on the athletes and teams, training focuses on the development of mental toughness and team cohesiveness. Athletes are taught to train through their comfort zone and work with their teammates to achieve optimal performance.

Conditioning workouts train for the metabolic demands of the sport through the manipulation of work intervals, rest intervals, movements and distances. Sport specific conditioning tests are performed throughout the year in order to monitor changes in fitness and speed, as well, as to motivate the athletes to perform at their highest level during each workout. The strength and conditioning programs are designed to

Strength and

improve strength and durability, as well as teach the body to perform explosively in athletic movements. All workouts are designed to work the entire body, focusing on quality, not quantity.

The athletic performance department is excited to participate in the development of each of the athletes' careers at Marquette and feels that strength and conditioning is an essential component to the success of all athletes regardless of age, sport, or ability level.



ARQUE

MAR

ALC: Y

11

The Student-Athlete Performance component of Student-Athlete Support Services includes the areas of Academic Support, Sports Medicine and Strength & Conditioning. The staff members in these departments work together to provide services that maximize the opportunity for each student-athlete to prosper, academically and athletically.

Services are offered to ensure physical, mental, and emotional well-being and individual programs are developed for studentathletes that request or require specific attention to needs in the areas of health, nutrition, performance enhancement, time management and academic success. Medical and performance enhancement services are provided to Marquette University's student-athletes year-round in two facilities, while academic support is provided year-round, seven-daysper-week in The Eagles Nest in the AI McGuire Center.

While the emphasis in the departments that constitute the Student-Athlete Performance component is on preparing each individual for success as a Marquette University student-athlete, it is also each department's goal to prepare the student-athlete for success following the completion of their academic degree(s) and athletic career.

Student-Athlete

"The academic support staff at Marquette is dedicated to helping us succeed. They are always willing to provide assistance and go the extra mile in making sure that we are on track with our classes."

> – JOE CHAPMAN Class of 2006



Marquette's Academic staff: Maureen Lewis, Tom Ford and Adrienne Trice

Tom Crean's Graduates




Did you know?

- That 50 of 52 Marquette players have graduated over the past 16 years
- The Marquette Basketball program won the C-USA Sport Academic Award (Highest GPA in the conference) three times

13

- Former Marquette player Bart Miller received the 1999-2000 C-USA Basketball Student-Athlete of the Year Award
- Since 1984-85, Marquette University has graduated 93% of all student athletes
- When former Golden Eagle Jamil Lott completes his degree in December, each of the 23 studentathletes to complete their eligibility under Crean will have graduated.



T he Marquette basketball programs enjoys a media spotlight the reaches across the nation, consisting of coverage by both print and electronic media outlets.

Marquette basketball is recognized on a state, regional and national level. Media exposure is an integral part of building and maintaining a program and Marquette basketball has significan appeal around the country.

National MEDIA EXPOSURE

SWATERIG

HOMICIAN

BIG

Marquette has made nearly 100 television appearances since 2002 and thanks to its affiliation with the BIG EAST Conference will enjoy the benefits of the best television package in all of collegiate basketball.

Highlights of the new deal include:

- Every single intra-conference game will be televised.
- Minimum 60 games on ESPN or ESPN2
- 110 additional regular season games broadcast on the remaining ESPN platforms
- 80 games on ESPN Regional
- 30 conference games on ESPNU/ESPN360
- Minimum of 10 conference or nonconference games on CBS
- The above gives the BIG EAST a minimum grand total of 180 television games each year.



Marquette is 240-74 all-time in 19 seasons at the Bradley Center, including a remarkable 90-16 record over the last five years.

The Golden Eagles have drawn over 1.5 million fans since Tom Crean took over 1999 and are the only non-football school to rank among the top-20 nationally in attendance since 2003.

In 2006-07, Marquette's average attendance ranked third in the BIG EAST and 14th in the nation. Over 3.2 million fans watched BIG EAST Conference teams compete last season, a new singleseason NCAA record.

Tom Crean has energized Marquette basketball fans and made the Bradley Center one of college basketball's toughest places to play.

GAMEDAY At MARQUETTE

MCNEAL

16

Top 10 Marquette Crowds in the Bradley Center

MALOUS

ARQUES

17

2 Ch

	Attendance	Opponent	Date	Result
	1. 19,021	Pittsburgh	Mar. 3, 2007	W, 75-71
k	2. 19,020	Wisconsin	Dec. 9, 2006	L, 70-66
	3. 19,007	Pittsburgh	Feb. 18, 2006	W, 84-82
	4. 18,874	Notre Dame	Jan. 20, 2006	W, 67-65
	5. 18,850	Louisville	Feb. 15, 2003	L, 70-73
	6. 18,790	Cincinnati	Mar. 1, 2003	W, 70-61
	7. 18,920	Providence	Feb. 3, 2007	W, 69-62
	8. 18,904	Louisville	Feb. 17, 2007	L, 62-59
	9. 18,788	DePaul	Mar. 1, 2002	W, 72-53
	10. 18,753	Louisville	Feb. 16, 2002	W, 75-63

Marquette basketball players enjoy first class living accommodations

A II players live in Humphrey Hall, which has the largest rooms of any housing facility on campus. Two players reside in each two-bedroom apartment. The following is a list of just some of the Humphrey Hall amenities:

- Almost 1,000 square feet of living space
- Kitchen with stove and refrigerator
- Two Large Bedrooms
- Walk-in closet in each bedroom
- Laundry facilities on each floor
- Central air conditioningOn-line computer access

Cable televisionNine Windows

- Private bath
- Fully carpeted

Off The COURT

四回日日







Traveling First Class

To ensure that players are home to attend class the day after a road game, Marquette charters a private airplane. The 60-seat carrier has all first-class seats and, more importantly, gets the team home the same night following a game and enables players to get to all their classes the next day.

Marquette Basketball Training Table



Community Service

The Marquette University men's basketball program participates in numerous team and individual service projects throughout the course of the year, both on campus and in the community. The year is highlighted by Al's Run & Walk for Children's Hospital, founded by former Marquette head coach Al McGuire.





The Marquette men's basketball team keeps its strength and energy up by eating healthy and nutritious meals at the team's training table.

Located at the Alumni Memorial Union, just steps from Humphrey Hall, Marquette players choose from a variety of hot entrees, vegetables, fruits, cold cuts and salads in order to maintain a healthy diet which helps enhance their performance.

MARQUETTE'S NBA & ABA PLAYERS

GLENN ADAMS 1938-40 Sheboygan (NL)

RALPH AMSDEN 1940-41 Sheboygan (NL)

GENE BERCE 1948-49 Oshkosh (NL)

1949-50 Tri-Cities BRIAN BRUNKHORST

1968-69 Los Angeles (ABA)

JIM CHONES 1972-73 New York (ABA) 1973-74 Carolina (ABA)

1973-74Carolina (ABA)1974-79Cleveland1979-80Los Angeles1981-82Washington

TOM COPA 1991-92 San Antonio 1992 Houston

CHRIS CRAWFORD 1997-04 Atlanta

TRAVIS DIENER 2005-2007 Orlando 2007-present Indiana

WILLIAM DOWNEY 1947-48 Providence (BAA)

BO ELLIS 1977-80 Denver

ED ERBAN

 1941-42
 Toledo (NL)

 1943-46
 Oshkosh (NL)

 1946-47
 Syracuse (NL)

 ERWIN GRAF

 1938-39; 42-43
 Sheboygan (NL)

GEORGE HESIK

1938-39 Akron (NL) 1939-42 Sheboygan (NL)

DON KOJIS 1963-64 Baltimore

 1964-66
 Detroit

 1966-67
 Chicago

 1967-70
 San Diego

 1970-72
 Seattle

 1972-74
 Kansas City; Omaha

 1974-75
 Kansas City

Steve

Novak

CUNIT

Travis

Diene

WILLIAM KOMENICH

1941-43; 44-45 Oshkosh (NL)

BOB LA	CKEY
1972-74	New York (ABA)

LEE
Atlanta; Cleveland
Cleveland
Los Angeles

Marquette and the **NBA**

Marquette has had 50 players selected in the NBA Draft and 12 in the ABA Draft beginning with its first, Gene Berce in 1948. In 2003, Dwyane Wade became the fourth Marquette basketball player to be selected in the first round when the Miami Heat made him the fifth overall selection.

20



AKERS

Jim Chones

1986-88 Seattle WALT MANGHAM 1961-63 Pittsburgh (ABL) JAMES MCCOY Pittsburgh (ABL) 1961-63 AMAL MCCASKILL 1996-97 Orlando 1998-99 Miami 2001-02 San Antonio 2003-04 Philadelphia WILLIAM MCDONALD 1940-44 Sheboygan (NL) 1944-45; 46-47 Chicago (NL) ALLIE MCGUIRE

MAURICE LUCAS

St. Louis (ABA)

Los Angeles Clippers

Portland

New Jersey

New York

Phoenix

1974-76

1976-80

1980-81

1981-82

1982-85

1985-86

1973-74 New York

JIM MCILVAINE 1994-96 Washington 1996-98 Seattle 1998-2001 New Jersey

LARRY MCNEILL

1973-76 Kansas City 1976-77 New York Nets; Golden State 1977-78 Golden State;

Buffalo 1978-79 Detroit DEAN MEMINGER

 1971-74
 New York

 1974-76
 Atlanta

 1976-77
 New York

RAY MORSTADT 1937-40 Akron (NL)

ED MULLEN 1937-40 Oshkosh (NL)

STEVE NOVAK 2005-present Houston

DAVE QUABIUS 1938-41 Sheboygan (NL)

1942-43 Oshkosh (NL)

GLENN"DOC" RIVERS1983-91Atlanta1991-92Los Angeles Clippers1992-94New York

1994-96 San Antonio

1990-94 Los Angeles Lakers

1994-95 Phoenix 1995-96 Phoenix, Miami 1996-97 Charlotte

1997-98 Milwaukee

PAUL SOKODY 1938-42 Sheboygan (NL) 1942-43 Chicago (NL)

EARL TATUM 1976-77 Los Angeles

1977-78	Los Angeles;
	Indiana
1978-79	Boston;
	Detroit
1979-80	Cleveland

JOE THOMAS 1970-71 Phoenix

GEORGE THOMPSON1969-72Pittsburgh (ABA)1972-74Memphis (ABA)1974-75Milwaukee

BERNARD TOONE 1979-80 Philadelphia

DWYANE WADE 2003-present Miami

LLOYD WALTON1976-80Milwaukee

1980-81 Kansas City

JEROME WHITEHEAD

19/0-00 3	an Diego	
1980-81 D	Dallas; Utah;	
C	leveland	
1981-84 S	an Diego	
1984-88	iolden State	

MICHAEL WILSON 1983 Washington

1985 NewJersey; Cleveland

SAM WORTHEN 1980-81 Chicago Dwyane Wade




MARQUETTE ALL-TIME DRAFT PICKS

YEAR	PLAYER	TEAM	ROUND	OVE
1948	Gene Berce	New York	NA	NA
1956	Terry Rand	Minneapolis	NA	NA
1959	Mike Moran	St. Louis	NA	47
1960	Walt Mangham	New York	10	72
1961	Don Kojis	Chicago	2	21
1963	Dave Erickson	Detroit	4	30
	Ron Glaser	Baltimore	5	37
1967	Bob Wolf	Chicago	7	70
1968	Brian Brunkhorst	New York	6	72
	Brad Luchini	Milwaukee	11	146
1969	George Thompson	Boston	5	66
1970	Joe Thomas	Phoenix	6	95
	Jeff Sewelll	San Francisco	8	121
	Ric Cobb	Phoenix	12	190
1971	Dean Meminger	New York	1	16
	Garv Brell	Milwaukee	3	51
1972	Bob Lackey	Atlanta	5	71
1973	Larry McNeill	Kansas City-Omah		25
1070	Jim Chones	Los Angeles	2	31
	Allie McGuire	New York	3	49
1974	Maurice Lucas	Chicago	2	14
1074	Marcus Washington	Houston	10	166
1975	Jerry Homan	New York	8	134
1976	Earl Tatum	Los Angeles	2	21
1070	Lloyd Walton	Milwaukee	3	40
1977	Bo Ellis	Washington	1	17
1978	Butch Lee	Atlanta	1	10
1070	Jerome Whitehead	Buffalo	2	41
	Jim Boylan	Buffalo	4	68
	Ulice Payne	Detroit	9	174
	Gary Rosenberger	Milwaukee	9	182
1979	Bernard Toone	Philadelphia	2	37
1070	Odell Ball	Denver	6	122
1980	Sam Worthen	Chicago	2	26
1300	Robert Byrd	Chicago	7	142
1981	Oliver Lee	Chicago	4	84
1301	Artie Green	Milwaukee	10	225
1982	Michael Wilson	Cleveland	3	47
1302	Dean Marguardt	Detroit	6	147
	Brian Nyenhuis	Detroit	7	170
1983	Glenn "Doc" Rivers	Atlanta	2	31
1303	Terrell Schlundt	Dallas	7	148
1984	Marc Marotta	New York	9	201
1986	Walter Downing	LA Lakers	6	138
1987	David Boone	Denver	4	77
1990	Tony Smith	LA Lakers	2	51
1994	Jim McIlvaine	Washington	2	32
1996	Amal McCaskill	Orlando	2	49
1997	Chris Crawford	Atlanta	2	43 51
2003	Dwyane Wade	Miami	1	5
2005	Travis Diener	Orlando	2	38
2005	Steve Novak	Houston	2	32
2000			2	52

AMERICAN BASKETBALL ASSOCIATION (ABA) DRAFT SELECTIONS

YEAR PLAYER		TEAM	ROUND
1967	Bob Wolf	New York	5
1968	Brian Brunkhorst	Los Angeles	12
1969	George Thompson	Minnesota	2
1970	Jeff Sewell	Indiana	15
1971	Dean Meminger	Indiana	7
	Gary Brell	Denver	12
1972	Jim Chones	New York	1
	Bob Lackey	New York	3
1972*	George Thompson	Memphis	1
1973	Maurice Lucas	Carolina	1
	Allie McGuire	Virginia	2
1974	Marcus Washington	Carolina	9



"I came to Marquette University wanting to be a basketball player, and I got that and a lot more. The years I spent at MU were some of my best years...in basketball, the classroom, on campus, ...everywhere. You cannot beat the Marquette experience!"

–Doc Rivers

DDC and DWYANE

Glenn "Doc" Rivers & Dwyane Wade, both former Marquette basketball standouts, are two of the NBA's most respected figures.

Glenn "Doc" Rivers

An All-American at Marquette in 1982, Doc closed out his career with 1,234 points and still ranks prominently among the school's all-time leaders in points, assists and steals.

Following his college days, Rivers enjoyed a 13-year career in the NBA playing for the Atlanta Hawks, Los Angeles Clippers, New York Knicks and San Antonio Spurs. During the course of his career, he averaged 10.9 points, 5.7 assists and 3.0 rebounds. Rivers was selected to play in the 1988 NBA All-Star Game and was honored by the Pro Basketball Writers with the 1990 J. Walter Kennedy Citizenship Award.

Following his retirement in 1996, Rivers joined TNT as a basketball analyst and served in that capacity until June 1999, when he was named the head coach of the Orlando Magic. In four-plus seasons at the helm of the Magic, he directed the club to three playoff appearances and in 2000 was awarded the Red Auerbach Trophy as the NBA's Coach of the Year.

In 2004, Rivers joined Al Michaels on ABC Sports' number one broadcast team for the NBA. Rivers returned to the sideline when the NBA's most storied franchise, the Boston Celtics, named him their head coach.

Dwyane Wade

One of the most decorated players in Marquette Basketball history, Dwyane Wade had a profound and successful impact during his threeyear affiliation with the Golden Eagles' program. Wade helped lead Marquette to 53 victories, two NCAA appearances, the 2003 Final Four and the sixth best winning percentage in Division I in his two seasons of play.

Wade's unbelievable final season of play in 2002-03 resulted in a myriad of national recognition. He was named a first team Associated Press All-American, the school's first such selection since 1978, one of five finalists for the Wooden Award, and also garnered Conference USA's Player of the Year and Defensive Player of the Year awards.

Wade holds the school seasonal scoring record with 710 points and finished his career ranked among Marquette's all-time leaders in points, blocks and steals.

Wade has become one of the marquee superstars since being selected fifth overall by the Miami Heat in the 2003 NBA Draft. In just his third NBA season, Wade helped lead his team to a six-game victory over the Dallas Mavericks in the 2006 NBA Finals by averaging 34.7 points and 7.8 rebounds. His record-breaking finals performance earned him MVP honors.

МІЛМІ

Wade is a three-time All-Star, was a second team All-NBA and All-NBA defensive team selection, and has represented his country in international competition on numerous occasions.

Wade's star off the court shines just as bright, having made appearances in GQ, People and Time Magazine, as well as s e c u r i n g endorsement deals with C o n v e r s e, Gatorade and Lincoln. "Fifty years from now Marquette will still be my team. I'm proud to hear the words ' Dwyane Wade from Marquette University' each time I'm introduced in NBA arenas. It reminds me of who I am and what I learned, but most importantly it reminds me of the people who shared the experience with me." 23


-Dwyane Wade



Former Marquette basketball players have gone on to successful careers in medicine, insurance, banking, sales, and government, just to name a few, as a result of their Marquette education. Some of those include:

Bob Chmielewski Evental Agent Northwestern Monal Lin

24



Bronson Haase Pesident/CE0, Misconsin Gas

Robert Jackson (Aver. M&RCopping George Thompson Vice President Corporate Cottematicatione,

Engos & Stration



Gerry Hopfensperger







Allie McGuire Sensy Vice President Soles, Fidelity Investments





Maurice Lucas Executive Vice President, National Compu Screen



Ulice Payne Draman Dader Gener Barout Evenier Draman and CED, Address O. Am 201

Willie Hines, Jr. Circl/Antacles CommuniCource Removal

Bart Miller Structural Express Walter P. Moore & Associates





Jim Smith Advance Director, St. John's University (Minresota) Joe Thomas Assessment operations Minimum Department of the memory

25

Marquette University has been educating people of faith to be leaders in their professional lives, their communities and in society for more than 125 years. Since the first graduating class of five men were awarded bachelor of arts degrees in the 1880s, Marquette has grown into a modern coed campus serving more than 11,000 students and delivering nationally admired undergraduate, graduate and professional programs. The university's Catholic, Jesuit tradition is reflected in these outstanding academic opportunities as well as in the university's active and committed partnership with the surrounding community.

Today's Marquette students are working adults seeking advanced professional training, graduate students in search of unique

research opportunities, students pursuing law and dental degrees, and undergraduate students who choose a university that offers all of the cultural and professional enrichment guaranteed by its location in the heart of the nation's 22nd largest city.

Whether it's preparing students for their first job or putting graduate and professional scholars on the road to even greater success and achievement, Marquette's academic programs have what it takes. They're delivered by teacher-scholars at the top of their fields who are respected for funded research in areas ranging from the humanities to the sciences.

Consider these measures of academic excellence:

EDUCATION

- U.S. News & World Report ranked Marquette No. 82 among national universities granting doctoral degrees for 2008.
- Graduate school rankings from U.S. News & World Report gave Marquette top scores as well. The Law School is ranked in the top 100 for and the dispute resolution program is 6th (2008); the College of Nursing's graduate programs scored 54th (placing the college in the top 20 percent of programs around the country) and nursing-midwifery is 18th (2008); the part-time master's in business administration is ranked 17th (2008); the physical therapy program is ranked 16th (2005); the biomedical engineering program is 37th (2008); the physician assistant program is ranked 40th (2008); the School of Education is ranked 77th (2007); speech-language pathology was ranked 72nd, and clinical psychology (doctorate) is ranked 113th (2005).



 Marquette was ranked in the top 10 of *Entrepreneur* Magazine's annual ranking of the top entrepreneurial college programs in the nation for 2004.

- The Princeton Review named Marquette one of the best universities in the Midwest and among the top 20 schools "where students never stop studying" (2003).
- The American Psychological Association of Graduate Students named Marquette's Department of Counseling and Educational Psychology the Department of the Year in 2002 for its outstanding commitment to graduate students and faculty/ students relations.
- The College of Nursing offers one of only five Ph.D. programs with a teacher-scholar focus.
- Our medical school acceptance rate surpasses the national average.
- Alumni serve in senior leadership positions at major U.S. companies including Kimberly-Clark Corp., CDW Computer, Manpower Inc., the American Cancer Society, Fox Sports Network, Teen People magazine, Ebony magazine and the e-magazine Salon.com (that's just a few).
- Multiple alumni have won the venerated Pulitzer Prize for journalism.

A Quality

A message from

ROBERT BLUST

Dean of Admissions

Marquette University is...

CATHOLIC AND JESUIT

Where much is expected of those who are given much. Where you will be asked questions without easy answers. Where men and women share their talents and compassion through service to others. Where God is part of the conversation. Where you will learn to appreciate life's rich gifts.

030

DIVERSE

Where you will live and learn with 11,000 students from all over the world. Where you will meet students who look, think and act very much like you, and more who don't. Where common ground is established by understanding and embracing differences.

A UNIVERSITY

Where a rigorous core curriculum will make you a sharper thinker, writer and speaker. Where you'll have instant and constant access to world-class faculty. Where passions for great teaching and great research intersect in great professors. Where six colleges and dozens of majors offer infinite possibilities.

IN THE CITY

Where your classroom goes beyond your campus. Where countless internships and opportunities for fun are within minutes of campus. Where what you learn will be connected with what you can do with it.

TRANSFORMATIONAL

Where you will learn to be a leader in your profession and a leader in your community. Where competence is nothing without compassion. Where you will realize you can make the world a better place. Where your moral compass will become a trusted instrument. Where you'll become the person you always wanted to be.

Quick Profile

Location: Milwaukee, Wisconsin Affiliation: Catholic, Jesuit Founded: 1881 Named for: Père (Father) Jacques Marquette, S.J. President: Rev. Robert A. Wild, S.J.

STREET, STREET

Campus: approximately 90 acres 13-acre outdoor athletic complex

Students: 8,048 undergraduate enrollment 11,548 total enrollment All states and more than 80 countries represented in student population

Student-to-faculty ratio: 15 to 1 Average lower-division class size: 28 Average upper-division class size: 23

Academic units: Helen Way Klingler College of Arts and Sciences College of Business Administration J. William and Mary Diederich College of Communication College of Engineering College of Health Sciences College of Nursing School of Dentistry La College of Professional Studies

Student Organizations More than 230 student organizations, including: • academic and professional

- - performing arts
 student government and programming

 - special interest
 service organizations



Welcome to MILWALKEE

Welcome to Southeastern Wisconsin, the home of beautiful scenery and friendly people. Milwaukee has been nicknamed "A Great Place on a Great Lake," a name that really applies to the entire region, from Ozaukee County south to the Illinois state line and from Lake Michigan west to the glacial hills of Waukesha and Washington counties.

Nestled on the western shores of Lake Michigan, this region is the hidden jewel of the Upper Midwest. It blends small town ambiance and big city excitement into a way of living that quickly captures the hearts of newcomers, many of whom never want to move away. Southeastern Wisconsin offers a wealth of business and social opportunities. Its diversified economy is built on a firm foundation of industrial, high-tech and service jobs. The area's rich ethnic heritage has spawned a variety of colorful events and award-winning restaurants. But this is no news to people who five here. Southeastern Wisconsin has been a great home town since Native Americans arrived hundreds of years ago.




For festivals and fun, Milwaukee can't be beat. From May through September the city vibrates with a dizzying array of activities, including parades, music festivals, ethnic celebrations and church socials, bicycle races, sailing regattas, block parties and art fairs.

Besides Marquette basketball, Milwaukee offers sports fans professional basketball, baseball, football, soccer and hockey.

There are more than 15,000 acres of parkland in Milwaukee County alone, or about one acre for every 60 residents. This includes several miles of public lakefront along the eastern edge of the downtown.

And for those who are itching to drive, there are many nearby attractions, both man-made and natural. Chicago and Madison are less than 90 minutes away, while Wisconsin's North Woods, Michigan's Upper Peninsula and beautiful Door County can be reached in just a few hours.

The city of Milwaukee is located on the western shore of Lake Michigan, about 90 miles north of Chicago. With a population of 578,887, it is the largest city in Wisconsin and the 22nd-largest city in the nation.



AFAMILY Affair Led by head coach Tom Crean, the Marquette bask

Crean Family

TE

Led by head coach Tom Crean, the Marquette basketball family is a large, close-knit, selfless, team-oriented group that is committed to creating the best possible environment for the student-athlete. From the Crean Family, to members of the athletic department administrative staff, each will play a role in shaping the student-athletes' experience at Marquette University.

> Seltzer Family

Tev

Kellaher

Family





Williams Family

BIGEAST



 ${\bf T}$ he Marquette University men's basketball program was able to take advantage of a unique and valuable opportunity in early September.

While most programs around the country were enjoying the long Labor Day weekend, the Golden Eagles were competing against some of the top collegiate programs in Canada. MU's foreign tour took the squad to Vancouver, British Columbia, where the team posted a 4-0 record. The itinerary called for doubleheaders on back-

32

10984

to-back days and Marquette responded with four double-digit victories.

Four Golden Eagles concluded the trip averaging double figures in points, led by junior guard Dominic James' 17.8 points per game. Classmates Wesley Matthews and Jerel McNeal chipped in 15.3 and 11.3 points, respectively. Sophomore Lazar Hayward was one of two players to start each of the four contests and contributed 10.8 points and 4.5 rebounds per contest.


2007 FOREIGN TOUR Vancouver

ARQUET





A total of 13 players saw action on the trip and the Marquette coaching staff was able to get a jump start on the 2007-08 campaign, experimenting with difference lineup combinations and identifying areas of needed improvement.



TRAVIS DIENER - Class of 2005 "Marquette has a great basketball tradition and to have been a part of that is something that I value a great deal."

> JEREL MCNEAL - Junior "I chose Marquette because it is a hard-working program with great tradition and a good family environment."

MARQUETTE

TERRY SANDERS Class of 2004

"Looking back, I can honestly say that going to Marquette was the best thing that could have happened to me as a

> player, student and person. I have been part of an outstanding basketball program and have attended a great academic institution.

> > STEVE NOVAK - Class of 2006 "I chose Marquette because there was no program I was interested in that was going to work as hard to win a national championship."

MARQUE 20

ARQUETTE

2007-08 PLAYERS

a guilt

CUBLLAN

TIZERALD

2007-08 ROSTERS

42Tommy BriceG5-11175Sr.Bloomingdale, III./Lake Park12Dwight BurkeF6-8250Jr.Brooklyn, N.Y./St. Benedict s Prep (N.J.)0Scott ChristophersonG6-3200Fr.LaCrosse, Wis./LaCrosse Aquinas											
No.	Name	Pos.	Ht.	Wt.	Yr.	Hometown/Last College/HS					
2	Maurice Acker	G	5-8	165	So.	Hazel Crest, III./Hillcrest/Ball State					
41	Ousmane Barro	F	6-10	235	Sr.	Dakar, Senegal/Chicago Julian					
21	Lawrence Blackledge	F	6-8	185	Sr.	Carbondale, III./Carbondale/Southwestern III. Coll.					
42	Tommy Brice	G	5-11	175	Sr.	Bloomingdale, III./Lake Park					
12	Dwight Burke	F	6-8	250	Jr.	Brooklyn, N.Y./St. Benedict s Prep (N.J.)					
0	Scott Christopherson	G	6-3	200	Fr.	LaCrosse, Wis./LaCrosse Aquinas					
10	David Cubillan	G	6-0	175	So.	Maracaibo, Venezuela/St. Benedict's Prep (N.J.)					
5	Dan Fitzgerald	F	6-9	220	Sr.	St. Paul, Minn./St. Thomas/Tulane					
32	Lazar Hayward	F	6-6	225	So.	Buffalo, N.Y./Notre Dame Prep (Mass.)					
4	Patrick Hazel	F	6-7	220	Fr.	Queens, N.Y./Blair Academy					
1	Dominic James	G	5-11	185	Jr.	Richmond, Ind./Richmond					
23	Wesley Matthews	G	6-5	215	Jr.	Madison, Wis./Madison Memorial					
33	Trevor Mbakwe	F	6-7	240	Fr.	St. Paul, Minn./St. Bernard's (Minn.)					
22	Jerel McNeal	G	6-3	200	Jr.	Chicago, III./Hillcrest					

Numerical

No.	Name	Pos.	Ht.	Wt.	Yr.	Hometown/Last College/HS			
0	Scott Christopherson	G	6-3	200	Fr.	LaCrosse, Wis./LaCrosse Aquinas			
1	Dominic James	G	5-11	185	Jr.	Richmond, Ind./Richmond			
2	Maurice Acker	G	5-8	165	So.	Hazel Crest, III./Hillcrest/Ball State			
4	Patrick Hazel	F	6-7	220	Fr.	Queens, N.Y./Blair Academy			
5	Dan Fitzgerald	F	6-9	220	Sr.	St. Paul, Minn./St. Thomas/Tulane			
10	David Cubillan	G	6-0	175	So.	Maracaibo, Venezuela/St. Benedict s Prep (N.J.)			
12	Dwight Burke	F	6-8	250	Jr.	Brooklyn, N.Y./St. Benedict's Prep (N.J.)			
21	Lawrence Blackledge	F	6-8	185	Sr.	Carbondale, III./Carbondale/Southwestern III. Coll.			
22	Jerel McNeal	G	6-3	200	Jr.	Chicago, III./Hillcrest			
23	Wesley Matthews	G	6-5	215	Jr.	Madison, Wis./Madison Memorial			
32	Lazar Hayward	F	6-6	225	So.	Buffalo, N.Y./Notre Dame Prep (Mass.)			
33	Trevor Mbakwe	F	6-7	240	Fr.	St. Paul, Minn./St. Bernard's (Minn.)			
41	Ousmane Barro	F	6-10	235	Sr.	Dakar, Senegal/Chicago Julian			
42	Tommy Brice	G	5-11	175	Sr.	Bloomingdale, III./Lake Park			

Head Coach

Tom Crean (Central Michigan, '89)

Assistant Coaches Tim Buckley (Bemidji State, '86) Bennie Seltzer (Wash. State, '93) Buzz Williams (Oklahoma City, '94) **Dir. of Basketball Operations** Jason Rabedeaux (Calif.-Davis, '88) **Coord. of Basketball Operations** Brian Barone (Marquette, '00) **Coord. of Student-Ath. Performance** Jayd Grossman (Wis.-La Crosse, '92) **Strength and Conditioning Coach** Todd Smith (Miami (Ohio), '95)



CHRISTOPHERSON

Freshman • Guard • 6-3 • 200 • LaCrosse, Wis. • Aquinas HS

Scott

MARQUETTR

High School:

Named Mr. Basketball in the state of Wisconsin by the Wisconsin Basketball Coaches Association following his senior season at LaCrosse Aquinas High School ... first non-division 1 winner of the award since 1996 ... first team all-state honoree after averaging 22.3 points, 5.7 rebounds and 4.0 assists per game ... helped program to a 26-1 overall record and a spot in the state championship game ... netted a team-best 18 points in the title matchup ... named Mississippi Valley Conference Player of the year as a senior ... contributed 20.6 points, 3.2 rebounds and 2.5 assists per night as a junior en route to all-state accolades ... program posted a 46-4 overall record during his two-year tenure ... competed his first two seasons at the prep level at Melrose-Mindoro High School ... all-state honoree after chipping in 22.5 points, 7.2 rebounds and 4.1 assists per game as a sophomore ... helped team to 18-5 overall record ... fouryear letterwinner.

Personal:

Born May 17, 1989 ... son of Dale and Sue Christopherson ... one of three children ... has two sisters – Ashleigh (15) and Elizabeth (11) ... majors in business.



Dominic JAMES

Junior • Guard • 5-11 • 185 • Richmond, Ind. • Richmond HS

Summer 2007:

Invited to take part in trials for the USA Basketball team which participated in the Pan American Games this summer.

2006-07 Season:

Named an Associated Press Honorable Mention All-American ... Named to BIG EAST All-Conference First Team ... Unanimous Preseason All-BIG EAST ... named to the John R. Wooden Award Preseason Top 50 ... named to Rivals.com Preseason All-America First

Team ... named Collegehoops.net Preseason All-American ... named All-American by four ESPN.com experts, including Jay Bilas and Pat Forde ... nominee for Bob Cousy Award ... preseason candidate for Naismith Award ... named to Wooden Award Midseason All-American Team ... named Bob Cousy Award finalist ... Named Naismith Award Finalist ... Named to NABC Division I All-District First Team ... Named to USBWA All-District Team ... Named to BIG EAST Weekly Honor Roll (Nov. 27) ... Named BIG EAST Player of the Week (Jan. 15) ... Named BIG EAST Player of the Week (Jan. 22). Had 13 points and four assists against Hillsdale Coll. (Nov. 10) ... scored 37 points and had eight assists in two games of the Milwaukee Region of the CBE Classic, where he was named MVP ... led team with 17 points against Eastern

> Mich. (Nov. 18) ... scored 16 points vs Texas Tech (Nov. 20) and 25 points in win over Duke (Nov. 21) en route to CBE Classic а MVP honor and BIG EAST Honor Roll mention ... also was named CollegeInsider.com Player of the Week for his efforts ... had a then season high seven assists in Duke win, accounting for 16 of MU's 25 field goals ... led team with 22 points, half coming on a career high 11 made free throws vs. Valparaiso (Nov. 27) ... Recorded 19 points, five rebounds and six assists against Northwestern State (Dec. 1) ... was 5-for-7 from the field, scoring 13 points vs. Delaware State (Dec. 5) ... connected for 19 points against Wisconsin (Dec. 9) ... registered a team high 17 points and six assists, along with four steals in win against UMBC (Dec. 16) ... recorded

nine assists, scored 20 points and grabbed six rebounds vs. Oakland (Dec. 21) ... against Savannah St. (Dec. 30), scored 22 points with six assists ... had 12 points and four assists against Providence (Jan. 4) ... scored 17 points at Connecticut (Jan. 10) ... scored a game-high 21 points and tied a career best with five steals against West Virginia (Jan. 13) ... was named BIG EAST Player of the Week (Jan. 15) ... tallied 18 points and five assists at Louisville (Jan. 15) ... scored a teamhigh 23 points with five assists and no turnovers in win over Pittsburgh (Jan. 21) ... named BIG EAST Player of the Week (Jan. 22) ... was 5-for-10 from the field, scoring 11 points vs. Seton Hall (Jan. 24) ... had six assists, four steals and 16 points against USF (Jan. 28) ... tallied seven assists without a turnover against Rutgers (Feb. 7) ... recorded 17 points at DePaul (Feb. 14) ... tied a team-high with 18 points and had five assists against Villanova (Feb. 19) ... recorded a season-high nine rebounds to go along with 14 points and eight assists aginst Notre Dame (Feb. 24) ... made a career-high 10 assists against Pittsburgh (Mar. 3) ... had eight assists vs St. John's (Mar. 7) ... scored 16 points against Pittsburgh (Mar. 8) ... scored a team-high 18 points in first round of NCAA Tournament against Michigan State (Mar. 15).

2005-06 Season:

2005-06 BIG EAST Rookie of the Year ... Unanimous BIG EAST All-Rookie Team selection and was named Honorable Mention All-BIG EAST ... Earned Collegehoops.net First Team All-Rookie honors ... One of three Marquette players to start in every game ... Is a six-time BIG EAST Rookie of the Week honoree ... Scored a freshman season scoring record 473 points, topping Doc Rivers mark that stood for 25 seasons ... Was second on the team with 15.3 points per game, 13th in the BIG EAST and the best freshman scorer in the BIG EAST ... Was second on the team with fellow freshman Jerel McNeal in rebounds per game with 4.5 ... Made 43.1 percent of his attempts from the field in the regular season, a number that put him above all freshmen in the BIG EAST and 13th among all BIG EAST players ... Dished 167 assists ranking him third overall in the conference and the top freshman ... Nationally he ranked 29th in assists, the fourth highest freshman total ... Second on the freshman season assists list with 167 behind Tony Miller (1991-92, 221) ... Scored a team high 16 in career debut in MU's win over Rice (Nov. 18) ... Logged nine assists in win over Owls ... Played 37 minutes, scoring 15 against Winthrop (Nov. 19) to earn All-Tournament at the Pepsi Blue & Gold Classic ... Was named BIG EAST Rookie of the Week on November 21 following the first week of the season ... was selected to the Great Alaska Shootout All-Tournament Team after scoring 41 points in three games ... Matched a career high nine assists against South Carolina (Nov. 26) ... went to the free throw line 11 times against Oral Roberts (Nov. 25) converting six of his attempts ... Scored a team high 22 points at Nebraska (Nov. 30) ... Grabbed a season high five steals against South Dakota State (Dec. 3)

... Converted seven of 17 attempts from the field scoring 17 points against Oakland (Dec. 19) ... was one of three Golden Eagles to score in double figures against Delaware State (Dec. 22) recording 10 points ... Led all scorers with 22 points against Lewis (Dec. 28) ... Dished seven assists for the second consecutive game against no. 2 Connecticut (Jan. 3) ... recorded ten games of seven or more assists ... Marquette is 7-3 in those contests ... Scored a team leading 18 points against Cincinnati (Jan. 7) ... Was the only Golden Eagle to be perfect from the charity stripe, converting all four of his attempts

against Cincinnati ... Had 14 first half points, the second time in as many games and third time this season that an MU player has had 14 by halftime ... Sank 10 of his attempts from the floor for another career best at West Virginia (Jan. 14) to score a career best 28 points ... Earned his second BIG EAST Player of the Week honor for the week of Jan. 16 after his career performance at West Virginia ... Topped his previous career high 28 points with a team leading 29 points at DePaul (Jan. 17) ... 17 of his points came in the first half in 16 minutes ... recorded a career high 17 field goal attempts at DePaul ... Earned back-to-back BIG EAST Rookie of the Week honors after averaging 20.0 points, 5.0 rebounds, 4.5 assists and 3.0 steals in a 2-0 week ... Recorded 11 points, a team high six assists, five rebounds and one block and one steal against Notre Dame (Jan. 20) ... Stands second on the freshman steals list with 42 ... Had seven or more assists for the 10th time against DePaul ... It was the eighth time this year that he combined seven or more assists with 10 or more points ... led Marquette with 16 points, six rebounds and four steals at Pittsburgh (Jan. 28) ... his 16 points (14 in the second half) against St. John's (Feb. 1) ... Earned his fourth BIG EAST Rookie of the Week honor after recording 22 points, five rebounds, three assists and two steals in his only game this week at Rutgers (Feb. 12) ... Tallied his fifth Rookie of the Week honor on Feb. 20 after scoring 16.0 points per game, and averaging 5.5 assists and two steals in wins over ranked teams .. His 18 points at Notre Dame (Feb. 25) gives him his 13th straight game of 10 or more points, 25th for the season ... Notched his first double double of the season at Louisville (March 1) with 16 points and a team leading 11 boards ... Hit the buzzer beating three-pointer to send the game at Louisville into overtime ... Tied his career high with nine assists against Providence (March 4) ... Named BIG EAST Rookie of the Week for the sixth time this season on March 6 following his performances at Louisville and against Providence.

High School:

Named to the 2005 Indiana Boys All-State first team... 2005 Indiana Basketball News player of the year... Finished runner-up for 2005 Indiana Mr. Basketball... Was the state's leading scorer in 2005 averaging 31.1 points... Also averaged 7.1 rebounds, 6.4 assists and 3.9 steals, each of which ranked him among the top two in Indiana's North Central Conference... Led Richmond to the sectional final and a 18-4 record, the school's best in 12 years... Scored 49 points in a game during his senior season to break the school's 97-year old single game scoring record... Rated No. 31 by Hoopmasters.com following his senior season... Averaged 11.6 points and 4.4 assists as a member of the silver medal winning 2004 USA Basketball Men's Youth Development Festival North Team... As a junior he averaged 22.0 points, 6.3 rebounds and 5.1 assists.

Personal:

Born October 5, 1986...son of Angela James and Greg Wright... has two brothers - Germayne, who played college basketball at Lakeland College in Wisconsin, and Donovan - and two sisters, Alexis and Shantae...person he most admires is his grandmother Priscilla Tillie Bowen....majors in public relations.

James' Gam		-		- 20		/					
Opponent	Min.	FG-A	3P-A	FT-A	0-D-R	F	Α	TO	В	S	Pts.
Hillsdale Coll.	30	3-15	0-1	7-8	0-1-1	2	4	2	0	4	11
Idaho State	38	5-14	3-8	4-9	1-4-5	1	3	3	0	4	17
Detroit	29	8-15	2-5	2-4	0-2-2	1	5	0	0	4	20
Eastern Mich.	25	6-11	3-6	2-4	1-1-2	3	6	4	0	3	17
vs Texas Tech	32	7-15	1-6	1-4	0-1-1	3	1	4	0	0	16
vs Duke	34	9-15	2-4	5-6	1-2-3	0	7	1	0	1	25
at Valparaiso	26	4-12	3-9	11-13	0-0-0	2	3	2	0	1	22
Northwestern St.	31	7-12	0-3	5-7	1-4-5	2	6	1	0	2	19
North Dakota St.	27	3-11	1-5	1-2	0-2-2	2	6	3	1	2	8
Delaware St.	33	5-7	2-2	1-4	0-1-1	2	1	4	1	0	13
Wisconsin	37	7-19	2-7	3-6	1-3-4	2	1	2	0	2	19
MdBaltimore Co.	36	8-16	0-6	1-1	0-2-2	2	6	3	0	4	17
Oakland	31	8-14	1-2	3-5	2-4-6	2	9	6	0	1	20
Morgan St.	31	2-6	1-2	2-2	0-0-0	1	3	6	0	2	7
Savannah St.	35	6-11	2-5	8-11	0-1-1	2	6	3	0	2	22
at Providence	37	3-11	1-8	5-7	0-2-2	3	4	1	0	2	12
Syracuse	32	3-12	0-7	0-3	1-3-4	4	6	2	1	3	6
at Connecticut	33	5-18	1-5	6-10	2-2-4	2	4	3	0	3	17
West Virginia	33	8-17	3-5	2-4	1-4-5	2	6	4	0	5	21
at Louisville	35	7-16	4-7	0-0	0-3-3	2	5	4	0	1	18
at Pittsburgh	39	6-14	4-9	7-8	0-1-1	3	5	0	0	0	23
Seton Hall	36	5-10	1-3	0-4	0-4-4	2	4	1	0	1	11
at USF	33	5-11	2-6	4-7	0-3-3	2	6	3	0	4	16
Providence	31	2-11	0-4	2-4	0-2-2	1	3	2	0	0	6
Rutgers	34	1-7	0-4	4-4	1-3-4	4	7	0	0	1	e
at Georgetown	34	2-17	0-6	2-2	0-4-4	1	3	2	0	0	e
at DePaul	38	6-17	1-5	4-7	1-3-4	3	6	3	0	1	17
Louisville	34	3-6	0-1	3-6	1-4-5	3	3	4	0	2	ę
Villanova	35	5-13	2-7	6-6	1-2-3	4	5	4	1	2	18
at Notre Dame	36	6-20	1-4	1-3	3-6-9	4	8	1	0	2	14
Pittsburgh	27	3-10	1-5	1-2	0-2-2	1	10	1	1	1	8
vs St. John's	37	2-14	0-9	5-6	0-5-5	2	8	5	0	1	ç
vs Pittsburgh	35	5-12	2-8	4-4	0-3-3	3	5	2	0	1	16
vs Michigan State	36	6-16	4-10	2-2	1-1-2	0	2	3	0	2	18

James' Game-by-Game - 2005-06

Min.	FG-A	3P-A	FT-A	0-D-R	F	Α	TO	В	S	Pts.
30	4-12	3-7	5-7	1-5-6	3	9	2	1	1	16
37	5-13	2-7	3-4	1-1-2	2	7	4	0	2	15
32	5-11	0-3	4-6	0-3-3	5	3	6	1	2	14
30	4-13	1-6	6-11	1-2-3	3	8	3	0	1	15
32	3-12	2-7	4-6	1-1-2	0			0	0	12
32	9-21	4-14	0-0	1-7-8	4			0	1	22
31	7-9	0-0	0-0	0-5-5	2		2	0	5	14
27	5-10	2-4	0-0	0-5-5	-		1	0	0	12
34	4-12	0-3	2-5	1-7-8	3	8	4	1	1	10
	0-5	0-4	4-6	0-1-1	0	_	-	1	-	4
29	7-17	2-5	1-3	2-3-5	2	4	7	0	2	17
29	5-8	0-2	0-0	1-0-1	3	4	2	1	0	10
30	7-12	3-6	5-7	1-4-5	1	7	1	0	1	22
31	2-13	1-5	2-2	0-4-4	3	7	1	0	1	7
33	6-15	2-4	4-4	1-5-6		4	3	1	2	18
34	5-10	1-3	2-4	0-3-3	2	4	4	1	1	13
34	10-15	3-5	5-7	0-6-6	1	8		0	2	28
35	11-17	3-4	4-8	2-3-5	2	3	3	0	5	29
	4-10	0-2	3-4	0-5-5	2			1	1	11
34	6-11	0-1	0-0	0-4-4	1	-	_	1	1	12
30	7-15	2-4	0-0	2-4-6	3	3	0	0	4	16
33	6-10	0-0	4-4	1-3-4	4	4	3	0	1	16
34	7-13	1-5	0-1	0-3-3	5	4	6	0	2	15
33	8-16	2-5	4-9	1-4-5	4	3	2	0	2	22
35	6-14	2-6	2-2	1-2-3	1	5	2	0	3	16
32	7-19	0-3	2-3	0-5-5	3	6	0	0	1	16
32	6-14	1-4	5-6	1-3-4	3	1	2	1	3	18
42	5-18	2-7	4-8	2-9-11	2	6	2	0	0	16
31	4-10	0-2	1-2	1-4-5	3	9	2	0	1	9
34	2-15	0-3	4-8	2-2-4	1	6	1	1	2	8
32	7-14	2-5	4-4	0-3-3	2	5	2	1	2	20
Tot	Ava	PF FO	Ast		,	Stl	Pte		Wa	
	30 37 32 30 32 32 31 27 34 30 31 29 29 30 31 33 34 34 34 34 33 34 34 35 32 32 22 22 22 22 31 34 33 33 34 34 33 33 34 34 33 34 34 33 34 35 32 32 32 32 32 32 32 32 32 32 32 32 32	$\begin{array}{cccccccccccccccccccccccccccccccccccc$								

Jame	James' Career Stats																					
Year	GP	GS	Min	Avg	FG-FGA	Pct	3FG-FGA	Pct	FT-FTA	Pct	Off	Def	Tot	Avg	PF	FO	Ast	TO	Blk	Stl	Pts	Avg
2005-06	31	31	1,006	32.5	174-404	43.1	41-136	30.1	84-131	64.1	24	116	140	4.5	74	2	167	87	12	50	473	15.3
2006-07	34	34	1,130	33.2	171-445	38.4	50-184	27.2	114-175	65.1	20	84	104	3.1	72	0	167	89	5	64	506	14.9
TOTAL	65	65	2,136	32.9	345-849	40.6	91-320	28.4	198-306	64.7	44	200	244	3.8	146	2	334	176	17	114	979	15.1



Maurice **ACKER**

Sophomore • Guard • 5-8 • 165 • Hazelcrest, Ill. • Hillcrest HS/Ball State

2006-07 Season:

Sat out the season per NCAA transfer rules after spending one season at Ball State, where he was named Mid-American Conference Rookie of the Year.

2005-06 Season (Ball State):

Acker averaged 9.2 points, 4.6 assists and 2.4 rebounds in 31.7 minutes and started in all 28 games as a freshman at Ball State ... was recognized for his outstanding play by being named to the Mid-American Conference All-Freshmen Team as well as being named the league's rookie of the year.

High School:

A high school teammate of current Golden Eagles guard Jerel McNeal ... a four-year letterwinner for Tom Cappel at nationally recognized Hillcrest High School ... averaged 18 points, eight assists and nearly four steals a game in leading Hillcrest to its 17th straight conference championship in 2004 ... was named all-state, all-conference, all-area and selected as the team's most valuable player...was an all-american nominee.

Personal:

Born June 25, 1987...son of Maurice Sr. and Renee Acker... has two sisters - Aliah and Shaneya...majors in communication studies.

Patrick HAZEL

ARQUET

Freshman • Forward • 6-7 • 220 • Queens, N.Y. • Blair Academy

High School:

Averaged 11.0 points and 8.0 rebounds per game as a senior at Blair Academy in Blairstown, N.J. ... started every game and helped the team to a 19-8 overall record ... shot 47.0 percent from the field ... ranked the 56th-best fifth-year prospect by HoopScoopOnline.com ... averaged 8.0 points and 8.0 rebounds per game as a junior at Blair ... current Milwaukee Buck Charlie Villanueva is also a Blair graduate ... netted eight points in the Jordan Brand Regional Game at Madison Square Garden following his senior year ... began career at Bayside High School in Queens, N.Y.

Personal:

Born August 5, 1988 ... son of Lance Sr. and Wanda Hazel ... father played basketball at York College and brother, Lance Jr., played at Queens College ... majors in communications.



FITZGERALD

Senior • Forward • 6-9 • 220 • St. Paul, Minn. • St. Thomas HS/Tulane

2006-07 Season:

Came off the bench and made both field goal attempts against Hillsdale Coll. (Nov. 10) ... scored six points in 25 minutes against Idaho State (Nov. 13), where had six free throw attempts ... hit double digits for the first time in 2006-07 with 12 points against Eastern Mich. (Nov. 18) ... scored 11 points to help MU to a CBE semifinal win over Texas Tech (Nov. 20) ... grabbed a season high seven rebounds against Valparaiso (Nov. 27) ... recorded six rebounds in win over Northwestern State (Dec. 1) ... in first start of season scored 13 points,

Dan

hitting 5-of-7 shots from the field and grabbed seven rebounds vs. Delaware State (Dec. 5) ... made second start of season, scoring two points and grabbing two rebounds against

Wisconsin (Dec. 9) ... scored eight points, grabbed six rebounds and made a career high four steals vs. UMBC (Dec. 16) ... grabbed four rebounds and scored four points in 17 minutes against Oakland (Dec. 19) ... scored 11 points, including nine points from beyond the ark, against Morgan St. (Dec. 22) ... tallied seven points and five rebounds vs. Savannah St. (Dec. 30) ... scored eight points and grabbed five rebounds off the bench against Providence (Jan. 4) ... grabbed five rebounds in 19 minutes vs. West Virginia (Jan. 13) ... tallied a 14 points, going 4-for-6 from threepoint range, in 30 minutes off the bench at Pittsburgh (Jan. 21) ... in 14 minutes against USF (Jan. 28), was 3-for-3 from the field, including 2-for-2 from beyond the ark, for eight points ... in 25 minutes off the bench, scored 14 points, going 4-for-6 from beyond the ark while grabbing five rebounds vs. Providence (Feb. 3) ... in 30 minutes, recorded 10 points against Rutgers (Feb. 7) ... in 21 minutes, scored 16

points at DePaul (Feb. 14) ... scored nine points, all in the second half, against Louisville (Feb. 17) ... matched a season high with seven rebounds against Notre Dame (Feb. 24) ... against St. John's (Mar. 7), scored a career-high 20 points ... matched his career high with 20 points while playing in a career-high 34 minutes against Pittsburgh (Mar. 8).

2005-06 Season:

Played in all 31 games in 2005 making two starts at Seton Hall and West Virginia ... Proved to be a valuable reserve for the Golden Eagles back court averaging 5.3 points per game and 2.4 rebounds per outing ... In Marguette debut, nearly recorded a triple double, scoring nine points, grabbing eight rebounds and recording eight assists in win over Rice (Nov. 18) ... Went to the free throw line a career high six times, converting five of his attempts against Oral Roberts (Nov. 25) ... Played a season high 29 minutes against South Carolina (Nov. 26) ... Came off the bench to lead the reserves with eight points and three rebounds against Valparaiso (Dec. 7) ... Foulded out for the second time this season after tallying seven points, three rounds, one assist and one steal at Wisconsin (Dec. 10) ... Matched a season best field goals attempted (six) against Oakland (Dec. 19) ... Came off the bench to record five points and four assists against Lewis (Dec. 28) ... tallied his second most minute total of the season playing 25 minutes against Cincinnati (Jan. 7) ... Made his first appearance in the starting lineup at Seton Hall (Jan. 11) ... Recorded a season best seven attempts from the floor in his second consecutive start against West Virginia (Jan. 14) ... Led all scorers against DePaul with a career high 18 points scoring all his points from three pointers ... notched a career high six field goals and six three-point field goals against DePaul ... with six three pointers by Fizgerald, Marquette has had a player hit six threes in each of the last three games. ... had four three pointers by half time matching the most a Marquette player has tallied from behind the arc this season ... came off the bench to record 18 of the bench's 27 points ... Tallied a career high two blocks at Pittsburgh (Jan. 28) ... All five of his attempts from the floor against St. John's (Feb. 1) came from beyond the arc, marking the first time this season he has not attempted a basket from anything but beyond the arc ... scored six of his eight points from three point range at Rutgers (Feb. 12) for the third time in four games ... Led all bench scorers with 10 points in 17 minutes of action ... Made all four of his field goal attempts from beyond the arc for the eighth time this season against Providence (March 4).

2004-05 Season:

Sat out according to NCAA rules after transferring from Tulane.

2003-04 Season (Tulane):

Returned to the bench against Charlotte (Mar. 6) after starting four straight games... Made his second straight start against Saint Louis (Feb. 28, playing a career-high 32 minutes and scoring four points with four boards... Tallied 10 points and matched his career-high with five rebounds against UAB (Feb. 25), hitting a pair of crucial free throws with 16.4 seconds to go... Exploded for a career-high 16 points, including four three-pointers, in the loss at Marguette (Feb. 21)... Matched his career-best with 10 points against TCU (Feb. 14), while assisting on the game-winning basket with a pass to Vytas Tatarunas for the victory... Came off the bench to score a career-high 10 points to go with four rebounds and three assists in 18 minutes against USF (Feb. 7)... Scored a then-career-high eight points for the third time against UAB (Jan. 28), while also matching his career-high in minutes with 21... Matched his career-high with eight points in 21 minutes against Savannah State (Jan. 24)... Scored seven points in 14 minutes of action against Memphis (Jan. 20)... Saw 19 minutes of action against #8 Louisville (Jan. 17), snagging a pair of rebounds...

MARQUETT

Played

a career-high 21 minutes against Nicholls State (Dec. 31)... Tallied three points and two boards against Mississippi State (Dec. 27)... Registered a career-best eight points with four rebounds and two assists against Northwestern (Dec. 9)... Tallied four points with a careerhigh three assists against Rice (Dec. 3)... Scored three points in 18 minutes of action against Southern (Nov. 25) in his collegiate debut... Collected five

rebounds in the win over UAPB (Nov. 29).

High School:

A three-year letterwinner in basketball and soccer... A Street & Smith's All-American and a McDonald's All-American nominee as well as an all-state selection as a senior by the St. Paul Pioneer Press... As a senior, averaged 16 points, nine rebounds, four assists, two steals and one block per game for the Cadets... A two-

time all-conference selection who helped his team to two Classic Suburban Conference championships... Team advanced to state championship game as a sophomore and sectional championship as a junior and senior... Averaged 15 points and 10 rebounds per game as a junior, including a 35-point effort which included eight threepointers... Honorable mention all-state player as a junior... Captained his basketball team as a senior and was a two-time team captain in soccer, in which he earned all-league honors as a senior.

Personal:

Born August 12, 1984... son of Angel and John Fitzgerald... The fourth of five children (two brothers, two sisters)... Comes from a family of athletes; Father and older brother (Kevin) played D-III basketball at the University of St. Thomas (Minneapolis), while his mother played D-III volleyball at the College of St. Catherine in St. Paul... Older twin sisters Shannon and Kelly were three-sport high school athletes... Younger brother Michael, also a three sport athlete, helped lead St. Thomas Academy to a Minnesota State High School Basketball Championship in 2007 ... major is marketing and entrepreneurship.

FG-FGA

56-117

84-174

140-291

Pct

47.9

48.3

48.1

3FG-FGA

30-74

52-123

82-197

Pct

40.5

42.3

41.6

FT-FTA

21-29

32-42

53-71

74.6

70

207

137

176 10

75 92 10

3.2

Fitzgerald's Career Stats

Min

617

738

Ava

19.9

21.7

20.8

GP

31

34 11

65 13 1,355

GS

Year

2005-06

2006-07

TOTAL

Fitzgerald's Game-by-Game - 2005-06													
Opponent	Min.	FG-A	3P-A	FT-A	0-D-R	F	Α	TO	В	S	Pts.		
Hillsdale Coll.	19	2-2	1-1	0-0	3-1-4	2	3	2	0	0	5		
Idaho State	25	1-5	1-5	3-6	3-2-5	2	2	2	0	0	6		
Detroit	15	1-1	0-0	0-0	1-0-1	2	1	1	0	1	2		
Eastern Mich.	24	4-9	2-5	2-2	1-2-3	1	0	1	0	2	12		
vs Texas Tech	13	2-3	1-2	0-0	2-1-3	2	1	1	0	1	11		
vs Duke	22	3-7	1-3	1-3	3-2-5	2	0	0	0	1	8		
at Valparaiso	20	0-1	0-1	0-0	1-6-7	3	1	0	0	0	0		
Northwestern St.	19	1-2	1-2	1-2	2-4-6	3	1	3	0	0	4		
North Dakota St.	14	2-7	1-4	1-1	3-3-6	4	0	0	0	0	6		
Delaware St.	26	5-7	3-5	0-0	3-4-7	2	1	1	0	0	13		
Wisconsin	21	1-3	0-1	0-0	0-2-2	2	1	1	0	0	2		
MdBaltimore Co.	18	3-4	2-3	0-1	1-5-6	3	1	1	0	4	8		
Oakland	17	1-2	1-2	1-1	0-4-4	1	0	2	0	1	4		
Morgan St.	21	4-5	3-4	0-0	0-2-2	2	0	0	0	0	11		
Savannah St.	22	2-4	1-3	2-2	1-4-5	0	1	2	1	1	7		
at Providence	25	3-8	1-5	1-1	2-3-5	4	1	2	0	0	8		
Syracuse	8	0-0	0-0	0-0	0-1-1	5	0	3	0	0	0		
at Connecticut	14	1-2	1-2	0-0	0-1-1	4	0	0	0	0	3		
West Virginia	19	1-4	0-3	0-0	1-4-5	5	3	1	0	0	2		
at Louisville	30	2-6	1-5	1-1	3-2-5	2	0	1	0	0	6		
at Pittsburgh	30	4-7	4-6	2-2	0-2-2	5	1	0	0	1	14		
Seton Hall	20	2-3	2-3	0-0	0-1-1	4	0	1	1	0	6		
at USF	14	3-3	2-2	0-0	1-1-2	4	1	0	0	0	8		
Providence	25	5-7	4-6	0-0	3-2-5	1	1	0	0	1	14		
Rutgers	30	4-14	2-7	0-0	2-2-4	2	0	0	1	0	10		
at Georgetown	27	3-4	1-2	0-0	1-2-3	2	1	1	1	0	7		
at DePaul	21	6-10	3-6	1-2	2-2-4	5	1	1	0	1	16		
Louisville	27	3-4	2-2	1-1	2-1-3	2	0	2	0	0	9		
Villanova	9	0-1	0-0	3-3	0-0-0	2	0	1	0	0	3		
at Notre Dame	29	1-8	1-8	2-2	1-6-7	3	1	2	0	0	5		
Pittsburgh	27	0-4	0-3	2-2	1-4-5	3	0	2	0	0	2		
vs St. John's	31	6-10	4-8	4-5	2-3-5	5	Ō	0	Ō	Ō	20		
vs Pittsburgh	34	6-10	4-8	4-5	0-4-4	3	1	2	Ō	1	20		
vs Michigan State	25	2-7	2-6	0-0	1-3-4	5	Ó	0	0	0	6		
			- •	- •				-			•		

Fitzgerald's Game-by-Game - 2005-06

Ficzgeratu S dame-by-dame - 2009-00											
Opponent	Min.	FG-A	3P-A	FT-A	0-D-R	F	Α	TO	В	S	Pts.
Rice	24	3-6	2-3	1-2	3-5-8	1	8	2	0	1	9
Winthrop	20	1-3	0-2	0-0	0-0-0	2	0	1	0	1	2
vs Eastern Wash.	13	1-2	1-2	0-0	0-0-0	5	1	1	0	1	3
vs Oral Roberts	25	3-4	0-1	5-6	1-3-4	2	1	1	0	2	11
vs South Carolina	29	1-2	0-1	0-0	2-1-3	1	2	4	0	0	2
at Nebraska	8	0-2	0-1	1-2	1-2-3	2	0	3	0	0	1
South Dakota St.	19	5-5	1-1	0-0	1-2-3	1	2	1	0	1	11
Valparaiso	17	2-5	2-5	2-2	0-3-3	2	1	2	0	1	8
at Wisconsin	19	3-4	1-2	0-0	1-2-3	5	1	2	0	1	7
San Francisco	15	0-1	0-1	0-0	1-1-2	4	0	0	0	0	0
Oakland	19	1-6	1-4	0-0	0-1-1	1	1	1	0	0	3
Delaware State	20	2-4	0-1	0-0	0-2-2	1	4	3	0	1	4
Lewis	16	2-4	1-2	0-0	0-2-2	3	4	3	0	0	5
Connecticut	11	0-2	0-0	0-0	1-2-3	5	1	0	0	0	0
Cincinnati	25	2-5	0-1	0-1	1-0-1	1	4	3	1	0	4
at Seton Hall	23	0-2	0-2	1-2	2-1-3	3	1	3	0	0	1
at West Virginia	28	3-7	1-5	0-0	2-1-3	3	1	3	0	1	7
at DePaul	20	0-1	0-1	0-2	0-2-2	5	1	0	0	1	0
Notre Dame	26	2-3	1-2	1-1	0-3-3	1	1	1	1	0	6
DePaul	30	6-10	6-7	0-0	1-1-2	1	0	3	0	3	18
at Pittsburgh	25	2-4	2-3	2-2	0-1-1	4	1	5	2	2	8
St. John's	17	2-5	2-5	2-2	0-0-0	3	1	1	1	1	8
at Villanova	22	1-2	0-1	0-0	0-5-5	2	0	4	0	0	2
at Rutgers	21	2-4	2-3	2-2	3-3-6	4	1	2	0	Ō	8
Georgetown	17	0-2	0-2	0-0	0-2-2	1	0	1	1	0	0
Pittsburgh	18	2-3	1-2	0-0	1-0-1	3	4	1	0	Õ	5
at Notre Dame	17	4-6	2-4	0-0	1-2-3	1	2	2	Õ	1	10
at Louisville	21	0-3	0-2	0-0	0-3-3	4	0	1	Õ	0	0
Providence	21	3-4	3-4	2-3	0-0-0	3	6	1	õ	Ő	11
vs Georgetown	16	1-2	1-2	0-0	0-0-0	õ	1	1	õ	Ő	3
vs Alabama	15	2-4	0-2	2-2	2-1-3	4	1	1	Ő	2	6
vo / labania		2 7	02		210	-			Ū	-	U
Pct Off Def	Tot	Avg P	F FO	Ast	TO BI	k	Stl	Pts	A	/g	
2.4 24 51	75	2.4 7	8 4	51	57	6	20	163		.3	
0 0 10 00	100		<u> </u>	~ 1	0 -			0 = 0			

7.4


6.4

35

415

David CUBILLAN

Sophomore • Guard • 6-0 • 175 • Maracaibo, Venezuela • St. Benedict's Prep (N.J.)



Summer 2007:

Named to the Venezuelan National Team and represented his country in international competition all over the world this past summer.

2006-07 Season:

Had two blocks, two assists and five points in collegiate debut against Hillsdale Coll. (Nov. 10) ... played 20 minutes against Detroit (Nov. 13), scoring 10 points for the first time in his career ... followed that up with 10 points against Eastern Mich. (Nov. 18) ... had four field goals for 11 points and a career high five rebounds in win over Texas Tech (Nov. 20) ... recorded career high three steals vs. Northwestern State (Dec. 1) ... led Marguette with eight points off the bench vs. North Dakota St. (Dec. 2) ... dished four assists and scored three points in 19 minutes vs. Delaware State (Dec. 5) ... scored eight points in 25 minutes in win against Oakland (Dec. 19) ... also hit three-point field goal for 12th time in 13 games this season ... made first start of career against Providence (Jan. 4), scoring three points ... played 24 minutes, scoring 14 points on 5-of-5 shots from the field, including 4-of-4 from threepoint range in win against West Virginia (Jan. 13) ... tied a season high, playing in 30 minutes off the bench in win over Pittsburgh (Jan. 21) ... connected on three of six attempts from beyond the ark for nine points against USF (Jan. 28) ... scored 10 points and connected on four-offour free throws against Rutgers (Feb. 7) ... tallied eight points off the bench against Villanova (Feb. 19) ... in 27 minutes off the bench, scored 10 points against Notre Dame (Feb. 24) ... scored a career-high 20 points, going 8-for-8 from the free throw line, and matched a career high with five rebounds against Pittsburgh (Mar. 3) ... connected for three three-point field goals, scoring nine points in the first round of the NCAA Tournament against Michigan State (Mar. 15).

High School:

Originally from Maracaibo, Venezuela ... led St. Benedict's to a championship in the 72-team AND 1 High School Basketball Championship/Metro East qualifier ... averaged 13.8 points, 5.8 assists and shot 51.0 percent from three-point range ... named a First Team All-New Jersey State Prep A selection ... led St. Benedict's to 30 wins and a no. 10 national ranking in addition to the New Jersey State Prep A state title.

Personal:

Born July 27, 1987... son of Pedro and Migdalis Leon Cubillan ... has two older brothers, Pedro and Andres, and one younger sister, Andrea ... undecided on a major.

Cubillan's Game-by-Game - 2006-07

CUDITI	an a	s gan	ie-p,	y-ua	ше —	- 2000-07					
Opponent	Min.	FG-A	3P-A	FT-A	0-D-R	F	Α	TO	В	S	Pts.
Hillsdale Coll	. 19	2-3	1-2	0-1	1-1-2	2	1	0	2	1	5
Idaho State	18	0-1	0-1	0-0	1-1-2	1	1	0	0	0	0
Detroit	20	3-5	2-3	2-2	0-0-0	2	2	2	0	0	10
Eastern Mich	n. 16	3-4	3-4	1-2	0-1-1	1	5	1	0	0	10
vs Texas Tec	h 28	4-6	3-5	0-0	1-4-5	2	1	1	0	1	11
vs Duke	19	1-3	1-3	2-3	0-1-1	2	0	1	0	0	5
at Valparaiso	23	1-3	1-3	1-2	0-2-2	0	1	1	0	1	4
Northwestern		1-5	1-4	0-0	1-1-2	2	4	1	0	3	3
North Dakota St		3-4	2-3	0-0	0-1-1	2	3	1	0	0	8
Delaware St.	19	1-2	1-1	0-0	0-0-0	0	4	0	0	2	3
Wisconsin	18	1-5	1-2	0-0	1-1-2	1	1	0	0	1	3
MdBalt. Co.	19	1-5	1-5	0-2	0-1-1	0	2	0	0	1	3
Oakland	25	2-3	2-2	2-2	0-2-2	2	2	3	1	0	8
Morgan St.	15	1-2	0-1	0-0	0-0-0	0	1	0	0	1	2
Savannah St.	10	0-0	0-0	0-0	0-0-0	2	2	0	0	0	0
at Providence	30	1-7	1-5	0-0	1-1-2	0	1	1	0	2	3
Syracuse	21	2-5	2-5	0-0	1-0-1	3	1	2	0	1	6
at Connecticut	12	0-2	0-0	0-0	0-1-1	1	1	1	0	0	0
West Virginia	24	5-5	4-4	0-0	1-3-4	1	0	1	0	1	14
at Louisville	22	0-2	0-2	0-0	0-1-1	2	0	0	0	0	0
at Pittsburgh	30	0-3	0-2	0-0	0-4-4	1	2	2	0	0	0
Seton Hall	13	0-3	0-1	0-0	0-1-1	2	1	0	0	0	0
at USF	24	3-7	3-6	0-0	0-3-3	1	2	3	0	1	9
Providence	21	2-4	2-3	0-0	0-3-3	1	1	2	0	1	6
Rutgers	23	2-6	2-5	4-4	2-1-3	1	2	0	0	0	10
at Georgetown	26	1-8	1-6	0-0	0-2-2	1	1	0	0	0	3
at DePaul	18	0-1	0-1	0-0	0-0-0	2	1	1	0	1	0
Louisville	13	1-4	1-3	1-2	0-4-4	0	0	0	0	0	4
Villanova	29	2-6	2-6	2-2	0-1-1	2	1	0	0	0	8
at Notre Dame	27	2-6	2-5	4-4	1-0-1	2	2	0	0	2	10
Pittsburgh	26	4-7	4-7	8-8	0-5-5	2	2	0	0	0	20
vs St. John's	19	1-3	1-1	2-4	0-2-2	2	1	0	0	0	5
vs Pittsburgh	30	2-7	1-4	0-0	0-3-3	3	3	0	0	0	5
vs Michigan St.	27	3-8	3-8	0-0	0-2-2	2	3	1	0	1	9

Cubi	11a	ın's	Car	eer	Stats																	
Year	GP	GS	Min	Avg	FG-FGA	Pct	3FG-FGA	Pct	FT-FTA	Pct	Off	Def	Tot	Avg	PF	FO	Ast	TO	Blk	Stl	Pts	Avg
2006-07	34	1	721	21.2	55-145	37.9	48-113	42.5	29-38	76.3	11	53	64	1.9	48	0	55	25	3	22	187	5.5

MARQUET

Dwight BURKE

Junior • Forward • 6-8 • 250 • Brooklyn, N.Y. • St. Benedict's Prep (N.J.)

Mad a ca playe ... ag rebo logge with rebo care high four point score Hall ... ag of th 200 Playe Marc thr Score thr Score Hall ... ag of th 200 Playe Marc thr Score thr Sco

2006-07 Season:

Made only field goal attempt against Hillsdale Coll. (Nov. 10) ... logged a career-high two blocks in four minutes against Detroit (Nov. 13) ... played 12 minutes scoring three points against Eastern Mich. (Nov. 18) ... against Texas Tech (Nov. 20), scored four points and had three rebounds ... had three rebounds vs. North Dakota State (Dec. 2) ... logged 17 minutes and grabbed three rebounds and tied a career high with two blocks against UMBC (Dec. 16) ... in 18 minutes, grabbed five rebounds against Syracuse (Jan. 7) ... against Connecticut (Jan. 7), set career highs for points (5) and rebounds (7) while playing in a careerhigh 23 minutes ... matched career high with five points and grabbed four rebounds in 13 minutes vs. West Virginia (Jan. 13) ... had two points and three rebounds in 10 minutes at Pittsburgh (Jan. 21) ... scored two points and grabbed two points in eight minutes vs. Seton Hall (Jan. 24) ... grabbed four rebounds in 11 minutes vs. USF (Jan. 28) ... against Notre Dame (Feb. 24), grabbed five rebounds in 19 minutes of the bench.

2005-06 Season:

Played in 20 games averaging 5.3 minutes per game ... In his Marguette debut he came off the bench and made both of his free throw attempts and grabbed one rebound against Eastern Washington (Nov. 23) ... Played a season high eight minutes against South Dakota State (Dec. 3), tallying two rebounds and two points ... Played six minutes, second most of his career, against Delaware State (Dec. 22) and Lewis (Dec. 28) ... Registered a career high three points against No. 2 Connecticut (Jan. 3) ... came off the bench to tally a layup 13 seconds into the game against UConn ... Played a career high nine minutes at Seton Hall (Jan. 11) ... Grabbed a season best three rebounds in five minutes of play at no. 16/23 West Virginia (Jan. 14) ... Saw playing time for the first time in three games against St. John's (Feb. 1) playing five minutes ... Topped his season high playing time at Villanova (Feb. 4) with 11 minutes of action ... Registered a point for the first time in eight games at Rutgers (Feb. 12) ... Saw six minutes of action in back-to-back games grabbing one rebound against Pittsburgh (Feb. 18).

 \mathbf{Z}

		A	Å
E	Y.	P	
9	No. IT		
F	Xe		
0			
~		Kal	-

Prep School/High School:

One of the nation's top 50 fifth-year players... Averaged 9.2 points, 8.8 rebounds and 3.5 blocks and shot a team best 61.0% from the field in helping lead St. Benedict's to a 26-1 record and New Jersey state prep school championship... Played two years at Christina High School in Delaware and one at Rice in New York prior to attending St. Benedict's... Originally signed a letter of intent with East Carolina in November 2004.

Personal:

Born August 4, 1986...son of Anthony Burke and Wendy Nurse...has three brothers - Reece, Isiah and Elijah and for sisters - Tomica, Jasmyn, Anissa and Kayla...majors in communications studies.

Burke's Game-by-Game — 2006-07												
Opponent	Min.	FG-A	3P-A	FT-A	0-D-R	F	Α	TO	В	S	Pts.	
Hillsdale Coll.	6	1-1	0-0	0-0	1-1-2	0	0	0	0	0	2	
Idaho State	2	0-1	0-0	0-0	1-0-1	0	0	0	0	0	0	
Detroit	4	0-0	0-0	0-0	0-0-0	0	0	0	2	0	0	
Eastern Mich.	12	1-2	0-0	1-3	2-0-2	3	0	0	1	0	3	
vs Texas Tech	14	2-2	0-0	0-0	2-1-3	2	2	0	1	0	4	
vs Duke	8	0-0	0-0	0-0	0-2-2	3	0	0	0	0	0	
at Valparaiso	7	0-0	0-0	0-0	0-0-0	4	0	1	0	1	0	
Northwestern St.	6	0-0	0-0	0-0	1-0-1	1	0	2	0	0	0	
North Dakota St.	11	0-1	0-0	0-0	1-2-3	0	0	0	0	0	0	
Delaware St.	8	0-0	0-0	0-2	0-2-2	2	0	0	0	0	2	
Wisconsin	7	0-0	0-0	0-0	0-0-0	0	0	0	0	1	0	
MdBaltimore Co.	17	0-3	0-0	0-2	1-2-3	1	0	1	2	0	0	
Oakland	5	0-1	0-0	0-0	0-0-0	2	0	1	0	0	0	
Morgan St.	6	0-0	0-0	0-0	0-1-1	1	0	0	0	0	0	
Savannah St.	6	0-0	0-0	0-0	0-0-0	0	0	0	0	0	0	
at Providence	4	0-0	0-0	0-0	0-0-0	2	0	0	0	0	0	
Syracuse	18	0-1	0-0	0-0	2-3-5	2	0	1	2	0	0	
at Connecticut	23	2-5	0-0	1-2	3-4-7	4	0	1	2	1	5	
West Virginia	13	1-1	0-0	3-4	0-4-4	2	0	0	0	0	5	
at Louisville	8	0-0	0-0	0-0	1-0-1	1	0	2	0	0	0	
at Pittsburgh	10	1-1	0-0	0-2	0-3-3	2	0	1	0	0	2	
Seton Hall	8	1-1	0-0	0-3	1-1-2	1	0	0	1	0	2	
at USF	11	0-2	0-0	0-0	3-1-4	2	1	2	0	0	0	
Providence	5	0-0	0-0	0-0	0-0-0	1	0	1	0	0	0	
Rutgers	7	0-1	0-0	1-2	0-1-1	1	0	0	0	0	1	
at Georgetown	8	0-1	0-0	1-2	2-0-2	0	0	0	0	0	1	
at DePaul	4	0-0	0-0	0-2	1-0-1	0	0	0	0	0	0	
Louisville	11	0-1	0-0	0-0	0-1-1	2	0	1	2	0	0	
Villanova	8	0-1	0-0	0-2	2-1-3	4	0	0	0	0	0	
at Notre Dame	19	1-3	0-0	0-0	2-3-5	2	0	0	1	1	2	
Pittsburgh	3	0-0	0-0	0-0	0-0-0	1	0	1	0	0	0	
vs St. John's	11	0-1	0-0	1-2	2-1-3	3	0	0	0	1	1	
vs Pittsburgh	9	0-0	0-0	0-0	0-0-0	2	0	1	0	0	0	
vs Michigan State	4	0-1	0-0	0-2	0-0-0	0	0	0	0	0	0	

Burke's Game-by-Game - 2005-06

Burke's Game-by-Game - 2009-00													
Opponent	Min.	FG-A	3P-A	FT-A	0-D-R	F	Α	TO	В	S	Pts.		
Rice					Did not pla	y							
Winthrop					Did not pla	y							
vs Eastern Wash.	5	0-0	0-0	2-2	1-0-1	1	0	1	0	0	2		
vs Oral Roberts	5	1-3	0-0	0-1	0-1-1	1	0	1	1	1	2		
vs South Carolina					Did not pla	у							
at Nebraska	2	0-0	0-0	0-0	0-0-0	1	0	0	0	0	0		
South Dakota St.	8	1-1	0-0	0-0	1-1-2	1	0	0	1	0	2 0		
Valparaiso	3	0-0	0-0	0-0	0-1-1	2	0	0	0	0	0		
at Wisconsin					Did not pla	у							
San Francisco					Did not pla	у							
Oakland	2	1-1	0-0	0-0	0-0-0	1	0	1	0	0	2		
Delaware State	6	0-0	0-0	0-0	0-1-1	0	0	1	0	0	0		
Lewis	6	1-1	0-0	0-0	0-0-0	0	0	0	0	0	2		
Connecticut	7	1-1	0-0	1-2	0-0-0	2	0	1	0	0	3		
Cincinnati	1	0-0	0-0	0-0	0-0-0	0	0	0	0	0	0		
at Seton Hall	9	0-0	0-0	0-0	0-1-1	1	0	0	0	0	0		
at West Virginia	5	0-1	0-0	0-0	0-3-3	3	0	1	0	0	0		
at DePaul	0	0-0	0-0	0-0	0-0-0	0	0	0	0	0	0		
at Notre Dame					Did not pla								
DePaul					Did not pla								
at Pittsburgh					Did not pla								
St. John's	5	0-0	0-0	0-0	0-0-0	0	0	0	0	0	0		
at Villanova	11	0-0	0-0	0-0	0-0-0	1	0	0	0	0	0		
at Rutgers	6	0-0	0-0	1-2	0-0-0	3	1	2	0	0	1		
Georgetown					Did not pla								
Pittsburgh	6	0-0	0-0	0-0	0-1-1	3	0	1	0	0	0		
at Notre Dame	4	0-1	0-0	0-0	1-0-1	1	0	0	0	0	0		
Providence	12	0-3	0-0	2-2	2-1-3	0	0	0	1	0	2		
vs Georgetown	2	0-0	0-0	0-0	0-0-0	3	0	0	0	0	0		
vs Alabama					Did not pla	у							

Burke's Career Stats Blk Year GP GS Min Avg FG-FGA Pct 3FG-FGA Pct FT-FTA Pct Off Def Tot Avg PF FO Ast TO Stl Pts Avg 2005-06 20 0 105 5.3 5-12 41.7 0-0 6-9 66.7 5 10 15 0.8 24 0 9 3 16 0.8 303 0-0 8-30 34 62 51 2006-07 34 0 8.9 10-31 32.3 26.7 28 1.8 0 14 28 0.8 3 16 5 33 TOTAL 54 15-43 34.9 0-0 14-39 35.9 44 1.4 75 25 17 44 0.8 0 408 7.6 77 0 Δ f

47

Lawrence BLACKLEDGE

Senior • Forward • 6-8 • 185 • Carbondale, Ill. • Carbondale HS/Southwestern Ill. Coll.

ARQUETTE

2006-07 Season:

Played three minutes against Hillsdale Coll. (Nov. 10) ... played 14 minutes against Detroit (Nov. 13), scoring six points, grabbing two rebounds, blocking a shot and recording two steals ... scored a career best eight points and had a career high seven rebounds against Eastern Mich. (Nov. 18) ... tallied a career high two blocks in 11 minutes vs. North Dakota State (Dec. 2) ... scored four points in 12 minutes against UMBC (Dec. 16) ... in a career long 20 minutes scored six points and grabbed three rebounds vs. Morgan State (Dec. 22).

2004-06 Seasons:

Played two seasons at Southwestern Illinois College (SWIC) ... a major contributor during his two seasons with the Blue Storm, Blackledge averaged 10.6 points, 6.5 rebounds, 3.2 blocks and shot 56-percent from the field in leading his team to 34 victories and a sixth place finish in the NJCAA national tournament in his last season ... possess a seven-foot wingspan and blocked 230 shots during his two years at SWIC ... was named First Team All-Great Rivers Athletic Conference in 2005-06 and an honorable mention NJCAA All-American.

High School:

Two-year letterwinner at Carbondale High School...As a senior, led his team to the Illinois State Tournament final four by averaging 10 points, five rebounds and three blocked shots...was named first team alldivision and conference, and honorable mention all-state.

Personal:

Born November 24, 1985...son of Kimberly Rivers...has two older brothers, Brandon and Jarvis Rivers, and two young sisters, Jade Blackledge and Breonna Clemons...majors in communications studies.

HARQUETTE 21	Blackledg		1			06- T0		7 S P	1	49	
	Upponent				- A 0	0	0	<u>ся р</u> 0	<u>ts.</u> 1		
	Hillsdale Coll.		0-0	0-0 1-40-1-1		~					
	Idaho State Detroit	8 (14 ;	0-1 3-4	0-0 1-20-1-1 (0-0 0-01-1-2		0	1	0 2	0 6		
T	Idaho State Detroit Eastern Mich. vs Texas Tech	8 (14 ;	0-1 3-4 4-8 1-1	0-0 1-20-1-1 (0-0 0-01-1-2 0-0 0-13-4-7 0-0 0-01-0-1 () 0 0 2) 0	0 1 0 0	1 1 0 0	2 0 0	0 6 8 2		
T	Idaho State Detroit Eastern Mich. vs Texas Tech vs Duke at Valparaiso	8 (14 ; 13 ; 2 ; 4 ;	0-1 3-4 4-8	0-0 1-20-1-1 0 0-0 0-01-1-2 - 0-0 0-13-4-7 - 0-0 0-01-0-1 0 0-0 0-00-0-0 0 0-0 0-00-0-0 0) 0 0 2) 0	0 1 0 0 0	1 1 0 0 0	0 2 0 0 0 0	0 6 8 2 0 0		
	Idaho State Detroit Eastern Mich. vs Texas Tech vs Duke at Valparaiso Northwestern St.	8 (14 3 13 4 3 7 2 (4 (7 7	0-1 3-4 4-8 1-1 0-0 0-1 1-4	0-0 1-20-1-1 (0-0 0-01-1-2 - 0-0 0-13-4-7 - 0-0 0-01-0-1 (0-0 0-00-0-0 (0-0 0-00-0-0 (0-0 1-23-2-5 -) 0 0 2 0 0 0 1	0 1 0 0 1 1 1	1 0 0 0 1 2	2 0 0 0 0 1	0 6 8 2 0 0 3 0		
	Idaho State Detroit Eastern Mich. vs Texas Tech vs Duke at Valparaiso Northwestern St. North Dakota St. Delaware St.	8 (14 ; 13 ; 2 ; 4 ; 7 ; 11 ;	0-1 3-4 4-8 1-1 0-0 0-1	0-0 1-20-1-1 0 0-0 0-01-1-2 0 0-0 0-13-4-7 0 0-0 0-01-0-1 0 0-0 0-00-0-0 0 0-0 1-23-2-5 0 0-0 0-00-0-0 0 0-0 0-00-0-0 0 0-0 0-01-0-1 0) 0 0 2 0 0 0 1	0 0 1 1	1 1 0 0 0 1 2 0	2 0 0 0 1 0	0 6 2 0 0 3 0 4		
	Idaho State Detroit Eastern Mich. vs Texas Tech vs Duke at Valparaiso Northwestern St. North Dakota St. Delaware St. Wisconsin MdBaltimore Co.	8 (14) 13 2 (14) 2 (14) 4 (14) 11 (14) 12 2 (14) 12 (14) 12 (14) 12 (14) 12 (14) 14	0-1 3-4 4-8 1-1 0-0 0-1 1-4 0-0 0-1 2-2	0-0 1-20-1-1 (0-0 0-01-1-2 - 0-0 0-13-4-7 - 0-0 0-01-0-1 (0-0 0-00-0-0 (0-0 0-00-0-0 (0-0 1-23-2-5 - 0-0 0-00-0-0 - 0-0 0-01-0-1 (Did not play 0-0 0-02-0-2 2	0 0 1 0 2 1	0 0 1 1 1 0	2 0 1	2 0 0 0 1 0 0	0 4 4		
	Idaho State Detroit Eastern Mich. vs Texas Tech vs Duke at Valparaiso Northwestern St. North Dakota St. Delaware St. Wisconsin MdBaltimore Co. Oakland Morgan St.	8 (14) 13 4 2 (4) 4 (0) 7 - 11 (1) 4 (1) 12 2 3 (2) 20 (2)	0-1 3-4 4-8 1-1 0-0 0-1 1-4 0-0 0-1 2-2 0-0 3-6	0-0 1-20-1-1 0 0-0 0-01-1-2 0 0-0 0-13-4-7 0 0-0 0-01-0-1 0 0-0 0-00-0-0 0 0-0 1-23-2-5 0 0-0 0-00-0-0 0 0-0 1-23-2-5 0 0-0 0-00-0-1 0 Did not play 0-0 0-02-0-2 2 0-0 2-20-0 0 0-2 0-02-1-3 0 0-0 0-21-3	0) 0 1 0 2 0 0) 0 1 1 1 1 2 1 1 2 1 1	0 0 1 1 1 0 1 0 0	2 0 1 0 1	2 0 0 0 1 0 0 0 0 2	0 4 4 2 6		
	Idaho State Detroit Eastern Mich. vs Texas Tech vs Duke at Valparaiso Northwestern St. North Dakota St. Delaware St. Wisconsin MdBaltimore Co. Oakland Morgan St. Savannah St.	8 (14) 13	0-1 3-4 4-8 1-1 0-0 0-1 1-4 0-0 0-1 2-2 0-0 3-6 0-0	0-0 1-20-1-1 0 0-0 0-01-1-2 0 0-0 0-13-4-7 0 0-0 0-01-0-1 0 0-0 0-00-0-0 0 0-0 1-23-2-5 0 0-0 0-00-0-0 0 0-0 1-23-2-5 0 0-0 0-00-0 0 0-0 0-10-1 0 Did not play 0-0 0-02-0-2 0 0-0 2-20-0 0 0-2 0-02-1-3 0 0-0 0-03-3 0	0 0 1 0 2 1 1 1 2 1 1 2 1 1	0 0 1 1 1 1 0 0 2	2 0 1 0 1 0	2 0 0 0 1 0 0 0 0 2 0	0 4 2 6 0		
	Idaho State Detroit Eastern Mich. vs Texas Tech vs Duke at Valparaiso Northwestern St. North Dakota St. Delaware St. Wisconsin MdBaltimore Co. Oakland Morgan St. Savannah St. at Providence Syracuse	8 (14) 14 (2) 13 (2) 2 (1) 4 (1) 12 (2) 3 (1) 20 (2) 10 (1) 1 (0-1 3-4 4-8 1-1 0-0 0-1 1-4 0-0 0-1 2-2 0-0 3-6	0-0 1-20-1-1 0 0-0 0-01-1-2 0 0-0 0-13-4-7 0 0-0 0-01-0-1 0 0-0 0-00-0-0 0 0-0 0-00-0-0 0 0-0 1-23-2-5 0 0-0 0-01-0-1 0 Did not play 0-0 0-02-0-2 2 0-0 2-20-0-0 0 0-2 0-02-1-3 0 0-0 0-00-3-3 0 0-0 0-00-0-0 0 0-0 0-01-0-1 0 0-0 0-00-00 0 0-0 0-01-0-1 0 0-0 0-01-0-1 0 0-0 0-01-0-1 0 0-0 0-00-00 0 0-0 0-01-0-1 0 0-0 0-01-0-1 0 0-0 0-00-00 0 0-0 0-01-0-1 0 0-0 0-00-00 0 0-0 0-00-00 0 0-0 0-00-00 0 0-0 0-00-00 0 0-0 0-00-00 0 0-0 0-00 0 0-0 0 0-0 0-00 0 0-0 0 0-0 0-00 0 0-0 0 0-	0 0 1 0 2 1 1 1 2 1 1 2 1 1	0 0 1 1 1 1 0 0 2 0	2 0 1 0 1	2 0 0 0 1 0 0 0 0 2 0 0	0 4 4 2 6		
	Idaho State Detroit Eastern Mich. vs Texas Tech vs Duke at Valparaiso Northwestern St. North Dakota St. Delaware St. Wisconsin MdBaltimore Co. Oakland Morgan St. Savannah St. at Providence Syracuse at Connecticut West Virginia	8 14 13 - 3 - 2 0 4 0 7 - 11 0 20 - 10 0 1 0 2 0	0-1 3-4 4-8 1-1 0-0 0-1 1-4 0-0 0-1 2-2 0-0 3-6 0-0 0-1	0-0 1-20-1-1 0 0-0 0-01-1-2 0 0-0 0-13-4-7 0 0-0 0-01-0-1 0 0-0 0-00-0-0 0 0-0 1-23-2-5 0 0-0 0-00-0-0 0 0-0 1-23-2-5 0 0-0 0-00-0-1 0 Did not play 0-0 0-02-0-2 2 0-0 2-20-0 0 0-2 0-02-1-3 0 0-0 0-00-3-3 0 0-0 0-00-3-3 0 0-0 0-01-0-1 0 Did not play 0-0 0-00-0-0 0	0 0 1 0 2 1 1 1 1 1 2 1 1 2 2 1 2 1 2 0 1 2 2 1 2 0 1 2 0 0 0 0	0 0 1 1 1 1 0 0 2 0 2	2 0 1 0 1 0 0	2 0 0 0 1 0 0 0 0 2 0 0	0 4 2 6 0 0 0		
	Idaho State Detroit Eastern Mich. vs Texas Tech vs Duke at Valparaiso Northwestern St. North Dakota St. Delaware St. Wisconsin MdBaltimore Co. Oakland Morgan St. Savannah St. at Providence Syracuse at Connecticut West Virginia at Louisville at Pittsburgh	8 14 13 - 3 - 2 0 4 0 7 - 11 0 20 - 10 0 1 0 2 0	0-1 3-4 4-8 1-1 0-0 0-1 1-4 0-0 0-1 2-2 0-0 3-6 0-0 0-1 0-1	0-0 1-20-1-1 0 0-0 0-01-1-2 0 0-0 0-13-4-7 0 0-0 0-01-0-1 0 0-0 0-00-0-0 0 0-0 0-00-0-0 0 0-0 1-23-2-5 0 0-0 0-00-0-0 0 0-0 0-01-0-1 0 Did not play 0-0 0-02-0-2 0 0-2 2-20-0 0 0-2 2-02-0 0 0-2 2-02-1-3 0 0-0 0-03-3 0 0-0 0-03-3 0 0-0 0-01-0-1 0 Did not play 0-0 0-00-0 0 Did not play	0 0 1 0 2 1 1 1 1 1 2 1 1 2 2 1 2 1 2 0 1 2 2 1 2 0 1 2 0 0 0 0	0 0 1 1 1 1 0 0 2 0 2	2 0 1 0 1 0 0 0	2 0 0 0 1 0 0 0 0 0 0 0 0	0 4 2 6 0 0 0		
	Idaho State Detroit Eastern Mich. vs Texas Tech vs Duke at Valparaiso Northwestern St. North Dakota St. Delaware St. Wisconsin MdBaltimore Co. Oakland Morgan St. Savannah St. at Providence Syracuse at Connecticut West Virginia at Louisville at Pittsburgh Seton Hall	8 14 13 - 3 - 2 0 4 0 7 - 11 0 20 - 10 0 1 0 2 0	0-1 3-4 4-8 1-1 0-0 0-1 1-4 0-0 0-1 2-2 0-0 3-6 0-0 0-1 0-1	0-0 1-20-1-1 0 0-0 0-01-1-2 0 0-0 0-13-4-7 0 0-0 0-01-0-1 0 0-0 0-00-0-0 0 0-0 1-23-2-5 0 0-0 0-00-0-0 0 0-0 1-23-2-5 0 0-0 0-01-0-1 0 Did not play 0-0 0-02-0-2 2 0-0 2-20-0-0 0 0-2 0-02-1-3 0 0-0 0-00-3-3 0 0-0 0-00-0-0 0 Did not play Did not play Did not play Did not play Did not play	0 0 1 0 2 1 1 1 1 1 2 1 1 2 2 1 2 1 2 0 1 2 2 1 2 0 1 2 0 0 0 0	0 0 1 1 1 1 0 0 2 0 2	2 0 1 0 1 0 0 0	2 0 0 0 1 0 0 0 0 0 0 0 0	0 4 2 6 0 0 0		
	Idaho State Detroit Eastern Mich. vs Texas Tech vs Duke at Valparaiso Northwestern St. North Dakota St. Delaware St. Wisconsin MdBaltimore Co. Oakland Morgan St. Savannah St. at Providence Syracuse at Connecticut West Virginia at Louisville at Pittsburgh Seton Hall at USF Providence	8 14 13 - 2 0 4 0 7 - 11 0 20 0 10 0 1 0 1 0 1 0	D-1 3-4 4-8 1-1 0-0 0-1 1-4 0-0 0-1 2-2 2-2 0-0 0-1 2-1 0-1 0-1	0-0 1-20-1-1 0 0-0 0-01-1-2 0 0-0 0-13-4-7 0 0-0 0-01-0-1 0 0-0 0-00-0-0 0 0-0 1-23-2-5 0 0-0 0-00-0-0 0 0-0 1-23-2-5 0 0-0 0-00-0 0 0-0 0-10-1 0 Did not play 0-0 0-00-0 0 0-0 0-01-0-1 0 Did not play Did not play Did not play Did not play Did not play	0 0 1 2 0 0 0 0 0 0 1 1 0 0 1 1 0 0 0 0 0 0 0 0 0 0 0 0 0 0 0 0 0 0	0 0 1 1 1 1 0 0 2 0 2 0	2 0 1 0 0 0 0	2 0 0 0 1 0 0 0 0 0 0 0 0 0 0 0	0 4 2 6 6 0 0 0 0		
	Idaho State Detroit Eastern Mich. vs Texas Tech vs Duke at Valparaiso Northwestern St. North Dakota St. Delaware St. Wisconsin MdBaltimore Co. Oakland Morgan St. Savannah St. at Providence Syracuse at Connecticut West Virginia at Louisville at Pittsburgh Seton Hall at USF Providence Rutgers at Georgetown	8 0 14 2 13 2 2 0 4 0 7 2 11 0 20 2 12 2 20 2 10 0 1 0 1 0 1 0 1 0 1 0 1 0	0-1 3-4 4-8 1-1 0-0 0-1 1-4 0-0 0-1 2-2 0-0 3-6 0-0 0-1 0-1	0-0 1-20-1-1 0 0-0 0-01-1-2 0 0-0 0-13-4-7 0 0-0 0-01-0-1 0 0-0 0-00-0-0 0 0-0 1-23-2-5 0 0-0 0-02-0-0 0 0-0 1-23-2-5 0 0-0 0-01-0-1 0 Did not play 0-0 0-02-0-2 2 0-0 2-20-0-0 0 0-2 0-02-1-3 0 0-0 0-00-0-0 0 0-0 0-01-0-1 0 Did not play Did not play	0 0 1 2 0 0 0 0 0 0 1 1 1 1 1 1 1 1 1 2 1 2 0 0 0 0 0 0 0 0 0 0 0 0 0 0 0 0	0 0 1 1 1 1 0 0 2 0 2 0 0 0	2 0 1 0 1 0 0 0	2 0 0 0 0 1 0 0 0 0 0 0 0 0 0 0 0 0 0	0 4 2 6 0 0 0		
	Idaho State Detroit Eastern Mich. vs Texas Tech vs Duke at Valparaiso Northwestern St. North Dakota St. Delaware St. Wisconsin MdBaltimore Co. Oakland Morgan St. Savannah St. at Providence Syracuse at Connecticut West Virginia at Louisville at Pittsburgh Seton Hall at USF Providence Rutgers at Georgetown at DePaul Louisville	8 0 14 2 13 2 2 0 4 0 7 2 11 0 20 2 12 2 20 2 10 0 1 0 1 0 1 0 1 0 1 0 1 0	0-1 3-4 4-8 1-1 0-0 0-1 1-4 4-0-0 0-1 2-2 0-0 0-1 0-1 0-1 0-1	0-0 1-20-1-1 0 0-0 0-01-1-2 0 0-0 0-13-4-7 0 0-0 0-01-0-1 0 0-0 0-00-0-0 0 0-0 0-00-0-0 0 0-0 1-23-2-5 0 0-0 0-00-0-0 0 0-0 0-01-0-1 0 Did not play 0-0 0-02-0-2 2 0-0 2-20-2 0 0-2 2-20-0-0 0 0-2 0-02-1-3 0 0-0 0-03-3 0 0-0 0-03-3 0 0-0 0-01-0-1 0 Did not play Did not play	0) 0 1 2 0) 0 0) 0 0) 0 1 1 1 1 1 1 1 1 1 1 0) 0 0) 0 0) 0 0) 0 0) 0 0) 0 0) 0	0 0 1 1 1 1 0 0 2 0 2 0 0 0	2 0 1 0 0 0 0	2 0 0 0 0 1 0 0 0 0 0 0 0 0 0 0 0 0 0	0 4 2 6 0 0 0 0		
	Idaho State Detroit Eastern Mich. vs Texas Tech vs Duke at Valparaiso Northwestern St. North Dakota St. Delaware St. Wisconsin MdBaltimore Co. Oakland Morgan St. Savannah St. at Providence Syracuse at Connecticut West Virginia at Louisville at Pittsburgh Seton Hall at USF Providence Rutgers at Georgetown at DePaul Louisville Villanova	8 0 14 2 13 2 2 0 4 0 7 2 11 0 20 2 12 2 20 2 10 0 1 0 1 0 1 0 1 0 1 0 1 0	0-1 3-4 4-8 1-1 0-0 0-1 1-4 4-0-0 0-1 2-2 0-0 0-1 0-1 0-1 0-1	0-0 1-20-1-1 0 0-0 0-01-1-2 0 0-0 0-13-4-7 0 0-0 0-01-0-1 0 0-0 0-00-0-0 0 0-0 1-23-2-5 0 0-0 0-00-0-0 0 0-0 1-23-2-5 0 0-0 0-00-0-0 0 0-0 0-01-0-1 0 Did not play 0-0 0-00-0-0 0 0-0 0-00-0-0 0 Did not play Did not play	0) 0 1 2 0) 0 0) 0 0) 0 1 1 1 1 1 1 1 1 1 1 0) 0 0) 0 0) 0 0) 0 0) 0 0) 0 0) 0	0 0 1 1 1 1 0 0 2 0 2 0 0 0	2 0 1 0 0 0 0	2 0 0 0 0 1 0 0 0 0 0 0 0 0 0 0 0 0 0	0 4 2 6 0 0 0 0		
	Idaho State Detroit Eastern Mich. vs Texas Tech vs Duke at Valparaiso Northwestern St. North Dakota St. Delaware St. Wisconsin MdBaltimore Co. Oakland Morgan St. Savannah St. at Providence Syracuse at Connecticut West Virginia at Louisville at Pittsburgh Seton Hall at USF Providence Rutgers at Georgetown at DePaul Louisville Villanova at Norte Dame Pittsburgh	8 0 14 2 13 2 2 0 4 0 7 2 11 0 20 2 12 2 20 2 10 0 1 0 1 0 1 0 1 0 1 0 1 0	0-1 3-4 4-8 1-1 0-0 0-1 1-4 4-0-0 0-1 2-2 0-0 0-1 0-1 0-1 0-1	0-0 1-20-1-1 0 0-0 0-01-1-2 0 0-0 0-13-4-7 0 0-0 0-01-0-1 0 0-0 0-01-0-1 0 0-0 1-23-2-5 0 0-0 0-01-0-1 0 Did not play 0 0-02-0-2 0-0 0-02-0-3 0 0-0 0-02-1-3 0 0-0 0-00-0-0 0 0-0 0-00-0-0 0 0-0 0-01-0-1 0 Did not play 0-0 0-00-0-0 Did not play Did not play Did not play	0) 0 1 2 0) 0 0) 0 0) 0 1 1 1 1 1 1 1 1 1 1 0) 0 0) 0 0) 0 0) 0 0) 0 0) 0 0) 0	0 0 1 1 1 1 0 0 2 0 2 0 0 0	2 0 1 0 0 0 0	2 0 0 0 0 1 0 0 0 0 0 0 0 0 0 0 0 0 0	0 4 2 6 0 0 0 0		
	Idaho State Detroit Eastern Mich. vs Texas Tech vs Duke at Valparaiso Northwestern St. North Dakota St. Delaware St. Wisconsin MdBaltimore Co. Oakland Morgan St. Savannah St. at Providence Syracuse at Connecticut West Virginia at Louisville at Pittsburgh Seton Hall at USF Providence Rutgers at Georgetown at DePaul Louisville Villanova at Notre Dame	8 0 14 2 13 2 2 0 4 0 7 2 11 0 20 2 12 2 20 2 10 0 1 0 1 0 1 0 1 0 1 0 1 0	0-1 3-4 4-8 1-1 0-0 0-1 1-4 4-0-0 0-1 2-2 0-0 0-1 0-1 0-1 0-1	0-0 1-20-1-1 0 0-0 0-01-1-2 0 0-0 0-13-4-7 0 0-0 0-01-0-1 0 0-0 0-00-0-0 0 0-0 0-00-0-0 0 0-0 1-23-2-5 0 0-0 0-02-0-2 2 0-0 2-0-2 2 0-0 2-0-2 2 0-0 2-0-2 2 0-0 2-0-2 2 0-0 2-0-2 1 0-0 0-02-0-2 0 0-0 0-02-1-3 0 0-0 0-02-3 0 0-0 0-03-3 0 0-0 0-03-3 0 0-0 0-00-0 0 0-0 0-01-0-1 0 Did not play Did not play	0) 0 1 2 0) 0 0) 0 0) 0 1 1 1 1 1 1 1 1 1 1 0) 0 0) 0 0) 0 0) 0 0) 0 0) 0 0) 0	0 0 1 1 1 1 0 0 2 0 2 0 0 0	2 0 1 0 0 0 0	2 0 0 0 0 1 0 0 0 0 0 0 0 0 0 0 0 0 0	0 4 2 6 0 0 0 0		

Blac	kle	edge	's Ca	aree	r Stat	ts																
Year	GP	GS	Min	Avg	FG-FGA	Pct	3FG-FGA	Pct	FT-FTA	Pct	Off	Def	Tot	Avg	PF	FO	Ast	T 0	Blk	Stl	Pts	Avg
2006-07	19	0	122	6.4	14-31	45.2	0-2	00.0	5-11	45.5	14	13	27	1.4	9	0	9	9	7	5	33	1.7





Junior • Guard • 6-3 • 200 • Chicago, Ill. • Hillcrest HS

Summer 2007:

Invited to take part in trials for the USA Basketball team, which participated in the Pan American Games this summer.

2006-07 Season:

Named to BIG EAST All-Conference Second Team ... Named BIG EAST Defensive Player of the Year ... Named to

Rivals.com All-Defensive First Team ... Named to NABC Division I All-District Second Team ... Named to BIG EAST Weekly Honor Roll (Dec. 27) ... Named to BIG EAST Weekly Honor Roll (Jan. 29) ... Recorded 76 assists, fifth most in Marguette single-season history ... played 35 minutes, making 7-of-22 field goals and 5of-7 free throws for a team-high 19 points against Hillsdale Coll. (Nov. 10) ... also grabbed a teamhigh seven boards against Hillsdale ... set a CBE Classic record with six steals against Idaho State (Nov. 13), a record he later tied against Duke (Nov. 21) ... had 19 points against Texas Tech and 17 against Duke and was named a member of the CBE Classic All-Tournament Team ... was named the BIG EAST Player of the Week for his efforts against Texas Tech and Duke ... tallied 10 points in victory over Valparaiso (Nov. 27) ... had 13 points against Northwestern State (Dec. 1) ... scored a team-high 16 points, going 8-for-17 from the field, and set a career-high with seven steals vs. North Dakota State (Dec. 2) ... scored a game-high 16 points, had four assists and four steals in win over Delaware State (Dec. 5) ... went 6-for-11 from the field and connected on 4-of-6 shots from the line for 16 points, five rebounds and a team-best four assists vs. Wisconsin (Dec. 9) ... scored 15 points, including a career-best nine from beyond the ark, vs. UMBC (Dec. 16) ... against Oakland (Dec. 19), was 6-for-9 from the field and 5for-7 from the line, scoring 17 points with six steal, five rebounds and four assists ... scored a career high 25 points and had seven assists against Morgan State (Dec. 22) ... after missing one game with a concussion, returned to lead the team with 16 points and five steals vs. Syracuse (Jan. 7) ... connected on nine of 13 attempts from the free throw line en route to scoring a team-high 19 points at Connecticut (Jan. 10) ... in 25 minutes vs. West Virginia (Jan. 13), scored 11 points, grabbed nine rebounds and had seven assists ... had seven assists and scored 15 points against Louisville (Jan. 15) ... recorded his first double-double of the season, tallying a career-high 10 assists while scoring 22 points against Seton Hall (Jan. 24) ... also grabbed seven rebounds and had four steals ... tallied 13 points, including game-winning layup with no time remaining on the clock against USF (Jan. 28) ... recorded second double-double of his career, scoring 18 points and matching a career high with 12 rebounds against Providence (Feb. 3) ... scored 16 points at DePaul (Feb. 14) ... against Louisville, (Feb. 17), tallied a game-high 18 points and matched a career high for three's made in a game (3) and minutes played (37) ... scored 15 points and had seven rebounds against Villanova (Feb. 19) ... went 8-for-11 from the free throw line, scoring 16 points against Notre Dame (Feb. 24).

2005-06 Season:

Named to the BIG EAST All-Rookie Team ... One of three Marquette players to start in every game this season ... Averaged 11.1 points per game - third on the team - and a team second best, 4.5 rebounds per game ... Led the team in steals with 64 and passed Doc Rivers for the freshman season steals record ... When McNeal scored 10 or more points, Marquette was 14-7 this season ... Scored 14 points in collegiate debut, shooting 5-of-7 from the floor against Rice (Nov. 18) ... Grabbed 10 rebounds in first two games to lead team in that category ... Was a Great Alaska Shootout All-Tournament selection after tallying 30 points, including 15 points against Eastern Washington (Nov. 23), and 12 rebounds in three games ... Converted all nine of his free throw attempts in three games ... Earned the Golden Eagles' second BIG EAST Rookie of the Week Selection on Nov. 27 ... Was perfect from the free throw line for the fourth consecutive game making all five of his attepmts at Nebraska (Nov. 30) ... scored a team high 12 points against Valparaiso (Dec. 7), his first double-figure scoring performance since Eastern Washington ... Topped his previous career best 15 points with 18 points against Oakland (Dec. 19) ... scored 14 of his 18 points in the first half, setting a season best for a Marquette individual ... grabbed seven rebounds against Oakland

and dished five assists ... Was one of three players to score figures contributing 10 points against Delaware State (De Scored in double figures for the fourth consecutive game points against Lewis (Dec. 28) ... Recorded a career night a 2 Connecticut (Jan. 3) with his first career double double to previous career highs with 19 points and 12 rebounds - eigh boards in the first half ... topped his career high field goal against Conncecticut with 22 ... contributed 16 points Cincinnati (Jan. 7) ... Played a season high 37 minutes at S (Jan. 11) ... One of four Golden Eagles to score in double posting 11 points at DePaul (Jan. 17) ... topped his career assists with seven at DePaul ... Accounted for three of Ma season high 10 blocks against Notre Dame (Jan. 20) ... His thr were a career high as well as his five steals, topping his prev of four against South Dakota State ... led the Golden Eagles ing effort against DePaul (Jan. 25), grabbing seven ... atte shots from the field against DePaul for his third game of the record 15 or more shots ... After a three game drought of not ing from the charity stripe, he sunk 3-of-4 free throws a John's ... Led the Golden Eagles rebounding effort with eight in nine games at Villanova (Feb. 4) ... Was perfect from the fi line for the eighth time this season making all five of his at Rutgers (Feb. 12) ... one of three Golden Eagles to score in double figures in four consecutive games (St. John's, Villanova, Rutgers, and Georgetown) ... was one of four Marquette players to score in double figures at Louisville (March 1) contributing 10 points ... made five of six free throws against Providence (March 4) his first trip to the charity stripe in two games ... was one of three Golden Eagles to score in double figures against Georgetown (March 9) adding 10 points ... Averaged 10.8 points in the last four games of the season.

High School:

Led Hillcrest to the sectional final during his senior season by averaging 20.0 points, 9.0 rebounds, 6.0 steals and 4.0 assists... Named a third team all-american by Parade Magazine... Ranked as the state of Illinois' top senior by the Illinois Prep Bullseye... Named first team all-state by the Associated Press, Chicago Tribune and Chicago Sun-Times... Played for the East Squad in the 2005 Roundball Classic held at the United Center in Chicago.

Personal:

Born June 1, 1987...son of Edward and Merlyn McNeal...has two older brothers, Jeremy and January...majors in communications studies.

e in double	Opponent	Min.	FG-A	3P-A	FT-A	O-D-R	F	Α	TO	В
)ec. 22)	Hillsdale Coll.	35	7-22	0-5	5-7	4-3-7	2	4	5	1
-	Idaho State	32	5-16	1-7	2-4	4-0-4	4	3	5	0
ne with 11	Detroit	27	3-8	1-3	0-1	0-2-2	3	7	3	2
igainst no.	Eastern Mich. vs Texas Tech	28 22	2-9 7-14	1-4 2-7	4-6 3-3	1-7-8 1-6-7	3 4	3 7	4	2 0
-	vs Texas Tech	37	7-14	0-2	3-3 3-6	4-2-6	4	2	4	0
opping his	at Valparaiso	27	3-8	1-4	3-4	1-2-3	4	1	3	0
nt of those	Northwestern St.	25	5-15	1-2	2-2	3-2-5	4	2	4	0
l attempts	North Dakota St.	32	8-17	0-3	0-1	1-0-1	3	1	5	0
	Delaware St.	34	5-11	1-2	5-6	1-2-3	2	4	3	0
s against	Wisconsin	32	6-11	0-1	4-6	2-3-5	5	4	4	2
Seton Hall	MdBaltimore Co.	25	5-11	3-5	2-3	2-3-5	4	2	1	0
	Oakland	29	6-9	0-0	5-7	2-3-5	2	4	2	0
le figures,	Morgan St. Savannah St.	31 27	8-15 1-9	2-5 0-1	7-8 4-4	0-3-3 1-2-3	4	7 5	3 6	0
r high five	at Providence	21	1-9	0-1	4-4	Did not play	•	5	0	
	Syracuse	29	7-17	2-6	0-4	1-2-3	5	3	7	1
arquette's	at Connecticut	34	5-13	0-2	9-13	3-4-7	4	4	8	0
ree blocks	West Virginia	25	4-10	0-0	3-4	3-6-9	5	7	7	0
	at Louisville	28	4-10	0-2	7-8	0-2-2	4	7	4	0
vious mark	at Pittsburgh	33	3-10	1-3	1-1	0-3-3	5	2	3	0
s rebound-	Seton Hall	34	9-15	2-4	2-2	0-7-7	2	10	3	1
	at USF	28	5-13	1-3	2-5	4-1-5	4	1 5	4	1
empted 15	Providence Rutgers	35 28	8-13 4-7	1-3 2-4	1-4 0-0	3-9-12 0-5-5	3 4	5 4	5 4	1 2
season to	at Georgetown	26	5-13	1-5	0-0	1-2-3	5	1	3	0
ot convert-	at DePaul	36	7-18	1-4	1-2	2-2-4	1	2	4	1
	Louisville	37	6-13	3-4	3-5	1-0-1	2	4	3	1
against St.	Villanova	32	6-15	1-2	2-2	2-5-7	5	3	3	0
t, his most	at Notre Dame	28	3-10	2-3	8-11	3-0-3	4	0	4	0
	Pittsburgh					Did not play				
free throw	vs St. John's					Did not play				
ttempts at	vs Pittsburgh vs Michigan State					Did not play Did not play				

McNeal's Game-by-Game - 2006-07

McNeal's Game-by-Game - 2005-06

Rice315-71-23-30-6-63182214Winthrop232-41-11-20-4-4322126vs Eastern Wash.275-60-05-533-63420315vs South Carolina252-41-12-20-2-2156128vs South Carolina252-41-12-21-3-4002027at Nebraska321-50-25-51-1-242412127South Dakota St.183-60-03-40-0-0513049Valparaiso294-100-24-40-4-42411212at Wisconsin133-70-00-02-0-25130315Oakland278-121-31-14-3-72520318Delaware State294-92-20-01-5-61420219Cincinnati357-221-54-64-8-123230116at Seton Hall373-101-22-30-4-423230116at Seton Hall373	Opponent	Min.	FG-A	3P-A	FT-A	0-D-R	F	Α	то	В	S	Pts.
vs Eastern Wash. 27 5-6 0-0 5-5 3-3-6 3 4 2 0 3 15 vs Oral Roberts 26 3-5 0-0 2-2 0-2-2 1 5 6 1 2 8 vs South Carolina 25 2-4 1-1 2-2 1-3-4 0 0 2 0 2 7 at Nebraska 32 1-5 0-2 5-5 1-1-2 4 2 4 1 2 7 South Dakota St. 18 3-6 0-0 3-4 0-0-0 5 1 3 0 4 9 Valparaiso 29 4-10 0-2 4-4 0-4-4 2 4 1 1 2 12 at Wisconsin 13 3-7 0-0 0-0 2-0-2 5 1 3 0 1 6 San Francisco 32 6-14 1-3 2-5 1-0-1 3 2 3 0 1 1 Connecticut 35	Rice	31	5-7	1-2	3-3	0-6-6	3	1	8	2	2	14
vs Oral Roberts 26 3-5 0-0 2-2 0-22 1 5 6 1 2 8 vs South Carolina 25 2-4 1-1 2-2 1-34 0 0 2 0 2 7 at Nebraska 32 1-5 0-2 5-5 1-1-2 4 2 4 1 2 7 south Dakota St. 18 3-6 0-0 3-4 0-0-0 5 1 3 0 4 9 Valparaiso 29 4-10 0-2 4-4 0-44 2 4 1 1 2 12 at Wisconsin 13 3-7 0-0 0-0 2-0-2 5 1 3 0 1 6 San Francisco 32 6-14 1-3 2-5 1-0-1 3 2 0 3 18 Delaware State 29 4-9 2-2 0-0 1-5-6 1 4 2 0 2 19 cincinnati 35 7-22	Winthrop	23	2-4	1-1	1-2	0-4-4	3	2	2	1	2	6
vs South Carolina 25 24 1-1 2-2 1-34 0 0 2 0 2 7 at Nebraska 32 1-5 0-2 5-5 1-1-2 4 2 4 1 2 7 south Dakota St. 18 3-6 0-0 3-4 0-0-0 5 1 3 0 4 9 valparaiso 29 4-10 0-2 4-4 0-4-4 2 4 1 1 2 12 at Wisconsin 13 3-7 0-0 0-0 2-0 5 1 3 0 1 6 San Francisco 32 6-14 1-3 2-5 1-0-1 3 2 3 0 3 18 Delaware State 29 4-9 2-2 0-0 1-5-6 1 4 2 0 2 10 11 Connecticut 35 7-21 0-3 2-2 2-24 3 2 3 0 1 16 3 3 <	vs Eastern Wash.	27	5-6	0-0	5-5	3-3-6	3	4	2	0	3	15
at Nebraska 32 1-5 0-2 5-5 1-1-2 4 2 4 1 2 7 South Dakota St. 18 3-6 0-0 3-4 0-0-0 5 1 3 0 4 9 Valparaiso 29 4-10 0-2 4-4 0-4-4 2 4 1 1 2 12 at Wisconsin 13 3-7 0-0 0-0 2-2 5 1 3 0 3 15 Oakland 27 8-12 1-3 1-1 4-3-7 2 5 2 0 3 18 Delaware State 29 4-9 2-2 0-0 1-5-6 1 4 2 0 2 10 Lewis 26 5-9 1-1 0-0 2-4-6 0 2 19 0 1 16 at Seton Hall 37 3-10 1-2 2-3 0-4-4 2 3 6 2 3 9 at West Virginia 32 4-9	vs Oral Roberts	26	3-5	0-0	2-2	0-2-2	1	5	6	1	2	8
South Dakota St. 18 3-6 0-0 3-4 0-0-0 5 1 3 0 4 9 Valparaiso 29 4-10 0-2 4-4 0-4-4 2 4 1 1 2 12 at Wisconsin 13 3-7 0-0 0-0 2-0-2 5 1 3 0 1 6 San Francisco 32 6-14 1-3 2-5 1-0-1 3 2 3 0 3 15 Oakland 27 8-12 1-3 1-1 4-3-7 2 5 2 0 3 18 Delaware State 29 4-9 2-2 0-0 1-5-6 1 4 2 0 2 10 Lewis 26 5-9 1-1 0-0 2-4-6 0 2 3 0 1 16 at Seton Hall 37 3-10 1-2 2-3	vs South Carolina	25	2-4	1-1	2-2	1-3-4	0	0	2	0	2	7
Valparaiso 29 4-10 0-2 4-4 0-4-4 2 4 1 1 2 12 at Wisconsin 13 3-7 0-0 0-0 2-0-2 5 1 3 0 1 6 San Francisco 32 6-14 1-3 2-5 1-0-1 3 2 3 0 3 15 Oakland 27 8-12 1-3 1-1 4-3-7 2 5 2 0 3 18 Delaware State 29 4-9 2-2 0-0 1-5-6 1 4 2 0 2 10 Lewis 26 5-9 1-1 0-0 2-4-6 0 2 5 1 0 11 Connecticut 35 7-21 0-3 2-2 2-4 3 2 3 0 1 16 at Seton Hall 37 3-10 1-2 2-3.5 4 3	at Nebraska	32	1-5	0-2	5-5	1-1-2	4	2	4	1		7
at Wisconsin 13 3-7 0-0 0-0 2-0-2 5 1 3 0 1 6 San Francisco 32 6-14 1-3 2-5 1-0-1 3 2 3 0 3 15 Oakland 27 8-12 1-3 1-1 4-3-7 2 5 2 0 3 15 Delaware State 29 4-9 2-2 0-0 1-5-6 1 4 2 0 2 10 Lewis 26 5-9 1-1 0-0 2-4-6 0 2 5 1 0 11 Connecticut 35 7-22 1-5 4-6 4-8-12 3 2 4 0 2 19 Cincinnati 35 7-21 0-3 2-2 2-24 3 6 2 3 9 at Seton Hall 37 3-10 1-2 2-3 0-44 2 3 6 2 3 9 at Wet Virginia 32 4-9 0-0 <td>South Dakota St.</td> <td>18</td> <td>3-6</td> <td>0-0</td> <td>3-4</td> <td>0-0-0</td> <td>5</td> <td>1</td> <td>3</td> <td>0</td> <td>4</td> <td>9</td>	South Dakota St.	18	3-6	0-0	3-4	0-0-0	5	1	3	0	4	9
San Francisco 32 6-14 1-3 2-5 1-0-1 3 2 3 0 3 15 Oakland 27 8-12 1-3 1-1 4-3-7 2 5 2 0 3 18 Delaware State 29 4-9 2-2 0-0 1-5-6 1 4 2 0 2 10 11 Lewis 26 5-9 1-1 0-0 2-4-6 0 2 5 1 0 11 Connecticut 35 7-21 0-3 2-2 2-24 3 2 3 0 1 16 at Seton Hall 37 3-10 1-2 2-3 0-44 2 3 6 2 3 9 at West Virginia 32 4-9 0-0 1-2 2-35 4 3 5 0 1 9 at DePaul 36 5-15 1-2 0-0 3-4.7 <td>Valparaiso</td> <td>29</td> <td>4-10</td> <td>0-2</td> <td>4-4</td> <td>0-4-4</td> <td>2</td> <td>4</td> <td>1</td> <td>1</td> <td>2</td> <td>12</td>	Valparaiso	29	4-10	0-2	4-4	0-4-4	2	4	1	1	2	12
Oakland 27 8-12 1-3 1-1 4-3-7 2 5 2 0 3 18 Delaware State 29 4-9 2-2 0-0 1-5-6 1 4 2 0 2 10 Lewis 26 5-9 1-1 0-0 2-4-6 0 2 5 1 0 11 Connecticut 35 7-22 1-5 4-6 4-8-12 3 2 4 0 2 19 Cincinnati 35 7-21 0-3 2-2 2-24 3 2 3 0 1 16 at Seton Hall 37 3-10 1-2 2-3 0-44 2 3 6 2 3 9 at West Virginia 32 4-9 0-0 1-2 2-35 4 3 5 0 1 9 at DePaul 36 5-15 1-2 0-0 3-4-7	at Wisconsin	13	3-7	0-0	0-0	2-0-2	5	1	3	0	1	6
Delaware State 29 4-9 2-2 0-0 1-5-6 1 4 2 0 2 1 Lewis 26 5-9 1-1 0-0 2-4-6 0 2 5 1 0 11 Connecticut 35 7-22 1-5 4-6 4-8-12 3 2 4 0 2 19 Cincinnati 35 7-21 0-3 2-2 2-24 3 2 3 0 1 16 at Seton Hall 37 3-10 1-2 2-3 0-44 2 3 6 2 3 9 at West Virginia 32 4-9 0-0 1-2 2-3-5 4 3 5 0 1 9 at DePaul 33 4-6 1-1 2-3 1-34 1 7 5 0 0 11 Notre Dame 30 6-9 0-0 0-2 0-3-3-3 3 <td>San Francisco</td> <td>32</td> <td>6-14</td> <td>1-3</td> <td>2-5</td> <td>1-0-1</td> <td>3</td> <td>2</td> <td></td> <td>0</td> <td></td> <td>15</td>	San Francisco	32	6-14	1-3	2-5	1-0-1	3	2		0		15
Lewis 26 5-9 1-1 0-0 2-4-6 0 2 5 1 0 11 Connecticut 35 7-22 1-5 4-6 4-8-12 3 2 4 0 2 19 Cincinnati 35 7-21 0-3 2-2 2-24 3 2 4 0 2 19 at Seton Hall 37 3-10 1-2 2-3 0-44 2 3 6 2 3 9 at West Virginia 32 4-9 0-0 1-2 2-3-3 3 5 0 1 9 at DePaul 33 4-6 1-1 2-3 1-3-4 1 7 5 0 0 11 Notre Dame 30 6-9 0-0 0-2 0-3-3 3 5 3 5 1 1 1 3 10 3 11 3 10 3 11 3	Oakland	27	8-12	1-3	1-1	4-3-7	2	5	2	0	3	18
Connecticut 35 7-22 1-5 4-6 4-8-12 3 2 4 0 2 19 Cincinnati 35 7-21 0-3 2-2 2-24 3 2 3 0 1 16 at Seton Hall 37 3-10 1-2 2-3 0-44 2 3 6 2 3 9 at West Virginia 32 4-9 0-0 1-2 2-3-5 4 3 5 0 1 9 at DePaul 33 4-6 1-1 2-3 1-34 1 7 5 0 0 11 Notre Dame 30 6-9 0-0 0-2 0-3-3 3 5 5 3 5 12 DePaul 36 5-15 1-2 0-0 3-4-7 2 3 2 0 3 110 St. John's 28 4-11 0-0 3-4 14-5 2	Delaware State	29	4-9	2-2	0-0	1-5-6	1	4	2	0	2	10
Cincinnati 35 7-21 0-3 2-2 2-24 3 2 3 0 1 16 at Seton Hall 37 3-10 1-2 2-3 0-44 2 3 6 2 3 9 at West Virginia 32 4-9 0-0 1-2 2-3-5 4 3 5 0 1 9 at DePaul 33 4-6 1-1 2-3 1-34 1 7 5 0 0 11 Notre Dame 30 6-9 0-0 0-2 0-33.3 5 5 3 5 12 DePaul 36 5-15 1-2 0-0 3-4.7 2 3 2 0 3 11 at Pittsburgh 34 5-12 0-2 0-4 0-2-2 4 5 3 1 3 10 St. John's 28 4-11 0-0 3-4 1-4-5 2 2 5 0 2 14 at Rutgers 22 4-10 0-4	Lewis	26	5-9	1-1	0-0	2-4-6	0	2	5	1	0	11
at Seton Hall 37 3-10 1-2 2-3 0-44 2 3 6 2 3 9 at West Virginia 32 4-9 0-0 1-2 2-3-5 4 3 5 0 1 9 at DePaul 33 4-6 1-1 2-3 1-3-4 1 7 5 0 0 11 9 at DePaul 36 6-15 1-2 0-0 3-4.7 2 3 2 0 3 11 9 bePaul 36 5-15 1-2 0-0 3-4.7 2 3 2 0 3 11 at Pittsburgh 34 5-12 0-2 0-4 0-2-2 4 5 3 1 3 10 St. John's 28 4-11 0-0 3-4 1-4.5 2 2 5 0 2 11 at Rutgers 22 4-10 0-4 5-5 2-1.3 4 2 3 0 3 13 3 3 13 <td>Connecticut</td> <td>35</td> <td>7-22</td> <td>1-5</td> <td>4-6</td> <td>4-8-12</td> <td>3</td> <td>2</td> <td>4</td> <td>0</td> <td>2</td> <td>19</td>	Connecticut	35	7-22	1-5	4-6	4-8-12	3	2	4	0	2	19
at West Virginia 32 4-9 0-0 1-2 2-3-5 4 3 5 0 1 9 at DePaul 33 4-6 1-1 2-3 1.3-4 1 7 5 0 0 11 Notre Dame 30 6-9 0-0 0-2 0-3-3 3 5 5 3 5 12 DePaul 36 5-15 1-2 0-0 3-47 2 3 2 0 3 11 at Pittsburgh 34 5-12 0-2 0-4 0-2-2 4 5 3 1 3 10 St. John's 28 4-11 0-0 3-4 1-4-5 2 2 5 0 2 11 at Wilanova 30 7-15 0-1 0-0 2-6-8 1 2 5 0 2 14 at Rutgers 22 4-10 0-4 5-5 2-1-3 4 2 3 0 3 13 13 Georgetown 26	Cincinnati	35	7-21	0-3	2-2	2-2-4	3	2	3	0	1	16
at West Virginia 32 4-9 0-0 1-2 2-3-5 4 3 5 0 1 9 at DePaul 33 4-6 1-1 2-3 1.3-4 1 7 5 0 0 11 Notre Dame 30 6-9 0-0 0-2 0-3-3 3 5 5 3 5 12 DePaul 36 5-15 1-2 0-0 3-4.7 2 3 2 0 3 11 at Pittsburgh 34 5-12 0-2 0-4 0-2-2 4 5 3 1 3 10 St. John's 28 4-11 0-0 3-4 14-45 2 2 5 0 2 11 at Rutgers 22 4-10 0-4 5-5 2-1-3 4 2 3 0 3 13 13 Georgetown 26 5-10 0-2 0-0 0-7-7 1 3 6 2 9 at Notre Dame 21 4-13 <td>at Seton Hall</td> <td>37</td> <td>3-10</td> <td>1-2</td> <td>2-3</td> <td>0-4-4</td> <td>2</td> <td>3</td> <td>6</td> <td>2</td> <td>3</td> <td>9</td>	at Seton Hall	37	3-10	1-2	2-3	0-4-4	2	3	6	2	3	9
at DePaul 33 4-6 1-1 2-3 1-34 1 7 5 0 0 11 Notre Dame 30 6-9 0-0 0-2 0-3-3 3 5 5 3 5 12 DePaul 36 5-15 1-2 0-0 3-4-7 2 3 2 0 3 11 at Pittsburgh 34 5-12 0-2 0-4 0-22 4 5 3 1 3 10 st. John's 28 4-11 0-0 3-4 1-4.5 2 2 5 0 2 11 at Villanova 30 7-15 0-1 0-0 2-6-8 1 2 5 0 2 14 at Rutgers 22 4-10 0-4 5-5 2-1-3 4 2 3 0 3 13 13 Georgetown 26 5-10 0-2 0-0 0-7-7 1 3 6 0 2 10 Pittsburgh 19 <	at West Virginia	32	4-9	0-0	1-2	2-3-5	4	3		0	1	
DePaul 36 5-15 1-2 0-0 3-4-7 2 3 2 0 3 11 at Pittsburgh 34 5-12 0-2 0-4 0-2-2 4 5 3 1 3 10 St. John's 28 4-11 0-0 3-4 14-5 2 2 5 0 2 11 at Villanova 30 7-15 0-1 0-0 2-6-8 1 2 5 0 2 14 at Rutgers 22 4-10 0-4 5-5 2-1.3 4 2 3 0 3 13 3 Georgetown 26 5-10 0-2 0-0 0-7-7 1 3 6 0 2 9 at Notre Dame 21 4-13 0-1 0-0 1-4-5 2 4 3 1 2 8 at Louisville 26 5-15 0-1 0-0 2-5-5		33	4-6	1-1	2-3	1-3-4	1	7	5	0	0	11
DePaul 36 5-15 1-2 0-0 3-4-7 2 3 2 0 3 11 at Pittsburgh 34 5-12 0-2 0-4 0-22 4 5 3 1 3 10 St. John's 28 4-11 0-0 3-4 14-5 2 2 5 0 2 11 at Villanova 30 7-15 0-1 0-0 2-6-8 1 2 5 0 2 14 at Rutgers 22 4-10 0-4 5-5 2-1.3 4 2 3 0 3 13 Georgetown 26 5-10 0-2 0-0 0-7-7 1 3 6 0 2 10 Pittsburgh 19 3-6 1-2 2-2 1-2-3 3 0 3 0 2 9 at Notre Dame 21 4-13 0-1 0-0 1-4-5 2 <td>Notre Dame</td> <td>30</td> <td>6-9</td> <td>0-0</td> <td>0-2</td> <td>0-3-3</td> <td>3</td> <td>5</td> <td>5</td> <td>3</td> <td>5</td> <td>12</td>	Notre Dame	30	6-9	0-0	0-2	0-3-3	3	5	5	3	5	12
St. John's 28 4-11 0-0 3-4 1-4-5 2 2 5 0 2 11 at Villanova 30 7-15 0-1 0-0 2-6-8 1 2 5 0 2 14 at Rutgers 22 4-10 0-4 5-5 2-1.3 4 2 3 0 3 13 Georgetown 26 5-10 0-2 0-0 0-7.7 1 3 6 0 2 10 Pittsburgh 19 3-6 1-2 2-2 1-2.3 3 0 3 0 2 9 at Notre Dame 21 4-13 0-1 0-0 1-4-5 2 4 3 1 2 8 at Louisville 26 5-15 0-1 0-0 2-35 2 2 3 0 2 10 Providence 19 4-10 0-0 5-6 2-4-6 2	DePaul	36	5-15	1-2	0-0	3-4-7	2	3		0	3	11
St. John's 28 4-11 0-0 3-4 1-4-5 2 2 5 0 2 11 at Villanova 30 7-15 0-1 0-0 2-6-8 1 2 5 0 2 14 at Rutgers 22 4-10 0-4 5-5 2-1-3 4 2 3 0 3 13 Georgetown 26 5-10 0-2 0-0 0-7-7 1 3 6 0 2 10 Pittsburgh 19 3-6 1-2 2-2 1-2-3 3 0 3 0 2 9 at Notre Dame 21 4-13 0-1 0-0 1-4-5 2 4 3 1 2 8 at Louisville 26 5-15 0-1 0-0 1-4-5 2 4 3 1 2 8 at Louisville 26 5-15 0-1 0-0 2-5-6 <t< td=""><td>at Pittsburgh</td><td>34</td><td>5-12</td><td>0-2</td><td>0-4</td><td>0-2-2</td><td>4</td><td>5</td><td>3</td><td>1</td><td>3</td><td>10</td></t<>	at Pittsburgh	34	5-12	0-2	0-4	0-2-2	4	5	3	1	3	10
at Villanova 30 7-15 0-1 0-0 2-6-8 1 2 5 0 2 14 at Rutgers 22 4-10 0-4 5-5 2-1-3 4 2 3 0 3 13 Georgetown 26 5-10 0-2 0-0 0-7-7 1 3 6 0 2 10 Pittsburgh 19 3-6 1-2 2-2 1-2-3 3 0 3 0 2 9 at Notre Dame 21 4-13 0-1 0-0 1-4-5 2 4 3 1 2 8 at Louisville 26 5-15 0-1 0-0 2-3-5 2 2 3 0 2 10 Providence 19 4-10 0-0 5-6 24-6 2 1 5 0 2 13 vs Georgetown 26 5-12 0-2 0-0 2-24 2 3 5 0 1 10 <td></td> <td>28</td> <td>4-11</td> <td>0-0</td> <td>3-4</td> <td>1-4-5</td> <td>2</td> <td>2</td> <td>5</td> <td>0</td> <td>2</td> <td>11</td>		28	4-11	0-0	3-4	1-4-5	2	2	5	0	2	11
at Rutgers 22 4-10 0-4 5-5 2-1-3 4 2 3 0 3 13 Georgetown 26 5-10 0-2 0-0 0-7-7 1 3 6 0 2 10 Pittsburgh 19 3-6 1-2 2-2 1-2-3 3 0 3 0 2 9 at Notre Dame 21 4-13 0-1 0-0 1-4-5 2 4 3 1 2 8 at Louisville 26 5-15 0-1 0-0 2-3-5 2 2 3 0 2 9 at Notre Dame 21 4-13 0-1 0-0 1-4-5 2 4 3 1 2 8 at Louisville 26 5-15 0-1 0-0 2-3-5 2 2 3 0 2 10 Providence 19 4-10 0-0 5-6 2-4-6 <t< td=""><td>at Villanova</td><td>30</td><td>7-15</td><td>0-1</td><td>0-0</td><td>2-6-8</td><td>1</td><td>2</td><td></td><td>0</td><td>2</td><td>14</td></t<>	at Villanova	30	7-15	0-1	0-0	2-6-8	1	2		0	2	14
Georgetown 26 5-10 0-2 0-0 0-7-7 1 3 6 0 2 10 Pittsburgh 19 3-6 1-2 2-2 1-2-3 3 0 3 0 2 9 at Notre Dame 21 4-13 0-1 0-0 1-4-5 2 4 3 1 2 8 at Louisville 26 5-15 0-1 0-0 2-3-5 2 2 3 0 2 10 Providence 19 4-10 0-0 1-4-5 2 4 3 1 2 8 vs Georgetown 26 5-12 0-2 0-0 2-3-5 2 2 3 0 2 10		22	4-10	0-4	5-5	2-1-3	4	2	3	0	3	13
Pittsburgh 19 3-6 1-2 2-2 1-2-3 3 0 3 0 2 9 at Notre Dame 21 4-13 0-1 0-0 14-5 2 4 3 1 2 8 at Louisville 26 5-15 0-1 0-0 14-5 2 4 3 1 2 8 providence 19 4-10 0-0 5-6 2-46 2 1 5 0 2 13 vs Georgetown 26 5-12 0-2 0-0 2-24 2 3 5 0 1 10			5-10	0-2	0-0	0-7-7	1	3		0	2	
at Notre Dame 21 4-13 0-1 0-0 1-4-5 2 4 3 1 2 8 at Louisville 26 5-15 0-1 0-0 2-3-5 2 2 3 0 2 10 Providence 19 4-10 0-0 5-6 2-4-6 2 1 5 0 2 13 vs Georgetown 26 5-12 0-2 0-0 2-2-4 2 3 5 0 1 10		19	3-6	1-2	2-2	1-2-3	3	0	3	0	2	9
at Louisville 26 5-15 0-1 0-0 2-3-5 2 2 3 0 2 10 Providence 19 4-10 0-0 5-6 2-4-6 2 1 5 0 2 13 vs Georgetown 26 5-12 0-2 0-0 2-2-4 2 3 5 0 1 10		21	4-13	0-1	0-0	1-4-5	2	4	3	1	2	8
Providence 19 4-10 0-0 5-6 2-4-6 2 1 5 0 2 13 vs Georgetown 26 5-12 0-2 0-0 2-2-4 2 3 5 0 1 10				0-1	0-0	2-3-5	2	2		0		10
vs Georgetown 26 5-12 0-2 0-0 2-2-4 2 3 5 0 1 10				0-0	5-6		2	1		0		13
				0-2	0-0	2-2-4	2	3		0	1	
							_	-				
	io i nabarna			• •				Ŭ	Ŭ	Ŭ	Ŭ	

McNe	al	s Ca	aree	r St	ats																	
Year	GP	GS	Min	Avg	FG-FGA	Pct	3FG-FGA	Pct	FT-FTA	Pct	Off	Def	Tot	Avg	PF	FO	Ast	TO	Blk	Stl	Pts	Avg
2005-06	31	31	853	27.5	138-312	44.2	13-46	28.3	54-72	75.0	40	100	140	4.5	77	2	85	117	14	64	343	11.1
2006-07	29	29	876	30.2	154-369	41.7	30-96	31.3	88-129	68.2	50	88	138	4.8	102	6	109	118	16	76	426	14.7
TOTAL	60	60	1,729	28.8	292-681	42.9	43-142	30.3	142-201	70.6	90	188	278	4.6	179	8	194	235	30	140	769	12.8

S Pts. 3 19

3 19 6

3 7 13 16

4 16

1 16 0 15

1

1 15 16

17 10

6

19

11 1 15

22

13 18

10

11 16

18



Wesley MATTHEWS

Junior • Guard • 6-5 • 215 • Madison, Wis. • Madison Memorial HS

Summer 2007:

Invited to take part in trials for the USA Basketball team which participated in the Pan American Games this summer.

2006-07 Season:

Named to BIG EAST Weekly Honor Roll (Jan. 2) ... grabbed a team high seven rebounds against Hillsdale Coll. (Nov. 10) ... scored 15 points against Detroit (Nov. 13) ... against Eastern Mich. (Nov. 18) scored 15 points in second consecutive game ... led Marquette with 20 points in CBE semifinal against Texas Tech (Nov. 20) ... went 5-for-8 from

> the field, scoring 11 points in victory over Valparaiso (Nov. 27) ... scored 14 points and grabbed eight rebounds vs. Northwestern State (Dec. 1) ... tallied a season high nine rebounds and added nine points against North Dakota State (Dec. 2) ... led Marguette with five assists and scored 15 points vs. Delaware State (Dec. 5) ... grabbed nine points, four rebounds and had three assists against Wisconsin (Dec. 9) ... scored 10 points and had four rebounds vs. Oakland (Dec. 19) ... against Morgan State (Dec. 22), grabbed six rebounds and tied a career high with six assists ... set a career high with 22 points, going 7-for-8 from the field and 6-for-10 from the line and matched a season high with nine rebounds against Savannah St. (Dec.

30) ... against Providence (Jan. 4), scored 14 points on a career high 18 attempts from the field ... tallied 14 points and grabbed eight rebounds vs. Syracuse (Jan. 7) ... scored 10 points and grabbed eight rebounds vs. Connecticut (Jan. 10) ... scored 13 points against West Virginia (Jan. 13) ... went 5for-6 from the field, including 3-for-4 from beyond the ark, to score 17 points at Louisville (Jan. 15) ... made 10 of 11 free throw attempts en route to scoring 14 points against Pittsburgh (Jan. 21) ... in a careerhigh 38 minutes against Seton Hall (Jan. 24), went 10-for-12 from the free throw line and tied a career-high with 22 points ... also matched a season high with four steals ... scored 12 points and was a perfect 8for-8 from the free throw line against USF (Jan. 28) ... went 10-for-10 from the free throw line en route to scoring 12 points against Providence (Feb. 3) ... matched a season high with nine rebounds and scored 12 points against DePaul (Feb. 14) ... made a career-high 12 free throws on 12 attempts, had 16 points and grabbed seven rebounds against Villanova (Feb. 19) ... scored a team-high 17 points, going 7-for-8 from the field against Notre Dame (Feb. 24) ... registered 20 points against Pittsburgh (Mar. 3) ... scored 15 points, going 9-for-10 from the free throw line, against St. John's (Mar. 7) ... had 19 points and seven rebounds against Pittsburgh (Mar. 8) ... scored 10 points and had six rebounds in first round of NCAA Tournament against Michigan State (Mar. 15).

2005-06 Season:

Played in 23 games for the Golden Eagles making 13 consecutive starts before suffering a stress fracture in his right foot ... Averaged 9.0 points and 4.0 rebounds per game ... After returning to play, he average 7.4 points, 3.2 rebounds in 23.0 minutes per game ... Was fourth on the team in scoring average with 9.0 points per game, second on the team from long range making 43.8 percent of his attempts ... Scored seven points in 15 minutes in collegiate debut against Rice (Nov. 18) ... Added 11 in Pepsi Blue & Gold Championship on 4-of-7 shooting against Winthrop (Nov. 19) ... notched his second concsecutive double digit point performance contributing 12 points in 17 minutes against Eastern Washington (Nov. 23), including eight points from the free throw line ... registered career highs in points (18), rebounds (7) and free throws (9) at Nebraska (Nov. 30) ... went to the free throw line 11 times at Nebraska converting a game high nine of his attempts ... grabbed six steals against South Dakota State (Dec. 3), a season high by any Marquette individual ... played a season high 32 minutes against Valparaiso (Dec. 7) ... led Marguette in steals for the second consecutive game with four against Valpo ... dished a season high six assist against Valpo ... held scoreless in the first half for the first time all season at Wisconsin (Dec. 10) ... Was perfect from the charity stripe making all four of his attempts at Wisconsin ... matched a season high seven rebounds against San Francisco (Dec. 17) ... led Marquette in assists agaisnt San Francisco with three ... Led Marguette with a career best 21 points against Oakland (Dec. 19) ... set career bests in in field goals (7), field goals attempted (12), three pointers (3) and three-point attempts (4) ... His 15 second half points were the best MU individual total for a second half ... his 21 points

made him the fourth different player to score 20 or more points for Marguette this season ... Led Marguette for the second consecutive game with 12 points against Delaware State (Dec. 22) ... Was perfect from the free throw line for the fifth time this season making all four of his attempts against Delaware State ... Topped his previous career best seven rebounds with 13 against Lewis (Dec. 28) ... Came off the bench to play in his first game against St. John's (Feb. 1) since Lewis (Dec. 28) after suffering a stress fracture in his right foot ... Saw 17 minutes of action against St. John's and dished a team high four assists ... He had one assist and one rebound in his first shift of four minutes against St. John's Came off the bench to score four points making both of his attempts at Villanova (Feb. 4) ... Came off the bench and recorded nine points and four rebounds leading all bench scorers at Rutgers (Feb. 12) ... scored the Golden Eagles' only two bench points against Georgetown (Feb. 16) ... led the bench in scoring with 13 points against Pittsburgh (Feb. 18) for the fourth straight came since he came back from injury ... His 13 points marks the first time since December he has scored 10 or more points ... made his second most field goals (five) this season against Pitt ... Accounted for all of the bench scoring at Louisville (March 1) scoring 10 points ... was near perfect from the field making seven of eight attempts for 18 points against Providence (March 4) ... with his 18 points he tied his second highest point total of the season and his largest since returning from a mid-season foot injury ... Gave the Golden Eagles a huge spark off the bench against Georgetown (March 9) scoring 14 points and grabbing six rebounds ... six of his points came at the charity stripe, the most times he has converted from the free throw line since coming back from injury.

High School:

Named Mr. Basketball for the state of Wisconsin by the WBCA/Milwaukee Journal Sentinel... 2005 Associated Press Wisconsin Player of the Year... AP and Milwaukee Journal Sentinel first team all-state selection... Averaged 22.5 points in leading his team to a 24-2 record and state championship as a senior.... Rated No. 56 by Hoopmasters.com following his senior season... Named second team all-state by the Journal Sentinel as a junior, averaging 15.8 points and helping Memorial reach the state championship game.

Personal:

Born October 14, 1986...son of Pam Moore and Wes Matthews... mother was a two-sport athlete and track standout at the University of Wisconsin and was inducted in to the school's hall of fame in September 2006... father played basketball at Wisconsin and spent nine years in the NBA with six different teams.... majors in advertising.

Matthews'											
Opponent	Min.	FG-A	3P-A	FT-A	0-D-R	F	A	TO	B	S	Pts.
Hillsdale Coll.	28	1-5	0-1	4-7	2-5-7	5	2	4	0	0	6
Idaho State	36	3-13	0-4	1-4	2-3-5	1	1	1	0	1	7
Detroit	24	6-9	3-4	0-0	2-6-8	1	1	0	0	1	15
Eastern Mich.	28	5-8	2-4	3-3	0-2-2	1	3	2	1	2	15
vs Texas Tech	33	7-11	1-2	5-8	0-4-4	1	6	5	0	3	20
vs Duke	30	2-9	1-2	3-4	2-2-4	2	0	1	0	1	8
at Valparaiso	31	5-8	1-4	0-0	2-2-4	2	0	4	0	1	11
Northwestern St.	32	5-11	0-3	4-5	1-7-8	0	5	4	0	2	14
North Dakota St.	34	3-11	0-3	3-4	6-3-9	1	3	3	0	3	9
Delaware St.	30	5-11	2-4	3-5	1-3-4	1	5	1	0	3	15
Wisconsin	34	3-11	0-3	3-3	1-3-4	5	1	3	0	3	9
MdBaltimore Co.	28	2-4	0-1	0-2	2-2-4	0	1	1	0	0	4
Oakland	35	4-7	0-1	2-4	2-2-4	3	2	2	0	1	10
Morgan St.	24	3=6	0-2	2-2	0-6-6	3	6	0	0	0	8
Savannah St.	29	7-8	2-2	6-10	3-6-9	2	0	2	2	0	22
at Providence	34	6-18	1-4	1-2	3-2-5	4	1	2	0	2	14
Syracuse	34	6-18	0-3	2-3	4-4-8	4	5	5	1	1	14
at Connecticut	34	3-5	0-0	4-6	1-7-8	2	2	5	0	2	10
West Virginia	36	5-6	0-1	3-5	0-1-1	3	3	1	0	2	13
at Louisville	36	5-6	3-4	4-6	1-4-5	2	1	1	0	1	17
at Pittsburgh	33	2-5	0-1	10-11	1-2-3	4	1	0	0	3	14
Seton Hall	38	6-13	0-0	10-12	1-4-5	2	2	4	0	4	22
at USF	35	2-11	0-1	8-8	2-4-6	0	2	0	0	1	12
Providence	30	1-6	0-2	10-10	1-1-2	4	1	5	0	0	12
Rutgers	31	4-8	0-1	2-4	4-2-6	5	1	2	0	0	10
at Georgetown	19	1-3	0-1	0-0	0-2-2	2	1	2	0	0	2
at DePaul	28	3-9	1-3	5-6	3-6-9	4	2	5	0	1	12
Louisville	33	2-7	0-3	4-5	3-2-5	2	2	2	0	3	8
Villanova	27	2-5	0-1	12-12	3-4-7	1	2	3	õ	3	16
at Notre Dame	22	7-8	1-2	2-3	2-2-4	5	1	1	õ	0	17
Pittsburgh	36	7-15	1-3	5-7	0-3-3	2	4	3	0	3	20
vs St. John's	34	2-9	2-4	9-10	2-3-5	3	4	õ	0	0	15
vs Pittsburgh	35	6-11	1-2	6-6	2-5-7	3	3	4	0	1	19
vs Michigan State	31	2-9	1-2	5-6	5-1-6	4	1	6	1	1	10

Matthews' Game-by-Game - 2005-06

mattnews'	Gai	ie-di	/-ua	me -	- 200	フー	00				
Opponent	Min.	FG-A	3P-A	FT-A	0-D-R	F	Α	TO	В	S	Pts.
Rice	15	3-4	0-0	1-1	0-1-1	3	1	4	0	1	7
Winthrop	29	4-7	1-3	2-2	1-2-3	3	2	3	0	1	11
vs Eastern Wash.	17	2-5	0-0	8-10	1-4-5	4	0	1	0	2	12
vs Oral Roberts	20	1-7	0-0	0-0	2-1-3	3	1	1	0	0	2
vs South Carolina	30	3-9	1-2	2-2	3-3-6	0	5	1	0	1	9
at Nebraska	29	4-10	1-1	9-11	5-2-7	4	4	4	1	2	18
South Dakota St.	25	3-7	1-1	3-6	1-2-3	1	4	4	1	6	10
Valparaiso	32	2-10	0-2	0-0	0-2-2	2	6	3	0	4	4
at Wisconsin	32	2-12	1-3	4-4	2-1-3	4	0	0	0	1	9
San Francisco	27	1-7	0-0	5-6	1-6-7	1	3	2	1	2	7
Oakland	29	7-12	3-4	4-5	1-4-5	2	2	2	1	1	21
Delaware State	28	3-4	2-2	4-4	1-2-3	1	2	5	0	3	12
Lewis	30	1-9	0-3	0-0	5-8-13	3	5	2	0	1	2
Connecticut					Did not play	y					
Cincinnati					Did not play	y					
at Seton Hall					Did not play						
at West Virginia					Did not play						
at DePaul					Did not play						
Notre Dame					Did not play						
DePaul					Did not play						
at Pittsburgh					Did not play	y					
St. John's	17	0-3	0-0	0-0	0-3-3	1	4	0	0	0	0
at Villanova	9	2-2	0-0	0-0	0-0-0	1	1	4	0	0	4
at Rutgers	26	3-7	0-1	3-4	2-2-4	3	1	0	0	0	9
Georgetown	21	1-3	0-1	0-0	2-2-4	2	1	3	0	0	2
Pittsburgh	26	5-8	1-2	2-2	1-3-4	1	3	3	0	0	13
at Notre Dame	24	0-4	0-0	3-4	0-1-1	1	2	3	1	1	3
at Louisville	32	3-10	1-3	3-4	0-4-4	3	0	0	0	1	10
Providence	27	7-8	2-2	2-3	0-3-3	4	1	4	0	1	18
vs Georgetown	24	4-7	0-1	6-7	4-2-6	2	1	1	0	1	14
vs Alabama	24	4-8	0-1	2-5	2-1-3	2	2	2	0	0	10

Ma	tthe	ews	5' (Care	er S	Stats																	
Year	Gl	PG	GS	Min	Avg	FG-FGA	Pct	3FG-FGA	Pct	FT-FTA	Pct	Off	Def	Tot	Avg	PF	FO	Ast	Т0	Blk	Stl	Pts	Avg
2005-	06 23	3 1	13	573	24.9	65-163	39.9	14-32	43.8	63-80	78.8	34	59	93	4.0	51	0	51	52	5	29	207	9.0
2006-	07 34	4 3	34	1,062	31.2	133-304	43.8	23-80	28.8	141-183	77.0	64	115	179	5.3	84	4	75	84	5	49	430	12.6
TOTA	L 57	14	47	1,635	28.7	198-467	42.4	37-112	33.0	204-263	77.6	98	174	272	4.8	135	4	126	136	10	78	637	11.2

Lazar HAYWARD

Sophomore • Forward • 6-6 • 225 • Buffalo, N.Y. • Notre Dame Prep (Mass.)

OUETRE DUETRE

2006-07 Season:

Scored six points in his collegiate debut and grabbed five boards against Hillsdale Coll. (Nov. 10) ... scored 14 points in 17 minutes against Detroit (Nov. 14), where he also swiped four steals ... had a career high eight rebounds and two assists to go along with eight points in win over Eastern Mich. (Nov. 18) ... registered eight points in 15 minutes against Valparaiso (Nov. 27) ... clocked in 18 minutes and scored six points vs. North Dakota State (Dec. 2) ... scored 10 points and matched a career best with eight rebounds in 21 minutes against Wisconsin (Dec. 9) ... tallied 13 points and grabbed a team high seven rebounds against UMBC (Dec. 16) ... scored six points in 14 minutes vs. Oakland (Dec. 19) ... in 20 minutes, scored eight points and grabbed five rebounds against Morgan State (Dec. 22) ... scored 12 points, going 8-for-8 from the free throw line, while playing 21 minutes off the bench ... scored seven points and grabbed five rebounds in 18 minutes vs. Syracuse (Jan. 7) ... in 16 minutes against Seton Hall (Jan. 24), had seven points and three rebounds ... recorded five points and five rebounds in 13 minutes against Providence (Feb. 3) ... matched a career high with 14 points against Georgetown (Feb. 10) ... matched a season high with eight rebounds again DePaul (Feb. 14) ... playing in a career-high 28 minutes against Villanova (Feb. 19), scored a careerbest 18 points ... reached double-digits in points (14) for the eighth time this season, against St. John's (Mar. 7) ... registered 11 points against Pittsburgh (Mar. 8).

High School:

Hayward played at Notre Dame Prep in Fitchburg, Mass. ... was rated among the top-25 wings by Scout.com and the number 69 overall prospect of 2006 by Hoopmaster.com's Van Coleman ... averaged 27.0 points and was named All-Prep School Invitational Team in 2005 ... averaged 18.8 points, 7.9 rebounds, and shot 42.0 percent from three point range and 86.0 percent from the free throw line as a senior ... co-MVP of the National Prep School Invitational.

Personal:

Born November 26, 1986...son of Lazar Sr...has a younger brother, Avery...major is undecided.

32

MARQUETTE

咽

MARQUETTE

SYRACUS

П	layward's	Gai	ne-p;	y-ua	me -	- 200	0-	U/				
0	oponent	Min.	FG-A	3P-A	FT-A	0-D-R	F	Α	TO	В	S	Pts.
	Hillsdale Coll.	16	3-5	0-0	0-0	2-3-5	2	0	0	0	1	6
	Idaho State	7	1-3	0-0	0-0	0-0-0	0	0	0	0	0	2
	Detroit	17	5-8	2-4	2-4	1-2-3	1	0	1	0	4	14
	Eastern Mich.	14	5-12	2-4	1-2	4-4-8	0	1	1	2	1	13
VS	Texas Tech	18	1-6	0-4	1-2	1-5-6	3	0	3	0	1	3
VS	Duke	10	1-2	0-1	0-0	1-1-2	1	0	1	0	0	2
at	Valparaiso	15	4-7	0-1	0-1	0-1-1	3	0	1	0	0	8
	Northwestern St.	11	2-3	0-1	0-0	0-1-1	3	0	0	0	0	4
	North Dakota St.	18	2-8	0-2	2-2	2-2-4	2	0	1	0	0	6
	Delaware St.	12	0-1	0-0	0-0	1-1-2	3	0	2	0	0	0
	Wisconsin	21	5-12	0-4	0-0	5-3-8	2	0	1	0	1	10
	MdBaltimore Co.	16	6-11	0-1	1-4	6-1-7	2	0	3	1	1	13
	Oakland	14	2-4	0-0	2-4	1-1-2	3	0	0	0	0	6
	Morgan St.	20	3-7	0-1	2-2	0-5-5	1	0	1	0	1	8
	Savannah St.	13	0-2	0-1	2-4	1-2-3	1	1	1	0	1	2
at	Providence	21	2-9	0-1	8-8	4-1-5	2	0	1	0	1	12
	Syracuse	18	2-3	0-0	3-4	3-2-5	1	0	1	0	1	7
at	Connecticut	13	1-5	0-1	0-0	2-0-2	3	0	1	0	2	2
	West Virginia	13	1-1	1-1	1-2	0-0-0	0	0	0	0	0	4
at	Louisville	8	1-1	0-0	0-0	0-1-1	1	0	0	0	0	2
at	Pittsburgh	9	2-5	0-1	0-0	1-0-1	3	0	3	0	1	4
	Seton Hall	16	3-4	0-1	1-4	1-2-3	3	0	0	0	0	7
at	USF	13	0-3	0-1	1-2	2-0-2	2	0	1	0	1	1
	Providence	13	2-5	0-0	1-2	3-2-5	3	1	1	0	2	5
	Rutgers	10	2-3	1-2	0-0	0-3-3	0	0	0	0	0	5
at	Georgetown	17	4-7	1-1	5-5	3-1-4	1	0	0	0	0	14
	DePaul	19	2-4	0-0	0-2	3-5-8	4	0	1	0	0	4
	Louisville	16	1-3	0-0	2-2	2-1-3	2	3	2	0	0	4
	Villanova	28	5-7	2-3	6-8	2-2-4	5	0	1	0	0	18
	at Notre Dame	20	1-5	0-3	0-0	1-2-3	4	1	1	0	0	2
	Pittsburgh	28	3-10	0-2	1-2	2-2-4	4	1	1	Õ	1	7
1	vs St. John's	26	5-13	1-4	3-5	4-3-7	1	1	2	0	0	14
/	vs Pittsburgh	18	4-10	0-2	3-3	2-0-2	4	1	1	0	0	11
1	vs Michigan Sta		2-5	0-1	0-0	0-4-4	3	0	2	Ő	0	4

Hayw	ar	d's (Care	er S	Stats																	
Year	GP	GS	Min	Avg	FG-FGA	Pct	3FG-FGA	Pct	FT-FTA	Pct	Off	Def	Tot	Avg	PF	FO	Ast	TO	Blk	Stl	Pts	Avg
2006-07	34	16	553	16.3	83-194	42.8	10-48	20.8	48-72	66.7	61	63	124	3.6	73	1	10	35	3	20	224	6.6

55

MARQUI



Trevor MBAKWE

MARQUETTE **33**

Freshman • Forward • 6-7 • 240 • St. Paul, Minn. • St. Bernard's HS

High School:

Ranked among the top prep prospects in the nation by numerous recruiting services, including Rivals.com, Scout.com, HoopScoopOnline.com and Hoopmasters.com ... averaged 21.6 points, 12.7 rebounds and 4.5 blocks per game as a senior at St. Bernard's High School in St. Paul, Minn. ... shot 64 percent from the field ... helped guide the team to a 32-1 overall record and an appearance in the state tournament semifinals ... named to the event's all-tournament squad ... also earned a spot on the all-metro team ... all-state selection at Henry Sibley High School as a junior ... contributed 21.2 points, 12.5 rebounds and 3.0 blocks per game that season ... invited to Nike All-American Camp ... reached double figures in points in all but one game ... program posted a 17-11 record ... chipped in 24.3 points and 13.6 rebounds per game as a sophomore ... tabbed first team all-metro by the Minneapolis Star Tribune.

Personal:

Born January 24, 1989 ... son of Ana Davis and Marc Mbakwe ... major is undecided.

Golden Eagle PROFILES

MARO BABKE		Favorite NBA player	Favorite food	Favorite sport, other than basketball	Favorite entertainer	If I was a pro wrestler, my name would be	Favorite class at Marquette	Place I'd most like to visit	Nickname of my high school team
0	SCOTT Christopherson	Kobe Bryant	Pizza	Football	Jay-Z	Scottie 2 Hottie	Math 70	Anywhere in Europe	Bluegolds
1	DOMINIC James	Allen Iverson	Soul Food	Baseball	Т.І.	King Glaze	Spanish	Italy	Red Devils
2	MAURICE ACKER	Allen Iverson	Chicken	Football	Martin Lawrence	Go Getta	Theatre	Jamaica	Hawks
4	PATRICK HAZEL	Kobe Bryant	Lasagna	Bowling	Neyo	The Fly Swatter	Sociology	Los Angeles	Buccaneers
5	DAN FITZGERALD	Dirk Nowitzki	Buffalo Wings	Soccer	G. Love & Special Sauce	Bobby Malibu	Entreprenuership Venture Creation	Virgin Islands	Cadets
10	DAVID Cubillan	Dwyane Wade	Platains w/ Chicken & Rice	Baseball	Chris Tucker	Vennekiller	Sociology	Italy	Grey Bees
12	DWIGHT BURKE	Kobe Bryant	West Indian	Football	Jay-Z	BK Bully	Sociology	Africa	Grey Bees
21	LAWRENCE BLACKLEDGE	Tracy McGrady	Pork Chops	Football	Martin Lwrence	Slim	Persuasion Communication	Hawaii	Terriers
22	JEREL MCNEAL	Kobe Bryant	Cheeseburgers	Football	Eddie Murphy	Southside Hitman	History of Jazz	Brazil	Hawks
23	WESLEY MATTHEWS	Kobe Bryant	Whatever Grandma makes	Soccer	Eddie Murphy	Street Sweeper	Advertising	Brazil	Spartans
32	LAZAR HAYWARD	Kobe Bryant	Buffalo Wings	Baseball	Shaq	L-Zorro	Spanish	Paris	Bulls
33	TREVOR MBAKWE	Kevin Garnett	Chicken	Football	Martin Lawrence	Tenacious-T	Coaching	Virgin Islands	Bulldogs
41	OUSMANE BARRO	Kobe Bryant	Lasagna	Soccer	Chris Tucker	Big O	Western Civilization	Egypt	Jaguars
42	TOMMY BRICE	Pete Maravich	BBQ Chicken Pizza	Baseball	Adam Sandler	T-NICE	Gross Anatomy	England	Lancers

Ousmane BARRO

Senior • Forward • 6-10 • 235 • Dakar, Senegal • Chicago Julian

2006-07 Season:

Hit 4-of-7 shots and grabbed seven rebounds in win over Hillsdale Coll. (Nov. 10) ... played 31 minutes against Idaho State (Nov. 13), grabbing 10 rebounds ... scored eight points against Detroit (Nov. 14) ... scored eight against Duke (Nov. 21) in CBE Classic final ... registered first double-double of career, scoring a season high 10 points while grabbing a

career best 13 rebounds against Valparaiso (Nov. 27) ... recorded career highs with 34 minutes and 21 points, going 10-for-13 from the field, and matched career highs of 13 rebounds and three blocks against Northwestern State (Dec. 1) for secondstraight and second career double-double ... went 5-for-7 from the field, scoring 11 points and grabbing seven rebounds against Oakland (Dec. 19) ... tied a career high with three blocks and scored eight points against Morgan State (Dec. 22) ... made three blocks for second-straight game VS. Savannah State (Dec. 30) ... scored seven points and led the team with nine rebounds vs. Syracuse (Jan. 7) ... matched a career-high with 13 rebounds and scored 17 points, recording the third doubledouble of his career against Connecticut (Jan. 10) ... recorded double-double, scoring 14 points while grabbing 11 rebounds against Louisville (Jan. 15) ... in a careerhigh 39 minutes, scored 12 points, grabbed seven rebounds and had three blocks in win at Pittsburgh (Jan. 21) ... was 6-for-7 from the field, scoring all 13 of his points in the second half, and grabbed six rebounds against Seton Hall (Jan. 24) ... scored 11 points and had five rebounds against USF (Jan. 28) ... recorded the fifth double-double of his career, tallying 11 points and 11 rebounds vs. Rutgers (Feb. 7) ... tallied sixth double-double of the season, scoring 14 points while grabbing 12 rebounds against Georgetown (Feb. 10) ... grabbed nine rebounds against DePaul (Feb. 14) ... registered nine rebounds against Notre Dame (Feb. 24) ... tallied 10 points and eight rebounds against Pittsburgh (Mar. 3) ... grabbed 10 rebounds against Pittsburgh (Mar. 7).

2005-06 Season:

Played in all 31 games, starting in 14 games ... Came off the bench for 21 minutes against Winthrop (Nov. 19) ... Hit five free throws in six attempts (both career highs) for seven points ... Made his way into the starting lineup during the Great Alaska Shootout ... Recorded a career high 12 points and grabbed five rebounds against Oral Roberts (Nov. 25) ... tallied a career high two steals at Nebraska (Nov. 30) ... was perfect from the field making all five of his field goal attempts against South Dakota State (Dec. 3) ... dished a career high two assists against South Dakota State ... has been held scoreless the last four of five games ... Tallied seven points, against Connecticut his most since South Dakota State ... Registered his fourth block this season on a Rudy Gay shot against no. 2 Connecticut (Jan. 3) ... Matched his season high number of offensive rebounds with three against Connecticut ... Played 15 minutes for the second consecutive game against Cincinnati (Jan. 7) ... came off the bench to score six points on 3-of-six shooting and grabbed two offensive rebounds ... Tallied five points and four boards in nine minutes of action against Seton Hall (Jan. 11) ... Provided a defensive spark of the bench against Notre Dame (Jan. 25) with four rebounds, a block and a lay-up in 6:50 of action ... Matched a season high five rebounds against Notre Dame ... Recorded a season high seven attempts from the floor against DePaul (Jan. 25) and matched his career high in that same category ... Made his first start in 11 games at Pittsburgh (Jan. 28) ... Led all bench players with 10 points, six in the second half, and five rebounds against St. John's (Feb. 1) ... missed just one attempt from the floor shooting 4-of-5 from the floor ... his 10 points mark the third time of the season and of his career he has scored 10 or more points ... matched his career high two assists against St. John's ... Played a season high 23 minutes against Georgetown (Feb. 16) ... scored his four points in the second half ... has played stellar defense for the Golden Eagles down the stretch against Pittsburgh (Feb. 18), blocking a Pitt layup and grabbing a key offensive board with less than 2:30 left, helping Marquette to clinch the win ... had another solid performance at Notre Dame (Feb. 25) scoring seven points and grabbing a season high six rebounds in 15 minutes of play ... Had his highest point output of his career (13) off the bench against Providence (March 4) and his season high five field goals ... led the team in offensive boards with four.

2004-05 Season:

Played in 27 games, making four starts... Had 10 rebounds in his last 31 minutes of play... Earned his first start against Charlotte and scored a career high nine points on 4-of-7 shooting (Jan. 22)... 24 of his 61 rebounds were offensive (39.3-percent)... Grabbed a career-high six rebounds against Nebraska (Dec. 21)... Played ten minutes in his first collegiate game, scoring four points and grabbing four rebounds against Western Carolina (Nov. 13)... Recipient of MU's Olouma Nnamaka Consistency Award.

High School:

Unable to participate in games for Chicago Julian High School as a result of rules relating to foreign-exchange students ... Was able to practice daily under the guidance of Chicago Julian head coach Loren Jackson.

Personal:

Born December 7, 1984... Son of Moussa Barro and Awa Gueye...major is social welfare and justice.

Barro's Game-by-Game - 2006-07

Opponent	Min.	FG-A	3P-A	FT-A	O-D-R	F	Α	TO	В	S	Pts.
Hillsdale Coll.	26	4-7	0-0	0-0	3-4-7	0	0	2	0	3	8
Idaho State	31	1-5	0-0	2-2	7-3-10	3	0	1	1	0	4
Detroit	30	2-3	0-0	4-4	1-5-6	3	1	1	3	1	8
Eastern Mich.	17	1-2	0-0	2-2	0-4-4	3	0	1	3	0	4
vs Texas Tech	26	3-4	0-0	1-2	3-4-7	3	0	1	0	0	7
vs Duke	32	4-5	0-0	0-0	1-4-5	2	0	1	1	1	8
at Valparaiso	30	4-6	0-0	2-2	6-7-13	1	0	1	0	0	10
Northwestern St.	34	10-13	0-0	1-3	5-8-13	2	1	5	3	1	21
North Dakota St.	24	0-0	0-0	1-2	3-3-6	1	0	3	2	0	5
Delaware St.	20	2-4	0-0	1-2	0-0-0	2	1	1	0	1	5
Wisconsin	20	2-4	0-0	1-2	1-3-4	4	0	4	0	0	5
MdBaltimore Co.	15	1-5	0-0	2-2	2-2-4	2	0	1	0	1	4
Oakland	27	5-7	0-0	1-4	1-6-7	2	1	0	1	0	11
Morgan St.	20	4-4	0-0	0-0	1-2-3	1	0	1	3	0	8
Savannah St.	27	4-7	0-0	0-1	0-6-6	2	0	0	3	0	8
at Providence	29	2-4	0-0	2-5	3-0-3	4	1	2	0	0	6
Syracuse	33	3-5	0-0	1-1	3-6-9	4	0	0	2	3	7
at Connecticut	33	7-11	0-0	3-4	7-6-13	3	1	3	0	0	17
West Virginia	29	4-9	0-0	1-2	4-1-5	1	0	2	0	0	9
at Louisville	29	6-10	0-0	2-2	4-7-11	4	0	1	0	1	14
at Pittsburgh	39	4-5	0-0	4-6	0-7-7	3	0	4	3	0	12
Seton Hall	25	6-7	0-0	1-2	5-1-6	2	0	1	1	2	13
at USF	34	5-9	0-0	1-2	2-3-5	3	0	3	0	2	11
Providence	30	3-6	0-0	0-4	3-3-6	1	1	1	2	2	6
Rutgers	31	5-9	0-0	1-2	5-6-11	0	0	2	0	1	11
at Georgetown	30	5-8	0-0	4-4	7-5-12	5	2	1	1	2	14
at DePaul	30	0-4	0-0	0-0	3-6-9	1	1	0	0	0	0
Louisville	23	3-6	0-0	1-1	2-2-4	3	1	1	0	1	7
Villanova	27	1-1	0-0	0-0	2-2-4	4	0	1	3	1	2
at Notre Dame	17	3-6	0-0	0-0	4-5-9	3	1	1	1	0	6
Pittsburgh	37	5-6	0-0	0-0	5-3-8	3	0	1	1	0	10
vs St. John's	24	3-3	0-0	0-0	3-2-5	4	0	0	0	1	6
vs Pittsburgh	23	4-7	0-0	0-0	5-5-10	4	0	3	1	0	8
vs Michigan State	17	0-0	0-0	1-2	2-0-2	4	0	2	0	0	1

Barro's Ga	ame-	by-G	ame	- 20	005-0)6					
Opponent	Min.	FG-A	3P-A	FT-A	0-D-R	F	Α	TO	В	S	Pts.
Rice	6	2-2	0-0	0-0	1-1-2	1	0	2	1	0	4
Winthrop	21	1-2	0-0	5-6	1-2-3	3	1	1	1	1	7
vs Eastern Wash.	6	0-0	0-0	0-0	1-1-2	4	0	2	0	0	0
vs Oral Roberts	16	4-6	0-0	4-6	3-2-5	5	0	0	0	0	12
vs South Carolina	19	2-4	0-0	0-0	2-1-3	4	2	1	0	0	4
at Nebraska	15	0-0	0-0	1-3	0-2-2	3	0	0	0	2	1
South Dakota St.	15	5-5	0-0	0-0	1-0-1	1	2	2	1	1	10
Valparaiso	17	2-3	0-0	1-2	1-3-4	2	0	2	0	0	5
at Wisconsin	8	0-0	0-0	0-0	2-2-4	1	0	3	0	0	0
San Francisco	1	0-0	0-0	0-0	0-0-0	1	0	0	0	0	0
Oakland	6	1-1	0-0	0-1	0-1-1	0	0	0	0	0	2
Delaware State	3	0-0	0-0	0-0	0-1-1	0	0	0	0	0	0
Lewis	6	0-0	0-0	0-0	1-1-2	0	0	1	0	1	0
Connecticut	15	3-4	0-0	1-2	3-1-4	4	0	0	1	0	7
Cincinnati	15	3-6	0-0	0-0	2-0-2	4	1	1	0	0	6
at Seton Hall	9	2-4	0-0	1-2	2-2-4	0	0	0	0	1	5
at West Virginia	10	0-0	0-0	0-0	1-1-2	0	2	1	0	0	0
at DePaul	11	0-1	0-0	0-0	0-0-0	4	0	3	0	1	0
Notre Dame	11	1-2	0-0	0-0	2-3-5	2	0	0	1	0	2
DePaul	14	3-7	0-0	1-2	3-0-3	1	0	0	1	2	7
at Pittsburgh	9	2-5	0-0	0-0	0-2-2	0	2	1	0	0	4
St. John's	20	4-5	0-0	2-3	3-2-5	5	2	1	0	0	10
at Villanova	18	1-2	0-0	1-2	0-3-3	3	0	2	2	1	3
at Rutgers	12	0-0	0-0	0-0	0-0-0	1	0	1	1	0	0
Georgetown	23	2-3	0-0	0-2	3-1-4	2	0	0	1	2	4
Pittsburgh	17	0-0	0-0	1-3	3-2-5	3	0	1	1	2	1
at Notre Dame	15	3-4	0-0	1-1	2-4-6	2	0	0	0	1	7
at Louisville	18	2-3	0-0	0-0	2-2-4	4	0	0	0	0	4
Providence	16	5-8	0-0	3-5	4-1-5	4	0	3	0	1	13
vs Georgetown	20	2-3	0-0	0-0	0-1-1	1	0	0	1	0	4
vs Alabama	27	6-7	0-0	1-2	2-1-3	4	1	2	3	3	13

Barro's Game-by-Game - 2004-05

201100000		~ ~ ~	i amo								
Opponent	Min.	FG-A	3P-A	FT-A	0-D-R	F	Α	TO	В	S	Pts.
Western Carolina	10	1-1	0-0	2-4	2-2-4	5	0	2	0	0	4
Illinois State	11	0-0	0-0	0-0	0-2-2	2	1	2	0	0	0
Air Force	3	0-0	0-0	0-0	0-1-1	0	0	0	0	0	0
Sam Houston St.	7	0-1	0-0	0-0	0-1-1	5	1	1	1	0	0
Kent State	11	0-1	0-0	3-4	2-1-3	1	0	0	0	0	3
at Oakland	7	0-2	0-0	0-0	00-0	3	0	1	0	0	0
Delaware State	11	0-0	0-0	0-0	0-2-2	3	0	1	1	0	0
South Dakota St.	6	1-3	0-0	2-2	1-1-2	0	0	1	0	0	4
Wisconsin	5	0-0	0-0	0-0	0-0-0	0	0	0	0	0	0
Arizona	9	1-2	0-0	0-0	3-1-4	1	1	1	0	0	2
Nebraska	14	2-3	0-0	0-0	3-3-6	2	1	2	0	2	4
Coppin State	12	0-1	0-0	0-0	22-4	4	0	2	0	0	0
IPFW	15	3-3	0-0	1-2	1-2-3	0	0	3	3	0	7
at Tulane	8	1-3	0-0	1-2	12-3	2	1	0	0	0	3
at Memphis	8	0-0	0-0	0-0	1-1-2	0	0	0	0	1	0
USF	19	0-0	0-0	0-0	1-2-3	4	1	2	0	0	0
at DePaul	9	1-1	0-0	0-0	01-1	2	0	2	0	0	2
Charlotte	22	4-7	0-0	1-2	1-4-5	2	1	2	1	0	9
at Louisville	28	3-4	0-0	1-1	1-1-2	4	0	2	1	0	7
at Saint Louis	11	0-2	0-0	0-0	2-1-3	3	0	1	1	0	0
UAB	14	0-1	0-0	0-0	0-0-0	2	0	0	0	0	0
Southern Miss	1	0-0	0-0	0-0	0-1-1	0	0	0	0	0	0
at TCU	5	0-0	0-0	0-0	0-1-1	3	0	0	0	0	0
at East Carolina					Did not pla						
Louisville					Did not pla						
DePaul	9	1-2	0-0	2-4	1-1-2	1	0	1	1	0	4
at Cincinnati	6	0-1	0-0	1-2	2-0-2	1	0	1	0	0	1
Houston	5	0-0	0-0	2-2	0-2-2	1	1	1	0	0	2
Saint Louis	5	1-1	0-0	0-0	0-2-2	0	0	1	0	0	2
vs TCU					Did not pla						
Western Mich.					Did not pla	у					

Barr	Barro's Career Stats																					
Year	GP	GS	Min	Avg	FG-FGA	Pct	3FG-FGA	Pct	FT-FTA	Pct	Off	Def	Tot	Avg	PF	FO	Ast	Т0	Blk	Stl	Pts	Avg
2004-05	27	4	271	10.0	19-39	48.7	0-0		16-25	64.0	24	37	61	2.3	51	2	2	29	9	3	54	2.0
2005-06	31	14	419	13.5	56-87	64.4	0-0	_	23-42	54.8	45	43	88	2.8	69	2	13	30	15	19	135	4.4
2006-07	34	34	919	27.0	118-197	59.9	0-0	—	40-65	61.5	103	131	234	6.9	87	1	12	52	35	24	276	8.1
TOTAL	92	52	1,609	17.5	193-323	59.8	0-0	_	79-132	59.8	172	211	383	4.2	207	5	33	111	59	46	465	5.1

Tommy BRICE

MARQUETTE

Senior • Guard • 5-11 • 175 • Bloomingdale, Ill. • Lake Park HS

2006-07 Season:

Second season as a walk on ... saw action against Savannah State (Dec. 30) ... made first steal of career against Rutgers (Feb. 7).

2005-06 Season:

Saw action in six games ... Made his season debut against South Dakota State (Dec. 3) and registered two assists ... Saw action for the second time this season against Oakland (Dec. 19) ... Tallied two attempts from the field and grabbed his first board of his career in one minute of action against Delaware State (Dec. 22) ... Played in three games since Delaware State seeing a minute of play against Lewis (Dec. 28), West Virginia (Jan. 14) and St. John's (Feb. 1).

High School:

Led Lake Park to an Upstate Eight title as a senior. Lake Park won its first conference title in 10 years.

Bric	Brice's Career Stats																					
Year	GP	GS	Min	Avg	FG-FGA	Pct	3FG-FGA	Pct	FT-FTA	Pct	Off	Def	Tot	Avg	PF	FO	Ast	Τ0	Blk	Stl	Pts	Avg
2005-06	6	0	7	1.2	0-2		0-0	_	0-0		1	0	1	0.2	1	0	2	1	0	0	0	0.0
2006-07	7	0	6	0.9	0-2		0-0	—	0-0		0	0	0	0.0	2	0	0	1	0	1	0	0.0
TOTAL	13	0	13	1.0	0-4	_	0-0		0-0	_	1	0	1	0.1	3	0	2	2	0	1	0	0.0

42

COACHING STAFF

CEREAN

62









Head Coach 165-86 (.657) Eight Seasons



Family. Professional. Smart. Tough. Unselfish.

Ninth-year head coach Tom Crean would like observers of the Marquette University men's basketball team to think of each of the words listed above when describing the program and players at MU.

The squad's performance during head coach Tom Crean's tenure makes it impossible to argue with any of his selections.

In his eight seasons, Marquette has averaged over 20 wins a year, won a conference championship and made seven postseason appearances, highlighted be the 2003 Final Four, the program's third appearance all-time and first since 1977.

He is a two-time recipient of the Ray Meyer Conference USA, NABC District XI and USBWA District V Coach of the Year awards, and in 2003 won the Coach Clair Bee Award as well as being named a finalist for the Naismith National Coach of the Year Award.

Crean's 65.7 winning percentage and 165 victories place him third in both categories all-time at Marquette.



National Recognition

Crean's revival of Marquette's storied basketball program has not gone unnoticed by the national pollsters as the Golden Eagles have spent 62 weeks in the rankings since November 2001.

Prior to first appearing during Crean's tenure in the AP Top 25 on November 27, 2001, Marquette had been ranked for just 24 weeks the previous 15 seasons.

Marquette's consecutive year-end rankings in 2002 and 2003 were the first time for the program in a quarter century, and on March 4, 2003, the school earned its highest ranking since 1978 by reaching No. 8 in AP poll, which the team matched in 2006-07.



00

Player Development

Personally driven by an intense commitment to improve, Crean has structured a program at Marquette that focuses heavily on individual instruction and has allowed his players to stay ahead of the competition.



The development of Golden Eagle players under Crean's tutelage can best be illustrated by the program's representation with international basketball this past summer. Current players Dominic James, Wesley Matthews and Jerel McNeal were all invited to tryouts for USA Basketball to represent the country at the 2007 Pan American Games. Recognized among the top young talent in collegiate basketball, Marquette's trio of selections was the most of any squad in the nation. Teammate David Cubillan was tabbed to the Venezuelan National Team to represent his home country in Olympic qualifying events.

Marquette alumni are scattered across the globe enjoying success in the world of professional basketball; including several current players in the National Basketball Association. Dwayne Wade (Miami), Travis Diener (Indiana) and Steve Novak (Houston) are all featured on NBA rosters, with Wade owning a world championship ring with the Heat.

Through eight seasons, Golden Eagles players have earned 19 All-Conference selections and the program's first conference player of the year award, when Dwyane Wade won Conference USA's top honor in 2003. Wade also went on to become the first Marquette player since 1978 to be named an Associated Press First Team All-America and finalist for the John R. Wooden Award.

The 2007 season saw a pair of Golden Eagles rated among the league's best. Sophomore guard Dominic James was tabbed first team all-league and classmate



Jerel McNeal was named the BIG EAST Defensive Player of the Year. He also claimed a spot on the all-conference second team.

In 2006, Steve Novak was one of four unanimous selections to the All-Big East first team. Novak was selected 32nd overall by the Houston Rockets in 2006 NBA Draft. In 2005, Travis Diener joined Wade as players under Crean's mentoring who earned All-American and All-Conference honors, as well as going on to be selected in the NBA Draft.

Marquette basketball has been represented on national player of the year balloting in each of the last six seasons.

Fan Support and Television Exposure

Crean's passion and commitment on the court has paid dividends off of it. The program has set total attendance records four times, and since 1999 has drawn nearly two million fans.

Students on the Milwaukee campus have flocked to the Bradley Center in record numbers, making it one of college basketball's best environments. Marquette has finished among the nation's top-25 in average attendance in each of the last six seasons, including a clip of 15,345 per game in 2006-07 to rank 14th overall.

Overall, attendance has increased 70-percent and the top 10 crowds of all-time have occurred during Crean's tenure (all coming since 2002). Marquette's elevated status nationally has made it a favorite of television. Crean's squad has had 87 games televised nationally on network or cable since 2001.

Career Overview

Crean was named the 15th head coach in Marquette basketball history on March 30, 1999.

Before arriving in Milwaukee, Crean served on the Michigan State basketball staff for four seasons, holding the position of associate head coach for the last two. During that time, the Spartans compiled an 88-41 record and made four consecutive postseason appearances, including a trip to the 1999 Final Four. Michigan State's recruiting coordinator; Crean was instrumental in bringing two-time Big Ten Player of the Year Mateen Cleaves and 2000 John R. Wooden Award finalist Morris Peterson to East Lansing.

Prior to his tenure at Michigan State, Crean spent the 1994-95 season as an assistant coach at Pittsburgh and served as the associate head coach at Western Kentucky from 1990 to 1994. Crean got his start in coaching on the Division I level in 1989-90, serving on Jud Heathcote's staff at Michigan State.

A native of Mount Pleasant, Mich., Crean earned his bachelor's degree in parks and recreation with a minor in psychology from Central Michigan in 1989. While pursuing his degree, Crean coached basketball at Alma College and Mount Pleasant High School.

Tom and his wife, Joani, are the parents of Megan, 12, Riley, 8, and daughter Ainsley, 2.

2006-07

Marquette built on its strong run in its first year in the BIG EAST by setting the tone early in the year. The Golden Eagles won the CBE Classic title, defeating Texas Tech and Duke along the way. That started a march to a 24-win season, the third-highest win total in the Crean era.

> MU finished BIG EAST play with a 10-6 record, joining only Georgetown and Pittsburgh as BIG EAST teams to win 10 games in the first two seasons of the expanded league. In the end, MU was selected to its second-consecutive NCAA Tournament and the fourth since Crean's arrival.

Eagles season started with promise. The team won 13 of its first 14 games, the best start for the program in 26 years, and defeated Elite Eight participant and rival Wisconsin by nine at the Bradley Center.

Marquette's appearance in the postseason was the fifth during Crean's six seasons, and the school's 38th overall. Early success was highlighted by a season opening championship in the BCA Classic and the team's sixth-consecutive Pepsi Blue & Gold Championship.

2003-04

Despite losing Dwyane Wade and Robert Jackson, who accounted for 47.0 percent of Marquette's scoring and 38.0 percent of its rebounding in 2002-03, Crean guided the Golden Eagles to a 19-12 overall record and the quarterfinals of the National Invitation Tournament. The Golden Eagles postseason appearance was their 37th all-time.

CREAN *Year-By-Year at Marquette*

Sophomore Dominic James was a first-team All-BIG EAST selection and was named AP All-America Honorable Mention. Sophomore Jerel McNeal was named second-team All-BIG EAST and was the league's defensive player of the year.

2005-06

Picked to finish 12th in the BIG EAST Preseason Coaches Poll, Crean guided the Golden Eagles to a fourth place finish in the conference, a first round bye in the conference tournament, and their first trip to the NCAA Tournament since 2003. Marquette posted an overall record of 20-11 and its 20 wins were the most since 2002-03.

The Golden Eagles opened up BIG EAST play with a bang, upsetting then second ranked Connecticut, 94-79, at the Bradley Center. Nonconference play was highlighted by Marquette claiming the Great Alaska Shootout for the second time in Crean's tenure.

2004-05

Despite losing All-American point guard Travis Diener for eight games, including the season's final five, Crean guided Marquette to 19 victories and its fourth-consecutive post season appearance. The Golden The 2003-04 season saw Crean lead Marquette to its 26th-consecutive non-conference home win, a fifth-straight Pepsi Blue & Gold Classic Championship, the program's 1,300th victory all-time

(a 65-52 victory at Houston on January 7) and, as a result of a 77-70 victory over Louisville on January 31, only its second victory ever on the road over a Top 5ranked opponent. After opening the season ranked 23rd in the Associated Press and ESPN/USA Today polls, the Golden Eagles spent nine and ten weeks, respectively, ranked in both polls.

TOM CREAN

2002-03

Purely magical is the best way to describe the 2002-03 campaign, as Crean led Marquette to a place it had not been in over 25 years - the Final Four. Marquette's third appearance all-time in college basketball's ultimate destination came as a result of 27 wins (second-most in school history), including a program-best 14 victories in conference, and its first Conference USA regular season championship.

The Golden Eagles finished the regular season ranked No. 9 by the Associated Press, its highest year-end AP ranking since 1978, and No. 6 in the ESPN/USA Today Top 25 poll. MU was one of only 10 teams to be ranked in all 19 of the AP's Top 25 polls and its .818 winning percentage was the program's best since 1977-78.

2001-02

In 2001-02, Crean coached Marquette to a 26-7 record and its 22nd NCAA Tournament appearance, but first since 1997. The 26 victories were the third-most all-time and represented the program's first 20-win season since 1997.

The Golden Eagles started the season by winning 10-consecutive games and claiming the 2001 Great Alaska Shootout championship. As a result of its best start in four years, Marquette appeared in the AP Top 25 at No. 23 on November 27, 2001, its first AP ranking since January 19, 1998.

In conference play, Crean's squad won a program-record 12-straight on the way to a school-record 13 conference wins and a number two seed in the C-USA Tournament, the program's highest to-date. A 19point victory over DePaul on March 1, wrapped up the Golden Eagles first undefeated home season - 16-0 - since 1995-96.

On February 19, MU achieved the school's highest national ranking since February 1979, when it reached No. 9 in the AP Top 25. The Golden Eagles spent a total of 12 weeks ranked nationally and concluded the year ranked



ationally and concluded the year ranked No. 12 by the AP and No. 18 by ESPN/USA Today.



2000-01

Most preseason polls and publications had Marquette picked no higher than fifth in Conference USA's American Division for the 2000-01 season. As was the case for the previous season, Crean and his club exceeded expectations and recorded their second consecutive 15-14 season.





In contention until the regular season's final day for a top seed at the conference tournament, MU defeated DePaul, Saint Louis and Cincinnati twice, on its way to a 9-7 finish in C-USA, its best since 1997. Marquette's two victories over Cincinnati represented the first time a league member had registered a regular-season sweep of the Bearcats.

1999-2000

In his first season as head coach, Tom Crean took a team projected by many in the preseason as sixth in Conference USA's American Division to its first postseason appearance in two years.

Facing a schedule that featured 13 games with teams who participated in the 1998 NCAA Tournament, the 33-year old first-time head coach led his squad to 15 victories overall - including two over Top 25 teams DePaul (No. 21) and Louisville (No. 25) - and an 8-8 conference mark.

Tom Crean vs. Ranked Opponents

Marquette is 18-23 (43.0) against ranked opponents, including 8-9 (47.0) against the Top 10, under Tom Crean. All-time, Marquette is 90-130 (40.9) against ranked opponents, including a 32-81 (28.3) record against the Top 10. Marquette was 5-2 against the top-25 and 2-0 against the top 10 in 2006-07. Rankings listed from the AP poll.

1999-2000 Jan. 8, 2000 Jan. 12, 2000 Jan. 15, 2000 Jan. 23, 2000	at #3 Cincinnati 67, Marquette 48 Marquette 69, at #21 DePaul 48 Marquette 66, #25 Louisville 64 (OT) #1 Cincinnati 72, Marquette 60	Jan. 14, 2004 Jan. 31, 2004 March 6, 2004 2004-05 Dec. 11, 2004	#10 Cincinnati 85, at #21 Marquette 73 Marquette 77, at #4 Louisville 70 at Marquette 81, #25 Louisville 80 at Marquette 63, #24 Wisconsin 54
2000-01 Dec. 23, 2000 Jan. 13, 2001	#16 Wisconsin 52, Marquette 47 at #9 North Carolina 84, Marquette 54	Dec. 18, 2004 Jan. 26, 2005 Feb. 17, 2005 Feb. 24, 2005	#15 Arizona 48, at Marquette 43 at #12 Louisville 99, Marquette 52 #12 Louisville 64, at Marquette 61 at #24 Cincinnati 80, Marquette 68
2001-02 Nov. 23, 2001 Dec. 29, 2001 Feb. 2, 2002 Feb. 22, 2002 March 9, 2002	Marquette 50, #20 Indiana 49 (Great Alaska Shootout) at #25 Wake Forest 64, #19 Marquette 59 Marquette 74, #4 Cincinnati 60 at #4 Cincinnati 63, #9 Marquette 62 #5 Cincinnati 77, #13 Marquette 63 (C-USA Tournament)	2005-06 Jan. 3, 2006 Jan. 14, 2006 Jan. 28, 2006 Feb. 6, 2006 Feb. 16, 2006 Feb. 18, 2006	at Marquette 94, #2 Connecticut 79 at #16 West Virginia 104, Marquette 85 at #12 Pittsburgh 77, Marquette 71 at #4 Villanova 72, Marquette 67 at Marquette 57, #17 Georgetown 51 et Marquette 67
2002-03 Feb. 9, 2003 Feb. 15, 2003 Feb. 27, 2003 March 22, 2003 March 27, 2003 March 29, 2003 April 5, 2003	#15 Marquette 68, #14 Wake Forest 61 #2 Louisville 73, #11 Marquette 70 #10 Marquette 78, at #11 Louisville 73 #9 Marquette 101, #24 Missouri 92 (0T, NCAA Tournament) #9 Marquette 77, #4 Pittsburgh 74 (NCAA Tournament) #9 Marquette 83, #1 Kentucky 69 (NCAA Tournament) #6 Kansas 94, #9 Marquette 61 (NCAA Final Four)	March 9, 2006 2006–07 Nov. 21, 2006 Dec. 9, 2006 Jan. 10, 2007 Jan. 13, 2007 Jan. 21, 2007	at Marquette 84, #9 Pittsburgh 82 #23 Georgetown 62, Marquette 57 (BIG EAST Tournament) #13 Marquette 73, #9 Duke 62 #11 Wisconsin 70, #20 Marquette 66 Marquette 73, #24 Connecticut 69 Marquette 81, #21 West Virginia 63 #24 Marquette 77, #6 Pittsburgh 74 OT
2003-04 Dec. 1, 2003 Dec. 13, 2003 Dec. 20, 2003	#24 Marquette 71, #23 Notre Dame 58 at #9 Arizona 85, #22 Marquette 75 at #22 Wisconsin 62, #23 Marquette 58	Feb. 10, 2007 March 3, 2007 March 8, 2007	#22 Georgetown 76, #11 Marquette 58 #20 Marquette 75, #12 Pittsburgh 71 #13 Pittsburgh 89, #18 Marquette 79 (Games vs. Top 10 In Bold)

Tom Crean's Year-by-Year Coaching Résumé

			•					
As a He	ad Coach	at Mai	rquette University	As an Assis	tant			_
Year	Record	Conf.	Notes	School	Year	Record	Notes	
2006-07	24-10	10-6	NCAA First Round; CBE Classic Title	Michigan St.	98-99	33-5	Big Ten Reg. Season and Conf. Champ., NCAA, Final Four	
2005-06	20-11	10-6	NCAA First Round; Great Alaska Shootout Title	Michigan St.	97-98	22-8	Big Ten Reg. Season Champ., Sweet 16	
2004-05	19-12	7-9	NIT First Round	Michigan St.	97-98	17-12	NIT	
2003-04	19-12	8-8	NIT Quarterfinals	Michigan St.	95-96	16-16	NIT	
2004-05	27-6	14-2	C-USA Reg. Season Champ., NCAA ,Final Four	Pittsburgh	94-95	10-18	-	
2001-02	26-7	13-3	2nd place, C-USA American Div., NCAA Tourn.	W. Kentucky	93-94	20-11	NCAA Tournament	
2000-01	15-14	9-7	3rd place, C-USA American Div.	W. Kentucky	94-95	26-6	Sun Belt Tournament Champ., Sweet 16	
99-2000	15-14	8-8	4th place, C-USA American Div., NIT	W. Kentucky	91-92	21-1	NIT	
	-			W. Kentucky	90-91	14-14	-	
	ALC: NOT			Michigan St.	89-90	28-6	Big Ten Champ., NCAA Tournament, Sweet 16	

Tom Crean's Career Record

Career: 165-86 (65.7) • Marquette: 165-86 (65.7)

Air Force	1-0	Duke	1-0	Kansas	0-1	Oakland	3-0	Texas-San Antonio	1-0
Appalachian State	2-0	East Carolina	4-2	Kent State	1-0	Oral Roberts	1-0	Texas Southern	1-0
ArkLittle Rock	1-0	Eastern Illinois	1-0	Kentucky	1-0	Pittsburgh	4-2	Texas Tech	1-0
ArkPine Bluff	1-0	Eastern Michigan	1-0	Lewis	1-0	Providence	2-1	Toledo	1-0
Arizona	0-2	Eastern Washington	1-0	Louisville	8-8	Rice	1-0	Tulane	6-1
Alabama	0-1	Elon	1-0	Loyola (III.)	1-0	Rutgers	1-1	Tulsa	0-1
Baylor	0-1	Florida A&M	1-0	MdBaltimore County	1-0	Sacred Heart	1-0	UAB	3-4
Boise State	1-0	Fordham	1-0	Massachusetts	1-0	St. John's	3-0	USF	6-0
Cal State-Northridge	1-0	Georgetown	1-2	Memphis	1-4	Saint Louis	9-3	Valparaiso	3-0
Canisius	1-0	Gonzaga	1-0	Michigan State	0-1	Sam Houston State	2-0	Villanova	2-1
Centenary	1-0	Grambling	2-0	Minnesota	0-2	San Francisco	1-0	Wake Forest	1-1
Charlotte	4-6	Hampton	1-0	Missouri	1-0	Savannah State	2-0	West Virginia	1-1
Chicago State	2-0	Hillsdale Coll.	1-0	Morgan State	1-0	Seton Hall	2-0	Western Carolina	2-0
Cincinnati	5-7	Holy Cross	1-0	Morris Brown	1-0	South Alabama	0-1	Western Michigan	1-1
Connecticut	2-0	Houston	4-2	Nebraska	1-1	South Carolina	1-0	Winthrop	0-1
Coppin State	3-0	Idaho State	1-0	North Carolina	0-1	South Dakota State	2-0	Wisconsin	2-6
Dayton	1-3	Illinois State	1-0	North Dakota State	0-1	Southern Miss	3-2	Wofford	1-0
Detroit	1-0	Indiana	1-0	Notre Dame	3-2	Syracuse	0-1	Xavier	1-2
DePaul	11-4	Iowa State	0-1	Northern Michigan	1-0	Tennessee	1-0		
Delaware State	3-0	IPFW	1-0	Northwestern State	1-0	TCU	2-4		

Dick Vitale, ABC and ESPN Commentator

"Al McGuire would have been so proud of this Marquette team. They play so hard and with such intensity. They really reflect the personality of head coach Tom Crean. Tom Crean brings a wealth of knowledge, excitement and energy to

the Marquette program. To put it simply, he is a Prime Time Performer (PTP'er) baby!"

Tom Izzo, Michigan State head coach

"Watching the progress of the Marquette program the past few years just confirms what I have known all along about Tom Crean. That his tireless work ethic, whether it comes to recruiting, game preparation or individual instruction, is what sets him apart from many and is evident in how his team plays. He definitely has a plan for how to achieve success for the Marquette program and that promises to bring excitement to its fans for years to come.

Dick "Hoops" Weiss, New York Daily News

"A few years ago, I had a chance to attend one of Tom's practice sessions the day before a home game against Louisville. It was the most physical, intense workouts I have ever witnessed and goes a long way to explain why Marquette plays as hard as any team in the country. Tom is driven to succeed and he has used the force of his personality and work ethic to transform Marquette into a true national power. No one works harder at his profession."

Larry Brown, Veteran NBA head coach

'Tom is as fine a young coach as we have in our sport. He was a tremendous assistant coach at Michigan State and he's a phenomenal head coach at Marquette. He has a willingness to learn, a wealth of knowledge, and I think his career is going to be fantastic. I consider him a really good friend."

The Buzz on

Jay Bilas, ABC and ESPN

"I have known and admired Tom Crean for over ten years, and believe he is one of the very best coaches in the country. I know of no coach in America that is any more passionate, invested and prepared than Tom is, and he is one of the most thoughtful and inspiring leaders I have ever been around.

Tom has done a remarkable job at Marquette, and does whatever it takes to get the job done, and he does it all the right way. Tom Crean is a winner in every sense of the word."

Bill Raftery, CBS and ESPN

"Crean always rises to the top. When Marquette hired Tom to stir it up, no one thought he would achieve so much so quickly. His uncanny knack of getting players to give all they can as well as playing together was realized in 2003 by getting to the Final Four in New Orleans."

Mike DeCourcy, Sporting News

"There aren't many coaches who combine the various aspects of running a college program as well as Tom Crean: teaching, strategy, recruiting, public relations. He is the total package. Marquette is lucky to have him and apparently is smart enough to recognize its good fortune."

Jeff Van Gundy, Houston Rockets head coach

"Tom Crean is one of the best basketball coaches in America. He has a proven track record in recruiting and a basketball knowledge that is second to none. He will continue the long line of great coaches at Marquette University."

Jeff Goodman, Fox Sports

"You aren't going to find many coaches - if anyone - who outworks Tom Crean. He's done a terrific job, especially in the transition going from Conference USA to the Big East. This is a guy who is extremely efficient and effective in all areas - on the court, off the court, on the recruiting trail and in the community. Tom Crean is a guy who just plain gets it."

Rick Bozich Louisville Courier Times/Basketball Times

"Success hasn't spoiled Tom Crean. If anything, it has filled him with even more enthusiasm, determination and energy to keep chasing great things at Marquette. He's working harder now than he worked as an assistant coach at Western Kentucky, Pitt or Michigan State."





Dwyane Wade, Marquette All-American NBA Draft first round pick

"From my first meeting with coach Crean I realized Marquette was the right place for me. As I spent more time with him during the recruiting process I realized we shared a common vision on life.

Admiration and appreciation are earned, and anything can be accomplished if you remain honest, modest and humble."

Morris Peterson, Sr., Father of Morris Peterson

"I love Coach Crean. He is one of the best things ever to have happened to Morris. Morris was a young kid when he first went to Michigan State and Coach Crean had the patience to work with him both on an off the floor. If Coach Crean hadn't taken the time with him, Morris wouldn't have become the player that he is today."

Gregg Doyel, CBS Sportsline

"No one prepares likes Tom Crean, who spent his down time this summer planning the team's practices deep into October, and then started scouting Big East rosters to get ready for Marquette's jump to that conference...in 2005-06. The man is meticulous, and that's why the Golden Eagles' Final Four appearance in 2003 was no fluke. Crean will get them there again."

Pat Forde, ESPN.com

"Tom Crean has grown from hotshot young coach to Final Four phenom to veteran, long-term program builder. He hasn't just made Marquette competitive for a year or two, but for the foreseeable future. He can recruit against the best off the court, and as his record shows in a conference populated by big-name coaches, he can beat the best on the court, too. His service with the national team only increases his stature in the sport and underscores his commitment to basketball, and the way America plays it. He's good for the game."

Jeff Nix New York Knicks

"There is not a better coach in the country than Tom Crean in improving the skill level of his players. His commitment to player development has had an immediate impact on the Marquette basketball program and will prepare his players for the opportunity to play in our league. He has great NBA contacts to assist his players and their futures."

Glenn "Doc" Rivers Boston Celtics head coach and former Marquette All-American

"Tom Crean is the best coach in college basketball. I don't say that because he is my friend – I say that because I've seen him work, the improvement of his players and the success he has brought to the Marquette program. It's fact."



Morris Peterson Michigan State All-Big Ten first team

"Coach Crean really worked with me and helped me grow both as a basketball player and a person. There isn't a harder worker that I know. He played a big role in my development and I owe a lot to him."

Mateen Cleaves Michigan State, All-American 2000 NBA Draft first round pick

"Coach Crean is one of the hardest working and most caring coaches I've ever played for. He is a great motivator and helped me take my game to another level each year that I played for him."

Frances Cleaves Mother of Mateen Cleaves

"Coach Crean is a wonderful coach and a great character builder. He helped recruit Mateen to Michigan State and became a good friend to both Mateen and our family. He can always be counted upon to do the right thing."



Steve Novak Marquette University 2006 NBA Draft second round pick

During his career Tom Crean has coached nine players who have gone on to play in the National Basketball Association (NBA). Four - Dwyane Wade, Mateen Cleaves, Morris Peterson and Vonteego Cummings - were first round draft picks.

70

Crean's

PACERS 12 **Travis Diener** Marquette University 2005 NBA Draft second round pick

NBA

PLAYERS

Steve Smith Michigan State 1991 NBA Draft first round pick

> Mateen Cleaves, Michigan State 2000 NBA Draft first round pick

(LEULA

Morris Peterson Michigan State 2000 NBA Draft first round pick

> Matt Steigenga Michigan State

Jamie Feick Michigan State, 1996 NBA Draft second round pick

Dwyane Wade Marquette University 2003 NBA Draft first round pick

RAPIDIS

Vonteego Cummings Pittsburgh 1999 NBA Draft first round pick 1

CAV5

Travis Diener 2001-2005

MARQU

"Without coach I wouldn't be in the position I am today. He helped me develop as both a player and a person and has always been there for me, almost like having a second father. When I stepped on campus I wasn't an NBA player, but I improved every year, largely because of coach."

Robert Jackson 2001-2003

"Coach Crean is a disciplined coach and a great teacher. I learned so much in my two years with him as a basketball player, student and person. A lot of the things he teaches carry over into your life off the court - things like being responsible and accountable. I know he helped me in a lot of ways."

Former Marquette PLAYERS 12 on Coach Crean

Cordell Henry 1999-2002

"Coach Crean really helped me in my development as a point guard. He knows what it takes to win and is dedicated to helping players achieve success both on and off the court. I owe him a great

deal."

Steve Novak 2002-2006

"Coach Crean taught me so much about basketball and hard work and really helped me to reach my potential. He has a great understanding of leadership and how to do it in the right way. There is no doubt that he is the hardest-working coach in the nation and his staff is as well. He is 100 percent dedicated to those associated with his program and will stand by you in times of need."



Jon Harris 1999-2002

"Coach Crean is a high character guy. When he took over the job at Marquette, he came with the intent to work with what he had. He did not try to run off the current players nor did he recruit over us. He coached as if he had recruited us himself. I feel that says a tremendous amount about the type of person that he is. He also builds lasting relationships with his players and is devoted to helping them in anyway he can. I trust that he will always be one who I can turn to for advice."

Brian Barone 2000-2001

"Coach Crean has impacted my life in a positive way from the moment he began coaching at Marquette. There are many lessons he has taught me ranging from basketball to coaching and family. He has been a person I have turned to both on and off the court. What he has done at Marquette is something that I hope to emulate throughout my career."

David Diggs 1999-2002

"Coach Crean really worked with us and helped us maximize our ability. He is always trying to make his players and program better. There is no doubt the he helped my teammates and myself become better players and students of the game."

Oluoma Nnamaka 1999-2002

"Not only did Coach Crean teach me a great work ethic, he also showed me that everything is possible when you work hard and believe in it, not only in basketball but life in general."

Num

John Cliff 1997-2000 "As challengi

"As challenging and competitive as the first year was both mentally and physically, I have no doubt that I became a better player then and am a better man today because of what I learned from Coach Crean that year."

John Mueller 1998-2001

"I was always the type of player that was quiet and who went about my own business during practices and individual workouts. When Coach Crean came, he challenged me to become more vocal and take a leadership role. Before, I was the player who followed the lead of others but by the time I graduated, I had become the player who was leading others. This has helped me in my professional basketball career."

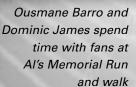
Bart Miller 1997-2000

What Coach Crean taught me relates to much more than basketball, and are universal truths. I would say that I became a better player and man that year. As a group, I think we all learned to put a premium on responsibility, honesty and selfreliance. Before, I think we had focused too much on self-pity and blame." Whether it's his family's association with Al's Memorial Run and Walk or his wife Joani's leadership of the Women in Support of Marquette Athletics (WISMA), Tom Crean and his family are deeply committed to the community.

The work done off the court by the Crean Family, Marquette coaching staff and players is equally as important as their work on the court.

Crean and the COMMUNITY

Tom and Joani Crean serve as grand marshals for Al's Memorial Run and Walk benefiting Children's Hospital







A few of the organizations Crean has supported include:

- Children's Hospital of Wisconsin
- National Multiple Sclerosis Foundation
- Hunger Task Force of Milwaukee
- WISMA Book and School Supply Drives
- Marquette University's Hunger Clean-Up
- •Time Warner Cable Hang Tough Program
- American Red Cross
- Catholic Charities





Tom Crean with National Multiple Sclerosis Foundation leaders

Tim BUCKLEY

Assistant Coach

The 2007-08 season will mark a return to the Marquette University men's basketball program for assistant coach Tim Buckley. Buckley's first stop in Milwaukee came in 1999-00 when first-year head coach Tom Crean named the Aurora, III., native his top assistant. The Golden Eagles posted a 15-14 record that year and were selected to play in the National Invitation Tournament.

In 2006-07, Buckley worked as an assistant coach under Steve Alford at Iowa. He helped guide the Hawkeyes to a 17-14 overall record. Prior to Iowa, Buckley spent six seasons as the head coach at Ball State, where he compiled an overall record of 143-139. The squad posted an 18-12 record in his debut season and captured 23 victories in year two. The Cardinals claimed the Mid-American Conference West Division title in 2001-02 and went on to participate in the NIT. The season was also highlighted by wins over No. 3 Kansas and No. 4 UCLA at the Maui Invitational.

Before joining Crean's staff, Buckley spent five seasons at BSU as an assistant coach before returning as program mentor. The Cardinals posted an overall record of 88-55 during his tenure as an assistant, competing in the 1995 NCAA Tournament and 1998 NIT. BSU won the MAC Tournament in 1994-95 and earned a share of the league title in 1997-98.



Very familiar with the Midwest, his first job in the state came at Wisconsin under Stu-Jackson in 1993-94. The Badgers earned their first NCAA Tournament bid since 1947 that season, advancing to the second round and posting an overall record of 18-11.

He began his collegiate coaching career as an assistant at Bemidji State from 1986-88 and moved to Rockford College as an assistant in 1988-89. He was tabbed head coach at Rockford in 1989 and reached 50 victories there faster than any coach in the school's history. He was the youngest coach in the nation during his debut campaign at Rockford and guided the squad to a 16-9 record, the first winning season for the school in seven years. Buckley has served on the Executive Committee for the Mid-American Conference, a regional committee for the NCAA and the Division III NCAA Tournament Committee. He served on the Board of Directors for Big Brothers/Big Sisters of Delaware County while living in Muncie, Ind.

Buckley earned his bachelor's degree in communications in 1986 from Bemidji State and completed his master's work in administration of physical education at the University in 1988. He played two seasons of basketball at Waubonsee (IL) Community College before completing his career at Bemidji State.

Buckley and his wife, Shannon, have a daughter, Meredith (11).

Bennie SELTZER

Assistant Coach

Bennie Seltzer is in his second year on the men's basketball staff at Marquette University. Seltzer spent the previous nine seasons as a member of Kelvin Sampson's staff at Oklahoma.

Joining the Sooners' staff on July 30, 1997, Seltzer was the longest tenured of the OU assistants and his duties included day-today operations in the areas of conditioning, scouting, practice, game preparation and film exchange. He tutored Sooner backcourt players and was heavily involved in the program's summer basketball camps.

During his time in Norman, the Sooners averaged 25 wins per season and earned NCAA Tournament berths eight times, reaching the Sweet 16 in 1999, the Final Four in 2002 and the Elite Eight in 2003.

Seltzer, who flourishes in the role of player development, was selected as one of four court coaches for USA Basketball national team trials in July 2004. In that role he was responsible for conducting drills, coaching scrimmages and working with players in East Rutherford, N.J., who vied for spots on the 2004 USA World Championship For Young Men Qualifying Team. The eventual 12-man team later won the gold medal by going 5-0 in Halifax, Nova Scotia.

Seltzer's relationship with Coach Sampson started in 1989 when he joined the Washington State basketball team as a freshman. Seltzer starred four years in Pullman, Wash., before spending the next four years playing professionally in Turkey, Venezuela, Poland and Holland.

Seltzer, 35, is the all-time assists leader at Washington State (473) and also ranks third in 3-pointers made (230), sixth in steals (147), sixth in points (1,423) and seventh in minutes played (3,227).

A first-team All-Pac-10 Conference selection his senior season when he averaged 17.9 points and 4.7 assists, Seltzer left as the league's career record holder for 3-point baskets. He was also a member of the Pac-10 All-Freshman Team in 1989-90 when he averaged 11.7 points, 4.1 assists and 1.4 steals per game.

The Birmingham, Ala., native holds a sociology degree from Washington State.

Bennie's family includes wife DicQues and their two sons Diamond, 14, and Bennie III,6.



Buzz WILLIAMS

Assistant Coach

Highly respected recruiter Buzz Williams joined the Marquette University men's basketball staff as an assistant coach in July of 2007.

Williams arrives in Milwaukee after serving for one season as the head coach at the University of New Orleans. He guided the Privateers to a 14-win campaign in 2006-07 and his roster featured Bo McCalebb, the Sun Belt Conference Player of the Year. His recruiting class for the upcoming 2007-08 season was ranked in the top 50 nationally by HoopScoop Online.

Prior to UNO, Williams served as an assistant coach and recruiting coordinator at Texas A&M for two seasons (2004-05 - 2005-06) under head coach Billy Gillispie. Both of his recruiting classes with the Aggies were ranked among the best in the nation and featured some of the top-ranked talent at the prep level. The squad made its first NCAA Tournament appearance in 25 years in 2005-06 and the previous team posted the top turnaround in the nation, improving its win total in 2004-05 by 14 games compared to 2003-04.

Williams spent four seasons (2000-01 - 2003-04) at Colorado State, serving as an assistant the first three seasons before being promoted to associate head coach in 2003-04. Two of his recruiting classes were ranked among the 40-best in the nation, including the 2003 group, which was tabbed No. 1 in the Western Athletic Conference. Colorado State made its first NCAA Tournament appearance in 13 years during his tenure and he was named one of the top assistants in the country by HoopScoop Online. Williams was previously an assistant at Northwestern State (1999-2000), Texas A&M- Kingsville (1998-99) and



Texas-Arlington (1994-98).

Williams signed the highest-rated recruiting class in the history of the Southland Conference while at Northwestern State. The Demons advanced to their first ever NCAA tournament the following season and two of his recruited players were named All-Conference, while one was tabbed Southland Conference Tournament MVP. His accomplishments at Texas A&M-Kingsville include signing the 1998-99 Lone Star Conference Freshman of the Year and a third team All-America guard from Panola Junior College.

At Texas-Arlington, Williams recruited a Southland Conference Freshman of the Year and signed the first Academic All-American in the school's history. Williams was a student assistant coach from 1992-94 at Oklahoma City University where he assisted the team to the 1994 NAIA championship after it advanced to the Sweet 16 the previous season. Williams served as a student assistant from 1990-92 at Navarro College (Corsicana, Texas) where the team won consecutive conference titles while sporting a 45-17 record during his tenure.

The Van Alstyne, Texas, native earned a bachelor's in kinesiology from Oklahoma City University in 1994 before completing his master's work in the same field at Texas A&M-Kingsville in 1999. Williams owns an associate's degree from Navarro, which he completed in 1992.

Williams is married to the former Corey Norman and the couple has one daughter, Zera (5), and two sons, Calvin (4) and Mason (21 months).

Jason RABEDEAUX

Director of Basketball Operations

While the 2007-08 campaign will mark Jason Rabedeaux's fourth year at Marquette, the upcoming season will be his first as director of basketball operations. In each of the three seasons prior, the coaching veteran served as an assistant coach.

Rabedeaux owns 16 years of Division I coaching experience, including three as the head coach at UTEP from 1999-2002. Rabedeaux's contagious enthusiasm and diligent work ethic helped revitalize the UTEP basketball program. In three years under his direction, the Miners posted 46 victories and in 2000-01, just his second season, earned the program's first post season appearance since 1995 with a berth in the NIT. For his efforts, Rabedeaux was named the WAC Coach of the Year by the Sporting News and Houston Chronicle.

Prior to being named the Miners' head coach in September 1999, Rabedeaux spent ten years on Kelvin Sampson's staffs at Washington State (1989-94) and Oklahoma (1994-99). As Sampson's top assistant and recruiting coordinator, he was an integral part of the program's five consecutive NCAA Tournament appearances from 1995 to 1999 and the recruitment of Sooner standouts Eduardo Najera, Aaron McGhee and Hollis Price. Although not a member of that year's staff, Rabedeaux played a big part in recruiting and developing Oklahoma's 2002 Final Four squad.

Before arriving at Washington State, Rabedeaux spent the 1988-89 season as an assistant coach at North Adams State.

As a player, Rabedeaux was a four-year basketball starter at the University of California-Davis from 1984-88 and twice earned All-Conference honors. He concluded his collegiate career as the seventh all-time leading scorer in school history and set records for most three-point field goals made in one season (80), most three-point field goals made in a game (6) and most free throws made in a game (14).

Rabedeaux earned a bachelor's degree in exercise physiology from California-Davis in 1988, and a master's degree in athletic administration from Washington State in 1991.



Jason's family includes sons Beau (11) and Cole (9), and daughter Riley (4).

Barb KELLAHER

Special Assistant to the Head Coach/ Event Coordinator

Barb Kellaher is in her sixth season with the Marquette basketball program, serving as a special assistant to the head coach/event coordinator.

Kellaher's primary responsibilities include supervising the daily operations of the men's basketball office and the office staff, as well as personally assisting head coach Tom Crean with his travel, daily scheduling, correspondence and arrangement of speaking engagements and special events.

Kellaher enjoys her everyday interaction with the players and all the coaches and considers Marquette her extended family. Barbara is married to Rich Kellaher and they have three daughters -- Allison, Brooke and Lauren.

The couple's oldest daughter, Allison, is a Marquette University undergraduate in the school of communications. Barb's family includes her husband of 20 years, Rich, and their three daughters Allison, 19, Brooke, 17, and Lauren, 15.



Brian BARDNE

Coordinator of Basketball Operations/Video Coordinator

Former Marquette University men's basketball player Brian Barone has returned to his alma mater in 2007-08 as coordinator of basketball operations/video coordinator. At Marquette, Barone will be responsible for assisting in the day-to-day operations of the office while also supervising the program's video responsibilities. Prior to his return to Milwaukee, Barone spent four seasons as an assistant coach at Illinois State University under head coach Porter Moser. Barone joined the Redbirds after one season (2001-02) at Garden City Community College, working under head coach Earl Diddle.

He also spent one year (2000-01) at Central Florida Community College in Ocala, Fla. He helped guide the Pirates to an overall record of 21-11 and a Mid-Florida Conference Tournament Championship. The squad also advanced to the NJCAA Region VII semifinals.

Playing for his father, Tony Sr., Barone spent his first two collegiate playing seasons at Texas A&M. He was tabbed honorable mention all-conference as a sophomore and received GTE Big XII Academic All-Conference accolades as well. He transferred to Marquette for his final two seasons, making his debut in 1999-00. That campaign was Crean's first with the University. Barone served as team captain during his tenure and was also named to the Conference USA All-Academic Team.

Barone earned his bachelor's in communications from Marquette in 2000 and completed his master's work at MU in the same field in 2002. Barone and the former Mimi Gill were married in August of 2007 and the couple resides in Milwaukee.



Jayd GROSSMAN

Coordinator of Student-Athlete Performance

Jayd Grossman is entering his fifth season with the Marquette men's basketball program, but the 2007-08 season will mark his first as Coordinator of Student-Athlete Performance. Grossman supervises the sports medicine, strength and conditioning and academic services departments within the athletic department while providing several specific services for the men's basketball team. In addition to overseeing all aspects of the players' health and nutrition, Grossman also supervises the team's conditioning program and serves as the team's travel coordinator. Grossman came to Marquette after serving as the men's basketball athletic trainer at the University of Cincinnati from 1993 to 2003.

Grossman earned national recognition when he was selected to work at the USA Basketball National Team Trials in 2000, and then in again in 2001 when he was named as athletic trainer for the gold-medal winning USA 21-and-under World Championship team.

Prior to his time at Cincinnati, he was a graduate assistant athletic trainer at the University of Virginia from August 1992 to June 1993. A native of Evansville, Wis., Grossman earned a bachelor's of science degree in athletic training from Wisconsin-LaCrosse in 1992 and a master's in education from Virginia in 1993.

Jayd's family includes wife Juli and their daughters, four-year old Mardi, and newborn Madeline



Head Strength & Conditioning Coach

Todd Smith is in his second year at Marquette as Head Strength and Conditioning Coach. He is responsible for the total development of sport-specific strength and conditioning for the Marquette athletic department.Smith arrived at Marquette after spending six years as the Director of Athletic Performance for the University of the Pacific. At Pacific, he oversaw strength and conditioning for all 16 NCAA Division I sports.

Prior to Pacific, he was the Assistant Strength and Conditioning Coach at San Jose State for one season. He started his post-graduate career at Pacific, where he served as the Assistant Director of Athletic Performance for two years. Smith also worked at five NFL training camps with the 49ers and two for the NHL's Nashville Predators.

He served two years as the Graduate Assistant for Strength and Conditioning at the University of North Dakota. Smith graduated from Miami University with a BA in Exercise Science in 1995.

> Todd's family includes wife Maggie and son Cooper (1).







Scott KUYKENDALL Assistant Athletics Director for Media Relations

Scott Kuykendall is in his first season as an Assistant Athletics Director for Media Relations with the Marquette men's basketball program. Kuykendall oversees the publicity efforts for each of the program's 14 NCAA Division I team's, while serving as the primary contact for men's basketball and men's tennis.

A native of New Berlin, Wis., Kuykendall spent two years as an assistant sports information director at the University of South Florida. While in Tampa, he worked as the men's basketball contact while also supervising the athletic department's official web site.

Prior to USF, he spent six years at Western Michigan University. His duties included serving as the primary contact for seven sports, including men's basketball and men's and women's soccer.

A 1997 graduate of the University of Wisconsin-Platteville, Kuykendall also completed oneyear internships at the University of Cincinnati and Mississippi State University.

82



Coordinator of Academics for Men's Basketball

Adrienne Trice is in her fourth year as Coordinator of Academics for Men's Basketball.Trice works closely with the team in planning academic schedules, monitoring the progress and status of student-athletes, coordinating the NCAA Clearinghouse Program, assists with the admissions process by evaluating high school and junior college transcripts, assists with new student orientation and personal academic counseling.

Trice spent two years with the Milwaukee Public Schools as a Speech-Language Pathologist where she provided language and articulation treatment and evaluation to culturally diverse elementary school students.

Trice ran track for four years at Howard University in Washington, D.C. and received her bachelor's of science in Speech-Language Pathology in 2001. Her minor was Sports Administration. In 2003, Trice earned her master's degree in Speech-Language Pathology while working as a Graduate Assistant to the Athletics Director in the Howard Athletics office. A native of Milwaukee, Trice attended Nicolet High School in Glendale and currently resides in Milwaukee.

Father Willian KELLY, S.J. Team Chaplain

Father William Kelly, S.J. is entering his 24th season as team chaplain for the Marquette basketball program.

Born and raised in Chicago, Father Kelly earned his bachelor's degree from Saint Louis University in 1948. Following a three-year teaching stint at Saint Louis University from 1948 to 1951, he went on to earn a master's degree in theology from St. Mary's College in Kansas.

Ordained in 1954, Father Kelly attended Catholic University in Paris from 1958 to 1961 and subsequently obtained his doctorate of theology from there in 1963. Father Kelly taught at Marquette from 1961 until his retirement in 2000.



Dr. Darin MACCUX

Medical Team Physician

Dr. Darin A. Maccoux is in his ninth year as the medical team physician for the Marquette men's basketball team. A native of Green Bay, Wis., Maccoux attended Dartmouth College where he was a four-year starter in basketball (1985-89).

After graduating from Dartmouth in 1989, he attended the University of Wisconsin Medical School and earned his M.D. Degree in 1993. He completed a Family Practice Residency at St. Luke's Hospital in Milwaukee, Wis., in 1996. Maccoux received a Fellowship in Sports Medicine from the Toledo Hospital, Ohio in 1997. He is Board Certified in Family Medicine and Sports Medicine.

Maccoux has a private practice in Muskego, Wis., with Lakeshore Medical Clinic. His hospital privileges include St. Luke's in Milwaukee, West Allis Memorial, and St. Francis' Hospital. He also serves as the team physician for Muskego High School.

Darin and his wife Carrie, with their four children Kyleen, Preston, Lydia, and Anelise.



Emily LAUSER

Recruiting Assistant

While the 2007-08 campaign will mark the first for Emily Clauser as a recruiting assistant, she has been involved with the Marquette men's basketball program for each of the last four years. As recruiting assistant, Clauser aids in the day-to-day operations of the program, focusing her efforts on the team's nation-wide recruiting efforts.

A 2007 graduate of Marquette with a degree in journalism, Clauser worked each of her four years at the University as a student assistant in the office.

The native of Lake Zurich, III., is the oldest of four children and her sister, Laura, also attends Marquette and works in the athletic department.

Basketball Managers

Back Row: David Neill Murphy Roscher Matthew Marks Robert Nicoletti

Front Row: Julian Swartz **Darin Sense Chris Herring** Patrick Cogan Matthew Sims

86334112 Leonard Hardison

Student Support Staff



的短期

84







Rachel Muck

Andrea Natvig

Mary Schless Allison Haslee

Danielle Scampini Kristen Beat

BARRET (Greg Griffin

Security

Staff

2007-08 OPPONENTS

KE


N

Aus A

CINCINNATI

Feb. 2 @ 11 a.m. Fifth Third Arena - Cincinnati, OH





Mick Cronin

John Williamson

Location: Cincinnati, Ohio Founded: 1819 Enrollment: 35,244 Nickname: Bearcats Colors: Red and Black President: Dr. Nancy L. Zimpher Interim Athletic Director: Mike Thomas Conference: BIG EAST Home Court (Capacity): Fifth Third Arena (13,176) Press Row Phone: (513) 556-3800

Coaching Staff

86

Head Coach: Mick Cronin Career Record: 80-42 (four Years) Team Record: 11-19 (one year) Assistant Coaches: Larry Davis, Chris Goggin, Tony Stubblefield Basketball Office Phone: (513) 556-5847

Basketball Information

2006-07 Record: 11-19 Conference Record (Place): 2-14 (16) Starters Returning/Lost: 4/1 Series Record: Cincinnati leads 24-15 Last Meeting: January 7, 2006 (Cincinnati, 70-66)

Media Relations Information

Men's Basketball Contact: Mike Harris Office Phone: (513) 240-8884 Cell Phone: (513) 240-8884 Fax Number: (513) 556-0619 Email Address: michael.harris@uc.edu Website: www.ucbearcats.com

Roster

No.	Name	Pos.	Ht.	Yr.	Hometown
1	Marvin Gentry	G	6-3	Sr.	Fort Worth, Texas
5	Deonta Vaughn	G	6-1	So.	Indianapolis, Ind.
10	Marcus Sikes	F	6-8	Sr.	Richmond, Va.
11	Larry Davis	G	6-3	Fr.	Houston, Texas
15	Darnell Wilks	F	6-7	Fr.	Nashville, Tenn.
20	Branden Miller	G	6-4	Jr.	Cincinnati, Ohio
21	Mike Williams	F	6-7	Sr.	Camden, Ala.
22	Rashad Bishop	F	6-6	Fr.	Newark, N.J.
23	Alvin Mitchell	F	6-5	Fr.	Ft. Lauderdale, Fla.
30	Anthony McClain	С	6-11	Fr.	Fort Washington, Md.
32	Kenny Belton	F	6-7	Fr.	Greensboro, NC
33	Jamual Warren	G	6-2	Sr.	Springfield, Mass.
34	Adam Hrycaniuk	С	6-10	Sr.	Mysliborz, Poland
45	John Williamson	F	6-6	Sr.	Columbus, Ohio

CONNECTICUT

Jan. 20 @ 1 p.m. Gampel Paviliion - Storrs, CT



Jim Calhoun

Jeff Adrien

Location: Storrs, Conn. Founded: 1881 Enrollment: 27.579 Nickname: Huskies, UConn Colors: National Flag Blue and White President: Dr. Philip E. Austin Athletic Director: Jeffery Hathaway Conference: BIG EAST Home Court (Capacity): Harry A. Gampel Pavilion (10,167), Hartford Civic Center (16, 294) Press Row Phone: N/A

Coaching Staff

Head Coach: Jim Calhoun Career Record: 750-328 (35 years) Team Record: 502-191 (21 years) Assistant Coaches: George Blaney, Andre LaFleur, Patrick Sellers Basketball Office Phone: (860) 486-2725

Basketball Information

2006-07 Record: 17-14 Conference Record (Place): 6-10 (12) Starters Returning/Lost: 5/0 Series Record: Marquette leads 3-0 Last Meeting: January 10, 2007 (MARQ, 73-69)

Media Relations Information

Men's Basketball Contact: Kyle Muncy Office Phone: (860) 486-3531 Home Phone: (860) 208-8624 Fax Number: (860) 486-5085 Email Address: kyle.muncy@uconn.edu Website: www.uconnhuskies.com

Roster

Ν

Name	Pos.	Ht.	Yr.	Hometown
Marcus Johnson	F/G	6-6	Jr.	Los Angeles, Calif.
Donnell Beverly	G	6-1	Fr.	Lawndale, Calif.
Doug Wiggins	G	6-1	So.	East Hartford, Conn.
Jeff Adrien	F	6-7	Jr.	Brookline, Mass.
Ben Spencer	G	6-2	Sr.	Mansfield, Conn.
Jerome Dyson	G	6-3	Jr.	Rockville, Md.
A.J. Price	G	6-2	Jr.	Amityville, N.Y.
Curtis Kelly	F	6-9	So.	Queens, N.Y.
Stanley Robinson	F	6-8	So.	Birmingham, Ala.
Craig Austrie	G	6-3	Jr.	Stamford, Conn.
Jonathan Mandeldov	/e C	7-0	So.	Stone Mountain, Ga.
Gavin Edwards	F/C	6-9	So.	Gilbert, Ariz.
Hasheem Thabeet	С	7-3	So.	Dar Es Salaam, Tanzania
	Marcus Johnson Donnell Beverly Doug Wiggins Jeff Adrien Ben Spencer Jerome Dyson A.J. Price Curtis Kelly Stanley Robinson Craig Austrie Jonathan Mandeldov Gavin Edwards	Marcus Johnson F/G Donnell Beverly G Doug Wiggins G Jeff Adrien F Ben Spencer G Jerome Dyson G A.J. Price G Curtis Kelly F Stanley Robinson F Craig Austrie G Jonathan Mandeldove C G Gavin Edwards F/C	Marcus Johnson F/G 6-6 Donnell Beverly G 6-1 Doug Wiggins G 6-1 Jeff Adrien F 6-7 Ben Spencer G 6-2 Jerome Dyson G 6-3 A.J. Price G 6-2 Curtis Kelly F 6-9 Stanley Robinson F 6-8 Onathan Mandeldove C 7-0 Gavin Edwards F/C 6-9	Marcus Johnson F/G 6-6 Jr. Donnell Beverly G 6-1 Fr. Doug Wiggins G 6-1 So. Jeff Adrien F 6-7 Jr. Ben Spencer G 6-2 Sr. Jerome Dyson G 6-2 Jr. A.J. Price G 6-2 Jr. Curtis Kelly F 6-9 So. Stanley Robinson F 6-3 Jr. Jonathan Mandeldove C 7-0 So. Gavin Edwards F/C 6-9 So.



Dec. 21 @ 7:30 p.m. Bradley Center - Milwaukee





Ron "Fang" Mitchell

I Tywain McKee

Location: Baltimore, Md. Founded: 1900 Enrollment: 4,306 Nickname: Eagles Colors: Royal Blue and Gold President: Dr. Stanley F. Battle Athletic Director: Dr. Mary Wanza Conference: Mid-Eastern Athletic Home Court (Capacity): Coppin Center (1,720) Press Row Phone: (410) 951-4269

Coaching Staff

Head Coach: Ron "Fang" Mitchell Career Record: 569-326 (29 years) Team Record: 342-281 (21 years) Assistant Coaches: Keith Johnson, Larry Tucker, Jay Dull Basketball Office Phone: (410) 951-3735

Basketball Information 2006-07 Record: 12-20 Conference Record (Place): 9-9(8) Starters Returning/Lost: 4/1 Series Record: Marquette leads 4-0 Last Meeting: December 29, 2004 (MU, 65-55)

Media Relations Information

Men's Basketball Contact: Roger McAfee Office Phone: (410) 951-3729 Cell Phone: (410) 841-4693 Fax Number: (410) 951-3718 Email Address: mcafee@coppin.edu Website: www.coppinstatesports.com

Roster

No.	Name	Pos.	Ht.	Yr.	Hometown
5	Ruben Britt	G	6-3	So.	Voorhees, N.J.
21	Mike Miller	G	6-2	Sr.	Lanham, Md.
22	Tywain McKee	G	6-2	Sr.	Philadelphia, Pa.
32	Julian Conyers	F	6-6	Sr.	Milpitas, Calif.
33	Antwan Harrison	F	6-3	Sr.	Beltsville, Md.
34	Brian Chesnut	F	6-7	Jr.	Clinton, Md.
40	Robert Pressey	F	6-7	Sr.	Waldorf, Md.
44	Ethan Kennedy	F	6-7	So.	Albuquerque, N.M.
	A'Daeron Duncan	F	6-6	Jr.	
	Vincent Goldsberry	G	5-11	Fr.	
	Chuka Iloegbv	G	6-3	Jr.	



DEPAUL

Jan. 26 @ 7 p.m. Bradley Center - Milwaukee





Jerry Wainwright

Draelon Burns

Location: Chicago, III. Founded: 1898 Enrollment: 23,148 Nickname: Blue Demons Colors: Royal Blue and Scarlet President: Rev. Dennis H. Holtschneider, C.M., Ed.D. Athletic Director: Jean Lenti Ponsetto Conference: BIG EAST Home Court (Capacity): Allstate Arena (18,500) Press Row Phone: 847-296-6999

Coaching Staff

Head Coach: Jerry Wainwright Career Record: 218-173 (13 years) Team Record: 32-29 (2 years) Assistant Coaches: Ramon Williams, Scott Wainright Basketball Office Phone: (773) 325-7521

Basketball Information

2006-07 Record: 20-14 Conference Record (Place): 9-7 (T8) Starters Returning/Lost: 3/2 Series Record: Marquette leads 61-43 Last Meeting: February 14, 2007 (DePaul 72-67)

Media Relations Information

Men's Basketball Contact: Scott Reed Office Phone: (773) 325-7525 Cell Phone: (773) 415-1966 Fax Number: (773) 325-7531 Email Address: sreed1@depaul.edu Website: www.depaulbluedemons.com

Roster

ROS	ter			
No.	Name	Pos	.Ht.Yr.	Hometown
0	Michael Bizouka	s G	6-1 Fr.	Munster, Ind.
1	Jabari Currie	G	6-4 Jr.	Detroit, Mich.
2	Dar Tucker	F	6-5 Fr.	Saginaw, Mi.
3	Draelon Burns	G	6-4 Sr.	Milwaukee, Wis.
4	Wesley Green	С	6-9 Sr.	Eustis, Fla.
5	Karron Clarke	F	6-6 Sr.	Brooklyn, N.Y.
10	Mario Stula	F	6-7 Fr.	Zagreb, Croatia
11	Joshua Washingto	nG	6-1 So.	Houston, Tx.
12	Cliff Clinkscales	G	6-1 Sr.	Queens, N.Y.
13	Mac Koshwal	С	6-10 Fr.	Chicago, Ill.
15	Thinjin Moses	F	6-8 So.	Chicago, Ill.
20	Adam Handler	F	6-5 Jr.	Deerfield, Ill.
30	Will Walker	G	6-0 So.	Bolingbrook, Ill.
31	Matija Poscic	F	6-9 Jr.	Opatija, Croatia
55	Kenechukwu Ob	i C	7-2 Fr.	Enugu, Nigeria

FLORIDA GULF COAST

March 4 @ 7 p.m. Bradley Center - Milwaukee



Dave Balza

Location: Fort Myers, Fla. Founded: 1997 Enrollment: 9,400 Nickname: Eagles Colors: Kelly Green & Royal Blue President: Dr. William Bradshaw Athletic Director: Carl McAloose Conference: Atlantic Sun Home Court (Capacity): Alico Arena (4,500) Press Row Phone: n/a

Coaching Staff

Head Coach: Dave Balza Career Record: 149-87 (8 years) Team Record: 114-39 (5 years) Assistant Coaches: Chris Highfield, Denny Hinson, Nick Bennett Basketball Office Phone: (239) 590-7067

Basketball Information

2006-07 Record: 27-6 Conference Record (Place): n/a Starters Returning/Lost: 4/1 Series Record: First Meeting Last Meeting: First Meeting

Media Relations Information

F

N

Men's Basketball Contact: Matt Fairchild Office Phone: (239) 590-7061 Home Phone: (239) 707-3943 Fax Number: (239) 590-7014 Email Address: mfairchi@fgsu.edu Website: www.fgcuathletics.com

		3				
Ros	ter					
۱o.	Name		Pos.	Ht.	Yr.	Hometown
00	Harris Gelin		G	6-3	Fr.	Deerfield Beach, Fla.
3	Reed Baker		G	6-1	So.	Naples, Fla.
4	Adam Liddell		F	6-8	Sr.	DeKalb, Ind.
5	Robert Quair	ntance	G	6-4	Sr.	Glendale, Ari.
13	Chad Lutken	haus	G	6-5	Fr.	Labelle, Fla.
20	Delvin Frankl	lin	G	6-2	Jr.	Houston, Texas
21	Landon Adler	r	F	6-9	Jr.	Decatur, Ind.
22	Ed Rolax		F	6-6	Fr.	St. Petersburgh, Fla.
23	Casey Wohle	eb	F	6-7	Sr.	Boca Raton, Fla.
25	Casey Pond		G	6-1	Sr.	Gurnee, Ill.
31	Roman Narm	nbaye	С	6-10	Sr.	Chad, Africa
32	Yavney Nept	une	G	6-0	Sr.	Port Charlotte, Fla.
33	Tyler Rodrigu	lez	С	6-7	Jr.	Colleyville, Texas
34	Kyle Marks		F	6-7	Jr.	Riviera Beach, Fla.
40	Kyle Matheny	y	G	6-0	So.	Winter Park, Fla.
42	Justin Stokes	5	F	6-7	Fr.	Jacksonville, Fla.
50	Terike Barrov	ves	F	6-7	Sr.	Pompano Beach, Fla.




Adam Liddell



GEORGETOWN

Bradley Center - Milwaukee

March 1 @ 1 p.m.



87

John Thompson III

Roy Hibbert

Location: Washington D.C. Founded: 1789 Enrollment: 13,164 Nickname: Hoyas Colors: Blue and Grey President: John J. DeGioia Athletic Director: Bernard Muir Conference: BIG EAST Home Court (Capacity): MCI Center (20,600) Press Row Phone: (202) 628-3200

Coaching Staff Head Coach: John Thompson III Career Record: 140-72 (7 years) Team Record: 72-30 (3 years) Assistant Coaches: Robert Burke, David Cox, Kenya Hunter

Basketball Office Phone: (202) 687-2492

Basketball Information

2006-07 Record: 30-7 Conference Record (Place): 13-3 (1) Regular Season and Tournament Champions Starters Returning/Lost: 4/1 Series Record: Georgetown leads, 3-2 Last Meeting: February 10, 2007 (Georgetown, 76-58)

Media Relations Information

Men's Basketball Contact: Bill Shapland Office Phone: (202) 687-2492 Home Phone: (703) 521-5535 Fax Number: (202) 687-2491 Email Address: shaplanw@georgetown.edu Website: www.guhoyas.com


Roster

No.	Name	Pos.	Ht.	Yr.	Hometown
1	Vernon Macklin	F	6-9	So.	Portsmouth, Va
2	Jonathan Wallace	G	6-1	Sr.	Harvest, Ala.
3	DaJuan Summers	F	6-8	So.	Baltimore, Md.
4	Chris Wright	G	6-1	Fr.	Washington, D.C.
5	Jeremiah Rivers	G	6-4	So.	Winter Park, Fl.
10	Nikita Mescheriakov	F	6-8	Fr.	Minsk, Belarus
15	Austin Freeman	G	6-4	Fr.	Hyattsville, Md.
21	Jessie Sapp	G	6-3	Jr.	New York, N.Y.
22	Tyler Crawford	G/F	6-3	Sr.	Staunton, Va.
31	Omar Wattad	G	6-5	Fr.	Johnson City, Tenr
33	Patrick Ewing Jr.	F	6-8	Sr.	Marietta, Ga
55	Roy Hibbert	С	7-2	Sr.	Adelphi, Md.

IPFW

Dec. 17 @ 7 p.m. Bradley Center - Milwaukee





Dane Fife

DeWitt Scott

Location: Fort Wayne, Ind. Founded: 1964 Enrollment: 11,943 Nickname: Mastodons Colors: Royal Blue and White Chancellor: Dr. Michael A. Wartell Athletic Director: Mark A. Pope Conference: Mid-Continent Home Court (Capacity): Memorial Coliseum (11,500) Press Row Phone: (260) 449-4811

Coaching Staff

88

Head Coach: Dane Fife Career Record: 22-35 (2 years) Team Record: 22-35 (2 years) Assistant Coaches: Tony Jasick, Dan Bere Basketball Office Phone: (260) 481-6889

Basketball Information

2006-07 Record: 12-17 Conference Record (Place): N/A Starters Returning/Lost: 3/2 Series Record: Marquette leads 1-0 Last Meeting: January 2, 2005 (MARQ 91-57)

Media Relations Information

Men's Basketball Contact: Rudy Yovich Office Phone: (260) 481-6646 Cell Phone: (260) 490-8095 Fax Number: (260) 481-6002 Email Address: yovichr@ipfw.edu Website: www.gomastodons.com

Roster No

No.	Name	Pos.	Ht.	Yr.	Hometown
2	Jakari Johnson	G	6-4	Jr.	Grand Rapids, Mich.
3	DeWitt Scott	F	6-6	Sr.	Chicago, Ill.
10	Zach Plackemeier	G	6-2	Fr.	St. Charles, Mo.
11	Pat Lepper	G/F	6-5	Sr.	Jacksonville, Fla.
12	Ben Botts	G	6-1	Fr.	Muncie, Ind.
15	Demetrius Johnson	G	6-4	Sr.	Cleveland, Ohio
22	Chris Perkins	G	6-2	Sr.	Villa Park, Ill.
24	David Carson	G/F	6-6	Sr.	Gary, Ind.
25	Keevan Miller	G	6-1	So.	Clarksville, Ind.
30	Nick Luttrell	С	6-8	Fr.	Thompson's Station, Tenn.
34	Jaraun Burrows	F	6-8	Sr.	Nassau, Bahamas
44	Armend Ademi	F	6-9	Sr.	Pristina, Kosovo
50	Zeljko Egeric	F	6-9	Sr.	Split, Croatia

LOUISVILLE

Jan. 17 @ 6 p.m. - Freedom Hall - Louisville, KY Feb. 4 @ 6 p.m. - Bradley Center - Milwaukee



Founded: 1798 Enrollment: 21,000 Nickname: Cardinals Colors: Red and Black President: Dr. James R. Ramsey Athletic Director: Tom Jurich Conference: BIG EAST Home Court (Capacity): Freedom Hall (18,865) Press Row Phone: (502) 852-5567

Coaching Staff

Head Coach: Rick Pitino Career Record: 494-182 (21 years) Team Record: 142-58 (6 Years) Assistant Coaches: Steve Masiello, Walter McCarty, Richard Pitino Basketball Office Phone: (502) 852-6581

Basketball Information

2006-07 Record: 24-10 Conference Record (Place): 12-4 (T2) Starters Returning/Lost: 4/1 Series Record: Louisville leads 35-24 Last Meeting: February 17, 2007 (Louisville, 61-59)

Media Relations Information

Men's Basketball Contact: Kenny Klein Office Phone: (502) 852-6581 Home Phone: (502) 636-3555 Fax Number: (502) 852-7401 Email Address: kenny.klein@louisville.edu Website: www.uoflsports.com

Ros	ster				
No.	Name	Pos.	Ht.	Yr.	Hometown
0	Stuart Miller	G	6-0	So.	Harrogate, Tenn.
1	Terrence Williams	F	6-6	Jr.	Seattle, Wash.
2	Preston Knowles	G	6-1	Fr.	Winchester, Ky.
3	Juan Palacios	F	6-8	Sr.	Medellin, Colombia
4	David Padgett	F/C	6-11	Sr.	Reno, Nev.
5	Earl Clark	G/F	6-8	So.	Rahway, N.J.
10	Edgar Sosa	G	6-2	So.	New York, N.Y.
12	Reginald Delk	G	6-4	Tr-Jr.	Jackson, Tenn.
20	Will Scott	G	6-3	Jr.	New York, N.Y.
22	George Goode	F	6-8	Fr.	Raytown, Mo.
25	Lee Steiden	F	6-4	Fr.	Louisville, Ky.
32	Derrick Caracter	F	6-9	So.	Fanwood, N.J.
33	Andre McGee	G	6-11	Jr.	Moreno Valley, Calif.
34	Jerry Smith	G	6-3	So.	Wauwatosa, Wis.
43	Terrance Farley	С	6-10	Sr.	Louisville, Ky.
50	Clarence Holloway	С	7-1	Fr.	Chicago, III.

NOTRE DAME

Jan. 12 @ 1 p.m. - Bradley Center - Milwaukee Feb. 9 @ 11 a.m. - Joyce Center - Notre Dame, IN





Mike Brey

Rob Kurz Location: Notre Dame, Ind.

Founded: 1842 Enrollment: 11,311 Nickname: Fighting Irish Colors: Blue and Gold President: Rev. John I Jenkins, C.S.C Athletic Director: Kevin White Conference: BIG EAST Home Court (Capacity): Joyce Center (11,418) Press Row Phone: (574) 631-5309

Coaching Staff Head Coach: Mike Brey Career Record: 241-129 (12 years) Team Record: 142-78 (7 years) Assistant Coaches: Sean Kearney, Gene Cross, Rod Balanis Basketball Office Phone: (574) 631-6225

Basketball Information 2006-07 Record: 24-8 Conference Record (Place): 11-5 (4) Starters Returning/Lost: 3/2 Series Record: Notre Dame leads 76-32 Last Meeting: February 24, 2007 (ND, 85-73)

Media Relations Information

Men's Basketball Contact: Bernadette Cafarelli Office Phone: (574) 273-2390 Home Phone: N/A Fax Number: (574) 631-7941 Email Address: bernadette.m.cafarelli.1@nd.edu Website: www.und.com

Roster

No.	Name	Pos.	Ht.	Yr.	Hometown
1	Tyrone Nash	F	6-6	Fr.	Queens, N.Y.
2	Tory Jackson	G	5-10	So.	Saginaw, Mich.
13	Ty Proffitt	G	6-3	Fr.	London, Ky.
20	Johnathan Peoples	G	6-3	So.	Bellwood, III.
21	Tim Abromaitis	F	6-7	Fr.	Unionville, Conn.
23	Kyle McAlarney	G	6-1	Jr.	Staten Island, N.Y.
31	Rob Kurz	G	6-9	Sr.	Lower Gwynedd, Pa.
33	Zach Hillesland	F	6-9	Jr.	Toledo, Ohio
34	Carleton Scott	F	6-8	Fr.	San Antonio, Texas
40	Luke Zeller	F/C	6-11	Jr.	Washington, Ind.
42	Ryan Ayers	G/F	6-7	Jr.	Blue Bell, Pa.
44	Luke Harangody	F	6-8	So.	Schererville, Ind.



David Padgett


Rick Pitino Location: Lousiville, Ky.



PITTSBURGH

Feb. 15 @ 8 p.m. Bradley Center - Milwaukee





Jamie Dixon

Mike Cook

Location: Pittsburgh, Pa. Founded: 1787 Enrollment: 33,574 Nickname: Panthers Colors: Blue and Gold President: Mark A. Nordenberg Athletic Director: Jeff Long Conference: BIG EAST Home Court (Capacity): Petersen Events Center (12,508) Press Row Phone: (412) 648-2318

Coaching Staff

Head Coach: Jamie Dixon Career Record: 105-30 (four years) Team Record: Same Assistant Coaches: Orlando Antigua, Pat Sandle, Tom Herrion Basketball Office Phone: (412) 648-8350

Basketball Information

2006-07 Record: 28-9 Conference Record (Place): 12-4 (T2) Starters Returning/Lost: 2/3 Series Record: Marquette leads 5-4 Last Meeting: March 8, 2007 (Pittsburgh, 89-79)

Media Relations Information

Men's Basketball Contact: Greg Hotchkiss Office Phone: (412) 648-8240 Home Phone: (412) 491-5296 Fax Number: (412) 648-8248 Email Address: ghotchkiss@athletics.pitt.edu Website: www.pittsburghpanthers.com

Roster

No.	Name	Pos.	Ht.	Yr.	Hometown
0	Austin Wallace	С	6-9	So.	Bronx, N.Y.
1	Keith Benjamin	G	6-2	Sr.	Mount Vernon, N.Y.
2	Levance Fields	G	5-10	Jr.	Brooklyn, N.Y.
4	Ronald Ramon	G	6-1	Sr.	Bronx, N.Y.
5	Tyrell Biggs	F	6-8	Jr.	Namuet, N.Y.
11	Gilbert Brown	G/F	6-6	So.	Harrisburg, Pa.
15	Darnell Dodson	F	6-7	Fr.	Greenbelt, Md.
22	Bradley Wanamaker	G	6-4	Fr.	Philadelphia, Pa.
23	Sam Young	F	6-6	Jr.	Clinton, Md.
24	Tim Frye	G	6-4	Fr.	Mars. Pa.
31	Mike Cook	G/F	6-4	Sr.	Philadelphia, Pa.
40	Maurice Polen	F	6-5	Sr.	Philadelphia, Pa.
45	DeJuan Blair	F	6-7	Fr.	Pittsburgh, Pa.
50	Cassin Diggs	С	6-10	Jr.	Williamsport, Pa.
52	Gary McGhee	С	6-10	Fr.	Anderson, Ind.

PROVIDENCE

Jan. 3 @ 8 p.m. Bradley Center - Milwaukee



Tim Welsh

Location: Providence, R.I. Founded: 1917 Enrollment: 3,912 Nickname: Friars Colors: Black, White, and Silver President: Reverend Brian J. Shanley, O.P. Athletic Director: Robert Driscoll Conference: BIG EAST Home Court (Capacity): Dunkin Donuts Arena (12,993) Press Row Phone: (401) 751-9737

Coaching Staff

Head Coach: Tim Welsh Career Record: 215-149 (12 years) Team Record: 145-127 (nine years) Assistant Coaches: Allen Griffin, Vince Cautero Basketball Office Phone: (401) 865-2266

Basketball Information 2006-07 Record: 18-13 Conference Record (Place): 8-8 (10) Starters Returning/Lost: 4/1

Series Record: Tied 4-4 Last Meeting: February 3, 2007 (Marquette, 69-62)

Media Relations Information

Men's Basketball Contact: Arthur Parks Office Phone: (401) 865-2759 Home Phone: (508) 378-7334 Fax Number: (401) 865-2583 Email Address: aparks@providence.edu Website: www.friars.com

Roster

No.	Name	Pos.	Ht.	Yr.	Hometown
0	Alex Kellogg	F	6-7	Fr.	Columbus, Ohio
1	Jeff Xavier	G	6-1	Sr.	Pawtucket, R.I.
2	Marshon Brooks	G	6-5	Fr.	Tucker, Ga.
4	Sharaud Curry	G	5-10	Jr.	Gainesville, Ga.
5	Dwain Williams	G	6-0	So.	San Diego, Calif.
10	Luke Burchett	G	6-0	So.	Western Springs, III.
11	Geoff McDermott	F/G	6-7	Jr.	New Rochelle, N.Y.
13	Weyinmi Efejuku	G	6-5	Jr.	Fresh Meadows, N.
15	Jamine Peterson	G	6-6	Fr.	Brooklyn, N.Y.
21	Chris Baudinet	F	6-5	Jr.	Watertown, Conn.
23	Brian McKenzie	G	6-4	So.	Brooklyn, N.Y.
32	Randall Hanke	F/C	6-11	Sr.	New York, N.Y.
33	Charles Burch	F	6-7	Sr.	Dorchester, Mass.
34	Johnathan Kale	F	6-8	Jr.	Mattapan, Mass.
55	Ray Hall	С	6-11	So.	Denver, Colo.



Charles Burch



Fred Hill

RUTGERS

Feb. 23 @ 1 p.m.

Bradley Center - Milwaukee

Location: Piscataway, N.J. Founded: 1766 Enrollment: 33,500 Nickname: Scarlet Knights Colors: Scarlet President: Dr. Richard L. McCormick Athletic Director: Robert E. Mulcahy III Conference: BIG EAST Home Court (Capacity): Louis Brown Athletic Center (8,000) Press Row Phone: N/A

JR Inman

Coaching Staff Head Coach: Fred Hill Career Record: 10-19 (one year) Team Record: 10-19 (one year) Assistant Coaches: Jim Carr, Craig Carter, Darren Savino Basketball Office Phone: (732) 445-4291

Basketball Information 2006-07 Record: 10-19 Conference Record (Place): 3-13 (T14) Starters Returning/Lost: 2/3 Series Record: Tied 1-1 Last Meeting: February 7, 2007 (Marquette, 67-47)

Media Relations Information

Men's Basketball Contact: Kevin Lorincz Office Phone: (732) 445-7812 Home Phone: (732) 801-4067 Fax Number: (732) 445-3063 Email Address: klorincz@scarletknights.com Website: www.scarletknights.com

Roster No. Nar


о.	Name	Pos.	Ht.	Yr.	Hometown
1	Corey Chandler	G	6-1	Fr.	Newark, N.J.
2	Anthony Farmer	G	6-1	Jr.	Millville, N.J.
3	Courtney Nelson	G	6-1	Jr.	Newark, N.J.
4	Charlie Rigoglioso	G	6-2	Fr.	Wayne, N.J.
5	Hamady N'Diaye	С	6-11	So.	Darkar, Senegal
11	Earl Pettis	F	6-5	Fr.	Philadelphia, Pa.
15	JR Inman	F	6-9	Jr.	Pomona, N.Y.
21	Byron Joynes	С	6-9	SrR	Baltimore, Md.
24	Justin Sofman	G	6-4	Fr.	Newfoundland, N.
31	Mike Coburn	G	6-0	Fr.	Mount Vernon, N.
32	Jaron Griffin	G/F	6-7	Jr.	Manchester, N.J.
	Thomas Askew	F	6-4	Jr.	Patterson, N.J.

89

SACRAMENTO STATE

Dec. 15 @ 1 p.m. Bradley Center - Milwaukee





Jerome Jenkins

Clark Woods

Location: Sacramento, Calif. Founded: 1947 Enrollment: 28,529 Nickname: Hornets Colors: Green and Gold President: Dr. Alexander Gonzalez Athletic Director: Dr. Terry Wanless Conference: Big Sky Home Court (Capacity): Hornets Nest (1,200) Press Row Phone: (916) 278-7531

Coaching Staff

Head Coach: Jerome Jenkins Career Record: 76-123 (8 years) Team Record: 76-123 (8 years) 90 Assistant Coaches: Scott Eitelgeorge, Kenya Crandell, Tarvish Felton Basketball Office Phone: (916) 278-6780

Basketball Information

2006-07 Record: 10-19 Conference Record (Place): 5-11 (8th) Starters Returning/Lost: 2/3 Series Record: 1st Meeting Last Meeting: 1st Meeting

Media Relations Information

Men's Basketball Contact: Ryan Bjork Office Phone: (916) 278-6896 Cell Phone: (916) 838-7557 Fax Number: (916) 278-5429 Email Address: rbjork@csus.edu Website: www.hornetsports.com

Roster N

о.	Name	Pos.	Ht.	Yr.	Hometown
0	Yannick Kasongo	G/F	6-4	So.	Los Angles, Calif.
1	Curtis Harrison	F/C	6-8	Sr.	Seaside, Calif.
3	Vinnie McGhee, Jr.	G	6-0	Fr.	Oakland, Calif.
4	Randy Adams	F	6-8	Jr.	Moreno Valley, Calif.
5	Darnell Ferguson	G/F	6-4	Fr.	Redlands, Calif.
10	Donald Thomas	G/F	6-6	Jr.	Garden Grove, Calif.
11	Alanzo Young	G	6-4	So.	Detroit, Mich.
14	Roderick Adams	G	6-1	Sr.	Dallas, Texas
15	Wandji Aboubakar	F/C	6-7	So.	Douala, Cameroon
20	Clark Woods	G	6-4	Sr.	Lansing, Mich.
23	Loren Leath	G	6-2	Jr.	Oakland, Calif.
24	Justin Williams	F	6-6	Sr.	Corona, Calif.
25	Jason Davis	F	6-5	Sr.	Windsor, Conn.
10	Justin Eller	F/C	6-8	So.	Yreka, Calif.

SAVANNAH STATE

Dec. 29 @ 1 p.m. Bradley Center - Milwaukee



Horace Broadnax

Joseph Flegler

Location: Savannah, Ga. Founded: 1890 Enrollment: 3000 Nickname: Tigers Colors: Burnt Orange and Reflex Blue President: Dr. Carlton E. Brown Athletic Director: Robert "Tony" O'Neal Conference: Independent Home Court (Capacity): Tiger Arena (6,000) Press Row Phone: N/A

Coaching Staff

Head Coach: Horace Broadnax Career Record: 56-134 (Seven Seasons) Team Record: 14-46 (Two Season) Assistant Coaches: Jay Gibbons, Raheem Waller Basketball Office Phone: (912) 356-2210

Basketball Information

2006-07 Record: 12-18 Conference Record (Place): N/A Starters Returning/Lost: 4/1 Series Record: Marquette leads 2-0 Last Meeting: December 30, 2006 (Marquette, 69-51)

Media Relations Information

Men's Basketball Contact: Opio Mashariki Office Phone: (912) 356-2446 Fax Number: (912) 356-3073 Email Address: masharik@savstate.edu Website: www.savstate.edu/athletics

Roster

	Name		Ht.		Hometown
1	Alvin Edwards	G	5-10	Jr.	Savannah, Ga.
2	Joel Devila	G/F	6-3	Sr.	Coral Gables, Fla.
3	Joseph Flegler	G	5-9	Jr.	Washington, D.C.
4	Patrick Hardy	G	6-3	So.	Atlanta, Ga.
5	Jarvis Ogletree	G	5-9	So.	Greenville, Ga.
14	Lazarius Coleman	F/C	6-7	Sr.	Savannah, Ga
20	Jovonni Shuler	G/F	6-4	So.	Lake Placid, Fla.
22	Malcolm Robinson	G	6-2	So.	Atlanta, Ga.
23	Michael Bennett	G	6-2	Sr.	Aberdeen, Md.
24	Chris Linton	F	6-6	So.	Jacksonville, Fla.
34	Javon Randolph	G	5-10	Sr.	Gainesville, Ga.
42	Devin Stowers	F	6-4	So.	Hephzibah, Ga.
55	Alfonce McKinney	F	6-7	So.	Chicago, III.
54	Bjorn Bohley	F/C	6-9	Sr.	Trinite, Martinique
	Rod Mitchell	F	6-7	Fr.	Columbus, Ga.
	Tracy Rankins	G	5-11	Jr.	Douglasville, Ga.





Norm Roberts



ST. JOHN'S

Feb. 20 @ 6 p.m.



Anthony Mason Jr.

Location: Queens, N.Y. Founded: 1870 Enrollment: 19,600 Nickname: Red Storm Colors: Red and White President: Rev. Donald J. Harrington, C.M. Athletic Director: Chris Monasch Conference: BIG EAST Home Court (Capacity): Madison Square Garden (19,786), Carnesecca Arena (6,008) Press Row Phone: MSG: (212) 465-6536; CA: (718) 990-5713

Madison Square Garden - New York, NY

Coaching Staff

Head Coach: Norm Roberts Career Record: 37-48 (3 years) Team Record: Same Assistant Coaches: Glenn Braica, Fred Quartiebaum, Chris Casev Basketball Office Phone: (718) 990-6217

Basketball Information

2006-07 Record: 16-15 Conference Record (Place): 7-9 (11) Starters Returning/Lost: 3/2 Series Record: Marquette leads 8-5 Last Meeting: March 7, 2007 (Marquette 76-67)

Media Relations Information

Men's Basketball Contact: Mark Fratto Office Phone: (718) 990-6897 Fax Number: (718) 969-8648 Email Address: frattom@stjohns.edu Website: www.redstormsports.com

Roster No. Name


lo.	Name	Pos.	Ht.	Yr.	Hometown
2	Anthony Mason Jr.	F	6-7	Jr.	Memphis, Tenn.
3	Malik Boothe	G	5-9	Fr.	Rosedale, N.Y.
4	Eugene Lawrence	G	6-1	Sr.	Brooklyn, N.Y.
5	Larry Wright	G	6-2	So.	Saginaw, Mich.
10	D.J. Kennedy	G/F	6-6	Fr.	Pittsburgh, Pa.
11	Tomas Jasiulionis	С	6-11	Jr.	Richmond, Va.
15	Dele Coker	F/C	6-10	Fr.	Newburgh, N.Y.
22	Sean Evans	F	6-8	Fr.	Philadelphia, Pa
23	Paris Horne	G/F	6-3	Fr.	Middletown, Del
24	Justin Burrell	F	6-8	Fr.	Bronx, N.Y.
30	Liam Biesty	G	6-0	Sr.	Brooklyn, N.Y.
32	Mike Cavataio	G/F	6-4	Fr.	Forest Hills, N.Y
33	Otoja Abit	F	6-6	Sr.	Woodside, N.Y.
55	Rob Thomas	F	6-6	So.	New York, N.Y.



SETON HALL

Jan. 8 @ 8 p.m. - Bradley Center - Milwaukee Feb. 12 @ 6:30 p.m. - Prudential Center - Newark, NJ





Bobby Gonzalez

Brian Laing

Location: South Orange, N.J. Founded: 1856 Enrollment: 9,700 Nickname: Pirates Colors: Blue and White President: Monsignor Robert T. Sheeran Athletic Director: Joseph A Quinlan, Jr. Conference: BIG EAST Home Court (Capacity): Prudential Center (18,500) Press Row Phone: (201) 842-5720

Coaching Staff

Head Coach: Bobby Gonzalez Career Record: 142-93 (eight years) Team Record: 13-16 (one year) Assistant Coaches: Dermon Player, Geoff Billet, Kevin Murphy Basketball Office Phone: (973) 761-9497

Basketball Information

2006-07 Record: 13-16 Conference Record (Place): 4-12 (13) Starters Returning/Lost: 3/2 Series Record: Marquette 2-1 Last Meeting: January 24, 2007 (Marquette, 89-76)

Media Relations Information

Men's Basketball Contact: Matt Sweeney Office Phone: (973) 761-9493 Home Phone: (973) 731-7508 Fax Number: (973) 761-9061 Email Address: sweenmc@shu.edu Website: www.shupirates.com

Roster

No. Name Pos. Ht. Yr. Hometown 2 Jamar Nutter G 6-2 Sr. Bloomfield, N.J. С 13 Mike Davis 6-11 Fr. Brooklyn, N.Y. 14 Brian Laing G/F 6-5 Sr. Bronx, N.Y. 15 Eugene Harvey G 6-0 So. Brooklyn, N.Y. 21 Jeremy Hazell G 6-4 Fr. Bronx, N.Y. 22 Paul Gause G 5-11 Jr. Pittsgrove, N.J. 23 Michael Glover F 6-6 Fr. Bronx, N.Y. Austin Okosun С 6-10 Jr. 25 Bryn Mawr, Pa. 31 John Garcia G/C 6-9 So. Bayshore, N.Y. 32 Chris Smith G 6-3 Fr. Millstone, N.J. 33 Brandon Walters F 6-9 Fr. Brooklyn, N.Y. G 6-4 So. Middle Village, N.Y. 35 Larry Davis F Robert Mitchell 6-6 So. Brooklyn, N.Y.

USF

Jan. 29 @ 7 p.m. Bradley Center - Milwaukee



Stan Heath

Location: Tampa, Fla. Founded: 1956 Enrollment: 44.038 Nickname: Bulls Colors: Green and Gold President: Dr. Judy Genshaft Athletic Director: Doug Woolard Conference: BIG EAST Home Court (Capacity): Sun Dome (10, 411) Press Row Phone: (813) 974-3287

Coaching Staff

Head Coach: Stan Heath Career Record: 82-71 (five years) Team Record: First Season Assistant Coaches: Dan Hipsher Basketball Office Phone: (813) 974-3252

Basketball Information

2006-07 Record: 12-18 Conference Record (Place): 3-13 (T14) Starters Returning/Lost: 3/2 Series Record: Marquette leads 13-2 Last Meeting: January 28, 2007 (Marquette, 70-68)

Media Relations Information

Men's Basketball Contact: Jeff Wuerth Office Phone: (813) 974-7099 Home Phone: N/A Fax Number: (813) 974-5328 Email Address: jwuerth@admin.usf.edu Website: www.gousfbulls.com

Roster

No.	Name	Pos.	Ht.	Yr.	Hometown
0	Dominique Jones	G	6-4	Fr.	Lake Wales, Fla.
1	Kentrell Gransberry	С	6-9	Sr.	Baton Rouge, La.
5	Eddie Lovett	G	6-0	Sr.	Riviera Beach, Fla.
12	Dante Curry	G	6-4	So.	Kissimmee, Fla.
15	Orane Chin	F	6-7	Fr.	Clarendon, Jamica
20	Aaron Holmes	G/F	6-5	FrR	St. Petersburg, Fla.
21	Adamu Saaka	G/F	6-6	So.	Dacatur, Ga.
22	Solomon Bozeman	G	6-0	So.	Magnolia, Ark.
23	Jesus Verdejo	G	6-4	Jr.	Carolina, Puerto Rico
24	Chris Howard	G	6-3	So.	Lorton, Va.
32	Aris Williams	F	6-9	Jr.	Columbia, Md.
33	Mobolaji Ajayi	F	6-9	Jr.	Kano, Nigeria
34	Mohamed Esseghir	F	6-10	Sr.	Apollog Beach, Fla.



Kentrell Gransberry

SYRACUSE

March 8 @ 1 p.m.

Jim Boeheim



Eric Devendorf

91

Location: Syracuse, N.Y. Founded: 1870 Enrollment: 11,500 Nickname: Orange Colors: Orange President: Dr. Nancy Cantor Athletic Director: Dr. Daryl Gross Conference: BIG EAST Home Court (Capacity): Carrier Dome (33,633) Press Row Phone: (315) 443-4241

Coaching Staff Head Coach: Jim Boeheim Career Record: 750-264 (31 years) Team Record: Same Assistant Coaches: Bernie Fine, Mike Hopkins, Rob Murphy Basketball Office Phone: (315) 443-2082

Basketball Information 2006-07 Record: 24-11 Conference Record (Place): 10-6 (T5) Starters Returning/Lost: 2/3 Series Record: SU leads, 4-2 Last Meeting: January 7, 2007 (Syracuse, 70-58)

Media Relations Information

Men's Basketball Contact: Pete Moore Office Phone: (315) 443-2608 Home Phone: (315) 952-5011 Fax Number: (315) 443-2076 Email Address: pimoore@syr.edu Website: www.suathletics.com

Ros	ster
No.	Nar

No.	Name	Pos.	Ht.	Yr.	Hometown
00	Rick Jackson	С	6-89	Fr.	Philadelphia, Pa.
0	Justin Thomas	G	6-1	Jr.	Los Angeles, Calif.
1	Andy Rautins	G	6-5	Jr.	Jamesville, N.Y.
2	Ryan Cahak	F	6-7	Sr.	Fayetteville, N.Y.
5	Donte Green	F	6-11	Fr.	Baltimore, Md.
10	Jonny Flynn	G	6-0	Fr.	Niagara Falls, N.Y.
11	Paul Harris	F	6-5	So.	Niagara Falls, N.Y.
12	Kristof Ongenaet	F	6-8	Jr.	Ghent, Belgium
21	Arinze Onuaku	F	6-9	Jr.	Lanham, Md.
23	Eric Devendorf	G	6-4	Jr.	Bay City, MI
25	D. Brennan-McBride	С	6-9	So.	London, ON
30	Josh Wright	G	6-2	Sr.	Utica, N.Y.
32	Jake Presutti	G	6-3	Sr.	Belmont, N.Y.
33	Scoop Jardine	G	6-1	Fr.	Philadelphia, Pa.
45	Sean Williams	С	6-11	Fr.	Villa Park, Calif.

UTAH VALLEY STATE

Nov. 12 @ 7 p.m. Bradley Center - Milwaukee





Ryan Toolson

Location: Orem, Utah Founded: 1941 Enrollment: 23,803 Nickname: Wolverines Colors: Forest Green, Gold and White President: Dr. William A. Sederburg Athletic Director: Michael V. Jacobsen Conference: Independent Home Court (Capacity): McKay Events Center (8,500) Press Row Phone: (801) 863-5209

Coaching Staff

Head Coach: Dick Hunsaker Career Record: 271-116 (13 years) Team Record: 104-43 (5 years) Assistant Coaches: Jared Barrett, Isaac Turkey 92 Basketball Office Phone: (801) 863-8539

Basketball Information 2006-07 Record: 22-7 Conference Record (Place): n/a Starters Returning/Lost: 1/4 Series Record: First Meeting Last Meeting: First Meeting

Media Relations Information

Men's Basketball Contact: Brent Johnson Office Phone: (801) 863-6231 Home Phone: (801) 361-7551 Fax Number: (801) 863-7469 Email Address: johnsonbe@uvsc.edu Website: www.WolverineGreen.com

Roster No.

No.	Name	Pos.	Ht.	Yr.	Hometown
3	Jabir Jinna Jr.	6-0	G	Jr.	West Covina, Calif.
5	Kevin Woods II	6-1	G	Fr.	Chicago, Ill.
10	Ryan Toolson	6-4	G	Jr.	Gilbert, Ariz.
11	Josh Olsen	6-1	G	Jr.	Sandy, Utah
12	Richard Troyer	6-5	F	Sr.	Belize City, Belize
20	Jordan Swarbrick	6-6	G	So.	El Dorado, Calif.
22	Matt Komenda	6-5	F	Fr.	Mesa, Ariz.
23	Joe Walker	6-8	С	Sr.	Long Beach, Calif.
30	Brian Anderson	6-8	F	Fr.	Lamar, Colo.
32	Jordan Brady	6-6	F	Sr.	Vernal, Utah
35	Paul Rinehart	6-7	С	So.	Whitehall, Penn.
42	Rory Fannon	6-9	С	Fr.	N. Shore City, New Zealand
50	Brett Ravenberg	6-8	С	Jr.	Katy, Texas

WISCONSIN

Dec. 8 @ 5 p.m. Kohl Center - Madison, WI



Bo Ryan

Location: Madison, Wis. Founded: 1848 Enrollment: 41,466 Nickname: Badgers Colors: Cardinal and White Chancellor: John Wiley Athletic Director: Barry Alvarez Conference: Big Ten Home Court (Capacity): Kohl Center (14,142) Press Row Phone: (608) 265-4333

Coaching Staff

Head Coach: Bo Ryan Career Record: 525-158 (22 years) Team Record: 142-55 (6 years) Assistant Coaches: Greg Gard, Gary Close, Howard Moore Basketball Office Phone: (608) 262-4597

Basketball Information 2006-07 Record: 30-6 Conference Record (Place): 13-3 (2) Starters Returning/Lost: 2/3 Series Record: Wisconsin leads 62-51 Last Meeting: December 9, 2006 (Wisconsin, 70-66)

Media Relations Information

Men's Basketball Contact: Brian Lucas Office Phone: (608) 262-5052 Home Phone: (608) 834-8183 Fax Number: (608) 262-8184 Email Address: bml@athletics.wisc.edu Website: www.uwbadgers.com

Ros	ster				
No.	Name	Pos.	Ht.	Yr.	Hometown
1	Marcus Landry	F	6-7	Jr.	Milwaukee, Wis.
3	Trevon Hughes	G	6-2	So.	Queens, N.Y.
12	Jason Bohannon	G	6-2	So.	Marion, Iowa
14	Tanner Bronson	G	5-11	Sr.	Glendale, Wis.
15	Brett Valentyn	G	6-4	So.	Verona, Wis.
21	Morris Cain	G/F	6-5	Jr.	Glendale, Wis.
22	Michael Flowers	G	6-2	Sr.	Madison, Wis.
24	Tim Jarmusz	G	6-6	Fr.	Oshkosh, Wis.
30	Jon Leuer	F	6-10	Fr.	Orono, Minn.
32	Brian Butch	F/C	6-11	Sr.	Appleton, Wis.
34	Greg Stiemsma	С	6-11	Sr.	Randolph, Wis.
43	Kevin Gillikson	F	6-7	Jr.	Stillwater, Minn.
44	J.P. Gavinski	С	6-11	So.	Wisconsin Dells, Wis.
45	Joe Krabbenhoft	G/F	6-7	Jr.	Sioux Falls, S.D.
52	Keaton Nankivil	F	6-8	Fr.	Madison, Wis.





Brian Butch



Nov. 30 @ 7:30 p.m.

UWM



Paige Paulsen

Location: Milwaukee, Wis. Founded: 1885 Enrollment: 28,000 Nickname: Panthers Colors: Black and Gold President: Dr. Carlos Santiago Athletic Director:Bud Haidet Conference: Horizon Home Court (Capacity): US Cellular Arena (10,783) Press Row Phone: (414) 908-5805

Coaching Staff

Head Coach: Rob Jeter Career Record: 31-31 (two years) Team Record: 31-31 (two years) Assistant Coaches: Brian Bidlingmyer, Chad Boudreau, Duffy Conroy Basketball Office Phone: (414) 229-4490 (DBO)

Basketball Information 2006-07 Record: 9-22

Conference Record (Place): 6-10 (T7) Starters Returning/Lost: 4/1 Series Record: Marquette leads 34-0 Last Meeting: December 8, 1998 (MU, 77-56)

Media Relations Information

Men's Basketball Contact: Kevin O'Connor Office Phone: (414) 229-5674 Fax Number: (414) 229-5749 Email Address: kjoc@uwm.edu Website: www.uwmpanthers.com

Roster


No.	Name	Pos.	Ht.	Yr.	Hometown
0	Avery Smith	G	6-3	Sr.	Milwaukee, Wis.
1	Charlie Swiggett	G	6-1	So.	Chester, Pa.
2	Deonte Roberts	G	6-3	Fr.	St. Paul, Minn.
5	Ricky Franklin	G	6-1	Jr.	Milwaukee, Wis.
10	Zach Holt	G	5-6	So.	Pulaski, Tenn.
12	Allan Hanson	G	6-0	Sr.	Wauwatosa, Wis.
15	Deion James	G	6-2	Sr.	Milwaukee, Wis.
20	Roman Gentry	G	6-4	So.	Sioux City, Iowa
21	Kevin Johnson	F	6-7	Fr.	Chicago, Ill.
22	Kaylan Anderson	G	6-5	So.	Toronto, Canada
23	Anthony Hill	F	6-7	Fr.	Milwaukee, Wis.
24	Marcus Skinner	F	6-6	Sr.	Flint, Mich.
25	Paige Paulsen	F	6-7	Sr.	Custer, S.D.
32	Brad Carroll	G	6-6	Fr.	Crandler, Ariz.
33	Tim Flowers	F	6-5	Fr.	Chicago, Ill.
44	Joe Allen	F	6-6	Sr.	Milwaukee, Wis.
52	Jason Averkamp	F	66	So.	New Berlin, Wis.
55	Torre Johnson	F	6-6	Sr.	Milwaukee, Wis.



WEST VIRGINIA

Jan. 6 @ 1 p.m. WVU Coliseum - Morgantown, WV





Bob Huggins

Darris Nichols

Location: Morgantown, W.Va. Founded: 1867 Enrollment: 27,715 Nickname: Mountaineers Colors: Old Gold and Blue President: Mike Garrison Athletic Director: Ed Pastilong Conference: BIG EAST Home Court (Capacity): WVU Coliseum (14,000) Press Row Phone: (304) 293-2821

Coaching Staff

Head Coach: Bob Huggins Career Record: 590-211 (25 years) Team Record: First year Assistant Coaches: Billy Hahn, Erik Martin, Larry Harrison Basketball Office Phone: (304) 293-2193

Basketball Information

2006-07 Record: 27-9 Conference Record (Place): 9-7 (T7) Starters Returning/Lost: 3/2 Series Record: Marquette leads 3-2 Last Meeting: January 13, 2007 (Marquette 81-63)

Media Relations Information

Men's Basketball Contact: Bryan Messerly Office Phone: (304) 293-2821 Home Phone: (304) 599-5708 Fax Number: (304) 293-4105 Email Address: bryan.messerly@mail.wvu.edu Website: www.msnsportsnet.com

Roster No. Na

2

Name	Pos.	Ht.	Yr.	Hometown
Da'Sean Butler	F	6-7	So.	Bloomfield, N.J.
Cam Thoroughman	G	6-7	So.	Portsmouth, Ohio
Joe Mazzulla	G	6-2	So.	Warwick, R.I.
Jonnie West	G	6-3	So.	Memphis, Tenn.
Joe Alexander	F	6-8	Jr.	Mt. Airy, Md.
Darris Nichols	G	6-3	Sr.	Radford, Va.
Josh Sowards	F	6-7	Jr.	Scott Depot, W. Va.
Alex Ruoff	F	6-6	Jr.	Spring Hill, Fla.
Cameron Payne	G	6-6	Fr.	Charleston, W. Va.
Ted Talkington	G	6-2	Jr.	New Martinsville, W. Va.
Jacob Green	F	6-9	So.	Clinton, Md.
Wellington Smith	F	6-7	So.	Summit, N.J.
Jamie Smalligan	С	7-0	Sr.	E. Grand Rapids, Mich.
Will Thomas	G	6-5	Fr.	East Cleveland, Ohio
John Flowers	F	6-7	Fr.	Leonardtown, Md.
	Da'Sean Butler Cam Thoroughman Joe Mazzulla Jonnie West Joe Alexander Darris Nichols Josh Sowards Alex Ruoff Cameron Payne Ted Talkington Jacob Green Wellington Smith Jamie Smalligan Will Thomas	Da'Sean ButlerFCam ThoroughmanGJoe MazzullaGJonie WestGJoe AlexanderFDarris NicholsGJosh SowardsFAlex RuoffFCameron PayneGTed TalkingtonGJacob GreenFVellington SmithFJamie SmalliganCWill ThomasG	Da'Sean Butler F 6-7 Cam Thoroughman G 6-7 Joe Mazzulla G 6-2 Jonnie West G 6-3 Joe Alexander F 6-8 Darris Nichols G 6-3 Josh Sowards F 6-7 Alex Ruoff F 6-6 Cameron Payne G 6-6 Jacob Green F 6-2 Jacob Green F 6-7 Vellington Smith F 6-7 Varill Thomas G 6-5	Da/Sean Butler F 6.7 So. Cam Thoroughman G 6.47 So. Joe Mazzulla G 6.2 So. Jonine West G 6.3 Sr. Joe Alexander F 6.8 Jr. Darris Nichols G 6.3 Sr. Josh Sowards F 6.7 Jr. Alex Ruoff F 6.6 Jr. Cameron Payne G 6.6 Fr. Jacob Green F 6.9 So. Wellington Smith F 6.7 So. Will Thomas G 6.5 Fr.

VILLANOVA

Feb. 25 @ 6 p.m. Wachovia Center - Philadelphia, PA



Jay Wright



Dante Cunningham

Location: Villanova, Pa. Founded: 1842 Enrollment: 6,240 Nickname: Wildcats Colors: Blue and White President: Rev. Peter M. Donahue O.S.A Interim Athletic Director: Vince Nicastro Conference: BIG EAST Home Court (Capacity): Wachovia Center (20,056) Press Row Phone: (610) 519-7290

Coaching Staff

Head Coach: Jay Wright Career Record: 248-155 (14 seasons) Team Record: 126-70 (six seasons) Assistant Coaches: Brett Gunning, Patrick Chambers Basketball Office Phone: (610) 519-4287

Basketball Information

2006-07 Record: 22-11 Conference Record (Place): 9-7 (T7) Starters Returning/Lost: 2/3 Series Record: Villanova leads 6-4 Last Meeting: February 19, 2007 (Marquette 80-67)

Media Relations Information

Men's Basketball Contact: Mike Sheridan Office Phone: (610) 519-4145 Cell Phone: (610) 924-9042 Fax Number: (610) 519-7323 Email Address: michael.sheridan@villanova.edu Website: www.villanova.com

Roster

No.	Name	Pos.	Ht.	Yr.	Hometown
0	Antonio Pena	F	6-6	So.	Brooklyn, N.Y.
1	Scottie Reynolds	G	6-2	So.	Herndon, Va.
3	Malcolm Grant	G	6-0	Fr.	Brooklyn, N.J.
4	Jason Colenda	G	6-0	Fr.	Fairfax, Va.
5	Casiem Drummond	С	6-10	So.	West Orange, W. Va.
10	Corey Fisher	G	6-1	Fr.	Bronx, N.Y.
15	Reggie Redding	G	6-5	So.	Philadelphia, Pa.
20	Shane Clark	F	6-7	Jr.	Philadelphia, Pa.
21	Andrew Ott	F	6-10	So.	Abington, Pa.
22	Dwayne Anderson	G/F	6-6	Jr.	Washington, D.C.
24	Corey Stokes	G	6-5	Fr.	Elizabeth, N.J.
32	Casiem Drummond	F/C	6-10	So.	West Orange, N.J.
33	Dante Cunningham	F	6-8	Jr.	Silver Spring, Md.
42	Frank Tchuisi	F	6-8	Jr.	Douala, Cameroon



2007 EA SPORTS Maui Invitational

Hosted by Chaminade University Honolulu, Hawaii - November 19-21

Participating Teams: Marquette, Chaminade, LSU, Oklahoma State, Duke, Princeton, Illinois, Arizona State.

ARIZONA STATE


Nov. 21 @ TBA Lahaina Civic Center - Honolulu, Hawaii



Herb Sendek

94 Location Enrollment Nickname Colors Athletic Director President Conference Head Coach Career Record Team Record Assistant Coaches 2006-07 Record **Conference Record** Starters Returning/Lost

Series Record Last Meeting Men's Basketball Contact Office Phone Fax Number **Email Address** Website



Jeff Pendergraph

Tempe, Ariz. 63,278 Sun Devils Maroon and Gold Lisa Love Dr. Michael Crow Pac-10 Herb Sendek 262-180 (14 yrs.) 8-22 (one year) Mark Phelps, Dedrique Taylor, Scott Pera 8-22 2-16 (10) 4/1 Marquette leads 2-0 Jan. 4, 1983 (MU, 71-65) Doug Tammaro (480) 965-5799 (480) 965-5408 tammaro@asu.edu www.thesundevils.com

CHAMINADE

Nov. 19 @ 1:30 p.m. Lahaina Civic Center - Honolulu, Hawaii



Matt Maher

Location Enrollment Nickname Colors Athletic Director President Conference Head Coach Career Record Team Record Assistant Coaches 2006-07 Record Conference Record Starters Returning/Lost Series Record Last Meeting Men's Basketball Contact Office Phone Fax Number **Email Address**

Website

Silverswords Royal Blue & White Kaia Hedlund Dr. Sue Wesselkamper Pacific West Matt Mahar 35-20 (2 yrs.) 35-20 (2 yrs.) Maurice Maggiolino Adam Riese 16-11 8-7 (3) 3/2 First meeting First meeting Maurice Maggiolino (808) 739-8579 (808) 735-3733 mmaggiol@chaminade.edu www.goswords.com

Honolulu, Hawaii

1,100

DUKE

Nov. 21 @ TBA Lahaina Civic Center - Honolulu, Hawaii



Mike Krzyzewski

Location Durham, N.C. Enrollment 6,197 Nickname Blue Devils Colors Royal Blue and White Athletic Director Joe Alleva President Dr. Richard H. Brodhead Conference Atlantic Coast Head Coach Mike Krzyzewski Career Record 775-261 (32 Yrs) 702-202 (27 Yrs) Team Record Assistant Coaches Johnny Dawkins, Steve Wojociechowski, and Chris Collins 2006-07 Record 22-11 Conference Record 8-8 (T6) Starters Returning/Lost Series Record Duke leads 4-2 Last Meeting Nov. 21, 2007 (MU, 73-62) Men's Basketball Contact Matt Plizga Office Phone (919) 668-1712 Fax Number (919)684-2489 Email Address plizga@duke.edu Website www.goduke.com

DeMarcus Nelson

4/1





2007 EA SPORTS Maui Invitational

Hosted by Chaminade University Honolulu, Hawaii - November 19-21

Participating Teams: Marquette, Chaminade, LSU, Oklahoma State, Duke, Princeton, Illinois, Arizona State.

ILLINOIS Nov. 21 @ TBA

Lahaina Civic Center - Honolulu, Hawaii



Bruce Weber

Location Enrollment Nickname Colors Athletic Director President Conference Head Coach Career Record Team Record Assistant Coaches

2006-07 Record Conference Record Starters Returning/Lost Series Record Last Meeting Men's Basketball Contact Office Phone Fax Number Email Address Website



Shaun Pruitt

Urbana-Champaign, III. 41,398 Fingting Illini Blue and Orange Ron Guenther **B.Joseph White** Big Ten Bruce Weber 215-82 (9 yrs.) 112-28 (4 yrs.) Wayne McClain Jay Price, Tracy Webster 23-12 9-7 (T4) 3/2 Illinois leads 9-5 Dec. 7, 1993 (MU, 74-65) Derrick Burson (217) 333-1391 (217) 333-5540 burson@uiuc.edu www.fightingillini.com

LSU

Nov. 20 @ 12:30/6 p.m. Lahaina Civic Center - Honolulu, Hawaii



John Brady

Location Enrollment Nickname Colors Athletic Director President Conference Head Coach Career Record Team Record Assistant Coaches 2006-07 Record Conference Record Starters Returning/Lost Series Record Last Meeting Men's Basketball Contact Office Phone Fax Number Email Address Website



Tasmin Mitchell

Baton Rouge, La. 31,582 Tigers Purple and Gold Stanley Bertman William Jenkins SEC John Brady 273-203 (16 yrs.) 184-126 (10 yrs.) Butch Pierre, Chad Dollar, John Treloar 17-15 5-11 (6-West) 2/3 Marquette leads 1-0 March 19, 1970 (MU, 101-79) C. Kent Lowe (225) 578-1864 (225) 578-1861 clowe@lsu.edu www.LSUsports.net

OKLAHOMA STATE

Nov. 20 @ 12:30/6 p.m. Lahaina Civic Center - Honolulu, Hawaii



Sean Sutton

Location

Enrollment Nickname Colors Athletic Director President Conference Head Coach Career Record Team Record Assistant Coaches 2006-07 Record Conference Record Starters Returning/Lost Series Record Last Meeting Men's Basketball Contact Office Phone Fax Number Email Address Website



95

Byron Eaton

Stillwater, Okla. 32,721 Cowboys Orange and Black Mike Holder Dr. Marlene Strathe Big 12 Sean Sutton 22-13 (1 yr.) Same James Dickey, Kyle Keller 22-13 6-10(T7) 3/2 Oklahoma State leads 4-0 Nov. 19, 1998 (OSU, 57-54) Mike Noteware (405) 744-7756 (405) 744-7754 mike.noteware@okstate.edu www.okstate.com





2007 EA SPORTS Maui Invitational

Hosted by Chaminade University Honolulu, Hawaii - November 19-21

Participating Teams: Marquette, Chaminade, LSU, Oklahoma State, Duke, Princeton, Illinois, Arizona State.

PRINCETON

Nov. 21 @ TBA Lahaina Civic Center - Honolulu, Hawaii

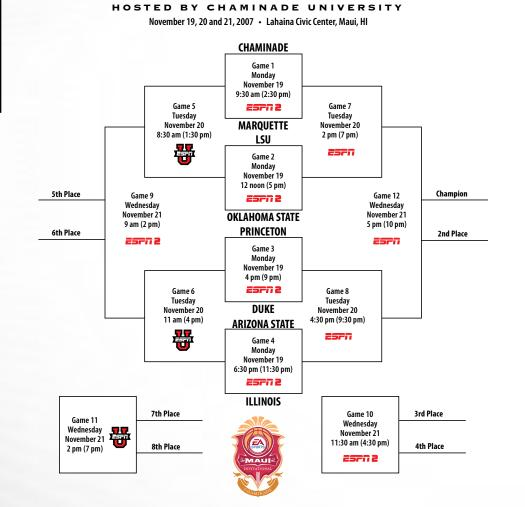


Sydney Johnson

96	Location	Princeton, N.J.
30	Enrollment	4,600
	Nickname	Tigers
	Colors	Orange and Black
	Athletic Director	Gary D. Waters
	President	Shriley Tilghman
	Conference	Ivy League
	Head Coach	Sydney Johnson
	Career Record	First Year
	Team Record	First Year
	Assistant Coaches	Tony Newsom, Brian Earl
	2006-07 Record	11-17
	Conference Record	2-12 (8)
	Starters Returning/Lost	3/2
	Series Record	Princeton leads 1-0
	Last Meeting	Dec. 7 1996 (Princeton 66-62)
	Men's Basketball Contact	David Rosenfeld
	Office Phone	(609) 258-5655
	Fax Number	(609) 258-3545
	Email Address	daverose@princeton.edu
	Website	•
	WEDSILE	www.GoPrincetonTigers.com



Kyle Koncz



24th Annual

ZA SPORTS[™]

MAUI INVITATIONAL

All games Hawaiian time (Eastern time in parentheses). Game times subject to change. Home team in bottom half of bracket. Chaminade is always the home team.

KemperSports



2007-08 BIG EAST COMPOSITE SCHEDULE

		Coaches vs. Cancer 1st Round	
Wed	Nov 7	Morgan State vs. Connecticut	7:00
		Coaches vs. Cancer 2nd Round	
Thu	Nov 8	Buffalo/Ohio Valley vs. Connecticut	9:00
			_
Fri	Nov 9	Stony Brook at Villanova	7:00
		Hispanic College Fund Classic	7 00
		Houston Baptist vs. Pittsburgh	7:00
		Blue Ribbon Classic	7.20
		Rutgers vs. Tennessee Tech	7:30
		DePaul at Creighton Peggy Cronin Classic	8:00
		Belmont vs. Cincinnati	TBD
		Glenn Wilkes Classic Game #1	TDD
		Cleveland St vs. USF	TBD
		Cleveland St vs. USF	עסו
Sat	Nov 10	William & Mary at Georgetown	Noon
out		Hispanic College Fund Classic	
		No Carolina A&T vs. Pittsburgh	4:00
		IUPUI at Marquette	8:30
		Peggy Cronin Classic	
		Western Carolina vs. Cincinnati	TBD
Sun	Nov 11	Blue Ribbon Classic	
		Rutgers vs. North Dakota St	1:00
		Hispanic College Fund Classic	
		St. Louis vs. Pittsburgh	6:00
		Monmouth at Seton Hall	TBD
		Peggy Cronin Classic	
		Bowling Green vs. Cincinnati	8:00
Man	Nov. 19		
MOII	NOV 12	NIT Season Tip-Off #1	7.00
		Siena vs. Syracuse	7:00 7:30
		Long Island Univ. at Notre Dame	8:00
		Utah Valley State at Marquette Blue Ribbon Classic	0.00
		No Carolina Central vs. Rutgers	TBD
		NO Calolina Central VS. Rulyers	IDD
Tue	Nov 13	USF at Buffalo	TBD
		NIT Season Tip-off #2	
		FDU/St. Joe's vs. Syracuse	TBD
Wed	Nov 14	St. Francis (NY) at St. John's	7:30
ть	Nov. 15	ECDNU Duerte Dice Tin Off	
mu	1101 13	ESPNU Puerto Rico Tip-Off	2:30
		Providence vs. Temple Michigan at Georgetown	2:30 7:30
		• •	
		Hispanic College Fund Classic Game Miss Valley St vs. Pittsburgh	e #4 7:30
		Coaches vs. Cancer Semi-finals	1.30
		Connecticut vs. TBD	TBD
			100

	_			_
Fri	Nov 16	Fordham at Syracuse	7:00	Tł
		Paradise Jam Game #1		
		Notre Dame vs. Monmouth	8:30	
		Coastal Carolina at Cincinnati	TBD	Fr
		Coaches vs. Cancer Finals		
		Connecticut vs. TBD	TBD	
		Puerto Rico Tip-Off		
TBD		Providence vs. Arkansas/Col. of Charle	eston	
		Glenn Wilkes Classic Game #2		
		USF vs. Rhode Island	TBD	
		Legends Tournament		
		West Virginia vs. Arkansas-Monticello	TBD	
Sat	Nov 17	Northwestern at DePaul	2:00	
		Las Vegas Invitational		Sa
		Louisville vs. Hartford Noon of	r 4:30	
		Blue Ribbon Classic		
		Rutgers vs. Florida	TBD	
		Glenn Wilkes Classic Game #3		
		USF vs. Florida Atlantic	TBD	
Sun	Nov 10	Bucknell at Villanova	5:00	
JUIT	INOV 10	Glenn Wilkes Classic Game #4	J.00	
			0.15	
		USF vs. Florida State	8:15	
		Las Vegas Invitational	E.00	
		Louisville vs. Jackson State 1:30 of	5:00	~
		Paradise Jam Game #2	TDD	Si
		Notre Dame vs. Baylor/Wichita St.	TBD	
		Puerto Rico Tip-Off		
		Providence vs. TBD	TBD	
		Philly Classic Game #1		
		Robert Morris vs. Seton Hall	TBD	Μ
		Legends Tournament		
		West Virginia vs. Prairie View A&M	TBD	
Mon	Nov 19	Maui Invitational		
		Marquette vs. Chaminade	2:30	Τι
		Paradise Jam Game #3		
		Notre Dame vs. TBD	TBD	
ue	Nov 20	Gardner Webb at Connecticut	7:00	W
		Dartmouth at Rutgers	7:30	
		Sacred Heart at St. John's Maui Invitational	7:30	
		Marquette vs. Oklahoma St/LSU	TBD	
		Philly Classic Game #2		
		Loyola (MD) vs. Seton Hall	TBD	Fr
Wed	Nov 21	Georgetown at Ball State	7:00	Sa
		Louisville at UNLV	9:00	
		Maui Invitational		
		Marguette vs. TBD	TBD	
		NII Season Ilp-off		
		NIT Season Tip-off Syracuse vs. TBD	TBD	

-				
Thu	Nov 22	Old Spice Classic		
		Villanova vs. Central Florida	7:00	
Fri	Nov 23	Buffalo at Pittsburgh	7:30	
	1107 23	-	7.30	
		Las Vegas Invitational	0.00	
		Louisville vs. BYU	9:00	
		Philly Classic Game #3		
		Seton Hall vs. Navy	TBD	
		Syracuse vs. TBD	TBD	
		NIT Season Tip-off		
		Old Spice Classic		
		Villanova vs. GMU/Kansas St	TBD	
			100	
		Legends Tournament	TDD	
		West Virginia vs. Tennessee	TBD	
Sat	Nov 24	No Carolina A&T at DePaul	2:00	
		Youngstown State at Notre Dame	4:00	
		Harvard at Providence	7:30	
		Fairfield at Cincinnati	TBD	
		East Carolina at USF	TBD	
		Las Vegas Invitational	TUU	
		e e	10.20	
		Louisville vs. N. Carolina/ODU 7:30 or	10:30	
		Philly Classic Game #4		
		Seton Hall vs. Penn/UVA	TBD	
		Legends Tournament		97
		West Virginia vs. Texas/NMSU	TBD	
Sun	Nov 25	Fairleigh Dickinson at St. John's	TBD	
		Rutgers at St. Peter's	TBD	
		Old Spice Classic	100	
		Villanova vs. TBD	трр	
			TBD	
Mon	Nov 26	Florida A&M at Connecticut	7:00	
		Colgate at Notre Dame	7:30	
		South Carolina Upstate at Cincinnati	TBD	
		USF at Florida International	TBD	
Tue	Nov 27	Boston University at Pittsburgh	7:30	
		Maine at Providence	7:30	
		MdEastern Shore at West Virginia	TBD	
		INUEastern Shore at west virginia	IDU	
			7.00	
wed	Nov 28	Massachusetts at Syracuse	7:00	
		Long Island Univ. at St. John's	7:30	
		Texas A&M-Corpus Christi at DePaul	8:30	
		Georgetown at Old Dominion	TBD	
		Seton Hall at Princeton	TBD	
Fri	Nov 30	Wisconsin-Milwaukee at Marquette	8:30	
	1101 00	insomsit minualice at marquette	0.00	
Cat	Dec 1	Eairfield at Coorgotown	1.00	
Sat	Dec I	Fairfield at Georgetown	1:00	
		Miami Ohio at Louisville	2:00	
		Hall of Fame Classic		
		Connecticut vs. Gonzaga	3:30	
		Toledo at Pittsburgh	4:00	
		Hall of Fame Classic		

Providence vs. Boston College

6:00



Wooden Tradition Louisville vs. Purdue

East Tennessee State at Syracuse

3:30

7:00

		Radford at Georgetown	7:30
		Niagara at St. John's	7:30
		Illinois-Chicago at DePaul	8:30
		MdBaltimore County at West Virginia	TBD
Sun	Dec 16	Quinnipiac at Connecticut	2:00
		North Carolina at Rutgers	8:00
Mon	Dec 17	IndPur. Fort Wayne at Marquette	TBC
T	D 10	Online to the second	7.00
lue	Dec 18	Colgate at Syracuse	7:00
		Marshall at Louisville	7:00
Wed	Dec 19	Memphis at Cincinnati	7:00
		USF at Wake Forest	7:00
		Sacred Heart at Providence Rainbow Classic Game #1	7:30
		St. John's vs. Ohio University	10:00
		West Virginia at Radford	TBE
Thu	Dec 20	San Juan Shootout	
		DePaul vs. Mississippi	4:30
		Aeropostale All-America Classic	
		Pittsburgh vs. Duke	7:00
Fri	Dec 21	San Juan Shootout	
		DePaul vs. Clemson	2:00
		Rider at Rutgers	7:30
		Coppin State at Marquette Rainbow Classic Game #2	8:30
		St. John's vs. LA-Lafayette/Hawaii	TBD
Sat	Dec 22	Georgetown at Memphis	Noor
		Maine at Connecticut	1:00
		New Mexico State at Louisville San Juan Shootout	2:00
		DePaul vs. La Salle	2:00
		San Francisco at Notre Dame	4:00
		Cornell at Syracuse	7:00
		Columbia at Villanova	7:00
		Florida State at Providence	7:30
		James Madison at Seton Hall	TBE
		St. Francis (NY) at USF	TBL
		Rainbow Classic Game #3	٦UL
		St. John's vs. TBD	твс
		West Virginia at Canisius	TBE
Sun	Dec 23	Cincinnati at NC State	7:30
		Morehead State at Louisville	7:00
			7.00
Thu	Dec 27	NC State at Seton Hall	7:30
Fri	Dec 28	MSG Holiday Festival	
		Marist vs. St. John's	8:30
		Connecticut at Central Florida	TBE
Sat	Dec 29	American at Georgetown	1:00

		Iona at Louisville	3:00
		DePaul at Detroit	4:00
		Oklahoma at West Virginia	6:00
		Brown at Notre Dame	7:00
		La Salle at Villanova	7:00
		Pittsburgh at Dayton	8:00
		Miami (OH) at Cincinnati	TBD
		Manhattan at Rutgers	TBD
		Winston-Salem State at USF	TBD
		Aeropostale Holiday Festival	
		Hofstra/Virginia Tech vs. St. John's	TBD
Sun	Dec 30	Northeastern at Syracuse	1:00
Mon	Dec 31	North Florida at Notre Dame	1:00
		Fordham at Georgetown	2:00
		St. Peter's at Providence	2:00
		Delaware State at Seton Hall	TBD
			100
Tue	Jan 1	Cincinnati at Louisville	2:30
Wed	Jan 2	Lafayette at Pittsburgh	7:00
		Rutgers at USF	7:00
		St. John's at Syracuse	7:00
Thu	Jan 3	Providence at Marquette 8:00 or	8:30
		West Virginia at Notre Dame	7:00
		Villanova at DePaul	9:00
		Connecticut at Seton Hall	7:30
Sat	Jan 5	USF at Syracuse	Noon
out	oun o	Louisville at Kentucky	4:00
		Connecticut at Notre Dame	9:00
		Providence at DePaul	TBD
		Georgetown at Rutgers	TBD
		Cincinnati at St. John's	TBD
		Morgan State at Seton Hall	TBD
Sun	Jan 6	Pittsburgh at Villanova	TBD
		Marquette at West Virginia	TBD
		1 5	
Tue	Jan 8	St. John's at Connecticut	TBD
		Georgetown at DePaul	
7:00	or 9:00	5	
		Seton Hall at Marquette	TBD
Wed	Jan 9	Pittsburgh at USF	7:30
		Syracuse at Cincinnati	TBD
		Rutgers at Providence	TBD
Thu	Jan 10	West Virginia at Louisville	7:00
Sat	Jan 12		Noon
		J	Noon
		Connecticut at Georgetown	2:00
		Villanova at Cincinnati	TBD
		USF at Providence	7:30
		DePaul at St. John's	TBD



7:00

Noon Noon 2:00 4:00 8:00 TBD

Noon 2:00

7:00

TBD TBD

9:00 TBD TBD

7:00

Noon Noon 2:00

7:30

TBD

1:00 4:00 TBD

7:00

8:00

7:00 7:00 or 7:30 TBD

7:00

TBD

Noon 2:00 or Noon

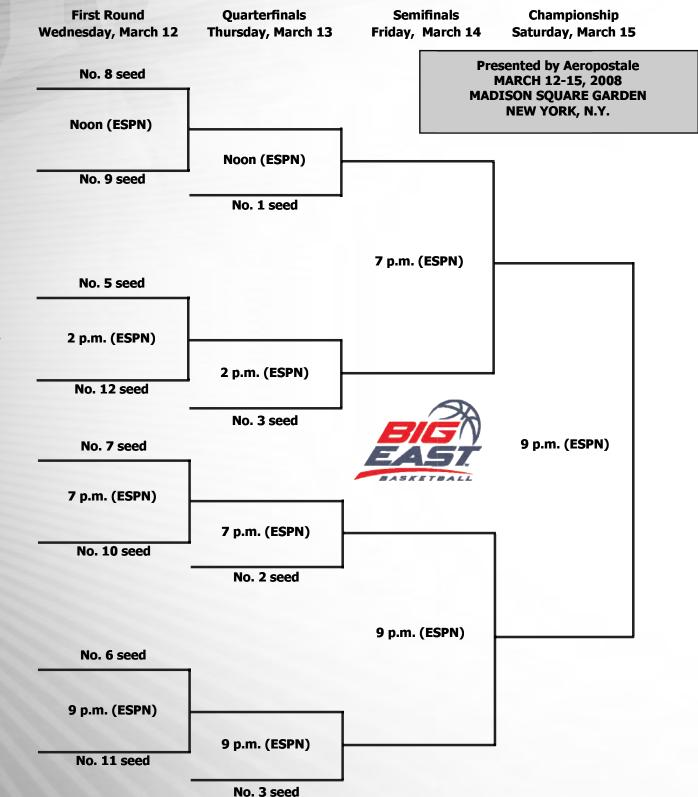
2:00 2:00 or 4:00 TBD TBD

> Noon 2:00

99

Sun Jan 13	B Louisville at Rutgers	Noon	Sat	Feb 2	Seton Hall at Georgetown	Noon	Thu Fe	b 21	Pittsburgh at Notre Dame	
	Syracuse at West Virginia	4:30			Syracuse at Villanova	Noon				
					Pittsburgh at Connecticut	1:00	Sat Fe	b 23	Cincinnati at Georgetown	
Mon Jan 14	Georgetown at Pittsburgh	7:00			Marquette at Cincinnati	TBD			Connecticut at Villanova	
					Rutgers at Louisville	TBD			Rutgers at Marquette	
Tue Jan 15	6 Cincinnati at Notre Dame	TBD			DePaul at Notre Dame	TBD			St. John's at Duke	
					West Virginia at Providence	TBD			DePaul at Seton Hall	
Wed Jan 16	Rutgers at Syracuse	TBD			St. John's at USF	TBD			Providence at West Virginia	
	DePaul at Villanova	TBD								
			Mon	Feb 4	Louisville at Marquette	7:00	Sun Fe	b 24	Louisville at Pittsburgh	
Thu Jan 17	Marquette at Louisville	7:00			Villanova at Saint Joseph's	TBD			Syracuse at Notre Dame	
	Providence at Connecticut	TBD							,	
	USF at Seton Hall	TBD	Tue	Feb 5	USF at Georgetown	TBD	Mon Fe	b 25	Marquette at Villanova	
	St. John's at West Virginia	TBD			DePaul at Providence	TBD				
							Tue Fe	b 26	Connecticut at Rutgers	
Sat Jan 19	Notre Dame at Georgetown	Noon	Wed	Feb 6	Connecticut at Syracuse	7:00			Seton Hall at USF	
out out t	Villanova at Syracuse	Noon			St. John's at Rutgers	TBD				
	Rutgers at DePaul	2:00			Notre Dame at Seton Hall	TBD	Wed Fe	h 27	West Virginia at DePaul	
	Pittsburgh at Cincinnati	2:00 or 4:00				TUU	weure	021	St. John's at Georgetown	
	Louisville at Seton Hall	2.00 01 4.00 TBD	Thu	Feb 7	West Virginia at Pittsburgh	7:00			Cincinnati at Pittsburgh	
		IDD	Inu	I ED /	west virginia at Fittsburgh	7.00			Cincininati at Fittsburgh	
Sun Ion 20	Marguette at Connecticut	TBD	Sat	Feb 9	Marguette at Notre Dame	Noon	Thu Ec	h 20	Notre Dame at Louisville	
Sull Jall 20	Marquette at Connecticut		Sal	Len a	1		THU FE	:D 20	Notie Dame at Louisville	
	West Virginia at USF	2:00			Providence at St. John's	Noon	Cat. M	1	Meet Virginia at Composition	
Man Jan 01	Company of Company	7.00			USF at DePaul	2:00	Sat Ma	ar i	West Virginia at Connecticut	
Mon Jan 21	, ,	7:00			Georgia Tech at Connecticut	4:00			Pittsburgh at Syracuse	
	DePaul vs. Florida Gulf Coast	t TBD			Georgetown at Louisville	9:00			Georgetown at Marquette	
					Cincinnati at Rutgers	TBD			USF at Rutgers	
Wed Jan 23	B Connecticut at Cincinnati	TBD			Seton Hall at Villanova	TBD			Seton Hall at St. John's	
	Villanova at Rutgers	TBD								
	Pittsburgh at St. John's	TBD	Mon	Feb 11	Villanova at Georgetown	7:00	Sun Ma	ar 2	Notre Dame at DePaul	
	Louisville at USF	TBD							Villanova at Louisville	
	West Virginia vs. Marshall	TBD	Tue	Feb 12	Louisville at DePaul	TBD			Providence at Cincinnati	
					Providence at Pittsburgh	TBD				
Thu Jan 24	Seton Hall at Providence	7:00			Marquette at Seton Hall	7:00	Mon Ma	ar 3	Pittsburgh at West Virginia	
Sat Jan 26	Notre Dame at Villanova	Noon	Wed	Feb 13	Notre Dame at Connecticut	7:00	Tue Ma	ar 4	Florida Gulf Coast at Marque	ette
	Connecticut at Indiana	1:00			St. John's at Cincinnati	7:00				
	Georgetown at West Virginia	7:00			Syracuse at USF	TBD	Wed Ma	ar 5	Syracuse at Seton Hall	
	St. John's at Louisville	3:00 or 4:00							St. John's at Notre Dame	7:
	DePaul at Marquette	TBD	Thu	Feb 14	Rutgers at West Virginia	7:00			USF at Villanova	
	Rutgers at Pittsburgh	TBD								
			Fri	Feb 15	Pittsburgh at Marquette	9:00	Thu Ma	ar 6	Connecticut at Providence	
Sun Jan 27	Cincinnati at Seton Hall	Noon or 2:00							DePaul at Cincinnati	
	Providence at Syracuse	Noon or 2:00	Sat	Feb 16	Connecticut at USF	Noon				
					Georgetown at Syracuse	Noon	Sat Ma	ar 8	Louisville at Georgetown	
Mon Jan 28	B Louisville at Connecticut	7:00			Louisville at Providence	2:00			West Virginia at St. John's	2:0
					Villanova at St. John's	8:00			Marquette at Syracuse	
Tue Jan 29	USF at Marguette	8:00 or 8:30							Cincinnati at Connecticut	2:
			Sun	Feb 17	Notre Dame at Rutgers	2:00			Villanova at Providence	
Wed Jan 30) Villanova at Pittsburgh	7:00			Seton Hall at West Virginia	TBD			Notre Dame at USF	
	Cincinnati at West Virginia	7:00								
	Syracuse at DePaul	TBD	Mon	Feb 18	Georgetown at Providence	4:00	Sun Ma	ar 9	DePaul at Pittsburgh	
	Seton Hall at Rutgers	TBD			Syracuse at Louisville	7:00	oun m		Rutgers at Seton Hall	
	Georgetown at St. John's	TBD			- j. 10000 at 2000 mo	7.00				
	congotomi ut ot. John s	100	Tue	Feh 10	DePaul at Connecticut	TBD	-			
Thu lan 21	Providence at Notre Dame	7:00	luc	10017		TUU				
ina Jan Ji		7.00	Mod	Feb 20	Marquette at St. John's	7:00				
			weu	1 CD 20	USF at Cincinnati	TBD				
					West Virginia at Villanova	TBD				
			1		west virgina at viialluva	TDD				

2008 BIG EAST CHAMPIONSHIP PRESENTED BY AEROPOSTALE



WE ARE MARQUETTE

MARQUETTE UNIVERSITY

MISSION STATEMENT

Marquette University is a Catholic, Jesuit university dedicated to serving God by serving our students and contributing to the advancement of knowledge. Our mission, therefore, is the search for truth, the discovery and sharing of knowledge, the fostering of personal and professional excellence, the promotion of a life of faith, and the development of leadership expressed in service to others. All this we pursue for the greater glory of God and the common benefit of the human community.

EXCELLENCE

Our students, whether traditional or non-traditional, undergraduate, graduate or professional, come to Marquette University to share our commitment to the pursuit of excellence in all things as a lifelong endeavor. They come to join a community whose members -- faculty, staff, students, trustees, alumni and friends alike -- believe that education must encompass the whole person: spiritual and moral as well as intellectual,

the heart as well as the mind. And they come seeking the educational, professional and cultural advantages of a university located in the heart of the city. We, in turn, take seriously our responsibility to foster and support excellence in teaching and research, to keep a Marquette education accessible to a diverse population of students, and to offer personal attention and care to each member of the Marguette community.



FAITH

As a Catholic university, we are committed to the unfettered pursuit of truth under the mutually illuminating powers of human intelligence and Christian faith. Our Catholic identity is expressed in our choices of curricula, our sponsorship of programs and activities devoted to the cultivation of our religious character, our ecumenical outlook, and our support of Catholic beliefs and values. Precisely because Catholicism at its best seeks to be inclusive, we are open to all who share our mission and seek the truth about God and the world, and we are firmly committed to academic freedom as the necessary precondition for that search. We welcome and benefit enormously from the diversity of seekers within our ranks, even as we freely choose and celebrate our own Catholic identity.

LEADERSHIP

As a Jesuit university, Marquette embodies the intellectual and religious traditions of the Society of Jesus. Through an academically-rigorous, values-centered curriculum, our stu-

dents receive a firm grounding in the liberal arts, preparation for work in a world of increasing complexity and diversity, and formation for life as ethical and informed leaders in their religious, cultural, professional and civic communities. They work with and learn from faculty who are true teacher- scholars, whose research not only advances the sum of human knowledge, but also informs their teaching, and whose commitment to students is fundamental to their intellectual and professional lives.

SERVICE

Through both our academic and co-curricular programs, Marquette strives to develop men and women who will dedicate their lives to the service of others, actively entering into the struggle for a more just society. We expect all members of the Marquette community, whatever their faith tradition, to give concrete expression to their beliefs by giving of themselves in service to those in need.





MARQUETTE PRESIDENT ROBERT A. WILD, S.J.

Robert A. Wild, S.J., is the 22nd president of Marquette University. He began his duties as chief executive on June 17, 1996.

Father Wild is building on Marquette's core strengths: an academically rigorous, values-centered curriculum; solid, practical preparation for work



in a world of increasing complexity and diversity; formation for life of students as ethical and informed leaders in their religious, cultural, professional and civic communities; and graduating women and men

who will dedicate their lives to the service of others.

Under his leadership, the university in 2000 embraced a statement of shared vision for the future:

"Our vision is to provide a Catholic, Jesuit education that is genuinely transformational so that our students graduate not simply better educated but better people, and to do so with such excellence that when asked to name the three or four best Catholic universities in America, people will include Marquette as a matter of course."

Marquette has established clear, measurable goals and specific strategies to achieve this long-term vision. Under Father Wild's leadership, the university has improved academic quality, increased and stabilized enrollment and enhanced partnerships with the City of Milwaukee and community groups. In 2005 Marguette completed the most successful comprehensive campaign in the history of the university raising a total of \$357 million. Marguette is committed to updating academic facilities for

students in the 21st century: a new School of Dentistry opened in 2002, the John P. Raynor, S.J., Library was dedicated in 2003, and the Al McGuire Center, a practice facility for student-athletes, opened in 2004. Father Wild and his Marquette colleagues remain committed to providing students with a Catholic, Jesuit education in an atmosphere of care and faith.

Immediately prior to assuming the Marquette presidency, from 1992 to 1996 Father Wild served as president of the Weston Jesuit School of Theology in Cambridge, Mass., a graduate school which trains clergy and laity for leadership roles in the Catholic Church. From 1985 to 1991 he served as provincial superior of the Chicago Province of the Society of Jesus, directing the activities of Jesuits in northern Illinois, Indiana, Kentucky and southwestern Ohio. A biblical scholar and author of two books and

numerous scholarly articles, Father Wild taught theology at Marquette from 1975 to 1984. He has been a member of the university's Board of Trustees since 1990.

Father Wild is a native of Chicago. He holds a doctoral degree in New Testament and Christian origins from Harvard University, a master's degree in classical languages, a bachelor's degree in Latin from Loyola



University Chicago, and a licentiate in theology from the Jesuit School of Theology in Chicago. He has held visiting professorships at Loyola University Chicago and the Pontifical Biblical Institute in Rome. Father Wild began his teaching career at St. Xavier High School in Cincinnati, where he taught Latin, Greek and speech and debate from 1964 to 1967. He entered the Society of Jesus in 1957 and was ordained to the priesthood in 1970.

Father Wild is chair of the Wisconsin Association of Independent Colleges and Universities and a member of the boards of Saint Joseph's University, the Association of Jesuit Colleges and Universities, the Big East Conference, the Council for Opportunity in Education, the Greater Milwaukee Committee, and the Metropolitan Milwaukee Association of Commerce.

MARQUETTE LEADERSHIP

MADELINE WAKE, PH.D. PROVOST

Madeline Musante Wake, Ph.D., is the provost of Marquette University. Reporting to the president, the provost is responsible for academic affairs and institutional planning.

The provost provides intellectual vision and strong leadership for the 10 academic deans and the dean of libraries.

Prior to her appointment as provost in 2002, she was dean of Marquette's College of Nursing for nine years and directed the nursing continuing education program for 14 years. She has been a nursing faculty member since 1977. She has held positions of clinical nurse specialist and hospital nurse administrator.

Wake has consulted on nursing care systems design, continuing education and strategic planning. She has spoken nationally and internationally on nursing and nursing education. She chaired conference committees for national conferences on critical care and the 1986 International Conference on Intensive Care Nursing held in The Hague. She has served as president of the American Diabetes Association — Wisconsin Affiliate, treasurer of the American Association of Colleges of Nursing, and chairperson of the Trinity Hospital Board of Directors. She is currently board chairperson of Aurora Visiting Nurse Association and a member of the board of directors for St. Francis Seminary, the Blood Center of Wisconsin, and the

GREG KLIEBHAN

SENIOR VICE PRESIDENT

Greg Kliebhan is the senior vice president of Marquette University. Reporting to the president, Kliebhan is responsible for top university support functions, which include these divisions: Administration, Finance, General Counsel, Intercollegiate Athletics, Marketing and Communication, Public Affairs, Student Affairs and University Advancement.

Kliebhan has strong Marquette legacy roots and a deep family allegiance. His father, wife Linda, daughters Kelly and Katy, brother, sister and brother-in-law are all alumni.

Kliebhan, himself, is a product of a Marquette education, having earned his undergraduate degree in 1973 from the College of Liberal Arts (now Arts and Sciences). He went on to earn his M.B.A. at the University of Illinois. He was very pleased to return to Marquette in 1976 to join the university's administrative team as a management analyst.

Kliebhan has assumed increasing responsibility for university administration, finance and planning, and has held more than a dozen positions, including key strategic positions such as budget director, director of budget and institutional research, vice president for planning, vice president for administration, interim vice president for university advancement, corporate secretary, and senior vice president and corporate treasurer.

Passion for Marquette and putting students first have characterized Kliebhan's career at Marquette. His personal philosCenter for International Health.

Wake has conducted research and has published articles on nursing care delivery systems in U.S. hospitals and on nursing classification. From 1992 to 1999 she was a member of the eight-person core team which developed the International Classification for Nursing Practice. She



and three other nurse leaders founded the Wisconsin Nursing Redesign Consortium, a collaborative effort of health care and educational institutions.

Wake was inducted as a Fellow of the American Academy of Nursing in 1994. She has received the Outstanding Alumnus Award of Marquette's graduate nursing program, Wisconsin Nursing Association Excellence in Nursing Education Award, Professional Dimensions Sacagawea Award, and the Sigma Theta Tau Distinguished Lecturers Award.

Wake received her diploma from St. Francis Hospital School of Nursing in Hartford, Conn.; her B.S.N. and M.S.N. degrees from Marquette University; and a Ph.D. with a major in urban education and a minor in nursing from the University of Wisconsin — Milwaukee.

ophy reads in part:

"Together, we need to convince all of our staff that their work for students is noble, enriching, and absolutely vital to Marquette University's success – whatever position they might hold and however far from daily contact with students it might be. Marquette University and the



work it does with all of its publics is a vocation, not a job..."technical" competence is simply not enough by itself – competence coupled with sincere involvement in this institution is what we should expect and insist on."

Kliebhan and his wife Linda, who graduated from Marquette in 1974 as a physical therapist, bring a similar passion to volunteer activities. As a couple, they served as president of Kelly and Katy's high school parents association at Divine Savior/Holy Angels (DSHA). Greg also was active in the family's parish school, Sts. Cecilia and James School, including serving as coach of the girls' basketball team for eight years. He also coached grade school and high school AAU basketball teams.

In addition to his role as MU's corporate treasurer, Kliebhan has served on the boards of a number of community organizations, including the Bridging the Gap Learning Center and DSHA High School.



MARQUETTE LEADERSHIP



Arthur Scheuber Vice President for Administration



John Lamb Vice President for Finance



Cynthia Bauer Vice President and General Council



Patricia Geraghty Vice President for Marketing and Communications



Rana Altenburg Vice President for Public Affairs

Michael McKinney

Dean, Helen Way Klingler

College of

Arts and Sciences

Jack Brooks



Rev. Andrew Thon, S.J. Vice President for Student Affairs



David Shrock Dean, College of Business Administration



Lea Acord Dean, College of Nursing



Julie Tolan Vice President for University Advancement

John Pauly

Dean,

J. William & Mary Diedrich

College of Communication



Executive Director for University Mission and Identity

William K. Lobb

Dean, School of

Dentistry



Margaret Bloom Vice Provost for Undergraduate Programs and Teaching



Vice Provost for Research, Dean of the Graduate School



Joseph Kearney

Dean.

Law School



Engineering



Dean. Libraries



Robert Deahl Dean, College of Professional Studies

William Henk Dean, School of

Education

Dean, College of



Janice Simmons-Welburn

Majors

Chemistry

Classical Languages

Advertising Broadcast & Electronic

Communication

Communication Studies

Journalism

Public Relations Theatre Arts

Helen Way Klingler College of Arts and Sciences

The Helen Way Klingler College of Arts and Sciences is the largest of six undergraduate colleges at Marquette and the heart and soul of the university. Our comprehensive curriculum forms the foundation of the university's Core of Common Studies that is required of all Marquette students and that offers a wide variety of unique learning opportunities grounded in Jesuit values and tradition. From social and cultural internships, service learning projects, study abroad programs, and cutting-edge

laboratory research to pre-professional services, a rigorous Honors Program, and the rare opportunity to study in Washington, D.C., we offer numerous opportunities for students to grow intellectually, spiritually and emotionally.



Marguette Hall

J. William and Mary Diedrich College of Communication

Students in the College of Communication pursue academic programs centered on a liberal arts core with majors leading to careers in Majors

the many areas of communication and the performing arts. Arts and sciences courses comprise more than half of the curriculum, providing students with an appreciation of the interrelation of human knowledge. As a foundation for the professions and for continued life-long growth and learning, this

broad-based curriculum leads students to develop intellectually as mature, educated and responsible citizens of the world

The college places great value on the integration of theory and practice and on developing the habits of ethical and responsible performance. Opportunities exist throughout the four years of under-

graduate study for such integration and development, in the classroom and beyond the campus.

School of Education

Computer Science Criminology & Law Studies Economics English French German History International Affairs Mathematics Philosophy Physics Physiological Sciences Political Science Psychology Social Welfare and Justice Sociology Spanish Language & Literature Spanish for the Professions Theology

Anthropology Biochemistry & Molecular Biology Biological Sciences

Classical Studies Computational Mathematics

College of Business Administration

The College of Business Administration capitalizes on its location — in the heart of the nation's 17th largest city — by building collaborations with local corporations and building up outstanding internship opportunities for students. Learn from faculty experts who bring real-world experience into their lectures.

Students also have plenty of opportunities to

enrich your classroom learning with on-the-iob experience. Your education will stress business skills alongside the liberal arts so you reach an appreciation for the diverse global forces that shape the marketplace. With its long-standing tradition of ethics-based education, the College of Business Administration prepares business leaders who understand that their responsibility goes beyond the bottom line.

Majors Accounting Business Administration usiness Economics Finance Human Resources Management Information Technology International Business Marketing Operations & Supply Chain Management



Straz Hall

School of Dentistry

Every step students take in our four-year program will be guided by faculty and practicing professionals who uphold Marquette's vision: to train highly skilled oral health care practitioners to bring top quality dental care to urban and rural communities across the country - and around the world. Our beautiful

120,000-square-foot dental school and clinic - Wisconsin's only resources and instructional technology available, supporting a dramatically different, one-of-a kind curriculum developed by our faculty to better prepare students for dental practice and patient

Degrees Offered Doctor of Dental Surgery Master of Science DDS/MS and DDS/PhD Pre-Dental Scholars Program Extended Pre-Dental Program Gerontology Certificate Program Continuing Education

School of Dentistry

The School of Education has an edge. Our location in the heart of Wisconsin's Majors largest city and the state's biggest public school system gives students a unique Elementary/Middle Education Middle/Secondary Education perspective and appreciation for the diverse ways students - young and adult learn. This reflects our Jesuit philosophy of care for the whole person and our commitment to form teachers who will help shape people's lives.



Schroeder Complex

offers the most advanced clinical care

Johnston Hall



You will earn a degree in an academic area of interest in the College of Arts and Sciences or the College of Communication and certification to teach in Wisconsin. Our collaboration with Milwaukee's public and private schools means you'll have plenty of opportunities to practice what you're learning through field experiences in schools around the city.



107

ACADEMIC PROGRAMS

College of Engineering

From skyscraper to pacemaker, the creativity of engineers results in the devices and structures that enhance our lives. The College of Engineering offers outstanding programs in five disciplines. And because you will begin being an engineer on your first day of classes, you can also participate in one of the nation's top co-op programs, alternating full-time engineering work with full-time classes, after your sophomore year.

The curriculum prepares you for a successful career in a highly regarded field. The best testimonial to the success of our program is the fact that 98 percent of our alumni are working full time within six months of graduation (many with their co-op partners).

Majors

Biomedical Engineering Civil and Environmental Engineering Computer Engineering Electrical Engineering Mechanical Engineering

College of Nursing

Nursing is a health profession whose central pur-Majors pose is to care for individuals, families and commu-Nursing nities. Nurses focus on psycho-social-spiritual-physical states during illness and health.

Promotion of health and maintenance of wellness are goals of nursing. The outcome of nursing practice is enhanced quality of life for clients and families. At Marguette the dynamic nature of nursing's impact on people's lives is emphasized.

The College of Nursing is housed in Emory T. Clark Hall. on the west side of the Marquette campus. The 46,000 square-foot building includes office, classroom and laboratory space, including a Learning Resources Center containing computers, practice models and simulation equipment to support the instructional and research activities of the College of Nursing



Olin Engineering Center

College of Health Sciences

Human anatomy, pharmacology, physiology — the College of Health Sciences offers a curriculum that few undergraduate schools can match. You even have an opportunity to take courses from faculty experts who also teach at the

Medical College of Wisconsin. Students choose disciplines rang-

ing from biomedical sciences to clinical laboratory science, exercise science to speech pathology and audiology. You will also have access to master's and doctoral programs in physician assistant studies and physical therapy, respectively. And the College of Health Sciences' location, near a regional medical center, hospitals, clinics, labs, a top-rated veterans' hospital and a burn center, means you have access to extraordinary clinical and research opportunities just minutes from class.

Athletic Training Biomedical Sciences Clinical Laboratory Science Exercise Science Speech Pathology & Audiology



Schroeder Complex

Law School

For more than a century, Marquette University Law School has been committed to educating men and women to serve the public interest by becoming highly skilled, ethical, and moral attorneys. Traditionally, the curriculum emphasized the practical aspects of legal training. In recent years that emphasis has expanded to include particular excellence in the areas of intellectual property, alternative dispute resolution, sports law, business and commercial law, inter-

national law, criminal law and procedure, children and the law, and litigation-related courses. The National Sports Law Institute, the premiere sports law program in the United States, is part of the Law School. Our 5500 alumni/ae serve in a broad range of legal, public, and corporate positions throughout the U.S.

The Catholic and Jesuit nature of the institution translates into a specific concern for the well-being of each individual, whether he or she is a law student. a legal client, or the victim of a crime. Persons of all religious backgrounds attend the Law School, serve on our fac-



Sensenbrenner Hall

ulty, and are valued in our law school community. The Law School is committed to academic freedom, the broadest possible scope of inquiry, and the examination of any subject.

College of Professional Studies

The College of Professional Studies is designed to serve the busy lifestyles of working adults. This premier college for adult learners offers convenient weekend and weeknight classes with a curriculum focused on the changing needs of a changing society. Classes are held at two locations: Milwaukee and Waukesha.

For individuals pursuing or advancing their careers or aspiring to leadership roles in business, social and professional organizations, this college offers its graduates the credentials needed for career advancement. Adult learners will find the College of Professional Studies an excellent way to ease into today's business world. Becoming a Marquette University student offers you the advantage of a quality education that can be put to immediate use. In keeping with Marquette's Jesuit mission, the college educates the whole person in a value-centered and professionally oriented applications-based curriculum.

Majors Organization and Leadership Criminology and Law Studies Professional Communication Psychology

Emory T. Clark Hall



Raynor Library



DISTINGUISHED ALUMNI

The Marquette University Alumni Association (MUAA) develops alumni programming that encompasses the spiritual, educational, social and service components of the university's mission; brings alumni together based on affinity and interest; and supports Marquette's enrollment, retention, fund-raising, marketing and diversity efforts. MUAA signature events include Alumni Reunion Weekend, Alumni Awards Weekend, National Service Day and National Marquette Day.

The MUAA is an umbrella organization composed of more than 30 geographic clubs, eight college-based alumni associations, and four interest-based associations, all governed by a 27-member board of directors. Since 1891, the MUAA has served Marquette and the more than 100,000 Marquette alumni residing in the United States and 80 foreign countries.

Notable Marquette Alumni

Kathleen M. Quinn Abernathy, College of Speech 1982 Former Commissioner, Federal Communications Commission

Joy T. Bennett Kinnon, College of Journalism 1979 Senior Editor, Ebony

Richard A. Burke, College of Business Administration 1956 Co-founder and Chairman, Trek Corp.

Richard Burton, Graduate School 1991 Commissioner, Australian National Basketball League (NBL)

Colleen Carroll Campbell, Helen Way Klingler College of Arts and Sciences 1996 Fellow, Ethics and Public Policy Center, Washington, D.C. Author, The New Faithful: Why Young Adults are Embracing Christian Orthodoxy

Gail Gleason Collins, College of Journalism 1967 Editorial page editor, The New York Times

Steven J. Douglass, College of Business Administration 1971 Chairman of the Board and Chief Executive Officer, Payless Shoesource

Margaret A. Drain, Helen Way Klingler College of Arts and Sciences 1967 Vice President of National Programming, WGBH Boston

Dr. Leona Patt Franciosi, Graduate School 1996 President, World Federation for Mental Health Kathleen Hall Jamieson, College of Speech 1967 Professor of Communication and Director, Annenberg Public Policy Center University of Pennsylvania

Jeffrey Joerres, College of Business Administration 1983 Chairman, President and Chief Executive Officer, Manpower

Felicia Mabuza-Suttle, College of Journalism 1977, Graduate School 1978 Former host, The Felicia Show, South Africa television (12 years)

Rep. Gwendolynne S. Moore, Helen Way Klingler College of Arts and Sciences 1978 U.S. Congresswoman

Glenn "Doc" Rivers, Helen Way Klingler College of Arts and Sciences 1985 Head Coach, Boston Celtics

Steve Rushin, College of Journalism 1988 Columnist, Sports Illustrated

John J. Stollenwerk, College of Speech 1961, Graduate School 1966 Chairman and Chief Executive Officer Allen-Edmonds Shoe Corp.

Marianne Szymanski, Helen Way Klingler College of Arts and Sciences 1989 Founder and President, Toy Tips Inc. Publisher of Toy Tips.com and Kid Tips Magazine

Dwyane Wade, student in the College of Communication Guard, Miami Heat, NBA



Bob Harlan Chairman of the Board & CEO Green Bay Pakcers



Marguette Alumni in Athletic Administration

Ulice Payne Chairman of the Board Bradley Center



John Steinmiller Vice President, Business Operations Milwaukee Bucks



DIRECTOR OF ATHLETICS/HEAD COACHES



Steve Cottingham Associate Senior Vice President and Interim Athletic Director

A member of the Marquette University family for more than a decade, Interim Athletic Director Steve Cottingham has played an intricate role in the development of the Intercollegiate Athletics program at the University.

As Interim Athletic Director, Cottingham oversees Marquette's 14 intercollegiate sports and coaching staffs. He also supervises the management of the Intercollegiate Athletics team that handles the administrative functions of the department; including fiscal operations, media relations, facilities, fundraising, ticket sales and marketing.

During his tenure with the Golden Eagles, he has negotiated contracts of the MU coaching staff and helped complete the current deal with the Bradley Center (home of Marquette men's basketball). Cottingham's efforts in the University's move to the BIG EAST Conference were vital and helped elevate the program's profile on a national level. He is a member of the Athletic Board and serves on its equity committee.

The mission of the Department of Intercollegiate Athletics is to strive for excellence in academics, athletics, leadership and service to others in the Jesuit tradition. Marquette student-athletes, teams and coaches across the broad spectrum of the program continue to achieve academic, athletic, personal and professional prominence at the conference, regional and national levels.

"We are very proud of the way our coaches and student-athletes represent Marquette," Cottingham said. "Marquette hopes its students and alumni will 'Be the Difference' in their communities and the world. Our student-athletes do that every day as students, competitors and leaders for others."

Cottingham has a dual role with Marquette, also serving as Associate Senior Vice President. In that role, Cottingham serves as part of the university's administrative leadership team and is a member of the University Leadership Council. He has served in the Senior Vice President's office since 2003, after working the previous eight years as associate general counsel.

Cottingham joined the university's Office of the General Counsel in July 1995. Previously he was in private practice, specializing in corporate transactions, including the



buying and selling of businesses, and securities law.

He earned his undergraduate degree at UW-Madison in 1983 and received his law degree from George Washington University in 1987.

A resident of Mequon, Cottingham and his wife, Lisa, have one daughter (Taira, 9).



Louis Bennett Men's Soccer



Mike Nelson Cross Country

Marquette Head Coaches



Jody Bronson

Women's Tennis

Steve Rodecap

Men's Tennis

Tom Crean Men's Basketball



Markus Roeders Women's Soccer



Tim Grogan Men's Golf



Bert Rogers Track & Field







Pati Rolf Volleyball

ATHLETICS ADMINISTRATION



Michael Broeker Deputy Athletic Director

Mike Broeker is in his fifth year at MU and his first as Deputy Athletic Director, after serving as an associate athletic director each of the last two seasons.

In his capacity, Broeker oversees several areas, including marketing, media relations, licensing and merchandising (Spirit Shop), Nelligan Sports Marketing and ticket operations. He is also the sport administrator for men's and women's basketball and men's soccer.

Broeker joined the Marquette Athletics staff in November 2003 as Assistant Athletic Director for Media Relations, after nearly four years as a member of the basketball communications group at the NBA.

While at the NBA, he worked to generate awareness and publicity for the league, its executive staff, events and initiatives and served as the primary contact for local and national electronic media outlets.

Prior to working with the NBA, Broeker spent two years working in the communications group for the Women's Tennis Association (WTA). He served as a primary on-site media contact for events including Wimbledon, the Australian Open, the U.S. Open, and the French Open.

A graduate of Siena College, Broeker earned a bachelor of arts in English in 1997 and worked as a Marketing/Sports Information Assistant until 1998.

Broeker and his wife, Anne, have one son, Michael born in 2006.



George Koonce Senior Associate Athletic Director

An eight-year starter during the Green Bay Packers' return to dominance in the 1990's, George Koonce joined Marquette as Senior Associate Athletic Director in July.

In his new position, Koonce will be primarily involved in fundraising, community relations and student welfare.

Koonce joins Marquette from the Packers front office where he served as director of player development.

Koonce concluded his NFL career with 720 career tackles (447 solo), nine sacks, one forced fumble, five fumble recoveries and five interceptions - two of which he returned for touchdowns - in 128 NFL games (118 starts).

Inducted into the National Junior College Hall of Fame in 2000, Koonce also was enshrined in the hall of fame at East Carolina University (2002), Chowan College (2003) and West Craven, N.C., High School (2005).

Possessor of a bachelor's degree in liberal arts, he earned his master's in sports management from East Carolina in the fall of 2006. He is currently pursuing his interdisciplinary Ph.D. in sports administration at Marquette.



Sarah Bobert Associate Athletics Director Internal Operations/SWA

Sarah Bobert is in her eighth year on the Marquette athletics staff and oversees the business operations of the Athletic Department.

In her position supervising internal operations, she is responsible for budget development and management, financial processing and reporting, oversight of facility management, all departmental human resources elements and other internal matters.

Bobert's duties as related to serving as SWA include managing gender equity compliance, student-athlete welfare and working with the Student-Athlete Advisory Council.

Bobert is also the sports administrator for women's soccer, men's and women's cross country and men's and women's track & field.

Prior to joining the staff in October of 2000, Bobert worked at the NCAA. She served the NCAA since 1989 in a number of business related areas including acting as the Business Services Manager, Accounting Manager, and Senior Accountant.

Bobert earned her bachelor's degree in business administration from Wis.-Stout in 1989.

She and her husband, Clark, have two children, Bailee and Cody.



ATHLETICS ADMINISTRATION



Danielle Josetti Associate Athletics Director Compliance

Danielle Josetti is in her sixth year on the Marquette athletics staff and oversees Marquette's student-athletes, athletics staff and boosters to ensure they follow NCAA guidelines.

In her role with the Golden Eagles, she serves as the sport administrator for men's and women's tennis and is also a member of the BIG EAST Tennis Committee.

She serves as an NCAA Peer Reviewer for Athletic Certification and is also a member of the National Association of Collegiate Women Athletic Administrators and National Association of Athletics Compliance Coordinators.

Prior to Marquette, Josetti worked at Creighton University as a Compliance Coordinator and External Operations Assistant. From 1997 until 2001, she served a dual role as assistant softball coach and assistant compliance coordinator.

A member of the Creighton softball team from 1995-1997, Josetti was a 1995 Academic All-Conference Team honorable mention selection. She still ranks among the top 10 in the program's record book in both single-season and career steals.

Josetti earned a bachelor of arts in journalism from Creighton in 1997.

Josetti resides in Cudahy with her husband, Jake. The couple is expecting its first child in January.



Tom Ford Associate Athletics Director Academic Support & Student Programs


Tom Ford is in his 18th year on the Marquette Athletics staff and he oversees the academic support center at the Al McGuire Center (Eagles Nest).

The Academic Support office offers programs designed to meet the academic needs of student-athletes, including an extensive freshmen orientation program, tutoring, writing assistance, organized study sessions, computer lab and the design and implementation of individual study plans.

Prior to coming to Marquette, Ford served as an advisor/mentor at Wis.-Parkside. From 1982-87, he was the assistant director for the Educational Opportunity Program at the New Jersey Institute of Technology.

Ford graduated from Wis.-Parkside with a bachelor's degree in English in 1972 and received his Masters in Education in Guidance and Counseling from Carthage College in 1999.

Ford and his wife, Susan, have two children, Jesse and Casey.



Jack Harbaugh Associate Athletics Director

Jack Harbaugh is in his fifth year on the Marquette athletics staff as Associate Athletics Director.

Harbaugh is responsible for a wide range of athletic-related advancement and community relations activities.

Prior to joining MU, he guided the Western Kentucky football team to a 12-3 record in 2002 and a NCAA I-AA national championship. He spent 14 years (1989-2002) at the helm of the Hilltoppers and led them to a record of 91-68. In 2002, he was named the I-AA Coach of the Year and in 1997 was named I-AA Independent Coach of the Year.

Prior to WKU, Harbaugh was the head coach at Western Michigan for five years. A veteran of 41 years in the coaching ranks, he also held assistant coaching positions with Pittsburgh, Michigan, Iowa, Stanford, Bowling Green State and Morehead State.

As an athlete, Harbaugh played football at BGSU, where he earned three letters as a defensive back and a quarterback. He also earned two letters in baseball. He earned a bachelor's degree in physical education and master's in heath and physical education at BGSU.

He and his wife, Jackie, have three children - John, an assistant with the Philadelphia Eagles; Jim, a former All-Pro in the NFL who is now the head coach at Stanford; and Joani, wife of MU men's basketball coach Tom Crean.

ATHLETICS ADMINISTRATION



Paul McInerny, Ph.D. Chief Athletics Advancement Officer

Paul McInerny serves as Chief Athletic Advancement Officer at Marquette University. McInerny is responsible for major gifts, endowments, fund raising and special projects for intercollegiate athletics. He joined the department in March 2005 from Dominican High School, where he served as president since 1995.

An alumnus of Marquette, McInerny earned two degrees from the University, a bachelor of arts in 1972 and a Ph.D. in education in 1989. He also holds a master's in journalism from Southern Illinois University. Following a successful twoyear journalism career in North Dakota, he returned to Marquette in 1976 as an administrator serving in several capacities before his tenure at Dominican.

As an undergraduate, McInerny was a member of Marquette's soccer team and also earned membership in Phi Gamma Mu, the national social studies academic honor society. He served on the M Club board of directors from 1985 to 2005 including serving as its representative to the Marquette University Alumni Association national board. In 1996, he was awarded the Hy Popuch Award for service to Marquette athletics.

McInerny has also taught at the college level and published in several academic journals. He and his wife Carol, also a Marquette graduate, have two children, Colleen and Kevin who attend Catholic Memorial High School.



Jim Nasiopulos Associate Athletics Director Facilities & Event Management

Jim Nasiopulos is in his 26th year at Marquette and 15th in charge of facilities and events.

Prior to his current position, Nasiopulos served as Director of the Helfaer Recreation Center and Tennis Stadium from 1982 to 1993.

Nasiopulos was the Tournament Manager for the NCAA Basketball Tournament First and Second Rounds at the Bradley Center in 1999 and 2004. He also served as Tournament Manager when Marquette played host to the 2002 NCAA Women's Basketball Mideast Regional at the U.S. Cellular Arena. Nasiopulos was the golf coach at Marquette from 1987-1992.

Nasiopulos received his bachelor's degree in physical education from Illinois-Chicago in 1969, and earned his master's degree in physical education in 1972 from the University of Illinois.

Nasiopulos and his wife, Phyllis, have two children, Kristen, a 1997 Marquette graduate and Michael, a 2000 Marquette graduate.



Craig Pintens Assistant Athletics Director Marketing & Sales

Craig Pintens is in his fourth year as Assistant Athletics Director for Marketing and Sales at Marquette University.

In his position, Pintens oversees the marketing efforts for the department and supervises the ticket office.

Pintens returned to Marquette after serving one year as a marketing assistant during the 2001-2002 season. While at Marquette, Pintens has set attendance and revenue records in both men's and women's basketball while also setting attendance records in volleyball and soccer.

Prior to Marquette, Pintens served as the Marketing Coordinator at Texas-Pan American, handling the marketing efforts for fourteen varsity sports.

The National Association of Collegiate Marketing Administrators (NACMA) has honored Pintens with awards seven times in the areas of advertising, season ticket campaigns, and corporate sponsorship.

Pintens received his Bachelor of Business Administration in Marketing cum laude from the University of Wisconsin at Whitewater and his Juris Doctor degree from the Marquette University School of Law. Pintens resides in Milwaukee and his family includes his wife, Jill and their children Kaitlin and Jackson.



STAFF DIRECTORY



Tina Aiello Accounts Coordinator Spirit Shop



Sarah Claus Special Events Coordinator



Jayd Grossman Coordinator Student-Athlete Performance



Scott Kuykendall Assistant AD Media Relations



Dr. Phillip Naylor Faculty Athletic Representative



Assistant AD Facilities and Events



Steve Cottingham Interim Athletic Director



Mike Guenther Ticket Manager



Mary Larkin Office Manager, Spirit Teams Coach



Jim Nasiopulos Associate AD Facilities and Events



Rudy Thomas Coach



Larry Birkett Assistant Director Spirit Shop



Aaron Doering Assistant Athletic Trainer



Jack Harbaugh Associate AD



Maureen Lewis Student Programs Coordinator



Dr. Larry Pan Chair, Athletic Board



Adrienne Trice Coordinator of Academics



Sarah Bobert Associate AD Internal Operations/SWA



Alex Evans Assistant Strength & Conditioning Coach



Jamie Hays Marketing Coordinator



James McClinton Marketing Assistant



Craig Pintens Assistant AD Marketing & Ticket Sales



Joe True Assistant Director Blue & Gold Fund



Brian Bowsher Marketing Assistant



Tom Ford Associate AD Academic Support



Jeremy Johnson Head Athletic Trainer



Paul McInerny Chief Athletic Advancement Officer



Tim Raasch Art Director



Amy Ufnowski Assistant Director Media Relations



Mike Broeker Deputy Athletic Director



Diane Gilby Administrative Asst. Marquette Gym



Danielle Josetti Associate AD Compliance



Megan Miller Media Relations Assistant



Ellie Rozumalski Assistant Athletic Trainer



Todd Wenslaff Coordinator of Internal Operations



Maggie Casey Special Events Asst./ Photographer



Jim Graebert Director Spirit Shop





Merchandise/Web



Todd Smith







George Koonce Senior Associate AD





Coord. Spirit Shop



Head Strength &









Conditioning Coach



In 2007-08, the BIG EAST will be in its third academic year as a 16-member conference. While many outside the league were curious and sometimes skeptical of the long-term prospects of the largest Division I-A conference, the student-athletes concentrated on their tasks at hand and continued the league's proud tradition of success.

BIG EAST teams earned plenty of recognition at the highest levels in 2006-07. In basketball, the Georgetown men's team and the Rutgers women's team each advanced to their respective Final Fours with Rutgers playing in the national championship game.

The 2006 football season was the BIG EAST's best ever. Louisville, West Virginia and Rutgers all finished in the top 12 in the final national polls. The BIG EAST posted a 5-0 bowl record and won the ESPN Bowl Challenge Cup.

On the diamond, the Louisville baseball team played its way to the College World Series. In softball, DePaul also participated in the College World Series. The Notre Dame women's soccer team advanced to the NCAA title game and the Connecticut field hockey team made it to the Final Four.

The BIG EAST took the men's and women's M.A.C. Hermann Trophy, the top individual award in soccer. The winners were Joseph Lapira and Kerri Hanks, both of Notre Dame.

The goals of the BIG EAST have never changed. The league aims and expects to compete at the highest level and does so with integrity and sportsmanship.

The BIG EAST became the nation's largest Division I-A group in 2005-06 when five new members began competing. The new schools were: University of Cincinnati, DePaul University, University of Louisville, Marquette University and the University of South Florida.

BIG EAST institutions reside in nine of the nation's top 34 largest media markets, including New York, Chicago, Philadelphia, Washington, D.C., Tampa, Pittsburgh, Hartford, Milwaukee and Cincinnati. With its newest members, BIG EAST markets will contain almost one fourth of all television households in the U.S.

Since opening its doors in 1979, the

league has won 25 national championships in six different sports and 124 student-athletes have won individual national titles.

The BIG EAST has always been able to boast that some of its best students are also some of its best athletes. More than 350 student-athletes have earned academic all-America honors. Last year in football, Brian Leonard of Rutgers won the Draddy Award, known as the academic Heisman. In addition, Rhema Fuller of Connecticut and Jay Henry of West Virginia were named national scholar-athlete award winners by the National Football Foundation.



Louisville field hockey standout Jessica Javelet, the 2006 BIG EAST Offensive Player of the Year, was named first team academic all-America. The Louisville team was recognized by the National Field Hockey Coaches Association for the highest team GPA in the nation for a second straight year.

The BIG EAST has continued its basketball success in the 21st century. In 2003-04, Connecticut became the first school in NCAA history to win the men's and women's NCAA titles in the same season. In '02-03, the BIG EAST became the first conference in NCAA history to win the men's and women's titles in the same year when the Syracuse men and the Connecticut women took home the NCAA crowns. In men's basketball, BIG EAST squads have won three of the last nine NCAA championships. BIG EAST women's teams have taken five of the last eight NCAA titles.

Proactive movement has been a signature strategy for the conference that was born in 1979. The BIG EAST continually turns challenges into opportunities to become stronger.

In the spring of 2001, the BIG EAST added women's lacrosse and rowing to its growing list of sports. The first women's golf championship was held in the spring of 2003.

The BIG EAST became a reality on May 31, 1979, following a meeting of

athletic directors from Providence College, St. John's, Georgetown and Syracuse Universities. Seton Hall, Connecticut and Boston College completed the original seven school alliance.

While the membership has both increased and changed, the focus of the BIG EAST has not wavered. The conference reflects a tradition of broad based programs, led by administrators and coaches who place a constant emphasis on academic integrity. Its student athletes own significantly high graduation rates and their record of scholastic achievement notably show a balance between intercollegiate athletics and academics.

Any successful organization needs outstanding leadership. Michael Tranghese, the league's first full-time employee, and for 11 years the associate to Dave Gavitt, became Commissioner in 1990. In his first year, he administered the formation of The BIG EAST Football Conference.

The league has long been considered a leader in innovative concepts in promotion and publicity, particularly regarding television. Those efforts have resulted in unparalleled visibility for BIG EAST student athletes. The conference has enjoyed long-standing relationships with CBS, ESPN, Inc. and ABC.

While BIG EAST basketball games are regular sellouts at campus and major public arenas, including the annual men's BIG EAST Championship in Madison Square Garden, attendance figures also are significant in soccer, women's basketball and baseball games.

More than 550 BIG EAST student-athletes have earned all America recognition and dozens have won individual NCAA national championships. The BIG EAST has been well represented in U.S. or foreign national and Olympic teams. Several athletes earned gold medals in each of the last five summer Olympiads.

The BIG EAST has its headquarters in Providence where the conference administers to more than 5,500 athletes in 23 sports.



BIG EAST CONFERENCE - MICHAEL TRANGHESE

When The BIG EAST Conference announced that it had expanded to 16 members late in 2004, many observers in



college athletics were on record saying the new consortium would have to face some daunting challenges in order to make it work. The 2007-08 academic year will be the third with 16 members.

Not surprisingly, Mike Tranghese has guided the BIG EAST through these issues. As a result, the league is stronger than ever.

Tranghese was the BIG EAST's first full time employee and opened the league's doors in 1979, though the doors belonged to a Providence public relations firm. The BIG EAST had only two rooms, an office and a small conference room. Today, Tranghese presides over the nation's largest Division I-A conference. He continues to lead the 16-member BIG EAST on its path of success with his effective leadership and an unwavering commitment to integrity.

The BIG EAST has always been a prominent player in the world of intercollegiate athletics, in large part because of Tranghese's efforts. He believes his job is to create the best possible climates for BIG EAST student-athletes to succeed academically and athletically.

Most recently, the league has secured extremely lucrative television contracts with ESPN, Inc. and CBS that will give BIG EAST schools more exposure than at any point in its history in all sports.

In 2006-07, on the basketball court, the league placed a men's team, Georgetown and a women's team, Rutgers in the Final Four. Football success has never been greater. In 2006, three of the eight BIG EAST squads finished in the top 12 of the national polls.

During his tenure as Commissioner, which began in 1990, Tranghese frequently has been faced with critical membership issues. The league has always emerged in a stronger position. In 2003-04, the BIG EAST addressed a changing national landscape and Tranghese coordinated the entrance of five institutions for '05-06: the University of Cincinnati, DePaul University, University of Louisville, Marquette University and the University of South Florida.

The number of sponsored sports, now at 23, has risen steadily under Tranghese. He was the leader behind the formation of BIG EAST football, which began in 1991. Tranghese, who is acknowledged as an industry leader in television negotiation and production, has been a central figure in every television negotiation in the league's history.

Tranghese's negotiating expertise has resulted in a long-term partnership with Madison Square Garden, host of the BIG EAST Men's Basketball Championship since 1983. The league and the Garden will be partners at least through 2011.

Tranghese has ensured the league's position as a leader in television exposure. The BIG EAST has been a long-time partner with CBS Sports and ESPN and has enjoyed multi-year agreements with both entities in basketball and football. The league's current television contract also includes appearances on ABC.

Tranghese moved into the Commissioner's chair on June 21, 1990 and has been an active leader nationally since his appointment. During the 2002 and '03 football seasons, he was the lead administrator of the Bowl Championship Series, the group of major conferences and bowls that produces a national championship game and the best possible bowl matchups.

In 2000-01, he concluded a five-year term on the NCAA Men's Basketball Committee by serving as chair. Tranghese also has served as chair of the NCAA Men's Basketball Subcommittee on Television. He was on the NCAA's negotiating team that secured a record \$6 billion contract from CBS for broadcast rights to the men=s basketball championship.

Shortly after being named Commissioner, Tranghese laid the groundwork and put together The BIG EAST Football Conference. In response to significant conference realignment nationally, he directed an expansion and created a unique eight-team football group. Despite its newborn status, the BIG EAST was a charter member of the major conference alliance now known as the Bowl Championship Series.

After establishing BIG EAST football, Tranghese guided the league through a critical time that many observers felt could have resulted in a permanent split among its members. In March, 1994, the conference added football members Rutgers University and West Virginia University as its 11th and 12th full-time members and maintained its overall structure.

Just four months later, the University of Notre Dame, clearly the nation's premier men's basketball independent, joined the BIG EAST. Rutgers, West Virginia and Notre Dame began BIG EAST competition in 1995-96.

The league's athletic directors unanimously appointed Tranghese in 1990 after his 11 years of service, the last nine as associate commissioner. As Commissioner, he has led the BIG EAST while maintaining the principles which have marked the conference's explosive rise to prominence -- promoting and cultivating intercollegiate athletic programs in an environment of integrity while pursuing excellence at the highest possible level.

Tranghese's career in college athletics began at American International College in his hometown of Springfield, Mass.

He was the sports information director at Providence College where he generated publicity for the nationally successful Friar teams of the 1970s under Dave Gavitt. As the media attention on Eastern college basketball and the growth of sports events on television increased, Gavitt and Tranghese were prepared to take advantage. Gavitt BIG EAST's became the first Commissioner in 1979 and served until 1990 when Tranghese assumed the helm.

Under Tranghese, the BIG EAST championship slate has expanded from seven men's championships in 1979 to 23 men's and women's championships today.

Tranghese is a 1965 graduate of St. Michael's College in Winooski, Vt. He is married to Susan Huntemann.

Blue&Gold

MARQUETTE

Basketbal

MARQUE

Volleyball

Gol

EASO

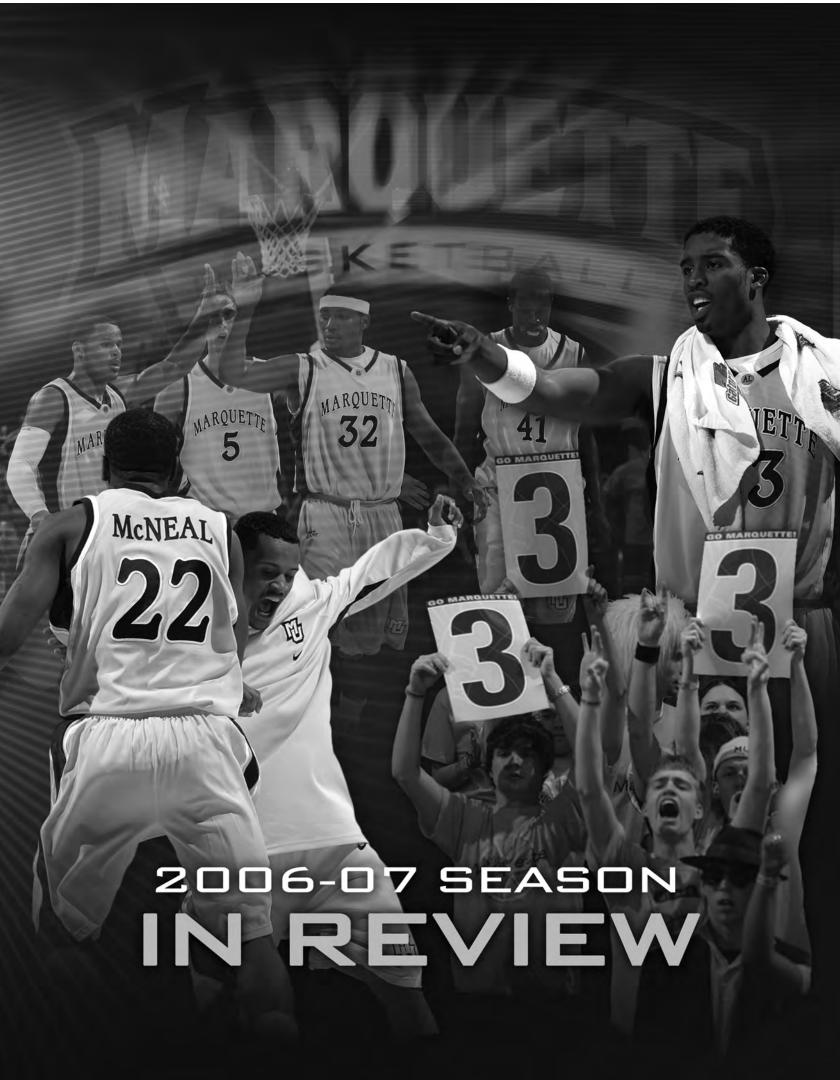
RUUETTE

enni

The Blue & Gold Athletic Scholarship Fund was established in 1994 to help fund scholarships for Marquette University's top student-athletes. With our goal of raising \$3.2 million in scholarship funding this academic year, we need your help. Join our team as Marquette competes in the BIG EAST Conference in 2007-08. Your gifts to the Blue & Gold Fund help bring the best and brightest student-athletes to Marquette.

To make a gift to the Blue & Gold Fund or for more information call (414) 288-3988 gomarquette_com

MARQUETTE ATHLETICS BE PART OF OUR TEAM!



Postseason Play

Marquette's post season appearance in 2007 was the program's 40th all-time, ninth-most in Division I. It was the school's 25th appearance in the NCAA Tournament. MU's all-time record in NCAA Tourney games stands at 32-26 (55.2). Tom Crean led the Golden Eagles to the post season for the sixth consecutive year, and seventh time in his eight years as head coach. MU participated in a national post season tournament in 12 of the last 14 years.

James Named AP All-America Honorable Mention

Sophomore guard Dominic James was named an Associated Press Honorable Mention All-American.

A member of the BIG EAST All-Conference First Team, James led the Golden Eagles last season, averaging 14.9 points per game. He also led the team and ranked fourth in the conference with 167 assists and was second on the MU squad and fourth in the conference with 64 steals.

James scored 20-plus points in seven games this season and recorded seven or more assists in a game six times. Against Pittsburgh, March 3, he recorded a career-high with 10.

James becomes the first to receive All-American status from the AP since Travis Diener was named to the honorable mention list following the 2004-05 season. He is the 11th student-athlete all time for Marquette to be recognized as an AP All-American.

McNeal Earns Praise for Defense

Sophomore guard Jerel McNeal garnered Rivals.com 2006-07 All-Defensive First Team honors.

McNeal, named the BIG EAST Defensive Player of the Year and BIG EAST All-Conference Second Team member, led the Golden Eagles and ranked second in the conference with 76 steals this season, the fifth best single-season total in school history. He ranked 10th in the nation, averaging 2.6 steals per game, and was one of only four players in NCAA Division I to average at least 14.5 points, 4.5 rebounds, 3.5 assists and 2.5 steals per game.

Four times this season he grabbed at least six steals in a game, and against North Dakota State, Dec. 2, he recorded a career high seven.

James, McNeal Named All-BIG EAST

Sophomores Dominic James and Jerel McNeal were named to the BIG EAST All-Conference teams, the league announced. James was a first-team selection and McNeal was voted to the second team. James was Marquette's leading scorer during the regular season at 14.9 points per game and he led the Golden Eagles in assists with 4.9 per game. Both totals were among the league leaders. James was 10th in the BIG EAST in scoring and fourth in the league in assists. He had a career high 10 assists against Pittsburgh in the season finale, improving his league average to 5.4 assists per game. James also ranked fourth in the BIG EAST in steals at 1.94 per game and fifth in assist-to-turnover ratio at 1.97.

McNeal was second on the team in scoring at 14.7 points per game, but was the team leader in scoring in BIG EAST games at 14.9 per game. One of the best defenders in the league, McNeal ranks among the national leaders in steals with 76. He was second in the BIG EAST in steals per game at 2.6.

McNeal Named BIG EAST's Best Defender

Sophomore guard Jerel McNeal was named BIG EAST Defensive Player of the Year, the league office announced. McNeal was also named second-team all BIG EAST.

McNeal led the team with 76 steals on the season, the fifth best single season total in Marquette history. McNeal's per game steal total was the second best in the BIG EAST and he ranked 12th on the national steals list. McNeal was the only player in the BIG EAST to average at least 2.0 steals per game and 4.0 rebounds per game.

McNeal is the first guard to win the award since the 2001-02 season, when John Linehan of Providence claimed the award. He is the fifth guard to win the award. McNeal joins a long list of storied players who have been named BIG EAST Defensive Player of the Year including Patrick Ewing, Alonzo Mourning, Dikembe Mutombo, Allen Iverson and Emeka Okefor.

James Named to USBWA All-District V Team

Sophomore Dominic James was named to the U.S. Basketball Writers Association All-District V Team. James was one of 10 NCAA Division I student-athletes selected from the states of Ohio, Indiana, Illinois, Michigan, Minnesota and Wisconsin. The selections are determined based on voting done by the association's national membership.

James was Marquette's leading scorer at 14.9 points per game and he leads the Golden Eagles in assists with 4.9 per game. Steve Novak received the honor last season. In 2003, Dwyane Wade was named a USBWA First Team All-American.

James, McNeal Honored by NABC

Sophomore guards Dominic James and Jerel McNeal were recognized by the National Association of Basketball Coaches



2006-07 SEASON IN REVIEW

(NABC) as two of the finest men's collegiate basketball studentathletes in the nation. James was named to the NABC Division I All-District First Team and McNeal was honored on the second team.

The duo joins 40 others from Marquette who have previously been named to an NABC All-District Team. James becomes the first student-athlete since Travis Diener in 2003-04, and 21st overall for MU to make the first team. McNeal is the 17th Golden Eagle to make the second team and follows Steve Novak who made it last season. Marquette has also had four third-team members.

Marquette Wins 10 BIG EAST Games

Marquette went 10-6 for the second straight season in BIG EAST play. Marquette is one of three teams that has collected 10 wins each of the last two seasons in league play, joining Georgetown and Pittsburgh.

Pair Moves Up on Three-Point List

Freshman David Cubillan led Marquette in three point shooting this season at 42.5 percent. That total was good enough to move him into fourth on the all-time career list at Marquette.

In his two seasons at Marquette, junior Dan Fitzgerald has made 41.6 percent of his three-point attempts, moving him into fifth place on the Marquette all-time career list.

20 Wins in Second-Straight Year

With the win over Providence, Marquette claimed its secondconsecutive 20 win season and the fourth in the Tom Crean era. By calendar date, it was the quickest Marquette reached 20 wins (Feb. 6 in 2001-02 with its 20th). MU won its 20th by its 23rd game that season. In all, Marquette has won 20 games or more in 29 seasons. The most wins by a Marquette team during the regular season was 26, set in 1970-71.

Amongst The Best in Thievery

Sophomore Jerel McNeal was adept at coming up with steals in 2006-07. Twice, he recorded six steals in a game and he had a season-best seven against North Dakota State. With 76 steals on the season, he is 17th in NCAA Division I in total steals, despite missing five games. He led Marquette to a season total of 295 steals, the 18th best total in the nation.

McNeal finished the regular season with 76 steals, the fifth best single-season steals total in MU history.

In a Class by Himself

Sophomore Jerel McNeal is the consummate all-around player. He was one of three players in country to average at least 14.0 points per game, 4.0 rebounds per game, 3.5 assists per game and 2.6 steals per game. Tony Lee of Robert Morris and Ibrahim Jabber of Pennsylvania are also in this list.

Crean Locks Up 150

Head coach Tom Crean earned his 150th career win with a defeat of Delaware State on December 5 — all of which have come at Marquette. In his eighth season, Crean joined Bill Chandler (193) and Al McGuire (295) as the only coaches at MU with 150 wins at the school. Crean had 150 wins in 227 career games. McGuire got to 150 wins in 204 career games. Chandler hit the mark in 270 games. Crean coached his 250th career game against Pittsburgh in the BIG EAST Tournament.

MU Beats Two Top-10 Teams in One Season

With wins over no. 9/8 Duke in the CBE Classic title game and no. 6/6 Pittsburgh, Marquette improved to 8-9 against top 10 teams in the Tom Crean era. It is the second time in as many years and third time in the Tom Crean era that MU has won games against two top 10 teams in the same season.

Home Court Advantage

Marquette won at least 14 games at home for the seventh straight this year. The Golden Eagles are currently 116-22 (84.1 percent) at home since 2001. Marquette drew 287,872 for its 19 home games in 2006-07 (15,151 average), the seventh straight season that the program has averaged more than 10,000 fans per game. The program has drawn 1.8 million spectators during Tom Crean's eight seasons as head coach, making the Bradley Center one of the nation's toughest venues for opposing teams. Since 2002, Marquette has averaged 14,253 fans, the third best among BIG EAST Schools.

Attendance Since 1999

Year	Games	Total	Average	
1999-00	14	159,528	9,971	
2000-01	15	170,397	11,360	
2001-02	15	191,650	12,777	
2002-03	16	248,851	15,553	
2003-04	18	275,241	15,291	
2004-05	21	251,274	11,965	
2005-06	16	223,983	13,999	
2006-07	20	306,893	15,345	
Total	135	1,840,818	13,636	

2006-07 OVERALL STATISTICS

Record			Over	all		Home			Away		Neu	utral												
All Games			24-1	LO		16-4			6-4		2	-2												
BIG EAST			10-	6		6-2			4-4		-	-												
					Field G	oals		3-Poin	t FG	F	ree Th	rows		Rebo	ounds									
Player	GP GS	Min.	Avg.	FG	FGA	Pct.	3P	3PA	Pct.	FT	FTA	Pct.	Off.	Def.	Tot.	Avg.	PF	DQ	А	TO	В	S	Pts.	Avg.
1 Dominic James	34 34	1130	33.2	171	445	38.4	50	184	27.2	114	175	65.1	20	84	104	3.1	72	0	167	89	5	64	506	14.9
22 Jerel McNeal	29 29	876	30.2	154	369	41.7	30	96	31.3	88	129	68.2	50	88	138	4.8	102	6	109	118	16	76	426	14.7
23 Wesley Matthews	34 34	1062	31.2	133	304	43.8	23	80	28.8	141	183	77.0	64	115	179	5.3	84	4	75	84	5	49	430	12.6
41 Ousmane Barro	34 34	919	27.0	118	197	59.9	0	0	—	40	65	61.5	103	131	234	6.9	87	1	12	52	35	24	276	8.1
5 Dan Fitzgerald	34 11	738	21.7	84	174	48.3	52	123	42.3	32	42	76.2	46	86	132	3.9	98	6	24	35	4	15	252	7.4
32 Lazar Hayward	34 16	553	16.3	83	194	42.8	10	48	20.8	48	72	66.7	61	63	124	3.6	73	1	10	35	3	20	224	6.6
10 David Cubillan	34 1	721	21.2	55	145	37.9	48	113	42.5	29	38	76.3	11	53	64	1.9	48	0	55	25	3	22	187	5.5
51 Jamil Lott	30 11	311	10.4	23	47	48.9	0	0	_	16	30	53.3	19	35	54	1.8	44	0	7	16	18	14	62	2.1
21 Lawrence Blackledge	19 0	122	6.4	14	31	45.2	0	2	0.0	5	11	45.5	14	13	27	1.4	9	0	9	9	7	5	33	1.7
40 Mike Kinsella	18 0	94	5.2	5	11	45.5	4	5	80.0	1	6	16.7	6	18	24	1.3	19	0	3	7	5	0	15	0.8
12 Dwight Burke	34 0	303	8.9	10	31	32.3	0	0	_	8	30	26.7	28	34	62	1.8	51	0	3	16	14	5	28	0.8
45 Craig Kuphall	7 0	16	2.3	1	1	100.0	0	0	_	2	2	100.0	0	2	2	0.3	2	0	1	1	0	0	4	0.6
42 Tommy Brice	7 0	6	0.9	0	2	0.0	0	0	_	0	0	_	0	0	0	0.0	2	0	0	1	0	1	0	0.0
Team													66	41	107	3.1	0			8				
Total	34			851	1951	43.6	217	651	33.3	524	783	66.9	488	763	1251	36.8	691	18	475	496	115	295	2443	71.9
Opponents	34			760	1811	42.0	193	560	34.5	494	717	68.9	408	730	1138	33.5	698	-	437	580	141	242	2207	64.9

TEAM STATISTICS				MARG)	C	PP	D	ate		Oppone			W	L		Score	High S			Hig	h Reb	ounder		Att.
SCORING				2443	3	2	207		lov. 10			ale Coll		W			6-66	McNe					Neal, Ma	tthews 7	12,464
Points per game				71.9	9	6	4.9	1	lov. 13		Idaho			W	(59-56	James				то 10			12,334
Scoring margin				+6.9	9		-		lov. 14		Detroit			W			37-45	James				tthew:			12,339
FIELD GOALS-ATT			8	51-1,951	1	760-1,	811	1	ov. 18			n Michi	igan	W			95-62	James				,	, McNea	al 8	12,978
Field goal pct				43.6	5	4	2.0		ov. 20		Texas			W			37-72		ews 20				cNeal 7		7,063
3 POINT FG-ATT				217-651	1	193-	560	1	ov. 21		9/8 Du			W			/3-62	James				Neal 6			8,381
3-point FG pct				33.3	3		4.5		ov. 27	at	Valpara			W			5-62	James				ro 13			5,036
3-pt FG made per game				6.4			5.7	1	ec. 1			vestern		W			33-67	Barro				ro 13			13,019
FREE THROWS-ATT				524-783		494-			ec. 2			Dakota			L		60-64	McNe				tthews			15,348
Free throw pct				66.9			8.9		ec. 5		Delawa			W			5-48	McNe				geral			13,056
REBOUNDS				1,251			138		ec. 9		11/12 V				L		6-70	James				yward			19,020
Rebounds per game				36.8			3.5	1	ec. 16				e Count	J			68-46	James				yward	7		12,876
Rebounding margin				+3.3			0.0		ec. 19		Oaklar			W			30-62	James				ro 7			12,605
ASSISTS				+3.3			437		ec. 22			n State		W			7-57	McNe				,	l, Matthe	ews 6	13,207
								1	ec. 30			nah Sta	ate	W			59-51		s, Matth	ews 22		tthews			14,217
Assists per game				14.0			2.9		an. 4	at	Provide				L		59-74	Matthe					ayers 5		8,954
TURNOVERS				496			580		an. 7		Syracu				L		58-70	McNe				to 9			18,458
Turnovers per game				14.6		1	7.1		an. 10	at	24/22 (W			73-69	McNe				то 13			10,167
Turnover margin				+2.5			-		an. 13			West Vi	rginia	W			31-63	James				Neal 9	17,468		
Assist/turnover ratio				1.0			0.8		an. 15		Louisvi			W			74-65	James				ro 11			19,434
STEALS				295			242		an. 21	at	6/6 Pitt			W	0		7-74	James				ro 7			12,508
Steals per game				8.7			7.1		an. 13		Seton	Hall		W			39-76			Neal 22		Neal			15,506
BLOCKS				115	5		141		an. 28	at	USF			W			70-68	James				tthews			4,313
Blocks per game				3.4	1		4.1		eb. 3		Provid			W			69-62	McNe				Neal 1	12		18,920
WINNING STREAK				()		-		eb. 7		Rutger			W			57-47	Barro				to 11			17,194
Home win streak				2	2		-	1	eb. 10		22/23 (iown		L		58-76		Haywa	rd 14		ro 12			17,867
ATTENDANCE				306,893	3	172,	980		eb. 14	at	DePau				L		57-72	James					atthews		14,503
Home games-Avg/Game			2	0-15,345	5	10-12,	379		eb. 17		Louisv				L		59-62	McNe					Natthew:		18,904
Neutral site-Avg/Game						4-12,			eb. 19		Villano			W			30-67		ard, Jan	nes 18			s, McNe	al 7	17,959
nould one ring out to									eb. 24	at	-/23 No				L		/3-85	Matthe					imes 9		11,418
SCORE BY PERIODS:		1st	2nd	OT		Тс	tal		larch 3			Pittsbu	rgh	W			/5-71			hews 20		to 8			19,021
Marquette		1.151	1,273	19			43		larch 7		St. Joh			W			/6-67		rald 20			yward			19,594
Opponents			1,176	13			207		larch 8		13/11 F				L		79-89		rald 20			ro 10			19,594
Opponents		1,010	1,170	15		Ζ,2	.07	N	larch 17	VS	Michiga	an State	9		L	2	19-61	James	5 18		Ma	tthews	s 6		14,148
Margin Of Victory																									
	1	2	3	4	5	6	7	8	9	10	11	12	13	14	15	16		18	19	20	21	22		24	
Marquette	-	1	3	2	-	-	1	-	2	1	1	-	2	-	1	-	1	3	-	3	-	1	-	-	2
Opponents	-	1	-	2	1	-	-	-	-	1	-	3	-	-	1	-	-	1	-	-	-	-	-	-	-

ALL FOR ONE.



Statistics in BIG EAST Games (10-6)

					Field G	oals		3-Poin	t FG	F	Free Th	rows		Rebo	unds									
Player	GP GS	Min.	Avg.	FG	FGA	Pct.	3P	3PA	Pct.	FT	FTA	Pct.	Off.	Def.	Tot.	Avg.	PF	DQ	А	TO	В	S	Pts.	Avg.
22 Jerel McNeal	14 14	433	30.9	76	177	42.9	17	45	37.8	39	61	63.9	23	48	71	5.1	53	5	53	62	8	25	208	14.9
23 Wesley Matthews	16 16	506	31.6	62	143	43.4	7	30	23.3	82	100	82.0	29	50	79	4.9	46	2	31	41	1	26	213	13.3
1 Dominic James	16 16	547	34.2	70	210	33.3	21	86	24.4	47	77	61.0	11	48	59	3.7	40	0	85	35	3	28	208	13.0
41 Ousmane Barro	16 16	476	29.8	62	106	58.5	0	0	_	21	35	60.0	59	63	122	7.6	44	1	8	24	14	15	145	9.1
5 Dan Fitzgerald	16 3	355	22.2	38	85	44.7	24	60	40.0	13	14	92.9	19	34	53	3.3	53	4	10	17	3	3	113	7.1
32 Lazar Hayward	16 13	262	16.4	32	75	42.7	5	17	29.4	29	41	70.7	29	24	53	3.3	38	1	6	14	0	9	98	6.1
10 David Cubillan	16 1	359	22.4	25	76	32.9	24	61	39.3	19	20	95.0	6	30	36	2.3	22	0	18	13	0	10	93	5.8
51 Jamil Lott	12 1	67	5.6	8	12	66.7	0	0	_	6	6	100.0	4	10	14	1.2	12	0	3	6	6	1	22	1.8
12 Dwight Burke	16 0	160	10.0	6	18	33.3	0	0	_	6	19	31.6	17	22	39	2.4	27	0	1	10	8	2	18	1.1
45 Craig Kuphall	2 0	2	1.0	1	1	100.0	0	0	_	0	0	-	0	0	0	0.0	0	0	0	0	0	0	2	1.0
40 Mike Kinsella	12 0	49	4.1	3	7	42.9	2	3	66.7	1	5	20.0	4	10	14	1.2	13	0	0	6	2	0	9	0.8
21 Lawrence Blackledge	5 0	8	1.6	0	3	0.0	0	0	_	0	0	_	1	0	1	0.2	1	0	1	2	0	0	0	0.0
42 Tommy Brice	2 0	2	1.0	0	0	_	0	0	_	0	0	—	0	0	0	0.0	1	0	0	0	0	1	0	0.0
Team													37	17	54	3.4	0			3				
Total	16			383	913	41.9	100	302	33.1	263	378	69.6	239	356	595	37.2	350	13	216	233	45	120	1129	70.6
Opponents	16			373	881	42.3	85	270	31.5	269	387	69.5	213	355	568	35.5	326	-	216	243	83	123	1100	68.8
opponents	10			373	001	42.3	00	210	51.5	209	307	09.0	213	222	300	55.5	320	_	210	243	03	123	1100	00.0

Statistics in Games Won (24-0)

					Field G	oals		3-Point	t FG	F	- ree Th	rows		Rebo	unds									
Player	GP GS	Min.	Avg.	FG	FGA	Pct.	3P	3PA	Pct.	FT	FTA	Pct.	Off.	Def.	Tot.	Avg.	PF	DQ	Α	TO	В	S	Pts.	Avg.
1 Dominic James	24 24	784	32.7	127	304	41.8	38	123	30.9	89	133	66.9	12	53	65	2.7	47	0	123	66	3	47	381	15.9
22 Jerel McNeal	22 22	656	29.8	112	270	41.5	21	70	30.0	72	100	72.0	39	79	118	5.4	77	3	94	88	11	57	317	14.4
23 Wesley Matthews	24 24	758	31.6	94	199	47.2	18	52	34.6	110	145	75.9	35	85	120	5.0	50	2	55	51	3	34	316	13.2
41 Ousmane Barro	24 24	673	28.0	94	148	63.5	0	0	-	29	48	60.4	70	96	166	6.9	54	0	6	35	28	18	217	9.0
5 Dan Fitzgerald	24 8	507	21.1	57	113	50.4	37	81	45.7	22	30	73.3	34	59	93	3.9	63	3	18	21	3	13	173	7.2
32 Lazar Hayward	24 9	360	15.0	58	128	45.3	9	34	26.5	25	46	54.3	36	42	78	3.3	48	1	5	24	3	17	150	6.3
10 David Cubillan	24 0	496	20.7	39	90	43.3	34	71	47.9	24	32	75.0	7	39	46	1.9	32	0	39	19	3	13	136	5.7
51 Jamil Lott	22 9	237	10.8	17	37	45.9	0	0	-	15	24	62.5	14	28	42	1.9	35	0	6	13	11	12	49	2.2
21 Lawrence Blackledge	15 0	105	7.0	14	29	48.3	0	2	00.0	5	11	45.5	13	13	26	1.7	7	0	8	6	5	5	33	2.2
40 Mike Kinsella	11 0	44	4.0	5	6	83.3	4	5	80.0	0	1	00.0	2	13	15	1.4	8	0	3	3	1	0	14	1.3
12 Dwight Burke	24 0	208	8.7	9	23	39.1	0	0	-	7	24	29.2	20	25	45	1.9	41	0	3	13	9	3	25	1.0
45 Craig Kuphall	7 0	16	2.3	1	1	100.0	0	0	_	2	2	100.0	0	2	2	0.3	2	0	1	1	0	0	4	0.6
42 Tommy Brice	7 0	6	0.9	0	2	0.0	0	0	_	0	0	-	0	0	0	0.0	2	0	0	1	0	1	0	0.0
Team													48	32	80	3.3	0			6				
Total	24			627	1350	46.4	161	438	36.8	400	596	67.1	330	566	896	37.3	466	9	361	347	80	220	1815	75.6
Opponents	24			509	1281	39.7	144	430	33.5	323	465	69.5	280	482	762	31.8	515	-	294	421	85	167	1485	61.9

Statistics in Games Lost (0-10)

	Field Go	als		3-Point	FG	F	ree Thr	OWS		Rebo	unds									
/lin. Avg.	FG FGA	Pct.	3P	3PA	Pct.	FT	FTA	Pct.	Off.	Def.	Tot.	Avg.	PF	DQ	Α	TO	В	S	Pts.	Avg.
220 31.4	42 99	42.4	9	26	34.6	16	29	55.2	11	9	20	2.9	25	3	15	30	5	19	109	15.6
346 34.6	44 141	31.2	12	61	19.7	25	42	59.5	8	31	39	3.9	25	0	44	23	2	17	125	12.5
304 30.4	39 105	37.1	5	28	17.9	31	38	81.6	29	30	59	5.9	34	2	20	33	2	15	114	11.4
231 23.1	27 61	44.3	15	42	35.7	10	12	83.3	12	27	39	3.9	35	3	6	14	1	2	79	7.9
193 19.3	25 66	37.9	1	14	07.1	23	26	88.5	25	21	46	4.6	25	0	5	11	0	3	74	7.4
246 24.6	24 49	49.0	0	0	-	11	17	64.7	33	35	68	6.8	33	1	6	17	7	6	59	5.9
225 22.5	16 55	29.1	14	42	33.3	5	6	83.3	4	14	18	1.8	16	0	16	6	0	9	51	5.1
74 9.3	6 10	60.0	0	0	_	1	6	16.7	5	7	12	1.5	9	0	1	3	7	2	13	1.6
95 9.5	1 8	12.5	0	0	_	1	6	16.7	8	9	17	1.7	10	0	0	3	5	2	3	0.3
50 7.1	0 5	0.0	0	0	_	1	5	20.0	4	5	9	1.3	11	0	0	4	4	0	1	0.1
17 4.3	0 2	0.0	0	0	-	0	0	-	1	0	1	0.3	2	0	1	3	2	0	0	0.0
									18	9	27	2.7	0			2				
	224 601	37.3	56	213	26.3	124	187	66.3	158	197	355	35.5	225	9	114	149	35	75	628	62.8
	251 530	47.4	49	130	37.7	171	252	67.9	128	248	376	37.6	183	-	143	159	56	75	722	72.2
	346 34.6 304 30.4 231 23.1 193 19.3 246 24.6 225 22.5 74 9.3 95 9.5 50 7.1	Ain. Avg. FG FGA 220 31.4 42 99 346 34.6 44 141 304 30.4 39 105 231 23.1 27 61 193 19.3 25 66 246 24.6 24 49 225 22.5 16 55 74 9.3 6 10 95 9.5 1 8 50 7.1 0 5 17 4.3 0 2	Ain. Avg. FG FGA Pct. 220 31.4 42 99 42.4 346 34.6 44 141 31.2 304 30.4 39 105 37.1 231 23.1 27 61 44.3 193 19.3 25 66 37.9 246 24.6 24 49 49.0 225 22.5 16 55 29.1 74 9.3 6 10 60.0 95 9.5 1 8 12.5 50 7.1 0 5 0.0 17 4.3 0 2 0.0	Ain. Avg. FG FGA Pct. 3P 220 31.4 42 99 42.4 9 346 34.6 44 141 31.2 12 304 30.4 39 105 37.1 5 231 23.1 27 61 44.3 15 193 19.3 25 66 37.9 1 246 24.6 24 49 49.0 0 225 22.5 16 55 29.1 14 74 9.3 6 10 60.0 0 95 9.5 1 8 12.5 0 50 7.1 0 5 0.0 0 17 4.3 0 2 0.0 0	Ain. Avg. FG FGA Pct. 3P 3PA 220 31.4 42 99 42.4 9 26 346 34.6 44 141 31.2 12 61 304 30.4 39 105 37.1 5 28 231 23.1 27 61 44.3 15 42 193 19.3 25 66 37.9 1 14 246 24.6 24 49 49.0 0 0 225 22.5 16 55 29.1 14 42 74 9.3 6 10 60.0 0 0 95 9.5 1 8 12.5 0 0 0 50 7.1 0 5 0.0 0 0 0 74 4.3 0 2 0.0 0 0 0 50 7.1	Min. Avg. FG FGA Pct. 3P 3PA Pct. 220 31.4 42 99 42.4 9 26 34.6 346 34.6 44 141 31.2 12 61 19.7 304 30.4 39 105 37.1 5 28 17.9 231 23.1 27 61 44.3 15 42 35.7 193 19.3 25 66 37.9 1 14 07.1 246 24.6 24 49 49.0 0 0 225 22.5 16 55 29.1 14 42 33.3 74 9.3 6 10 60.0 0 0 95 9.5 1 8 12.5 0 0 50 7.1 0 5 0.0 0 7 4.3	Min. Avg. FG FGA Pct. 3P 3PA Pct. FT 220 31.4 42 99 42.4 9 26 34.6 16 346 34.6 44 141 31.2 12 61 19.7 25 304 30.4 39 105 37.1 5 28 17.9 31 231 23.1 27 61 44.3 15 42 35.7 10 193 19.3 25 66 37.9 1 14 07.1 23 246 24.6 24 49 49.0 0 0 11 255 22.5 16 55 29.1 14 42 33.3 5 74 9.3 6 10 60.0 0 1 95 9.5 1 8 12.5 0 0 1 <	Min. Avg. FG FGA Pct. 3P 3PA Pct. FT FTA 220 31.4 42 99 42.4 9 26 34.6 16 29 346 34.6 44 141 31.2 12 61 19.7 25 42 304 30.4 39 105 37.1 5 28 17.9 31 38 231 23.1 27 61 44.3 15 42 35.7 10 12 193 19.3 25 66 37.9 1 14 07.1 23 26 246 24.6 24 49 49.0 0 0 11 17 225 22.5 16 55 29.1 14 42 33.3 5 6 74 9.3 6 10 60.0 0 0 1 6 <td< td=""><td>Min. Avg. FG FGA Pct. 3P 3PA Pct. FT FTA Pct. 220 31.4 42 99 42.4 9 26 34.6 16 29 55.2 346 34.6 44 141 31.2 12 61 19.7 25 42 59.5 304 30.4 39 105 37.1 5 28 17.9 31 38 81.6 231 23.1 27 61 44.3 15 42 35.7 10 12 83.3 193 19.3 25 66 37.9 1 14 07.1 23 26 88.5 246 24.6 24 49 49.0 0 0 - 11 17 64.7 225 22.5 16 55 29.1 14 42 33.3 5 6 83.3 74 9.3 6<</td><td>Min. Avg. FG FGA Pct. 3P 3PA Pct. FT FTA Pct. Off. 220 31.4 42 99 42.4 9 26 34.6 16 29 55.2 11 346 34.6 44 141 31.2 12 61 19.7 25 42 59.5 8 304 30.4 39 105 37.1 5 28 17.9 31 38 81.6 29 231 23.1 27 61 44.3 15 42 35.7 10 12 83.3 12 193 19.3 25 66 37.9 1 14 07.1 23 26 88.5 25 246 24.6 24 49 49.0 0 0 11 17 64.7 33 225 22.5 16 55 29.1 14 42 3</td><td>Min. Avg. FG FGA Pct. 3P 3PA Pct. FT FTA Pct. Off. Def. 220 31.4 42 99 42.4 9 26 34.6 16 29 55.2 11 9 346 34.6 44 141 31.2 12 61 19.7 25 42 59.5 8 31 304 30.4 39 105 37.1 5 28 17.9 31 38 81.6 29 30 231 23.1 27 61 44.3 15 42 35.7 10 12 83.3 12 27 193 19.3 25 66 37.9 1 14 07.1 23 26 88.5 25 21 246 24.6 24 49 49.0 0 0 11 17 64.7 33 35 225<</td><td>Min. Avg. FG FGA Pct. 3P 3PA Pct. FT FTA Pct. Off. Def. Tot. 220 31.4 42 99 42.4 9 26 34.6 16 29 55.2 11 9 20 346 34.6 44 141 31.2 12 61 19.7 25 42 59.5 8 31 39 304 30.4 39 105 37.1 5 28 17.9 31 38 81.6 29 30 59 231 23.1 27 61 44.3 15 42 35.7 10 12 83.3 12 27 39 193 19.3 25 66 37.9 1 14 07.1 23 26 88.5 25 21 46 246 24.6 24 49 49.0 0 0 - 11</td></td<> <td>Min. Avg. FG FG Pct. 3P 3PA Pct. FT FTA Pct. Off. Def. Tot. Avg. 220 31.4 42 99 42.4 9 26 34.6 16 29 55.2 11 9 20 2.9 346 34.6 44 141 31.2 12 61 19.7 25 42 59.5 8 31 39 3.9 304 30.4 39 105 37.1 5 28 17.9 31 38 81.6 29 30 59 5.9 231 23.1 27 61 44.3 15 42 35.7 10 12 83.3 12 27 39 3.9 193 19.3 25 66 37.9 1 14 07.1 23 26 88.5 25 21 46 4.6 246 24.6 24 49 49.0 0 0 11 17 64.7 33</td> <td>Min. Avg. FG FGA Pct. 3P 3PA Pct. FT FTA Pct. Off. Def. Tot. Avg. PF 220 31.4 42 99 42.4 9 26 34.6 16 29 55.2 11 9 20 2.9 25 346 34.6 44 141 31.2 12 61 19.7 25 42 59.5 8 31 39 3.9 25 304 30.4 39 105 37.1 5 28 17.9 31 38 81.6 29 30 59 5.9 34 231 23.1 27 61 44.3 15 42 35.7 10 12 83.3 12 27 39 3.9 35 193 19.3 25 66 37.9 1 14 07.1 23 26 88.5 25 21 46 4.6 25 246 24.6 24 49 49.0 0</td> <td>Min. Avg. FG FGA Pct. 3P 3PA Pct. FT FTA Pct. Off. Def. Tot. Avg. PF DQ 220 31.4 42 99 42.4 9 26 34.6 16 29 55.2 11 9 20 2.9 2.5 3 346 34.6 44 141 31.2 12 61 19.7 25 42 59.5 8 31 39 3.9 25 0 304 30.4 39 105 37.1 5 28 17.9 31 38 81.6 29 30 59 5.9 34 2 231 23.1 27 61 44.3 15 42 35.7 10 12 83.3 12 27 39 3.9 35 3 193 19.3 25 66 37.9 1 14 07.1 23 26 88.5 25 21 46 4.6 25 0 0</td> <td>Min. Avg. FG FG Pct. 3P 3PA Pct. FT FTA Pct. Off. Def. Tot. Avg. PF DO A 220 31.4 42 99 42.4 9 26 34.6 16 29 55.2 11 9 20 2.9 25 3 15 346 34.6 44 141 31.2 12 61 19.7 25 42 59.5 18 31 39 3.9 25 0 44 304 39 105 37.1 5 28 17.9 31 38 81.6 29 30 59 5.9 34 2 20 231 23.1 27 61 44.3 15 42 35.7 10 12 83.3 12 27 39 3.9 35 6 16 16 16 16 16 16 16 16 16 16 16 16 16 16 16 16 16 <</td> <td>Min. Avg. FG FGA Pct. 3P 3PA Pct. FT FTA Pct. Off. Def. Tot. Avg. PF DQ A TO 220 31.4 42 99 42.4 9 26 34.6 16 29 55.2 11 9 20 2.9 25 3 15 30 346 34.6 44 141 31.2 12 61 19.7 25 42 59.5 8 31 39 3.9 25 0 44 23 304 30.4 39 105 37.1 5 28 17.9 31 38 81.6 29 30 59 5.9 34 2 20 33 231 23.1 27 61 44.3 15 42 35.7 10 12 83.3 12 27 39 3.9 35 3 6 14 14 18 14 16 14 17 64.7 33 35 68</td> <td>Min. Avg. FG FGA Pct. 3P 3PA Pct. FT FTA Pct. Off. Def. Tot. Avg. PF DQ A TO B 220 31.4 42 99 42.4 9 26 34.6 16 29 55.2 11 9 20 2.9 25 3 15 30 5 346 34.6 44 141 31.2 12 61 19.7 25 42 59.5 18 31 39 3.9 25 0 44 23 2 304 30.4 39 105 37.1 5 28 17.9 31 38 81.6 29 30 59 5.9 34 2 20 33 2 231 23.1 27 61 44.3 15 42 35.7 10 12 83.3 12 27 39 3.9 35 3 6 14 1 193 19.3 25 66</td> <td>Min. Avg. FG FG Pct. 3P 3PA Pct. FT FTA Pct. Off. Def. Tot. Avg. PF Do. A TO B S 220 31.4 42 99 42.4 9 26 34.6 16 29 55.2 11 9 20 2.9 25 3 15 30 5 19 346 34.6 44 141 31.2 12 61 19.7 25 42 59.5 8 31 39 3.9 25 0 44 23 2 17 304 30.4 39 105 37.1 5 28 17.9 31 38 81.6 29 30 59 5.9 34 2 20 33 2 15 231 23.1 27 61 44.3 15 42 35.7 10 12 83.3 12 27 39 3.9 35 14 14 14 14 14 <td< td=""><td>Min. Avg. FG FGA Pct. 3P 3PA Pct. FT FTA Pct. Off. Def. Tot. Avg. PF DO A TO B S Pts. 220 31.4 42 99 42.4 9 26 34.6 16 29 55.2 11 9 20 2.9 25 3 15 30 5 19 109 346 34.6 44 141 31.2 12 61 19.7 25 42 59.5 8 31 39 3.9 25 0 44 23 2 17 125 304 30.4 39 105 37.1 5 28 17.9 31 38 81.6 29 30 59 5.9 34 2 20 33 2 15 114 231 27 61 44.3 15 42 35.7 10 12 83.3 12 27 39 3.9 35 14 1 2 79</td></td<></td>	Min. Avg. FG FGA Pct. 3P 3PA Pct. FT FTA Pct. 220 31.4 42 99 42.4 9 26 34.6 16 29 55.2 346 34.6 44 141 31.2 12 61 19.7 25 42 59.5 304 30.4 39 105 37.1 5 28 17.9 31 38 81.6 231 23.1 27 61 44.3 15 42 35.7 10 12 83.3 193 19.3 25 66 37.9 1 14 07.1 23 26 88.5 246 24.6 24 49 49.0 0 0 - 11 17 64.7 225 22.5 16 55 29.1 14 42 33.3 5 6 83.3 74 9.3 6<	Min. Avg. FG FGA Pct. 3P 3PA Pct. FT FTA Pct. Off. 220 31.4 42 99 42.4 9 26 34.6 16 29 55.2 11 346 34.6 44 141 31.2 12 61 19.7 25 42 59.5 8 304 30.4 39 105 37.1 5 28 17.9 31 38 81.6 29 231 23.1 27 61 44.3 15 42 35.7 10 12 83.3 12 193 19.3 25 66 37.9 1 14 07.1 23 26 88.5 25 246 24.6 24 49 49.0 0 0 11 17 64.7 33 225 22.5 16 55 29.1 14 42 3	Min. Avg. FG FGA Pct. 3P 3PA Pct. FT FTA Pct. Off. Def. 220 31.4 42 99 42.4 9 26 34.6 16 29 55.2 11 9 346 34.6 44 141 31.2 12 61 19.7 25 42 59.5 8 31 304 30.4 39 105 37.1 5 28 17.9 31 38 81.6 29 30 231 23.1 27 61 44.3 15 42 35.7 10 12 83.3 12 27 193 19.3 25 66 37.9 1 14 07.1 23 26 88.5 25 21 246 24.6 24 49 49.0 0 0 11 17 64.7 33 35 225<	Min. Avg. FG FGA Pct. 3P 3PA Pct. FT FTA Pct. Off. Def. Tot. 220 31.4 42 99 42.4 9 26 34.6 16 29 55.2 11 9 20 346 34.6 44 141 31.2 12 61 19.7 25 42 59.5 8 31 39 304 30.4 39 105 37.1 5 28 17.9 31 38 81.6 29 30 59 231 23.1 27 61 44.3 15 42 35.7 10 12 83.3 12 27 39 193 19.3 25 66 37.9 1 14 07.1 23 26 88.5 25 21 46 246 24.6 24 49 49.0 0 0 - 11	Min. Avg. FG FG Pct. 3P 3PA Pct. FT FTA Pct. Off. Def. Tot. Avg. 220 31.4 42 99 42.4 9 26 34.6 16 29 55.2 11 9 20 2.9 346 34.6 44 141 31.2 12 61 19.7 25 42 59.5 8 31 39 3.9 304 30.4 39 105 37.1 5 28 17.9 31 38 81.6 29 30 59 5.9 231 23.1 27 61 44.3 15 42 35.7 10 12 83.3 12 27 39 3.9 193 19.3 25 66 37.9 1 14 07.1 23 26 88.5 25 21 46 4.6 246 24.6 24 49 49.0 0 0 11 17 64.7 33	Min. Avg. FG FGA Pct. 3P 3PA Pct. FT FTA Pct. Off. Def. Tot. Avg. PF 220 31.4 42 99 42.4 9 26 34.6 16 29 55.2 11 9 20 2.9 25 346 34.6 44 141 31.2 12 61 19.7 25 42 59.5 8 31 39 3.9 25 304 30.4 39 105 37.1 5 28 17.9 31 38 81.6 29 30 59 5.9 34 231 23.1 27 61 44.3 15 42 35.7 10 12 83.3 12 27 39 3.9 35 193 19.3 25 66 37.9 1 14 07.1 23 26 88.5 25 21 46 4.6 25 246 24.6 24 49 49.0 0	Min. Avg. FG FGA Pct. 3P 3PA Pct. FT FTA Pct. Off. Def. Tot. Avg. PF DQ 220 31.4 42 99 42.4 9 26 34.6 16 29 55.2 11 9 20 2.9 2.5 3 346 34.6 44 141 31.2 12 61 19.7 25 42 59.5 8 31 39 3.9 25 0 304 30.4 39 105 37.1 5 28 17.9 31 38 81.6 29 30 59 5.9 34 2 231 23.1 27 61 44.3 15 42 35.7 10 12 83.3 12 27 39 3.9 35 3 193 19.3 25 66 37.9 1 14 07.1 23 26 88.5 25 21 46 4.6 25 0 0	Min. Avg. FG FG Pct. 3P 3PA Pct. FT FTA Pct. Off. Def. Tot. Avg. PF DO A 220 31.4 42 99 42.4 9 26 34.6 16 29 55.2 11 9 20 2.9 25 3 15 346 34.6 44 141 31.2 12 61 19.7 25 42 59.5 18 31 39 3.9 25 0 44 304 39 105 37.1 5 28 17.9 31 38 81.6 29 30 59 5.9 34 2 20 231 23.1 27 61 44.3 15 42 35.7 10 12 83.3 12 27 39 3.9 35 6 16 16 16 16 16 16 16 16 16 16 16 16 16 16 16 16 16 <	Min. Avg. FG FGA Pct. 3P 3PA Pct. FT FTA Pct. Off. Def. Tot. Avg. PF DQ A TO 220 31.4 42 99 42.4 9 26 34.6 16 29 55.2 11 9 20 2.9 25 3 15 30 346 34.6 44 141 31.2 12 61 19.7 25 42 59.5 8 31 39 3.9 25 0 44 23 304 30.4 39 105 37.1 5 28 17.9 31 38 81.6 29 30 59 5.9 34 2 20 33 231 23.1 27 61 44.3 15 42 35.7 10 12 83.3 12 27 39 3.9 35 3 6 14 14 18 14 16 14 17 64.7 33 35 68	Min. Avg. FG FGA Pct. 3P 3PA Pct. FT FTA Pct. Off. Def. Tot. Avg. PF DQ A TO B 220 31.4 42 99 42.4 9 26 34.6 16 29 55.2 11 9 20 2.9 25 3 15 30 5 346 34.6 44 141 31.2 12 61 19.7 25 42 59.5 18 31 39 3.9 25 0 44 23 2 304 30.4 39 105 37.1 5 28 17.9 31 38 81.6 29 30 59 5.9 34 2 20 33 2 231 23.1 27 61 44.3 15 42 35.7 10 12 83.3 12 27 39 3.9 35 3 6 14 1 193 19.3 25 66	Min. Avg. FG FG Pct. 3P 3PA Pct. FT FTA Pct. Off. Def. Tot. Avg. PF Do. A TO B S 220 31.4 42 99 42.4 9 26 34.6 16 29 55.2 11 9 20 2.9 25 3 15 30 5 19 346 34.6 44 141 31.2 12 61 19.7 25 42 59.5 8 31 39 3.9 25 0 44 23 2 17 304 30.4 39 105 37.1 5 28 17.9 31 38 81.6 29 30 59 5.9 34 2 20 33 2 15 231 23.1 27 61 44.3 15 42 35.7 10 12 83.3 12 27 39 3.9 35 14 14 14 14 14 <td< td=""><td>Min. Avg. FG FGA Pct. 3P 3PA Pct. FT FTA Pct. Off. Def. Tot. Avg. PF DO A TO B S Pts. 220 31.4 42 99 42.4 9 26 34.6 16 29 55.2 11 9 20 2.9 25 3 15 30 5 19 109 346 34.6 44 141 31.2 12 61 19.7 25 42 59.5 8 31 39 3.9 25 0 44 23 2 17 125 304 30.4 39 105 37.1 5 28 17.9 31 38 81.6 29 30 59 5.9 34 2 20 33 2 15 114 231 27 61 44.3 15 42 35.7 10 12 83.3 12 27 39 3.9 35 14 1 2 79</td></td<>	Min. Avg. FG FGA Pct. 3P 3PA Pct. FT FTA Pct. Off. Def. Tot. Avg. PF DO A TO B S Pts. 220 31.4 42 99 42.4 9 26 34.6 16 29 55.2 11 9 20 2.9 25 3 15 30 5 19 109 346 34.6 44 141 31.2 12 61 19.7 25 42 59.5 8 31 39 3.9 25 0 44 23 2 17 125 304 30.4 39 105 37.1 5 28 17.9 31 38 81.6 29 30 59 5.9 34 2 20 33 2 15 114 231 27 61 44.3 15 42 35.7 10 12 83.3 12 27 39 3.9 35 14 1 2 79

2006-07 MISCELLANEOUS STATISTICS

High Marks

ALL FOR OR ONE.

night ividi KS		
Double-figure scoring games	2006-07	Career
Dominic James	25	52
Wesley Matthews	25	36
Jerel McNeal	24	45
Ousmane Barro	11	15
Dan Fitzgerald	9	18
Lazar Hayward	9	9
David Cubillan	7	7
Jamil Lott	1	1
20-point games	2006-07	Career
Dominic James	7	12
Wesley Matthews	3	4
Dan Fitzgerald	2	2
Jerel McNeal	2	2
Ousmane Barro	1	1
David Cubillan	1	1
Double-figure rebound games	2006-07	Career
Ousmane Barro	8	8
Dominic James	-	1
Wesley Matthews	-	1
Jerel McNeal	-	1
Double-figure assist games	2006-07	Career
Dominic James	1	1
Jerel McNeal	1	1
Double-doubles	2006-07	Career
Ousmane Barro	6	6
Jerel McNeal	2	3
Dominic James	-	1

Individual Season Records

	Starts	10+ points	10+ rebs.
Ousmane Barro	24-10	10-1	6-2
Lawrence Blackledge	-	-	_
Dwight Burke	-	-	_
David Cubillan	0-1	6-1	_
Dan Fitzgerald	8-3	7-2	_
Lazar Hayward	9-7	5-4	_
Dominic James	24-10	19-6	_
Mike Kinsella	-	-	_
Jamil Lott	9-2	1-0	_
Wesley Matthews	24-10	19-6	_
Jerel McNeal	22-7	18-7	1-0

Individual Career Records

	Starts	10+ points	10+ rebs.
Ousmane Barro	33-19	14-2	6-2
Lawrence Blackledge	-	-	-
Dwight Burke	-	-	-
David Cubillan	0-1	6-1	-
Dan Fitzgerald	9-4	12-2	-
Lazar Hayward	9-7	5-4	-
Dominic James	44-21	38-14	0-1
Mike Kinsella	1-1	-	-
Jamil Lott	14-4	1-0	-
Wesley Matthews	33-13	23-12	1-0
Jerel McNeal	43-18	32-13	2-0

The Last Time

The Last Time										
Team	Marquette		Opponent							
100+ Points	101-92 OT vs Missouri	(3/22/03)	85-104 at West Virginia (1/14/06)							
90+ Points	95-62 vs Eastern Michig	gan (11/18/06)	85-90 vs Alabama (3/16/06)							
Under 50 Points	40-54 vs Western Mich	igan (3/14/05)	65-48 vs Delaware State (12/5/06)							
FG Pct. 60+	61.0 vs South Dakota St	tate (12/3/05)	None recorded							
Five or fewer turnovers	5 vs Cincinnati (3/10/96	5)	5 at West Virginia (1/14/06)							
Five Players, 10+ pts.	67-47 vs Rutgers (2/8/0)7)	79-89 vs Pittsburgh (3/8/07)							
Team	Marquette Win		Marquette Loss — italics denotes most red							
Ranked Opponent (AP)	75-71 vs 12/12 Pittsbur	gh (3/3/07)	79-89 vs 13/11 Pittsburgh (3/8/07)							
Overtime Game	77-74 vs Pittsburgh (1/	21/07) OT	60-67 at Louisville (3/1/06) OT							
Double Overtime	80-79 vs Louisville (2/2	8/96) 2OT	74-77 vs Louisville (2/24/01) 30T							
Triple Overtime	Never		74-77 vs Louisville (2/24/01) 30T							
Home Opener	76-66 vs Hillsdale Coll.	(11/10/06)	54-67 vs South Alabama (11/14/00)							
Road Openers	65-62 at Valparaiso (11		74-84 at Nebraska (11/30/05)							
Individual	Marquette		Opponent							
30+ Points	41, Steve Novak		31, Jean Felix							
	94-79 vs Connecticut (1	/3/06)	85-90 vs Alabama (3/16/05)							
20+ Points	20, Dan Fitzgerald		22, Aaron Gray							
	79-89 vs Pittsburgh (3/	8/07)	79-89 vs Pittsburgh (3/8/07)							
	75 05 V3 Hittsbulgh (5)	0,07,	75 65 V3 HILBBUILD (5/6/67)							
10+ Rebounds	10, Ousmane Barro		10, Aaron Gray							
	79-89 vs Pittsburgh (3/	8/07)	79-89 vs Pittsburgh (3/8/07)							
15+ Rebounds	16, Steve Novak		15, Torin Francis							
	94-79 vs Connecticut (1	/3/06)	80-72 vs Notre Dame (2/25/06)							
			(_,,, ,							
15+ Free Throws	16, Brian Wardle									
	69-59 at Charlotte (2/1	3/99)								
10+ Assists	10, Dominic James		10, Brian Swift							
101 A331313	75-71 vs Pittsburgh (3/	2/07)	66-64 vs USF (1/15/05)							
	75-71 VS PILLSDUIGH (5/	5/07)	66-64 VS OSP (1/15/05)							
Double Double	11 pts, 11 reb, Ousman	e Barro	22 pts, 10 reb, Aaron Gray							
Double Double	67-47 vs Rutgers (2/8/0		79-89 vs Pittsburgh (3/8/07)							
	07-47 V3 Kutgers (2/0/0	,,,	75-05 V3 Hittsbulgh (5/0/07)							
Triple Double	29 pts, 11 reb, 11 ast, D	wyane Wade	22 pts, 12 reb, 10 blk, Eric Hicks							
	83-69 vs Kentucky (3/2		66-70 vs Cincinnati (1/8/05)							
		-,,								
This season	•									
Largest halftime lead		24 Detroit	t (Nov. 14)							
Largest halftime deficit .		12 Michig	an State (March 15)							
Largest lead in a game			t (Nov. 14)							
Largest deficit in a game		0	20 Michigan State (March 15)							

5	
Largest halftime deficit	12
Largest lead in a game	43
Largest deficit in a game	20
Largest winning margin	42
Largest losing margin	18
Largest deficit in a victory	9
Largest lead in a loss	13
Most consecutive points scored	14
Most consecutive points allowed	13
Largest home crowd19	,021
Largest road crowd	,594
Largest neutral crowd19	,594
30-point games	
20-point games	
10-rebound games	
Double-doubles	
Games as leading scorer	
Games as leading rebounder	
Games as assists leader	
Foul outs	

Michigan State (March 15)
Detroit (Nov. 14)
Michigan State (March 15)
Detroit (Nov. 14)
Georgetown (Feb. 10)
Oakland (Dec. 19), Villanova (Feb. 19)
Notre Dame (Feb. 24)
Detroit (Nov. 14), Eastern Michigan (Nov. 18), Northwestern State (Dec. 1)
Seton Hall (Jan. 24)
Pittsburgh (March 3)
St. John's (March 7)
Pittsburgh (March 8)
-
James 7, Matthews 3, McNeal 2, Fitzgerald 2, Barro 1, Cubillan 1
Barro 8
Barro 6, McNeal 2
James 16, McNeal 9, Matthews 6, Barro 3, Hayward 2, Fitzgerald 2, Cubillan 1
Barro 17, Matthews 11, McNeal 7, Hayward 6, Fitzgerald 2, James 2
James 22, McNeal 12, Cubillan 1, Matthews 1
McNeal 6, Matthews 4, Fitzgerald 4, Barro 1, Hayward 1



Marquette Players in Double Figures

		Points	Rebounds
_	Hillsdale	McNeal 19, James 13, Lott 11	_
	Idaho State	James 17, McNeal 13	Barro 10
	Detroit	James 20, Matthews 15, Hayward 14, Cubillan 10	_
	Eastern Mich.	James 17, Matthews 15, Hayward 13,	_
		Fitzgerald 12, Cubillan 10	
VS	Texas Tech	Matthews 20, McNeal 19, James 16, Cubillan 11	_
VS	Duke	James 25, McNeal 17	_
at	Valparaiso	James 22, Matthews 11, Barro 10, McNeal 10	Barro 13
	Northwestern State	Barro 21, James 19, Matthews 14, McNeal 13	Barro 13
	North Dakota State	McNeal 16	_
	Delaware State	McNeal 16, Matthews 15, Fitzgerald 13, James 13	_
	Wisconsin	James 19, McNeal 16, Hayward 10	_
	MdBaltimore Co.	James 17, McNeal 15, Hayward 13	_
	Oakland	James 20, McNeal 17, Barro 11, Matthews 10	_
	Morgan State	McNeal 25, Fitzgerald 11	_
	Savannah State	James 22, Matthews 22	_
at	Providence	Matthews 14, Hayward 12, James 12	_
	Syracuse	McNeal 16, Matthews 14	_
at	Connecticut	McNeal 19, Barro 17, James 17, Matthews 10	Barro 13
	West Virginia	James 21, Cubillan 14, Matthews 13, McNeal 11	_
at	Louisville	James 18, Matthews 17, McNeal 15, Barro 14	Barro 11
at	Pittsburgh	James 23, Fitzgerald 14, Matthews 14, Barro 12	_
	Seton Hall	Matthews 22, McNeal 22, Barro 13, James 11	_
at	USF	James 16, McNeal 13, Matthews 12, Barro 11	_
	Providence	McNeal 18, Fitzgerald 14, Matthews 12	McNeal 12
	Rutgers	Barro 11, Cubillan 10, Fitzgerald 10, Matthews 10,	Barro 11
		McNeal 10	
at	Georgetown	Barro 14, Hayward 14, McNeal 11	Barro 12
at	DePaul	James 17, Fitzgerald 16, McNeal 16, Matthews 12	_
	Louisville	McNeal 18	_
	Villanova	Hayward 18, James 18, McNeal 16, Matthews 15	_
at	Notre Dame	Matthews 17, McNeal 17, James 14, Cubillan 10	_
	Pittsburgh	Cubillan 20, Matthews 20, Barro 10	_
at	St. John's	Fitzgerald 20, Matthews 15, Hayward 14	_
VS	Pittsburgh	Fitzgerald 20, Matthews 19, James 16, Hayward 11	Barro 10
VS	Michigan State	James 18, Matthews 10	_

Marquette Bench Scoring

Marquette Den			-
			Bench Scoring
Hillsdale		19	Hayward 6, Cubillan 5, Fitzgerald 5, Burke 2, Blackledge 1
Idaho State	50		Fitzgerald 6, Hayward 2, Blackledge 1
Detroit	53	34	Hayward 14, Cubillan 10, Blackledge 6, Fitzgerald 2, Kuphall 2
Eastern Mich.	49	46	Hayward 13, Fitzgerald 12, Cubillan 10, Blackledge 8, Burke 3
vs Texas Tech		25	Cubillan 11, Fitzgerald 5, Burke 4, Hayward 3, Blackledge 2
vs Duke	58	15	Fitzgerald 8, Cubillan 5, Hayward 2
at Valparaiso	53	12	Hayward 8, Cubillan 4
Northwestern State	59	14	Fitzgerald 4, Hayward 4, Blackledge 3, Cubillan 3
North Dakota State	40	20	Cubillan 8, Hayward 6
Delaware State	62	3	Cubillan 3
Wisconsin	51	15	Hayward 10, Cubillan 3, Lott 2
MdBaltimore Co.	48	20	Hayward 13, Blackledge 4, Cubillan 3
Oakland	60	20	Cubillan 8, Hayward 6, Fitzgerald 4, Blackledge 2
Morgan State	59	18	Hayward 8, Blackledge 6, Cubillan 2, Lott 2
Savannah State	65	4	Hayward 2, Lott 2
at Providence	39	20	Hayward 12, Fitzgerald 8
Syracuse	50	8	Cubillan 6, Lott 2
at Connecticut	65	8	Burke 5, Fitzgerald 3
West Virginia	58	23	Cubillan 14, Burke 5, Fitzgerald 2, Lott 2
at Louisville	70	4	Hayward 2, Kinsella 2
at Pittsburgh	61	16	Fitzgerald 14, Burke 2
Seton Hall	75	14	Fitzgerald 6, Lott 6, Burke 2
at USF	53	17	Cubillan 9, Fitzgerald 8
Providence	47	22	Fitzgerald 14, Cubillan 6, Lott 2
Rutgers	47	20	Cubillan 10, Hayward 5, Kuphall 2, Lott 2, Burke 1
at Georgetown	47	11	Fitzgerald 7, Cubillan 3, Burke 1
at DePaul	49	18	Fitzgerald 16, Lott 2
Louisville	43	13	Fitzgerald 9, Cubillan 4
Villanova	69	11	Cubillan 8, Fitzgerald 3
at Notre Dame	55	18	Cubillan 10, Fitzgerald 5, Burke 2, Kinsella 1
Pittsburgh	47	28	Cubillan 20, Kinsella 6, Lott 2
at St. John's	64	12	Kinsella 6, Cubillan 5, Burke 1
vs Pittsburgh	74	5	Cubillan 5
vs Michigan State	39	10	Cubillan 9, Lott 1

Marquette's Record When

	2006-07	Under Crean
Leading at half	21-1	128-18
Trailing at half	1-9	33-63
Tied at half	2-0	6-3
Scoring 70 or more points	16-2	106-20
Allowing 80 or more points	0-2	6-25
Holding opponents to 60 points or less	6-0	68-10
Holding opponents to 65 points or less	12-3	79-16
Shooting 50 percent or better	9-0	59-6
Opponents shoot 50 percent or better	1-4	11-24
Opponent shoots under 40 percent	10-0	73-14
MU's FG percent is higher than opp.	20-0	130-23
MU's FG percent is lower than opp.	4-10	35-63
MU's 3FG percent is higher than 40 percent	11-1	86-22
Opponent's 3FG percent is higher than 40 percent	2-4	34-28
MU shoots more FT than opponent	19-1	110-14
MU shoots fewer FT than opponent	3-7	43-70
MU shoots same FT as opponent	2-2	11-3
Out-rebounded opponent	17-3	127-31
Out-rebounded by opponent	6-7	31-50
Rebounds tied	1-0	7-5
Same or fewer turnovers as opp.	18-5	100-25
More turnovers than opponent	6-5	64-62
Overtime games	2-0	7-4
In games decided by 5 pts. or less	6-4	42-32
In games decided by 6-10	4-1	39-21
In games decided by 11-15	4-5	37-20
In games decided by 16 pts. or more	10-0	47-13
vs Ranked Teams (AP or Coaches)	5-4	
vs 1-25 in RPI (www.collegerpi.com, at time of game)	4-1	
vs 26-50 in RPI	2-4	
vs 51-100 in RPI	7-5	
vs 101-150 in RPI	4-0	
vs 151-200 in RPI	3-0	
vs 201-324 in RPI	2-0	
When winning the opening tip	10-4	
When scoring first	14-6	

Team Superlatives by Half

	First I	Half	Seco	ond Half
Points	46	Twice	51	Eastern Mich. (Nov. 18)
Fewest Pts. Allowed	14	UMBC (Dec. 16)	20	Savannah St. (Dec. 30)
FG Percentage	60.0	Texas Tech (Nov. 21)	60.7	West Virginia (Jan. 13)
Lowest FG Pct. Allowed	30.0	UMBC (Dec. 16)	24.0	Oakland (Dec. 19)
3-Point Percentage	50.0	Twice	100.0	Delaware St. (Dec. 5)
FT Made	15	Twice	16	Villanova (Feb. 19)
Rebounds	26	Northwestern St. (Dec. 1)	30	Eastern Mich. (Nov. 18)
Assists	11	Twice	12	Eastern Mich. (Nov. 18)
Blocks	6	Eastern Mich. (Nov. 18)	5	Eastern Mich. (Nov. 18)
Steals	9	Eastern Mich. (Nov. 18)	11	Detroit (Nov. 14)

Individual Superlatives by Half

Points	15	Jerel McNeal	Morgan State (Dec. 22)
3-Point Made	4	Dominic James	Pittsburgh (Jan. 21)
FT Made	6	Lazar Hayward	Villanova (Feb. 19)
Rebounds	9	Ousmane Barro	Georgetown (Feb. 10)
Assists	7	Dominic James	Pittsburgh (March 3)
Second Half			
Points	20	Dominic James	Valparaiso (Nov. 27)
	4	Dominic James	Louisville (Jan. 15)
3-Point Made	4	Dominic James	
3-Point Made FT Made	4 9	Dominic James	Valparaiso (Nov. 27)
	-		· · ·

16/17 Marguette 76, Hillsdale Coll. 66 Game 1 • November 10, 2006 Bradley Center • Milwaukee

MILWAUKEE (AP) — Jerel McNeal had 19 points and seven rebounds as No. 16 Marguette defeated Hillsdale Coll., 76-66.

"One game into the regular season, and we've already been taught how we have to play," Marquette coach Tom Crean said. Dominic James added 13 points and four assists, and Jamil Lott had 11 points for the Golden Eagles.

Missed free throws, poor shooting and absent defense allowed Division II Hillsdale (0-1) to take a 36-32 lead at the half.

Marquette, picked to finish fourth in the Big East in a preseason poll of coaches, finally pulled away with a 12-2 run started by Dan Fitzgerald's 3-pointer and finished by Jamil Lott's four points, giving the Golden Eagles a 72-60 lead with 1:08 left to play.

Hillsdale never got the lead below eight the rest of the way. "We've got a ton of things we got to get better at offensively," Crean said. "Obviously, we've got to get better shooting free throws. But look at the second half, our energy goes way up. Our ability to talk to each other, play harder goes way up. Our free throw percentage goes way up."

Marguette made 14-of-17 free throws in the second half after going 6-of-14 before the break. Shooting, however, was a struggle all night - 27-of-65.

"There's going to be nights when the offense isn't there," Crean said. "Tonight was one of them."

With 2:19 left in the first half, Tim Homan worked his way free and hit a 3-pointer from deep in the corner to give Hillsdale its first lead at 31-29 with 2:19 left.

3P FT O-D-REB PF TP A TO B S MIN

16/17 Marguette 59, Idaho State 56 • OT Game 2 • November 13, 2006

CBE Classic • Bradley Center • Milwaukee

MILWAUKEE (AP) — The 16th-ranked Golden Eagles suffered through a poor shooting night, but their defensive effort helped them avoid an upset at the hands of Idaho State and escape with a 59-56 overtime victory in the first round of the CBE Classic on Monday.

Dominic James scored 17 points and Jerel McNeal added 13 for Marquette, which went 19-of-65 from the field (29.2 percent) and 16-of-31 from the free throw line. But the Golden Eagles did score 24 points off 25 turnovers.

"It's a win," McNeal said. "That's the only thing that really matters. It was a rough night offensively. You find out the character of your team in a game like this."

Marquette (2-0) plays Detroit, which beat Maine 57-50, in a second-round game on Tuesday.

"This was a night where we weren't playing very well and Idaho State was," Marquette coach Tom Crean said. "We're not shooting the ball well right now."

Akbar Abdul-Ahad had 17 points for the Bengals (0-1), who outscored Marguette 12-4 at the start of the second half to take a 40-32 lead.

David Schroeder was key in the Bengals' run, scoring eight points, including two 3-pointers.

After a timeout, the Golden Eagles responded with an 8-0 run to tie the game. Idaho State ended its drought with five straight points.

Marguette tied the game at 53 with 3 seconds remaining in regulation on a free throw from Dan Fitzgerald.

16/17 Marguette 59, Idaho State 56 • OT

FG FT O-D-REB PF TP TO B S MIN Idaho State 3P Α 0 2 Stucki 0-2 4-6 0-1 0-0 0-0 0-0 0-1-1 1-2-3 0 8 2 23 25 3 1 0 Stucki Ofoegbu Abdul-Akbar Kinghorn Schroeder Morgan Kilpatrick O'Priop 4-0 6-11 3-6 4-10 1-5 2-4 0-0 2-2 0-0 0-1 0-0 0-0 1-2-3 1-6-7 1-6-7 0-2-2 1-3-4 0-0-0 3-9 2-2 3-7 0-1 2-3 0-0 0-0 17 8 11 2 6 45 27 38 25 12 10 20 5 1 0 0 1 0 0 0331 0 1 1 0 ò O'Brien 1-1 1-2 0-2 0-0 0-0-0 2 2 3 0 0 0 0 1 Rhodes 3-5-8 Team 1-1-1 22-47 46.8 10-23 43.5 26 56 12 25 2-5 40.0 Totals 7-26 33 Marquett FG O-D-REE S MIN 1-5 3-6 5-14 0-0 7-3-10 Barro 2-2 3-4 4 9 0 1 4 31 27 38 32 36 Lott 0-0 0 0 0 0 0 17 13 7 James 3-8 1-7 4-9 1-4-5 35 McNeal 5-16 3-13 1-5 0-1 0-1 0-1 1-3 2-4 1-4 4-0-4 3 6 Matthews 0-4 2-3-5 2-3-5 3-2-5 1-1-2 1-0-1 0-1-1 0-0-0 Fitzgerald Cubillan Burke Blackledge 25 18 2 1-5 0-1 0-0 0-0 0-0 3-6 0-0 0-0 0 0 0 0 1-2 0-0 0 0 0 Hayward 2 0 0 Kinsella 0-0 0-0 0-0 0-1-1 1-1-2 0 0 0 1 Team 19-65 29.2 5-25 16-31 20.0 51.6 14 59 10 13 2 12 225 Totals 22-19 41 Officials: Mike Stuart, Sean Hull, Jeff Nichols Technical fouls: Idaho State-Bench. Attendance: 12,334 Score by Periods Idaho State OT

2nd 25 25 1st 28 28 Marguette

16/17 Marquette 87, Detroit 45

Game 3 • November 14, 2006 CBE Classic • Bradley Center • Milwaukee

MILWAUKEE (AP) — Wesley Matthews scored 15 points to help the No. 16 Golden Eagles beat Detroit 87-45 in the guarterfinals of the CBE Classic — one night after shooting 29.2 percent in an overtime victory over Idaho State

"We knew it was more of a mental thing," Matthews said. "It was a poor shooting performance. We had more confidence in ourselves shooting the ball tonight. We were still getting the same looks. We were just knocking them down.'

Dominic James led Marquette (3-0) with 20 points, and freshman Lazar Hayward added 14 points off the bench, as the Golden Eagles advanced to play Texas Tech in the CBE Classic semifinals in Kansas City.

James had five assists and four of Marquette's 17 steals. Marguette scored 34 points off turnovers — and tallied 27 fastbreak points to Detroit's none.

The Titans (1-1) had 27 turnovers en route to their worst defeat since 1980. Detroit has lost games by 43 points three times, the last time a 98-55 loss to lowa on Dec. 1, 1980.

"A lot of things we get in transition are created from our defense," James said. "We did a great job getting into the open floor. It opened it up for us offensively."

Ryvon Covile led Detroit with 15 points and 12 rebounds.

Detroit never led and trailed 46-22 at halftime, as Marguette raced to an early 18-8 lead and finished the first half on a 10-0 run. The Golden Eagles shot 59.3 percent in the first half and 55.2 percent for the game, including 10-of-19 from three-point range. Detroit got no closer than 19 points in the second half.

16/17 Marquette 87, Detroit 45

Detroit	FG	3P	FT	O-D-REB	PF	TP	Α	TO	В	S	MIN
Hayes f	2-2	0-0	0-0	0-3-3	4	4	1	2	0	0	25
Covile c	6-16	0-0	3-3	4-8-12	4	15	1	2	3	1	33
Abdur-Rahim g	1-2	0-0	0-0	1-0-1	1	2	0	1	0	0	12
Cotton g	3-7	1-1	4-9	1-0-1	1	11	1	4	0	1	34
Goode g	1-2	1-2	1-2	1-1-2	1	4	1	3	0	0	21
Bell	1-4	0-2	0-0	0-0-0	2	2	2	3	0	0	13
Hartfield	0-0	0-0	0-0	0-0-0	0	0	0	0	0	0	1
Everingham	1-2	1-2	0-0	0-4-4	2	3	0	0	1	0	9
Jokic	0-4	0-3	0-1	1-0-1	3	0	1	6	0	2	16
Stephens	1-3	0-0	0-0	0-0-0	0	2	1	2	0	0	9
Payne	0-1	0-0	0-0	1-0-1	1	0	0	4	0	0	11
Sample	0-0	0-0	0-0	0-0-0	0	0	0	0	1	0	4
Washington	1-1	0-0	0-1	1-0-1	1	2	0	0	0	1	12
Team				1-3-4							
Totals	17-44	3-10	8-16	11-19	20	45	8	27	5	5	199
	38.6	30.0	50.0	30							
Marquette	FG	3P	FT	O-D-REB	PF	TP	А	TO	В	S	MIN
Marquette Barro f	FG 2-3	3P 0-0	FT 4-4	0-D-REB 1-5-6	PF 3	TP 8	A 1	T0 1	B 3	S 1	MIN 30
									-	-	_
Barro f Lott f	2-3	0-0 0-0 2-5	4-4 1-2 2-4	1-5-6 2-0-2 0-2-2	3 4 1	8 3 20	1 0 5	1 1 0	3 0 0	1 1 4	30 18 29
Barro f Lott f James g	2-3 1-4	0-0 0-0	4-4 1-2	1-5-6 2-0-2	3	8 3 20 7	1	1 1 0 3	3 0 0 2	1 1 4 3	30 18 29 27
Barro f Lott f James g McNeal g Matthews g	2-3 1-4 8-15 3-8 6-9	0-0 0-0 2-5 1-3 3-4	4-4 1-2 2-4 0-1 0-0	1-5-6 2-0-2 0-2-2 0-2-2 2-6-8	3 4 1 3 1	8 3 20 7 15	1 0 5 7 1	1 1 0 3 0	3 0 0 2 0	1 1 4 3 1	30 18 29 27 24
Barro f Lott f James g McNeal g Matthews g Fitzgerald	2-3 1-4 8-15 3-8 6-9 1-1	0-0 0-0 2-5 1-3 3-4 0-0	4-4 1-2 2-4 0-1 0-0 0-0	1-5-6 2-0-2 0-2-2 0-2-2 2-6-8 1-0-1	3 4 1 3 1 2	8 3 20 7 15 2	1 0 5 7 1	1 1 0 3 0 1	3 0 2 0 0	1 1 4 3 1 1	30 18 29 27 24 12
Barro f Lott f James g McNeal g Matthews g Fitzgerald Cubillan	2-3 1-4 8-15 3-8 6-9 1-1 3-5	0-0 0-0 2-5 1-3 3-4 0-0 2-3	4-4 1-2 2-4 0-1 0-0 0-0 2-2	1-5-6 2-0-2 0-2-2 0-2-2 2-6-8 1-0-1 0-0-0	3 4 1 3 1 2 2	8 3 20 7 15 2 10	1 0 5 7 1 1 2	1 1 0 3 0 1 2	3 0 2 0 0 0 0	1 4 3 1 1 0	30 18 29 27 24 12 20
Barro f Lott f James g McNeal g Matthews g Fitzgerald Cubillan Burke	2-3 1-4 8-15 3-8 6-9 1-1 3-5 0-0	0-0 0-0 2-5 1-3 3-4 0-0 2-3 0-0	4-4 1-2 2-4 0-1 0-0 0-0 2-2 0-0	1-5-6 2-0-2 0-2-2 2-6-8 1-0-1 0-0-0 0-0-0	3 4 1 3 1 2 2 0	8 3 20 7 15 2 10 0	1 0 5 7 1 1 2 0	1 1 3 0 1 2 0	3 0 2 0 0 0 2 0 0 2	1 4 3 1 1 0 0	30 18 29 27 24 12 20 4
Barro f Lott f James g McNeal g Mathews g Fitzgerald Cubillan Burke Blackledge	2-3 1-4 8-15 3-8 6-9 1-1 3-5 0-0 3-4	0-0 0-0 2-5 1-3 3-4 0-0 2-3 0-0 0-0	4-4 1-2 2-4 0-1 0-0 0-0 2-2 0-0 0-0 0-0	1-5-6 2-0-2 0-2-2 2-6-8 1-0-1 0-0-0 0-0-0 1-1-2	3 4 1 3 1 2 2 0 1	8 3 20 7 15 2 10 0 6	1 0 5 7 1 1 2 0 0	1 1 3 0 1 2 0 1	3 0 2 0 0 2 0 0 2 1	1 4 3 1 0 0 2	30 18 29 27 24 12 20 4 14
Barro f Lott f James g McNeal g Matthews g Fitzgerald Cubillan Burke Blackledge Hayward	2-3 1-4 8-15 3-8 6-9 1-1 3-5 0-0 3-4 5-8	0-0 0-0 2-5 1-3 3-4 0-0 2-3 0-0 0-0 2-4	4-4 1-2 2-4 0-1 0-0 0-0 2-2 0-0 0-0 2-2	1-5-6 2-0-2 0-2-2 2-6-8 1-0-1 0-0-0 0-0-0 1-1-2 1-2-3	3 4 1 3 1 2 2 0 1 1	8 3 20 7 15 2 10 0 6 14	1 0 5 7 1 1 2 0 0 0	1 0 3 0 1 2 0 1 1	3 0 2 0 0 2 0 0 2 1 0	1 4 3 1 0 2 4	30 18 29 27 24 12 20 4 14 17
Barro f Lott f James g McNeal g Matthews g Fitzgerald Cubillan Burke Blackledge Hayward Kinsella	2-3 1-4 8-15 3-8 6-9 1-1 3-5 0-0 3-4 5-8 0-0	0-0 0-0 2-5 1-3 3-4 0-0 2-3 0-0 0-0 2-4 0-0	4-4 1-2 2-4 0-1 0-0 0-0 2-2 0-0 0-0 2-2 0-0	1-5-6 2-0-2 0-2-2 2-6-8 1-0-1 0-0-0 0-0-0 1-1-2 1-2-3 0-1-1	3 4 1 3 1 2 2 0 1 1 0	8 3 20 7 15 2 10 0 6 14 0	1 0 5 7 1 1 2 0 0 0 0	1 0 3 0 1 2 0 1 1 0	3 0 2 0 0 2 0 0 2 1 0 0 2	1 4 3 1 0 2 4 0	30 18 29 27 24 12 20 4 14 17 3
Barro f Lott f James g McNeal g Matthews g Fitzgerald Cubillan Burke Blackledge Hayward Kinsella Brice	2-3 1-4 8-15 3-8 6-9 1-1 3-5 0-0 3-4 5-8 0-0 0-1	0-0 0-0 2-5 1-3 3-4 0-0 2-3 0-0 0-0 2-4 0-0 0-0 0-0	4-4 1-2 2-4 0-1 0-0 0-0 2-2 0-0 0-0 2-2 0-0 0-0 2-2 0-0 0-0	1-5-6 2-0-2 0-2-2 2-6-8 1-0-1 0-0-0 0-0-0 1-1-2 1-2-3 0-1-1 0-0-0	3 4 1 3 1 2 2 0 1 1 0 1	8 3 20 7 15 2 10 0 6 14 0 0	1 0 5 7 1 1 2 0 0 0 0 0	1 0 3 0 1 2 0 1 1 0 1	3 0 2 0 0 2 0 0 2 1 0 0 0 2	1 4 3 1 1 0 0 2 4 0 0	30 18 29 27 24 12 20 4 14 17 3 1
Barro f Lott f James g McNeal g Matthews g Fitzgerald Cubillan Burke Blackledge Hayward Kinsella Brice Kuphall	2-3 1-4 8-15 3-8 6-9 1-1 3-5 0-0 3-4 5-8 0-0	0-0 0-0 2-5 1-3 3-4 0-0 2-3 0-0 0-0 2-4 0-0	4-4 1-2 2-4 0-1 0-0 0-0 2-2 0-0 0-0 2-2 0-0	1-5-6 2-0-2 0-2-2 2-6-8 1-0-1 0-0-0 0-0-0 1-1-2 1-2-3 0-1-1 0-0-0 0-1-1	3 4 1 3 1 2 2 0 1 1 0	8 3 20 7 15 2 10 0 6 14 0	1 0 5 7 1 1 2 0 0 0 0	1 0 3 0 1 2 0 1 1 0 1 0	3 0 2 0 0 0 2 0 0 0 2 1 0 0	1 4 3 1 0 2 4 0	30 18 29 27 24 12 20 4 14 17 3
Barro f Lott f James g McNeal g Mathews g Fitzgerald Cubillan Burke Blackledge Hayward Kinsella Brice Kuphall Team	2-3 1-4 8-15 3-8 6-9 1-1 3-5 0-0 3-4 5-8 0-0 0-1 0-0	0-0 0-0 2-5 1-3 3-4 0-0 2-3 0-0 2-3 0-0 0-0 2-4 0-0 0-0 0-0	4-4 1-2 2-4 0-1 0-0 0-0 2-2 0-0 0-0 2-2 0-0 0-0 2-2 0-0 0-0	1-5-6 2-0-2 0-2-2 2-6-8 1-0-1 0-0-0 0-0-0 1-1-2 1-2-3 0-1-1 0-0-0 0-1-1 1-1-2	3 4 1 3 1 2 2 0 1 1 0 1 0	8 3 20 7 15 2 10 0 6 14 0 2	1 0 5 7 1 1 2 0 0 0 0 0 0 0 0	1 0 3 0 1 2 0 1 1 0 1 0 2	3 0 2 0 0 0 2 1 0 0 0 0 0 0 0	1 1 4 3 1 1 0 0 2 4 0 0 0	30 18 29 27 24 12 20 4 14 17 3 1 1
Barro f Lott f James g McNeal g Matthews g Fitzgerald Cubillan Burke Blackledge Hayward Kinsella Brice Kuphall	2-3 1-4 8-15 3-8 6-9 1-1 3-5 0-0 3-4 5-8 0-0 0-1 0-0 32-58	0-0 0-0 2-5 1-3 3-4 0-0 2-3 0-0 0-0 2-4 0-0 0-0 0-0 0-0 0-0	4-4 1-2 2-4 0-1 0-0 0-0 2-2 0-0 0-0 2-2 0-0 0-0	1-5-6 2-0-2 0-2-2 2-6-8 1-0-1 0-0-0 0-0-0 1-1-2 1-2-3 0-1-1 0-0-0 0-1-1 1-1-2 9-21	3 4 1 3 1 2 2 0 1 1 0 1	8 3 20 7 15 2 10 0 6 14 0 0	1 0 5 7 1 1 2 0 0 0 0 0	1 0 3 0 1 2 0 1 1 0 1 0	3 0 2 0 0 2 0 0 2 1 0 0 0 2	1 1 4 3 1 1 0 0 2 4 0 0 0	30 18 29 27 24 12 20 4 14 17 3 1
Barro f Lott f James g McNeal g Mathews g Fitzgerald Cubillan Burke Blackledge Hayward Kinsella Brice Kuphall Team	2-3 1-4 8-15 3-8 6-9 1-1 3-5 0-0 3-4 5-8 0-0 0-1 0-0	0-0 0-0 2-5 1-3 3-4 0-0 2-3 0-0 2-3 0-0 0-0 2-4 0-0 0-0 0-0	4-4 1-2 2-4 0-1 0-0 0-0 2-2 0-0 0-0 2-2 0-0 0-0 2-2 0-0 0-0	1-5-6 2-0-2 0-2-2 2-6-8 1-0-1 0-0-0 0-0-0 1-1-2 1-2-3 0-1-1 0-0-0 0-1-1 1-1-2	3 4 1 3 1 2 2 0 1 1 0 1 0	8 3 20 7 15 2 10 0 6 14 0 2	1 0 5 7 1 1 2 0 0 0 0 0 0 0 0	1 0 3 0 1 2 0 1 1 0 1 0 2	3 0 2 0 0 0 2 1 0 0 0 0 0 0 0	1 1 4 3 1 1 0 0 2 4 0 0 0	30 18 29 27 24 12 20 4 14 17 3 1 1

Officials: Mike Stuart, Sean Hull, Jeff Nichols tendance: 12339

Score by F	Periods	1st	2nd	Total
Detroit		22	23	45
Marguette		46	41	87

16/17 Marguette 76, Hillsdale Coll. 66 FG

Hillsdale

Homan	f	7-12	4-7	0-0	3-5-8	3	18	3	5	0	1	35
Taylor	f	4-8	0-0	0-1	1-0-1	4	8	1	0	0	0	30
Gugino	f	4-8	1-3	3-5	1-4-5	2 3 2 2 2	12	3	5	2	0	31
Powell	g	3-7	0-3	0-0	0-3-3	3	6	3	6	1	0	37
Worst	ġ	1-5	0-2	4-6	0-0-0	2	6	0	1	0	2	20
Jennings		0-5	0-2	4-4	0-1-1	2	4	0	0	0	1	13
Steward		3-5	2-4	0-0	0-1-1		8	1	0	0	1	18
Farr		2-4	0-0	0-0	0-2-2	5	4	1	2	1	0	14
Weaver		0-0	0-0	0-0	0-1-1	1	0	1	1	0	0	2
Team					3-3-6							
Totals		24-54	7-21	11-16	8-20	24	66	13	20	4	5	200
		44.4	33.3	68.8	28							
Marquette		FG	3P	FT	O-D-REB	PF	TP	А	TO	В	S	MIN
Barro	f	4-7	0-0	0-0	3-4-7	0	8	0	2	0	3	26
.ott	f	4-5	0-0	3-4	0-6-6	3	11	0	1	0	0	18
lames	g	3-15	0-1	7-8	0-1-1	2	13	4	2	0	4	30
VicNeal	ğ	7-22	0-5	5-7	4-3-7	2	19	4	5	1	3	35
Natthews	ğ	1-5	0-1	4-7	2-5-7	5 2 2	6	2	4	0	0	28
Fitzgerald	Ť.	2-2	1-1	0-0	3-1-4	2	5	3	2	0	0	19
Cubillan		2-3	1-2	0-1	1-1-2	2	5	1	0	2	1	19
Burke		1-1	0-0	0-0	1-1-2	0	2	0	0	0	0	6
Blackledge		0-0	0-0	1-4	0-1-1	1	1	0	0	0	0	3
Hayward		3-5	0-0	0-0	2-3-5	2	6	0	0	0	1	16
Team					4-0-4							
Totals		27-65	2-10	20-31	20-26	19	76	14	16	3	12	200
		41.5	20.0	64.5	46							
Officiale Ter	:											
Officials: Teo Attendance:			nn iviay	L ,prod	onn Gailne	у						
attendunice.	12,											
C 1 D		1.	1st	2nd	Total							
Score by Pe	erio	as										
Score by Pe Hillsdale Col Marguette	e rio II.	as	36 32	30 44	66 76							



16/17 Marguette 95, Eastern Michigan 62 Game 4 • November 18, 2006 Bradlev Center • Milwaukee

MILWAUKEE (AP) — Marquette overwhelmed Eastern Michigan with another impressive display of long-distance shooting.

Dominic James scored 17 points and the 16th-ranked Golden Eagles made 13 of 27 three-pointers in a 95-62 win Saturday.

Wesley Matthews added 15 points and James also had six assists for Marquette (4-0), which went 10-for-19 from beyond the arc in an 87-45 victory over Detroit on Tuesday.

"We moved the ball well," Marguette coach Tom Crean said. "A lot of guys were in the action and a lot of guys did good things."

Devon Dumes led Eastern Michigan with 16 points.

Marquette, which missed its first eight three-point attempts, closed the first half by hitting 5-of-6 from behind the arc to build a 44-32 lead.

The Golden Eagles, who didn't score until Jerel McNeal's baseline drive and dunk with 15:44 left in the first half, put together a 7-0 run to erase an early four-point deficit. James fed them into 27 points, and got 22 points on fast breaks. Matthews for a dunk and Ousmane Barro for a layup during the surge.

Eastern Michigan (1-3) closed to 16-15, but Marguette responded with an 11-0 spurt.

Marquette forced 26 Eastern Michigan turnovers, which translated into 32 points. The Golden Eagles finished with 11 blocked shots and 14 steals.

"That's been the focus for us," McNeal said of the team's defense. "Coach said we have to get up and pressure guys and try for Marquette, which got seven assists from McNeal and six against teams ranked in the top 10. to force turnovers."

13/17 Marguette 87, Texas Tech 72 Game 5 • November 20, 2006

CBE Classic • Municipal Auditorium • Kansas City, Mo.

KANSAS CITY, Mo. (AP) - No. 13 Marquette put on a transition clinic in the first half Monday night, taking advantage of Texas Tech's early turnover problems on its way to an 87-72 victory in the semifinals of CBE Classic.

Wesley Matthews scored 20 points and Jerel McNeal college basketball's elite? matched his career high with 19 for the Golden Eagles, who kept Texas Tech coach Bob Knight at 873 victories.

He remained three short of tying Adolph Rupp for second place on the career list and seven shy of breaking Dean Smith's record of 879. "I think our main problem tonight was that we ran into a better team than us," Knight said. "They showed it from the beginning. They jumped all over us."

Smith attended Monday night's game, one day after Knight watched Smith's induction into the first class of the National Collegiate Basketball Hall of Fame.

The Golden Eagles (5-0) forced 18 turnovers, converting

"That's the kind of game we play," Matthews said. "We practice it. We drill it. That's when we're at our best, getting a rebound or a turnover and running."

Marquette will face No. 9 Duke in Tuesday night's championship game. The Blue Devils beat Air Force 71-56 in an earlier semifinal. The Red Raiders (4-1) will play the Falcons for third place, also on Tuesday.

Dominic James had 16 points and David Cubillan added 11 from Matthews.

FT O-D-REB PF TP

7 0 16

0

0

A TO B S MIN

0

0

14 18 0 11 200

13/17 Marguette 73, 9/8 Duke 62

Game 6 • November 21, 2006 CBE Classic • Municipal Auditorium • Kansas City, Mo.

KANSAS CITY, Mo. (AP) — Tom Crean has guided Marquette to consecutive wins over teams coached by Bob Knight and Mike Krzyzewski the past two nights.

Think the Golden Eagles — and their coach — belong among

Dominic James scored a season-high 25 points and led a late surge to help No. 13 Marquette beat No. 9 Duke 73-62 on Tuesday night in the championship game of the CBE Classic.

The Golden Eagles turned 19 Duke turnovers into 25 points, one night after scoring 27 points off turnovers in an 87-72 victory over Texas Tech.

"Beating Bobby Knight and Mike Krzyzewski — to win validates our hard work," said Crean, who has averaged 20 wins in seven seasons at Marguette, including a Final Four berth in 2003. "To play against great coaches and great programs, to cut down the nets and be able to raise this championship banner at our arena will bring memories that will last forever."

They probably wouldn't have been possible if not for James, Marquette's gritty sophomore guard.

With the game tied at 56 and 6:23 to go, he scored 10 points in a span of less than 2 1/2 minutes. James was fouled connecting on a fall-away jumper with 3:57 left, and after he made the free throw Marguette (6-0) led 67-58.

The Blue Devils (4-1) could not mount a rally over the final couple of minutes, giving Crean his seventh win in 18 games

16/17 Marquette 95, Eastern Michigan 62

Eastern Mic	h.F0	G 3P	FT (D-D-RE	B PF	TP	А	TO	В	S	MIN		Marguette		FG	3P	FT	O-D-REB	PF
Banjanin	f	0-0	0-0	0-0	0-2-2	0	0	3	1	0	1	19	Barro	f	3-4	0-0	1-2	3-4-7	3
Bowdry	f	3-12	1-1	0-1	4-4-8	3	7	õ	3	õ	ò	29	Lott	f	0-0	0-0	0-0	1-1-2	ŏ
Dodd	ċ	1-6	0-0	1-3	2-1-3	1	3	ĭ	1	6	ŏ	19	James	ġ	7-15	1-6	1-4	1-0-1	3
Medlock	g	3-7	1-2	1-2	0-4-4	0	8	1	8	0	3	25	McNeal	g	7-14	2-7	3-3	1-6-7	4
Bunkley	q	2-10	0-5	3-3	1-2-3	2	7	1	1	õ	2	26	Matthews	q	7-11	1-2	5-8	0-4-4	1
Dumes	9	6-12	4-7	0-0	2-1-3	4	16	1	5	ō	1	18	Fitzgerald	9	2-3	1-2	0-0	2-1-3	3
Ford	0	0-0	0-0	0-0	0-0-0	Ó	0	Ó	Ō	ō	3		Cubillan		4-6	3-5	0-0	1-4-5	2
Freer		1-3	0-1	1-1	0-2-2	2	3	1	2	Ō	Ō	9	Burke		2-2	0-0	0-0	2-1-3	2
Axon		3-5	2-3	0-0	0-1-1	2	8	2	2	0	0	19	Blackledge		1-1	0-0	0-0	1-0-1	0
Cashen		0-3	0-1	3-4	3-3-6	4	3	0	0	1	2	22	Hayward		1-6	0-4	1-2	1-5-6	3
Gay		0-1	0-1	3-4	0-0-0	2	3	0	3	0	0	5	Totals		34-62	8-26	11-19	13-26	21
Knaub		1-1	0-0	2-2	0-0-0	2	4	0	0	0	0	6	Totals		54.8	30.8	57.9	39	21
Team					3-4-7										54.0	50.0	57.7	57	
Totals		20-60	8-21	14-20	15-24	22	62	10	26	7	9	200	Texas Tech		FG	3P	FT	O-D-REB	PF
		33.3	38.1	75.0	39								Plefka	f	2-2	2-2	0-0	0-3-3	1
													Rizvic	c	2-9	0-0	3-4	2-1-3	2
Marquette		FG	3P	FT	O-D-REB	PF	TP	Α	TO	В	S	MIN	Zeno	g	1-2	0-0	0-1	0-0-0	2
Barro	f	1-2	0-0	2-2	0-4-4	3	4	0	1	3	0	17	Jackson	ğ	4-11	2-3	4-5	1-5-6	1
1.11						1			1	2	2	17	Burgess		1-5	1-1		4 0 4	3
Lott	f	1-3	0-0	2-2	1-2-3		4	1		2	3			q	1-0	1-1	5-6	1-0-1	
James		1-3 6-11	0-0 3-6	2-2 2-4	1-2-3 1-1-2	3	4 17	6	4	0	3	25	Valentine	y	7-11	3-7	5-6 0-0	0-1-1	3
	ġ													g					
James		6-11	3-6	2-4	1-1-2	3	17	6	4	0	3	25	Valentine	y	7-11	3-7	0-0	0-1-1	3
James McNeal	g g	6-11 2-9	3-6 1-4	2-4 4-6 3-3 2-2	1-1-2 1-7-8 0-2-2 1-2-3	3	17 9 15 12	6 3 3 0	4 4	0 2	3 3	25 28	Valentine Mitchell	y	7-11 1-1 1-2 1-1	3-7 0-0	0-0 0-0	0-1-1 0-1-1	3 1 3 0
James McNeal Matthews	g g	6-11 2-9 5-8 4-9 3-4	3-6 1-4 2-4	2-4 4-6 3-3 2-2 1-2	1-1-2 1-7-8 0-2-2 1-2-3 0-1-1	3 3 1 1	17 9 15 12 10	6 3 3 0 5	4 4 2	0 2 1 0 0	3 3 2	25 28 28 24 16	Valentine Mitchell White	y	7-11 1-1 1-2	3-7 0-0 0-0 0-0 0-0	0-0 0-0 1-4 0-0 0-0	0-1-1 0-1-1 1-3-4 1-1-2 0-0-0	3 1 3
James McNeal Matthews Fitzgerald	g g	6-11 2-9 5-8 4-9	3-6 1-4 2-4 2-5	2-4 4-6 3-3 2-2	1-1-2 1-7-8 0-2-2 1-2-3	3 3 1 1	17 9 15 12	6 3 3 0	4 4 2 1	0 2 1 0	3 3 2 2	25 28 28 24	Valentine Mitchell White Voskuil	y	7-11 1-1 1-2 1-1	3-7 0-0 0-0 0-0	0-0 0-0 1-4 0-0	0-1-1 0-1-1 1-3-4 1-1-2	3 1 3 0
James McNeal Matthews Fitzgerald Cubillan	g g	6-11 2-9 5-8 4-9 3-4 1-2 4-8	3-6 1-4 2-4 2-5 3-4 0-0 0-0	2-4 4-6 3-3 2-2 1-2 1-3 0-1	1-1-2 1-7-8 0-2-2 1-2-3 0-1-1 2-0-2 3-4-7	3 3 1 1	17 9 15 12 10 3 8	6 3 3 0 5	4 4 2 1 1	0 2 1 0 0	3 3 2 2 0	25 28 24 16 12 13	Valentine Mitchell White Voskuil Prince	y	7-11 1-1 1-2 1-1 1-2 0-1 1-2	3-7 0-0 0-0 0-0 0-0 0-1 0-1	0-0 0-0 1-4 0-0 0-0	0-1-1 0-1-1 1-3-4 1-1-2 0-0-0 0-1-1 1-2-3	3 1 3 0 2
James McNeal Matthews Fitzgerald Cubillan Burke	g g	6-11 2-9 5-8 4-9 3-4 1-2	3-6 1-4 2-4 2-5 3-4 0-0	2-4 4-6 3-3 2-2 1-2 1-3 0-1 1-2	1-1-2 1-7-8 0-2-2 1-2-3 0-1-1 2-0-2 3-4-7 4-4-8	3 3 1 1 3	17 9 15 12 10 3	6 3 3 0 5 0	4 4 2 1 1 0	0 2 1 0 0 1	3 2 2 0 0	25 28 28 24 16 12	Valentine Mitchell White Voskuil Prince Ogden	y	7-11 1-1 1-2 1-1 1-2 0-1	3-7 0-0 0-0 0-0 0-0 0-1	0-0 0-0 1-4 0-0 0-0 0-0	0-1-1 0-1-1 1-3-4 1-1-2 0-0-0 0-1-1 1-2-3 0-0-0	3 1 3 0 2 0
James McNeal Matthews Fitzgerald Cubillan Burke Blackledge	g g	6-11 2-9 5-8 4-9 3-4 1-2 4-8	3-6 1-4 2-4 2-5 3-4 0-0 0-0	2-4 4-6 3-3 2-2 1-2 1-3 0-1	1-1-2 1-7-8 0-2-2 1-2-3 0-1-1 2-0-2 3-4-7 4-4-8 0-0-0	3 3 1 1 3 1	17 9 15 12 10 3 8 13 0	6 3 0 5 0 2	4 4 2 1 1 0	0 2 1 0 0 1 0	3 2 2 0 0 0	25 28 24 16 12 13	Valentine Mitchell White Voskuil Prince Ogden Suljagic	y	7-11 1-1 1-2 1-1 1-2 0-1 1-2	3-7 0-0 0-0 0-0 0-0 0-1 0-1	0-0 0-0 1-4 0-0 0-0 0-0 3-6	0-1-1 0-1-1 1-3-4 1-1-2 0-0-0 0-1-1 1-2-3	3 1 3 0 2 0 3
James McNeal Matthews Fitzgerald Cubillan Burke Blackledge Hayward Brice Kuphall	g g	6-11 2-9 5-8 4-9 3-4 1-2 4-8 5-12	3-6 1-4 2-4 2-5 3-4 0-0 0-0 2-4	2-4 4-6 3-3 2-2 1-2 1-3 0-1 1-2	1-1-2 1-7-8 0-2-2 1-2-3 0-1-1 2-0-2 3-4-7 4-4-8 0-0-0 0-0-0	3 3 1 1 3 1 0	17 9 15 12 10 3 8 13	6 3 3 0 5 0 2 1	4 4 2 1 1 0 0	0 2 1 0 1 0 1 0 2	3 2 2 0 0 0 1	25 28 24 16 12 13 14	Valentine Mitchell White Voskuil Prince Ogden Suljagic Dora	g	7-11 1-1 1-2 1-1 1-2 0-1 1-2	3-7 0-0 0-0 0-0 0-0 0-1 0-1	0-0 0-0 1-4 0-0 0-0 0-0 3-6	0-1-1 0-1-1 1-3-4 1-1-2 0-0-0 0-1-1 1-2-3 0-0-0	3 1 3 0 2 0 3
James McNeal Matthews Fitzgerald Cubillan Burke Blackledge Hayward Brice	g g	6-11 2-9 5-8 4-9 3-4 1-2 4-8 5-12 0-1	3-6 1-4 2-4 2-5 3-4 0-0 0-0 2-4 0-0	2-4 4-6 3-3 2-2 1-2 1-3 0-1 1-2 0-0	1-1-2 1-7-8 0-2-2 1-2-3 0-1-1 2-0-2 3-4-7 4-4-8 0-0-0	3 3 1 1 3 1 0 0	17 9 15 12 10 3 8 13 0	6 3 0 5 0 2 1 0	4 4 2 1 1 0 0 1 0	0 2 1 0 1 0 2 0 2 0	3 2 2 0 0 0 1 0	25 28 24 16 12 13 14 1	Valentine Mitchell White Voskuil Prince Ogden Suljagic Dora Team	g	7-11 1-1 1-2 1-1 1-2 0-1 1-2 2-3	3-7 0-0 0-0 0-0 0-0 0-1 0-1 0-1	0-0 0-0 1-4 0-0 0-0 0-0 3-6 0-0	0-1-1 0-1-1 1-3-4 1-1-2 0-0-0 0-1-1 1-2-3 0-0-0 1-2-3	3 1 3 0 2 0 3 0
James McNeal Matthews Fitzgerald Cubillan Burke Blackledge Hayward Brice Kuphall	g g	6-11 2-9 5-8 4-9 3-4 1-2 4-8 5-12 0-1	3-6 1-4 2-4 2-5 3-4 0-0 0-0 2-4 0-0	2-4 4-6 3-3 2-2 1-2 1-3 0-1 1-2 0-0	1-1-2 1-7-8 0-2-2 1-2-3 0-1-1 2-0-2 3-4-7 4-4-8 0-0-0 0-0-0	3 3 1 1 3 1 0 0	17 9 15 12 10 3 8 13 0	6 3 0 5 0 2 1 0	4 4 2 1 1 0 0 1 0	0 2 1 0 0 1 0 2 0 0	3 2 2 0 0 0 1 0 0	25 28 24 16 12 13 14 1	Valentine Mitchell White Voskuil Prince Ogden Suljagic Dora Team	y	7-11 1-1 1-2 1-1 1-2 0-1 1-2 2-3 24-52	3-7 0-0 0-0 0-0 0-0 0-1 0-1 0-1 8-16	0-0 0-0 1-4 0-0 0-0 0-0 3-6 0-0 16-26	0-1-1 0-1-1 1-3-4 1-1-2 0-0-0 0-1-1 1-2-3 0-0-0 1-2-3 8-20	3 1 3 0 2 0 3 0
James McNeal Matthews Fitzgerald Cubillan Burke Blackledge Hayward Brice Kuphall Team	g g	6-11 2-9 5-8 4-9 3-4 1-2 4-8 5-12 0-1 0-0	3-6 1-4 2-4 2-5 3-4 0-0 0-0 2-4 0-0 0-0	2-4 4-6 3-3 2-2 1-2 1-3 0-1 1-2 0-0 0-0	1-1-2 1-7-8 0-2-2 1-2-3 0-1-1 2-0-2 3-4-7 4-4-8 0-0-0 0-0-0 4-2-6	3 3 1 1 3 1 0 0	17 9 15 12 10 3 8 13 0	6 3 3 0 5 0 2 1 0 1	4 4 2 1 1 0 0 1 0 1	0 2 1 0 0 1 0 2 0 0	3 2 2 0 0 0 1 0 0	25 28 24 16 12 13 14 5	Valentine Mitchell White Voskuil Prince Ogden Suljagic Dora Team		7-11 1-1 1-2 1-1 1-2 0-1 1-2 2-3 24-52 46.2	3-7 0-0 0-0 0-0 0-1 0-1 0-1 8-16 50.0	0-0 0-0 1-4 0-0 0-0 0-0 3-6 0-0 16-26 61.5	0-1-1 0-1-1 1-3-4 1-1-2 0-0-0 0-1-1 1-2-3 0-0-0 1-2-3 8-20 28	3 1 3 0 2 0 3 0 21
James McNeal Matthews Fitzgerald Cubillan Burke Blackledge Hayward Brice Kuphall Team	g g	6-11 2-9 5-8 4-9 3-4 1-2 4-8 5-12 0-1 0-0 32-69	3-6 1-4 2-4 2-5 3-4 0-0 0-0 2-4 0-0 0-0 13-27	2-4 4-6 3-3 2-2 1-2 1-3 0-1 1-2 0-0 0-0 0-0	1-1-2 1-7-8 0-2-2 1-2-3 0-1-1 2-0-2 3-4-7 4-4-8 0-0-0 0-0-0 4-2-6 17-29	3 3 1 1 3 1 0 0	17 9 15 12 10 3 8 13 0	6 3 3 0 5 0 2 1 0 1	4 4 2 1 1 0 0 1 0 1	0 2 1 0 0 1 0 2 0 0	3 2 2 0 0 0 1 0 0	25 28 24 16 12 13 14 5	Valentine Mitchell White Voskuil Prince Ogden Suljagic Dora Team Totals	ggie	7-11 1-1 1-2 1-1 1-2 0-1 1-2 2-3 24-52 46.2	3-7 0-0 0-0 0-0 0-1 0-1 0-1 8-16 50.0	0-0 0-0 1-4 0-0 0-0 0-0 3-6 0-0 16-26 61.5	0-1-1 0-1-1 1-3-4 1-1-2 0-0-0 0-1-1 1-2-3 0-0-0 1-2-3 8-20 28	3 1 3 0 2 0 3 0 21

Officials: Tim Higgins, J.D. Collins, William Laubenstein Attendance: 12,978

Score by Periods	1st	2nd	Total	
Eastern Michigan	32	30	62	
Marquette	44	51	95	
Marquette	44	JI	75	

McNeal Matthews Fitzgerald Cubillan Burke Blackledge Hayward Totals	g	7-14 7-11 2-3 4-6 2-2 1-1 1-6 34-62	2-7 1-2 3-5 0-0 0-0 0-4 8-26	3-3 5-8 0-0 0-0 0-0 0-0 1-2 11-19 57.9	1-6-7 0-4-4 2-1-3 1-4-5 2-1-3 1-0-1 1-5-6 13-26 39	4 1 2 2 0 3 21	19 20 5 11 4 2 3 87	7 6 1 2 0 0 18	4 5 0 1 0 0 3 19	0 0 0 1 0 2
Texas Tech		54.8 FG	30.8 3P	57.9 FT	0-D-REB	PF	TP	A	TO	E
Plefka	f	2-2	2-2	0-0	0-3-3	1	6	1	2	C
Rizvic	С	2-9	0-0	3-4	2-1-3	2	7	0	3	0
Zeno	g	1-2	0-0	0-1	0-0-0	2 2	2	1	3 2	0
Jackson	ğ	4-11	2-3	4-5	1-5-6	1	14	2	1	0
Burgess	ğ	1-5	1-1	5-6	1-0-1	3 3	8	1	2 3	0
Valentine		7-11	3-7	0-0	0-1-1		17	3		0
Mitchell		1-1	0-0	0-0	0-1-1	1	2	0	1	C
White		1-2	0-0	1-4	1-3-4	3	2 3 2 2	2	2	C
Voskuil		1-1	0-0	0-0	1-1-2	0	2	1	0	C
Prince		1-2	0-0	0-0	0-0-0	2		1	1	C
Ogden		0-1	0-1	0-0	0-1-1	0	0	1	0	C
Suljagic		1-2	0-1	3-6	1-2-3	3	5	0	0	C
Dora Team		2-3	0-1	0-0	0-0-0 1-2-3	0	4	1	1	C
T + 1		04.50	0.47	41.01	0.00	04	70		4.0	0

2nd 41 41

Total

87 72

1st

46 31

Score by Periods Marquette

Texas Tech

13/17 Marquette 87, Texas Tech 72

13/17 Marquette 73, 9/8 Duke 62

Duke		FG	3P	FT	O-D-REB	PF	TP	А	TO	В	S	MIN
McRoberts	f	4-16	0-1	7-8	2-6-8	4	15	4	3	2	0	35
Thomas Paulus	f	3-4 2-4	0-0 1-2	3-3 2-2	3-4-7 0-0-0	3 5	9 7	0 2	1	0 0	1	29 32
Nelson	g g	5-12	3-5	0-0	3-2-5	2	13	2	5	0	0	37
Scheyer	g	0-5	0-3	3-3	0-1-1	1	3	1	1	Ő	0	30
Pocius	Ŭ	0-1	0-1	0-0	0-1-1	2	0	0	2	0	0	6
McClure		3-3	1-1	0-0	2-1-3	0	7 0	0	0	0	0	13
Henderson Zoubek		0-5 3-3	0-0	0-0 2-2	1-0-1 0-2-2	1	0	0	0	1	0	5 13
Team		3-3	0-0	2-2	3-5-8		0	U		'	0	15
Totals		20-53	5-13	17-18	14-22	19	62	9	19	3	5	200
		37.7	38.5	94.4	36							
Marquette		FG	3P	FT	O-D-REB	PF	TP	А	то	В	S	MIN
Marquette Barro	f	4-5	0-0	0-0	1-4-5	2	8	0	1	1	S 1	MIN 32
Barro Lott	f	4-5 0-1	0-0 0-0	0-0 0-0	1-4-5 0-0-0	2 4	8 0	0	1 0	1 1	1 0	32 6
Barro Lott James	f g	4-5 0-1 9-15	0-0 0-0 2-4	0-0 0-0 5-6	1-4-5 0-0-0 1-2-3	2 4 0	8 0 25	0 0 7	1 0 1	1 1 0	1 0 1	32 6 34
Barro Lott James McNeal	f g g	4-5 0-1 9-15 7-17	0-0 0-0 2-4 0-2	0-0 0-0 5-6 3-6	1-4-5 0-0-0 1-2-3 4-2-6	2 4 0	8 0 25 17	0 0 7 2	1 0 1 4	1 1 0 0	1 0 1 6	32 6 34 37
Barro Lott James McNeal Matthews	f g	4-5 0-1 9-15	0-0 0-0 2-4	0-0 0-0 5-6	1-4-5 0-0-0 1-2-3	2 4	8 0 25	0 0 7	1 0 1	1 1 0	1 0 1	32 6 34
Barro Lott James McNeal Matthews Fitzgerald Cubillan	f g g	4-5 0-1 9-15 7-17 2-9 3-7 1-3	0-0 0-0 2-4 0-2 1-2 1-3 1-3	0-0 0-0 5-6 3-6 3-4 1-3 2-3	1-4-5 0-0-0 1-2-3 4-2-6 2-2-4 3-2-5 0-1-1	2 4 0 2 2 2	8 0 25 17 8 8 5	0 0 7 2 0 0 0	1 0 1 4 1 0 1	1 1 0 0 0 0 0	1 0 1 6 1 1 0	32 6 34 37 30 22 19
Barro Lott James McNeal Matthews Fitzgerald Cubillan Burke	f g g	4-5 0-1 9-15 7-17 2-9 3-7 1-3 0-0	0-0 0-0 2-4 0-2 1-2 1-3 1-3 0-0	0-0 0-0 5-6 3-6 3-4 1-3 2-3 0-0	1-4-5 0-0-0 1-2-3 4-2-6 2-2-4 3-2-5 0-1-1 0-2-2	2 4 0 2 2 2 2 2 3	8 0 25 17 8 8 5 0	0 0 7 2 0 0 0 0	1 0 1 4 1 0 1 0	1 1 0 0 0 0 0 0 0	1 0 1 6 1 1 0 0	32 6 34 37 30 22 19 8
Barro Lott James McNeal Matthews Fitzgerald Cubillan Burke Blackledge	f g g	4-5 0-1 9-15 7-17 2-9 3-7 1-3 0-0 0-0	0-0 0-0 2-4 0-2 1-2 1-3 1-3 0-0 0-0	0-0 0-0 5-6 3-6 3-4 1-3 2-3 0-0 0-0	1-4-5 0-0-0 1-2-3 4-2-6 2-2-4 3-2-5 0-1-1 0-2-2 0-0-0	2 4 0 2 2 2 2 3 0	8 0 25 17 8 8 5 0 0	0 0 7 2 0 0 0 0 0 0	1 0 1 4 1 0 1 0 0	1 0 0 0 0 0 0 0 0	1 0 1 6 1 1 0 0 0	32 6 34 37 30 22 19 8 2
Barro Lott James McNeal Matthews Fitzgerald Cubillan Burke	f g g	4-5 0-1 9-15 7-17 2-9 3-7 1-3 0-0	0-0 0-0 2-4 0-2 1-2 1-3 1-3 0-0	0-0 0-0 5-6 3-6 3-4 1-3 2-3 0-0	1-4-5 0-0-0 1-2-3 4-2-6 2-2-4 3-2-5 0-1-1 0-2-2	2 4 0 2 2 2 2 2 3	8 0 25 17 8 8 5 0	0 0 7 2 0 0 0 0	1 0 1 4 1 0 1 0	1 1 0 0 0 0 0 0 0	1 0 1 6 1 1 0 0	32 6 34 37 30 22 19 8
Barro Lott James McNeal Matthews Fitzgerald Cubillan Burke Blackledge Hayward	f g g	4-5 0-1 9-15 7-17 2-9 3-7 1-3 0-0 0-0	0-0 0-0 2-4 0-2 1-2 1-3 1-3 0-0 0-0	0-0 0-0 5-6 3-6 3-4 1-3 2-3 0-0 0-0	1-4-5 0-0-0 1-2-3 4-2-6 2-2-4 3-2-5 0-1-1 0-2-2 0-0-0 1-1-2	2 4 0 2 2 2 2 3 0	8 0 25 17 8 8 5 0 0	0 0 7 2 0 0 0 0 0 0	1 0 1 4 1 0 1 0 0	1 0 0 0 0 0 0 0 0	1 0 1 6 1 1 0 0 0 0	32 6 34 37 30 22 19 8 2

Officials: Reggie Greenwood, Tim Nestor, Mike Eades Attendance: 8.381

Score b	y Periods	1st	2nd	Total	
Duke	, ,	32	30	62	
Marquet	te	34	39	73	

8/9 Marquette 65, Valparaiso 62 Game 7 • November 27, 2006

Athletics-Recreation Center • Valparaiso, Ind.

VALPARAISO, Ind. (AP) - Dominic James is making a habit of taking over late in the game for Marguette.

James scored Marguette's final 18 points, including a pair of three-pointers in the final minute - one with 3 seconds left to allow the Golden Eagles to escape with a 65-62 victory and keep the Crusaders from capturing their biggest victory since Bryce Drew hit the game-winning shot against Mississippi en route to advancing to the round of 16 in the NCAA tournament in 1998

After Valparaiso's Brandon McPherson tied the game at 59 on a 3-pointer with 21 seconds left, Marguette (7-0) called timeout with 13 seconds left. Marguette coach Tom Crean called two plays, both of which called for James to try to get the shot.

"Pretty much in those situations if we don't want him to take the ball then I should take him out. Because he's going to shoot the ball," Crean said.

Valparaiso (3-2) knew that. It simply couldn't stop him.

"We changed defenses again and were trying to get James with two people on him. He hit a deep shot. He earned that shot. What I was hoping he would to is try to make him make a pass and we were ready to gamble if he did that," said Valparaiso coach Homer Drew, father of Bryce Drew.

James then hit the game-winner from the top of the key to finish with 22 points.

"He got a great shot off," Crean said. "I'll never forget it. I had a great line where I was kneeling. He stepped up and made a great play. That's what great players do to become outstanding players. He's moving and he's on his way."

8/9 Marguette 65, Valparaiso 62

126

Marquette		FG	3P	FT	O-D-REB	PF	TP	А	TO	В	S	MIN
Barro	f	4-6	0-0	2-2	6-7-13	1	10	0	1	0	0	30
Lott	f	0-1	0-0	0-0	0-0-0	1	0	1	2	1	1	17
James	g	4-12	3-9	11-13	0-0-0	2	22	3	2	0	1	2
McNeal	ğ	3-8	1-4	3-4	1-2-3	4	10	1	3	0	1	2
Matthews	g	5-8	1-4	0-0	2-2-4	2	11	0	4	0	1	3
Fitzgerald		0-1	0-1	0-0	1-6-7	3	0	1	0	0	0	20
Cubillan		1-3	1-3	1-2	0-2-2	0	4	1	1	0	1	2
Burke		0-0	0-0	0-0	0-0-0	4	0	0	1	0	1	
Blackledge		0-1	0-0	0-0	0-0-0	0	0	0	1	0	0	
Hayward		4-7	0-1	0-1	0-1-1	3	8	0	1	0	0	1!
Team					0-1-1							
Totals		21-47	6-22	17-22	10-21	20	65	7	16	1	6	20
		44.7	27.3	77.3	31							
Valparaiso		FG	3P	FT	O-D-REB	PF	TP	А	то	В	S	MIN
Igbavboa	f	2-6	0-1	0-0	0-4-4	5	4	0	3	0	0	2
Huff	f	7-13	4-7	4-4	1-1-2	3	22	0	2	0	1	3
Mbaye	С	2-6	0-1	0-0	3-4-7	2	4	2	4	0	0	30
McPherson	g	3-5	1-1	0-2	0-2-2	4	7	9	3	0	3	34
Diebler	ğ	3-4	3-4	0-0	1-1-2	2	9	1	2	0	0	3
Macleod		0-1	0-0	0-0	0-0-0	0	0	0	1	0	0	:
Haanpaa		1-5	1-4	2-4	2-2-4	0	5	0	1	0	0	10
Loyd		4-6	3-4	0-1	0-1-1	4	11	4	1	0	2	1
Skoglund		0-1	0-1	0-0	0-0-0	0	0	0	0	0	0	1
Team		_			0-3-3							
Totals		22-47	12-23	6-11	7-18	20	62	16	17	0	6	20
		46.8	52.2	54.5	25							

о, кау в Attendance: 5,036

Score by Periods	1st	2nd	Total	
Marquette	31	34	65	
Valnaraiso	24	38	62	

8/9 Marguette 83, Northwestern State 67 Game 8 • December 1, 2006

Pepsi Blue & Gold Classic • Bradley Center • Milwaukee

MILWAUKEE (AP) — Ousmane Barro had a career-high 21 points and tied a personal best with 13 rebounds to help No. 8 Marguette to an 83-67 victory over Northwestern State in the Blue & Gold Classic on Friday night.

"His confidence is growing, he loves to study (the game) and there's rarely a time he's not the first one in the gym," Marquette coach Tom Crean said. "He sees himself as a producer, not just as a player."

Barro shot 10-for-13 from the floor and was strong in the post as Marguette outscored Northwestern State in the paint 54 to 18.

"When Ousmane plays that way, his energy goes throughout the whole team," Dominic James said. "Having that threat down low, that's just going to open it up for us guards."

The Golden Eagles also had 33 fast-break points to the Demons' 17.

"We've been getting him (Barro) the ball in positions where he can do something with it," Wes Matthews said. "He's playing with a little chip on his shoulder."

James scored 13 of his 19 points in the second half and Matthews finished with 14 points and eight rebounds for Marquette (8-0), which will play North Dakota State in the championship game of the four-team tournament Saturday.

James had six assists and Barro also blocked three shots and had one steal.

Marguette held a 56-28 advantage on the boards and limited the Demons to 10 on the offensive end.

8/9 Marguette 83, Northwestern State 67

Northwester	n Si	. FG	3P	FT	O-D-REB	PF	TP	А	TO	В	S	MIN
Spencer	f	3-10	0-0	0-0	1-1-2	3	6	1	0	3	0	24
Thomas	f	0-2	0-1	0-0	0-0-0	2	0	0	2	0	0	8
Rogers	g	3-10	1-2	2-2	1-6-7	1	9	3	4	0	2	31
Jones	ġ	2-9	0-1	2-5	0-2-2	2	6	6	3	0	2	27
Bargeman	ğ	7-13	2-4	1-2	3-3-6	1	17	2	1	0	2	31
Bell		0-0	0-0	0-0	0-0-0	2	0	0	2	0	0	5
Gilder		3-5	1-2	6-6	1-0-1	3	13	3	1	0	1	24
Stevenson		0-0	0-0	0-0	0-0-0	1	0	0	0	0	0	2
McConathy		0-0	0-0	2-4	0-0-0	0	2	1	1	0	0	4
Woods		3-6	2-4	0-0	1-0-1	1	8	0	2	0	0	12
Hancock		0-1	0-1	0-0	0-1-1	1	0	0	0	0	0	5
Jones		0-0	0-0	2-2	0-1-1	0	2	0	0	0	1	1
Porterie		0-0	0-0	0-0	0-0-0	0	0	0	0	0	0	1
Moody		2-2	0-0	0-0	1-2-3	1	4	0	2	1	0	16
Ross		0-1	0-0	0-0	0-0-0	2	0	0	1	0	0	9
Team					1-1-2							
Totals		23-59	6-15	15-21	9-17	20	67	16	19	4	8	200
		39.0	40.0	71.4	29							
Marquette		FG	3P	FT	O-D-REB	PF	TP	Α	TO	В	S	MIN
Barro	f	10-13	0-0	1-3	5-8-13	2	21	1	5	3	1	34
Lott	f	1-3	0-0	0-0	0-1-1	3	2	0	2	0	0	13
James	g	7-12	0-3	5-7	1-4-5	2	19	6	1	0	2	31
McNeal	g	5-15	1-2	2-2	3-2-5	4	13	2	4	0	3	25
Matthews	g	5-11	0-3	4-5	1-7-8	0	14	5	4	0	2	32
Fitzgerald		1-2	1-2	1-2	2-4-6	3	4	1	3	0	0	19
Cubillan		1-5	1-4	0-0	1-1-2	2	3	4	1	0	3	22
Burke		0-0	0-0	0-0	1-0-1	1	0	0	2	0	0	6
Blackledge		1-4	0-0	1-2	3-2-5	1	3	1	1	1	1	7
Hayward		2-3	0-1	0-0	0-1-1	3	4	0	0	0	0	11
Team					4-2-6							
Totals		33-68	3-15	14-21	21-32	21	83	20	23	4	12	200
		48.5	20.0	66.7	53							

Officials: Reggie Greenwood, Gary Prager, Pat Driscoll Attendance: 13.019

Scor	e by Periods	1st	2nd	Total
	western State	32	35	67
Marg	uette	36	47	83

North Dakota State 64, 8/9 Marguette 60

Game 9 • December 2, 2006

Pepsi Blue & Gold Classic • Bradley Center • Milwaukee

MILWAUKEE (AP) — Andre Smith scored 26 points to lead North Dakota State to a 64-60 victory over No. 8 Marguette in the championship of the Blue and Gold Classic on Saturday night.

Smith, who had 18 points in the second half, shot 11-for-18 from the field and had six rebounds, three assists and three steals

Mike Nelson, the tournament's most valuable player, added 19 points for the Bison (5-2), who shot 51.9 percent (14-27) in the second half

Jerel McNeal had 16 points and seven steals for the Golden Eagles (8-1), who were upset 71-64 by Winthrop in last year's championship game, snapping their 13-0 run in Blue and Gold Classic play under coach Tom Crean.

"All in all, we got beat by the better team tonight, no doubt," said Crean, whose team never led after a 3-2 advantage. "They beat us fair and square in every facet of the game.'

The Bison (5-2), who moved to Division I in 2004-05, won their fourth straight game by making 6-of-8 from the free-throw line in the final 44 seconds.

Dan Fitzgerald made a 3-pointer to cut the North Dakota State lead to 60-57 with 32.6 seconds left, but Marguette couldn't get any closer. Smith made two free throws to increase the lead to five with 30 seconds left.

Marguette missed consecutive 3-pointers before Brett Winkelman made two foul shots for a 64-57 lead with 9 seconds left. The Golden Eagles forced 25 turnovers but shot just 35.8 percent. They also committed 17 turnovers.

North Dakota State 64, 8/9 Marguette 60

North Dakota	a St	t. FG	3P	FT	O-D-REB	PF	TP	Α	TO	В	S	MIN
Winkelman	f	3-10	0-1	2-2	4-6-10	1	8	1	6	0	1	36
Smith	f	11-18	0-0	4-6	3-3-6	3	26	3	5	2	3	37
Moormann	С	1-3	0-0	0-0	1-2-3	3	2	1	2	3	2	28
Woodside	g	3-9	0-1	0-1	0-7-7	2	6	4	7	0	2	40
Nelson	ğ	6-11	4-6	3-4	1-4-5	4	19	1	4	0	0	37
Riley	, in the second	1-1	0-0	1-2	1-1-2	3 2	3	0	0	0	0	13
Pennick		0-0	0-0	0-0	0-1-1	2	0	0	1	0	0	9
Team					2-1-3							
Totals		25-52	4-8	10-15	12-25	18	64	10	25	5	8	201
		48.1	50.0	66.7	37							
Marquette		FG	3P	FT	O-D-REB	PF	TP	Α	TO	В	S	MIN
Barro	f	2-5	0-0	1-2	3-3-6	1	5	0	3	2	0	24
1 - 44		1.0	0-0	0-2	1-2-3	1	2	0	0	0	0	14
Lott	f	1-3	0-0									
James		3-11	1-5	1-2	0-2-2	2	8	6	3	1	2	27
	ġ		1-5 0-3	1-2 0-1	0-2-2 1-0-1	2 3	8 16	6 1	3 5	1 0	2 7	32
James		3-11	1-5	1-2	0-2-2 1-0-1 6-3-9	2 3 1	8	6 1 3	3 5 3	1	2	
James McNeal Matthews Fitzgerald	g g	3-11 8-17 3-11 2-7	1-5 0-3 0-3 1-4	1-2 0-1 3-4 1-1	0-2-2 1-0-1 6-3-9 3-3-6	2 3 1 4	8 16 9 6	6 1 3 0	3 5 3 0	1 0 0 0	2 7 3 0	32 34 14
James McNeal Matthews Fitzgerald Cubillan	g g	3-11 8-17 3-11 2-7 3-4	1-5 0-3 0-3 1-4 2-3	1-2 0-1 3-4 1-1 0-0	0-2-2 1-0-1 6-3-9 3-3-6 0-1-1	2 3 1 4 2	8 16 9 6 8	6 1 3 0 3	3 5 3 0 1	1 0 0 0 0	2 7 3 0 0	32 34 14 15
James McNeal Matthews Fitzgerald Cubillan Burke	g g	3-11 8-17 3-11 2-7 3-4 0-1	1-5 0-3 0-3 1-4 2-3 0-0	1-2 0-1 3-4 1-1 0-0 0-0	0-2-2 1-0-1 6-3-9 3-3-6 0-1-1 1-2-3	2 3 1 4 2 0	8 16 9 6 8 0	6 1 3 0 3 0	3 5 3 0 1 0	1 0 0 0 0 0	2 7 3 0 0 0	32 34 14 15 11
James McNeal Matthews Fitzgerald Cubillan Burke Blackledge	g g	3-11 8-17 3-11 2-7 3-4 0-1 0-0	1-5 0-3 0-3 1-4 2-3 0-0 0-0	1-2 0-1 3-4 1-1 0-0 0-0 0-0	0-2-2 1-0-1 6-3-9 3-3-6 0-1-1 1-2-3 0-0-0	2 3 1 4 2 0 1	8 9 6 8 0 0	6 1 3 0 3 0 1	3 5 3 0 1 0 1	1 0 0 0 0 0 2	2 7 3 0 0 0 0	32 34 14 15 11 11
James McNeal Matthews Fitzgerald Cubillan Burke Blackledge Hayward	g g	3-11 8-17 3-11 2-7 3-4 0-1	1-5 0-3 0-3 1-4 2-3 0-0	1-2 0-1 3-4 1-1 0-0 0-0	0-2-2 1-0-1 6-3-9 3-3-6 0-1-1 1-2-3 0-0-0 2-2-4	2 3 1 4 2 0	8 16 9 6 8 0	6 1 3 0 3 0	3 5 3 0 1 0	1 0 0 0 0 0	2 7 3 0 0 0	32 34 14 15 11
James McNeal Matthews Fitzgerald Cubillan Burke Blackledge	g g	3-11 8-17 3-11 2-7 3-4 0-1 0-0	1-5 0-3 0-3 1-4 2-3 0-0 0-0	1-2 0-1 3-4 1-1 0-0 0-0 0-0	0-2-2 1-0-1 6-3-9 3-3-6 0-1-1 1-2-3 0-0-0 2-2-4 1-0-1	2 3 1 4 2 0 1 2	8 9 6 8 0 0	6 1 3 0 3 0 1 0	3 5 0 1 0 1	1 0 0 0 0 2 0	2 7 3 0 0 0 0 0	32 34 14 15 11 11 18
James McNeal Matthews Fitzgerald Cubillan Burke Blackledge Hayward	g g	3-11 8-17 3-11 2-7 3-4 0-1 0-0	1-5 0-3 0-3 1-4 2-3 0-0 0-0	1-2 0-1 3-4 1-1 0-0 0-0 0-0	0-2-2 1-0-1 6-3-9 3-3-6 0-1-1 1-2-3 0-0-0 2-2-4	2 3 1 4 2 0 1	8 9 6 8 0 0	6 1 3 0 3 0 1	3 5 3 0 1 0 1	1 0 0 0 0 0 2	2 7 3 0 0 0 0 0	32 34 14 15 11 11
James McNeal Matthews Fitzgerald Cubillan Burke Blackledge Hayward Team	g g	3-11 8-17 3-11 2-7 3-4 0-1 0-0 2-8	1-5 0-3 0-3 1-4 2-3 0-0 0-0 0-2	1-2 0-1 3-4 1-1 0-0 0-0 0-0 2-2	0-2-2 1-0-1 6-3-9 3-3-6 0-1-1 1-2-3 0-0-0 2-2-4 1-0-1	2 3 1 4 2 0 1 2	8 9 6 8 0 0 6	6 1 3 0 3 0 1 0	3 5 0 1 0 1	1 0 0 0 0 2 0	2 7 3 0 0 0 0 0	32 34 14 15 11 11 18

Officials: Jeff Clark, Michael Stephens, John Gaffney Attendance: 15.348

Score by Periods	1st	2nd	Total
Score by Periods North Dakota State	28	36	64
Marquette	24	36	60



17/20 Marguette 65, Delaware State 48 Game 10 • December 5, 2006 Bradlev Center • Milwaukee

MILWAUKEE (AP) — With a big game against an in-state rival coming up, Marguette coach Tom Crean wanted to see his team bounce back strong from a loss to an unranked team.

He got it, but he had to wait until well into the second half. Jerel McNeal scored 16 points to help the No. 17 Golden Eagles beat Delaware State 65-48 on Tuesday night.

Crean said the Hornets' disciplined style - maintained despite a meat-grinder schedule that has them on the road for the better part of two months - provided a good test for his team.

"Obviously, for money purposes, they play a lot of guarantee games," Crean said. "But they've played some outstanding games and we felt this was a really good win."

Four Marquette starters scored in double digits as the Golden Eagles bounced back from their loss to unranked North Dakota State at home on Saturday, but it wasn't easy. Delaware State hung close well into the second half as Marquette struggled to score.

"You can't really look ahead playing against anybody," Mc-Neal said. "You can't underestimate anybody. We learned that on Saturday."

It was the 150th career victory for Crean, in his eighth season at Marquette. The Golden Eagles face No. 11 Wisconsin in Milwaukee on Saturday.

"We got a lot of contributions from a lot of different people," Crean said. "And certainly, there's always room to improve."

11/12 Wisconsin 70, 17/20 Marguette 66 Game 11 • December 9, 2006

Bradlev Center • Milwaukee

MILWAUKEE (AP) — Alando Tucker scored a season-high 28 17 Marguette 70-66 on Saturday.

It was Tucker's fifth and - barring an NCAA tournament matchup — final game against Marquette, and he made it entire year. I think our offense has continued to improve," Crean count.

"He was on," Golden Eagles guard Wesley Matthews said. "He was feeling it, and he had his way."

It seemed like every time Marguette tried to make a run, Wisconsin turned to Tucker

The Badgers led by 10 points with 3:55 remaining, but Jerel McNeal cut the lead to four with a steal and slam dunk. Tucker answered with a baseline move for a layup that put Wisconsin ahead 64-58 with 1:21 remaining.

Tucker, a fifth-year senior who played against Marquette before taking a medical redshirt in 2003-04, said he wanted to stay clock.

"I was attacking the basket and was able to find some openings and finish," Tucker said.

The Badgers then fouled Dominic James on a 3-point attempt, but the Golden Eagles star guard hit only one free throw. Tucker made a driving layup on the other end to put Wisconsin ahead 66-59 with 57 seconds remaining.

McNeal made a layup with 51 seconds left, but Michael Flowers of the Badgers hit two free throws.

11/12 Wisconsin 70, 17/20 Marquette 66

20/22 Marguette 68, Md.-Baltimore Co. 46

Game 12 • December 16, 2006 Bradley Center • Milwaukee

MILWAUKEE (AP) — Marquette coach Tom Crean thinks his points, helping No. 11 Wisconsin stave off a late rally to beat No. Golden Eagles are on the verge of playing some great basketball

> "The first half was one of our best defensive efforts of the said Saturday after No. 20 Marguette beat Md.-Baltimore County 68-46. "I think we're on the cusp of playing really good basketball."

The Golden Eagles (10-2) dominated the Retrievers (4-7) one week after a bitter 70-66 loss to their instate rival, No. 7 Wisconsin.

Dominic James, who led Marguette with 17 points and six assists, said the win was a team victory.

"We just got back to basics. We have to play together and have to be unselfish," the sophomore guard said.

Jerel McNeal had 15 points and Lazar Hayward added 13 for aggressive instead of trying to hold the ball and run out the the Golden Eagles, who came out hard in an effort to wipe away the loss to Wisconsin.

> Thomas Young scored 17 points and Chris Pugh added 15 for the Retrievers, who lost their second straight game and fourth in their last five. They dropped to 0-13 all-time against BIG EAST opponents.

> James scored 12 points and McNeal had 10 as the Golden Eagles took a 36-14 halftime lead. The Retrievers were unable to make a dent in that deficit over the final 20 minutes and never got closer than 48-37 on a three-pointer by Pugh.

17/20 Marquette 65, Delaware State 48

Delaware St	ate	FG	3P	FT	O-D-REB	PF	TP	А	TO	В	S	MIN	Wisconsin
Fleetwood	f	0-2	0-2	0-0	0-0-0	2	0	0	1	0	0	9	Chappell
Roundtree	f	1-2	0-0	0-0	1-2-3	1	2	1	1	0	2	33	Tucker
Bright	f	7-16	2-8	0-2	2-5-7	2	16	1	0	1	0	38	Butch
Shine	g	4-9	1-3	3-4	0-2-2	0	12	6	3 2	0	1	34	Flowers
Bluntt	ğ	2-11	2-7	6-7	5-2-7	2	12	3	2	0	2	29	Taylor
Bush		2-4	0-0	0-0	2-3-5	4	4	0	2	1	1	22	Landry
Mosley		0-1	0-0	0-0	0-0-0	1	0	0	1	0	0	14	Hughes
D'Agostino		0-0	0-0	0-0	0-0-0	0	0	0	0	0	0	1	Stiemsma
Bell		0-1	0-1	0-0	0-1-1	1	0	1	1	0	0	5	Gullickson
Neal		0-0	0-0	2-2	1-0-1	0	2	0	1	0	0	10	Krabbenho
Pejchar		0-0	0-0	0-0	0-0-0	2	0	0	1	0	0	2	Team
Beverly		0-0	0-0	0-0	0-1-1	1	0	0	1	0	0	3	Totals
Team					3-1-4				3				
Totals		16-46	5-21	11-15	14-17	16	48	12	17	2	6	200	
		34.8	23.8	73.3	31								Marquette
		= 0					-		-		~		Fitzgerald
Marquette		FG	3P	FT	O-D-REB	PF	TP	Α	TO	В	S	MIN	Barro
Fitzgerald	f	5-7	3-5	0-0	3-4-7	2	13	1	1	0	0	26	James
Barro	f	2-4	0-0	1-2	0-0-0	2	5	1	1	0	1	20	McNeal
James	g	5-7	2-2	1-4	0-1-1	2	13	1	4	1	0	33	Matthews
McNeal	ğ	5-11	1-2	5-6	1-2-3	2	16	4	3	0	4	34	Cubillan
Matthews	ġ	5-11	2-4	3-5	1-3-4	1	15	5	1	0	3	30	Burke
Cubillan		1-2	1-1	0-0	0-0-0	0	3	4	0	0	2	19	Hayward
Burke		0-0	0-0	0-2	0-2-2	2	0	0	0	0	0	8	Lott
Blackledge		0-1	0-0	0-0	1-0-1	0	0	0	0	0	0	4	Team
Hayward		0-1	0-0	0-0	1-1-2	3	0	0	2	0	0	12	Totals
Lott		0-2	0-0	0-0	1-1-2	0	0	0	0	1	1	14	
Team					3-3-6				1				
Totals		23-46	9-14	10-19	11-17	14	65	16	13	2	11	200	Officials: Ti
		FO 0	110	E0 (00								Attendence

50.0 64.3 52.6 28

Officials: Brian Kersey, J.D. Collins, William Bush

Score by Periods	1st	2nd	Total
Delaware State	24	24	48
Marguette	32	33	65

Wisconsin		FG	3P	FT	O-D-REB	PF	TP	А	то	В	S	MIN
Chappell	f	2-5	0-0	0-0	2-0-2	1	4	0	3	0	0	11
Tucker	f	13-22	0-2	2-3	0-5-5	1	28	2	4	0	0	36
Butch	С	1-4	0-1	0-0	1-2-3	2	2	0	3	0	0	14
Flowers	g	1-4	1-2	2-5	2-4-6	4	5	3	1	0	0	29
Taylor	ğ	5-8	2-3	1-3	0-3-3	2 3 2	13	4	1	0	1	35
Landry		5-8	0-1	1-2	1-3-4	3	11	2	1	4	1	20
Hughes		0-2	0-0	2-2	0-5-5		2	2	3	0	3	18
Stiemsma		0-0	0-0	0-0	0-1-1	2	0	1	2	2	0	é
Gullickson		0-0	0-0	0-0	0-0-0	1	0	0	1	0	0	1
Krabbenhoft		2-4	0-0	1-3	2-5-7	1	5	3	2	0	2	30
Team					2-2-4				1			
Totals		29-57	3-9	9-18	10-30	19	70	17	22	6	7	200
		50.9	33.3	50.0	40							
Marquette		FG	3P	FT	O-D-REB	PF	TP	Α	ТО	В	S	MIN
Fitzgerald	f	1-3	0-1	0-0	0-2-2	2	2	1	1	0	0	21
Barro	f	2-4	0-0	1-2	1-3-4	4	5	0	4	0	0	20
James	g	7-19	2-7	3-6	1-3-4	2	19	1	2	0	2	37
McNeal	ğ	6-11	0-1	4-6	2-3-5	5	16	4	4	2	1	32
Matthews	ğ	3-11	0-3	3-3	1-3-4	5	9	1	3	0	3	34
Cubillan	Ű	1-5	1-2	0-0	1-1-2	1	3	1	0	0	1	18
Burke		0-0	0-0	0-0	0-0-0	0	0	0	0	0	1	7
Hayward		5-12	0-4	0-0	5-3-8	2	10	0	1	0	1	21
Lott		1-1	0-0	0-1	1-1-2	2	2	0	1	3	0	10
Team					1-2-3							
Totals		26-66	3-18	11-18	13-21	23	66	8	16	5	9	201
		39.4	16.7	61.1	34							

Attendance: 19,020

Score by Periods	1st	2nd	Total
Visconsin	28	42	70
/arquette	25	41	66

20/22 Marquette 68, Md.-Baltimore County 46

UMBC		FG	3P	FT	O-D-REB	PF	TP	А	то	В	S	MIN	
Seaborn	f	1-4	0-0	0-0	0-1-1	1	2	2	4	0	0	19	
Fry	f	2-4	0-0	2-3	2-5-7	3	6	1	4	2	1	40	
Housman	С	1-7	0-0	0-0	3-5-8	5	2	1	3	0	1	34	
Pugh	g	6-13	1-4	2-2	0-2-2	3	15	0	5	0	0	40	
Young	ğ	6-13	2-4	3-5	1-2-3	3	17	2	5	0	1	35	
Spadafora		2-5	0-1	0-0	0-6-6	3	4	1	1	0	0	32	
Team					2-1-3								
Totals		18-46	3-9	7-10	8-22	18	46	7	22	2	3	200	
		39.1	33.3	70.0	30								
Marquette		FG	3P	FT	O-D-REB	PF	TP	Α	TO	В	S	MIN	
Fitzgerald	f	3-4	2-3	0-1	1-5-6	3	8	1	1	0	4	18	
Barro	f	1-5	0-0	2-2	2-2-4	2	4	0	1	0	1	15	
James	g	8-16	0-6	1-1	0-2-2	2	17	6	3	0	4	36	
McNeal	ğ	5-11	3-5	2-3	2-3-5	4	15	2	1	0	0	25	
Matthews	ğ	2-4	0-1	0-2	2-2-4	0	4	1	1	0	0	28	
Cubillan		1-5	1-5	0-2	0-1-1	0	3	2	0	0	1	19	
Burke		0-3	0-0	0-2	1-2-3	1	0	0	1	2	0	17	
Blackledge		2-2	0-0	0-0	2-0-2	2	4	1	1	1	0	12	
Hayward		6-11	0-1	1-4	6-1-7	2	13	0	3	1	1	16	
Brice		0-0	0-0	0-0	0-0-0	0	0	0	0	0	0	0+	
Kuphall		0-0	0-0	0-0	0-0-0	0	0	0	0	0	0	2	
Lott		0-1	0-0	0-1	2-2-4	1	0	0	0	0	1	12	
Totals		28-62	6-21	6-18	18-20	17	68	13	12	4	12	200	
		45.2	28.6	33.3	38								

Officials: Michael Stephens, Fran Connolly, Wally Rutecki Attendance: 12 876

Score by Periods MdBaltimore County	1st	2nd	Total
MdBaltimore County	14	32	46
Marquette	36	32	68

19/21 Marguette 80, Oakland 62

Game 13 • December 19, 2006 Bradley Center • Milwaukee

MILWAUKEE (AP) — Dominic James had 20 points and nine assists to lead No. 19 Marquette to an 80-62 victory over Oakland on Tuesday night

Jerel McNeal added 17 points, six steals, five rebounds and four assists for the Golden Eagles (11-2), who had 27 fast-break points to none for Oakland, and shot a season-best 59.2 percent from the field.

Erik Kangas had 16 points for Oakland (6-8), which shot 31.4 percent and had just six field goals in the second half.

Even James said he was surprised at the fast-break differential

"I have never seen a deficit like that," he said. "That is one thing we pride ourselves on, getting deflections, getting into the open court and utilizing our speed. That's what we did."

Oakland started strong and led by as many as nine points in the first half, but Marguette held the Golden Grizzlies without a field goal for more than nine minutes during a 16-1 run that was capped by a buzzer-beater by James for a 40-36 halftime lead

Oakland tied it at 40 less than a minute into the second half, and Marquette dominated from there. The Golden Eagles used a 17-3 run over the next seven minutes to put the game away.

The Golden Grizzlies had just three field goals in a span of 18 1/2 minutes over the first and second halves.

'It started on the defensive end," James said. "I have said this time and time before. We get into our flow on the offensive end when we start picking up our intensity on the 'D'."

19/21 Marguette 77, Morgan State 57 Game 14 • December 22, 2006

Bradley Center

Milwaukee

MILWAUKEE (AP) — Jerel McNeal scored 15 of his career-high 25 points in the decisive first half to lead No. 19 Marquette to a 77-57 victory over Morgan State on Friday night.

The sophomore guard went 8-of-15 from the field and a personal best 7-of-8 from the free throw line.

He matched his career high with seven assists for Marquette (12-2), which never trailed. McNeal went to the bench with 3 minutes to play and Marquette leading 73-53.

Dan Fitzgerald added 11 points for the Golden Fagles

Reggie Holmes had three 3-pointers and scored 13 points and Ronald Timus and Jamar Smith each had 12 points for the Bears (2-8), who dropped to 0-5 on the road this season, losing by an average margin of 17.4 points.

McNeal's previous career high was 19 points which he reached three times, the last against Texas Tech on Nov. 20.

McNeal had a basket, an assist and a steal as Marquette opened the game with a 10-0 run. Morgan State missed its first seven shots before Boubacar Colv scored to end the Golden Eagles' run.

Marquette scored 14 points off 13 turnovers in the first half. The Bears were unable to handle Marguette's pressure in the second half as well and that led to 14 more points.

McNeal hit a floating jump shot, a 3-pointer and then stole the ball and laid it in for a 34-17 lead with 6.00 left in the balf

Smith's basket capped a 7-2 run that pulled Morgan State within eight points, but Marquette answered with a 15-3 run that pushed the lead to 65-45 with just under 10 minutes left.

19/21 Marquette 77, Morgan State 57

FG FT O-D-REB PF TP TO B S MIN Morgan State 3P Α Timus 3-8 2-7 0-0 0-0 1-2-3 3-2-5 0 12 6 0 0 6-8 2-4 1-1 0-0 3-4 0-0 2-2 0-0 0-0 0-0 0-0 0-0 0-0 0-0 0 4 1 0 0 0 3 6 2 3 38 29 25 15 26 1 Coly Green McLean Smith Branch 2 2-7 2-5 0-2 4-12 0-0 4-13 1-0-1 1-3-4 6-2-8 0-0-0 0-3-3 1-1 0-1 1-3 0-0 3-7 0-1 0-0 0-0 0-0 0-0 0-0 0-0 0-0 g g g 6 0 12 0 13 ò 23 Holmes 1-3 0-0 2-2 0-0 22 1 Barnes 0-2-2 0-0-0 2 0 4 2 0 2 0 0 0 0 0 0000 2 0 0 0 0 Auila 0 0 0 0 2 Berkley 1-1-2 Highto Gilroy Moore 0-0-0 0 0 1 0 0 2 0 0 2 0-0 1-2 0-0-0 1-1-2 0 12 Team 3-3-6 Totals 19-54 35.2 5-13 38.5 14-19 73.7 17-19 36 15 57 7 20 2 6 200 FT O-D-REB PF TP Marquette FG 3P TO В S MIN 0 0 21 3 0 20 0 2 31 0 4 31 0 0 24 0 1 15 0 0 4 0-2-2 1-2-3 0-0-0 0-3-3 0-6-6 0-0-0 Fitzgerald Barro 4-5 4-4 2-6 8-15 3-6 1-2 3-4 0-0 0 0 0 3 7 0-0 1-2 2-5 0-2 0-1 0-0 2-2 7-8 2-2 0-0 James McNeal 25 8 2 ĝ Matthews 3 0 Cubillan 0 0-0 0-2 0-1 0-0 0-0 2-2 0-1-1 2-1-3 1-5-6 0-1-1 6 20 20 12 Burke 0-0 0 0 2 0 0 0 2 Blackledge 3-6 3-7 8 0 0 0 I off 1-2 0-0 0-2 2 ò i 29-53 54.7 16 77 20 11 4 11 200 Totals 6-17 13-16 35.3 81.3 13-16 6-21 27 Officials: Mike Kitts, Bernard Clinton, Frank Scagliotta Attendance: 13.207

opened a 51-37 lead. "Early on they were clogging the paint," said James, who had 15 points in the second half. "I was just trying to penetrate and make plays."

93.

The Tigers made just two of 13 shots from the field during the run and never got closer than 11 points the rest of the game. The Tigers finished at 39.4 percent from the field.

18/22 Marguette 69, Savannah State 51

MILWAUKEE (AP) — Dominic James and Wesley Matthews each

scored 22 points to lead No. 18 Marguette (13-2) to a 69-51 win

over Savannah State, which tied its second-best start since 1992-

in the first half, but the Golden Eagles couldn't pull away from

the Tigers (6-12), who played without Javon Randolph, their in-

we need to do," Matthews said. "We have to be able to put to-

last 13 games, broke open a close game at the start of the sec-

ond half. James scored eight points in a 19-6 run as Marquette

jured leading scorer who is out with a knee injury.

gether two halves of Marquette basketball."

Matthews, who established a career high in points, had 12

"The way we played in the first half won't suffice for what

Marguette, which handed Savannah State its 12th loss in its

Game 15 • December 30, 2006

Bradley Center • Milwaukee

"We scored some points," Savannah State coach Horace Broadnax said. "We get that resistance at 45 points."

Meanwhile, Marguette shot 50 percent, including 58.3 percent in the second half (14-of-24).

Matthews added a season-high nine rebounds and James had six assists for the Golden Eagles, who open their Big East Conference schedule Thursday at Providence

18/22 Marquette 69, Savannah State 51

Savannah St	ate	FG	3P	FT	O-D-REB	PF	TP	Α	TO	В	S	MIN
Obiajunwa	f	5-15	0-2	1-3	3-5-8	4	11	3	2	0	0	31
Linton	f	0-0	0-0	0-0	0-0-0	3	0	1	0	0	0	25
Flegler	g	6-13	3-9	0-0	0-1-1	2	15	2	3	0	1	27
Hardy	ğ	2-8	0-2	2-2	0-2-2	1	6	3	1	0	1	29
Coleman	ġ	2-7	0-1	2-4	4-3-7	2	6	2	2	1	0	22
Edwards		1-1	1-1	0-0	0-2-2	2 2 2	3	1		0	1	13
Shuler		1-7	0-1	0-0	1-0-1	2	2	1	0	0	4	18
Robinson		0-2	0-1	0-0	3-0-3	2	0	0	0	0	0	3
Bennett		0-3	0-2	0-0	0-0-0	2 2 2 3	0 2	2	0 2	0	1 0	8 9
Stowers Bohley		1-2 3-4	0-0 0-0	0-0 0-1	1-0-1 1-2-3	2	6	0	2	0	1	15
Team		3-4	0-0	0-1	3-0-3	3 1	0	U	1	U		15
Totals		21-62	4-19	5-10	16-15	26	51	15	14	1	9	200
TUIDIS		33.9	21.1	50.0	31	20	21	15	14	1	9	200
		33.7	21.1	50.0	31							
Marquette		FG	3P	FT	O-D-REB	PF	TP	Α	TO	В	S	MIN
Fitzgerald	f	2-4	1-3	2-2	1-4-5	0	7	1	2	1	1	22
Barro	f	4-7	0-0	0-1	0-6-6	2 2	8	0	0	3	0	27
James	g	6-11	2-5	8-11	0-1-1	2	22	6	3	0	2	35
McNeal	g	1-9	0-1	4-4	1-2-3	3	6	5	6	1	1	27
Matthews	g	7-8	2-2	6-10	3-6-9	2	22 0	0	2	2	0	29
Cubillan Burke		0-0	0-0	0-0	0-0-0	.,		2	0	0	0	10
		0.0	0.0		0.0.0						0	
		0-0	0-0	0-0	0-0-0	0	Ō	0	Ō	Ō	0	6
Blackledge		0-0	0-0	0-0 0-0	0-3-3	0	0	0	0	0 0	Ō	10
Blackledge Hayward		0-0 0-2	0-0 0-1	0-0 0-0 2-4	0-3-3 1-2-3	0 0 1	0 0 2	0 0 1	0 2 1	0 0 0	0 1	10 13
Blackledge Hayward Kinsella		0-0 0-2 0-0	0-0 0-1 0-0	0-0 0-0 2-4 0-0	0-3-3 1-2-3 0-0-0	0 0 1 1	0 0 2 0	0 0 1 0	0 2 1 0	0 0 0 1	0 1 0	10 13 4
Blackledge Hayward Kinsella Brice		0-0 0-2 0-0 0-0	0-0 0-1 0-0 0-0	0-0 0-0 2-4 0-0 0-0	0-3-3 1-2-3 0-0-0 0-0-0	0 0 1 1 0	0 0 2 0 0	0 0 1	0 2 1	0 0 0	0 1 0 0	10 13 4 1
Blackledge Hayward Kinsella		0-0 0-2 0-0	0-0 0-1 0-0	0-0 0-0 2-4 0-0	0-3-3 1-2-3 0-0-0	0 0 1 1	0 0 2 0	0 0 1 0 0	0 2 1 0 0	0 0 0 1 0	0 1 0	10 13 4
Blackledge Hayward Kinsella Brice Kuphall		0-0 0-2 0-0 0-0 0-0	0-0 0-1 0-0 0-0 0-0	0-0 0-0 2-4 0-0 0-0 0-0	0-3-3 1-2-3 0-0-0 0-0-0 0-1-1	0 0 1 1 0 1	0 0 2 0 0 0	0 0 1 0 0 0	0 2 1 0 0	0 0 0 1 0 0	0 1 0 0 0	10 13 4 1 5
Blackledge Hayward Kinsella Brice Kuphall Lott		0-0 0-2 0-0 0-0 0-0	0-0 0-1 0-0 0-0 0-0	0-0 0-0 2-4 0-0 0-0 0-0	0-3-3 1-2-3 0-0-0 0-0-0 0-1-1 2-1-3	0 0 1 1 0 1	0 0 2 0 0 0	0 0 1 0 0 0	0 2 1 0 0	0 0 0 1 0 0	0 1 0 0 0	10 13 4 1 5
Blackledge Hayward Kinsella Brice Kuphall Lott Team		0-0 0-2 0-0 0-0 0-0 1-1	0-0 0-1 0-0 0-0 0-0 0-0 0-0	0-0 0-0 2-4 0-0 0-0 0-0 0-0 0-1	0-3-3 1-2-3 0-0-0 0-0-0 0-1-1 2-1-3 1-2-3	0 0 1 1 0 1 3	0 0 2 0 0 0 2	0 0 1 0 0 0	0 2 1 0 0 0 0	0 0 1 0 0	0 1 0 0 0	10 13 4 1 5 11

Officials: John Cahill, Bill McCarthy, Earl Walton Technical fouls: Savannah State-Team. Marquette-None Attendance: 14,217

Score by Periods	1st	2nd	Total	
Savannah State	31	20	51	
Marquette	32	37	69	

128

19/21 Marquette 80, Oakland 62

Oakland		FG	3P	FT	O-D-REB	PF	TP	А	ТО	В	S	MIN
Nelson	f	1-5	1-3	8-8	1-4-5	5	11	5	5	0	1	28
Severovas	f	1-3	0-0	8-10	3-1-4	5	10	0	2	0	1	19
Hopes	С	2-6	0-0	4-7	2-1-3	5	8	2	2	0	0	23
lones	g	3-11	1-3	0-0	2-3-5	2	7	3	1	0	0	37
Kangas	ġ	6-15	4-11	0-0	0-1-1	4	16	0	2	0	3	32
Bieszki		0-0	0-0	0-0	0-0-0	0	0	0	0	0	0	1
MacKenzie		0-1	0-1	0-0	0-1-1	0	0	0	1	0	0	2
Cassise		3-9	2-7	0-0	0-1-1	0	8	0	2	0	2	17
Billings		0-0	0-0	2-2	0-0-0	0	2	0	0	0	0	5
awal		0-0	0-0	0-0	2-1-3	3	0	0	0	2	0	9
VicCloskey		0-1	0-0	0-0	1-2-3	4	0	1	0	0	0	27
Team					1-0-1				1			
Totals		16-51	8-25	22-27	12-15	28	62	11	16	2	7	200
		31.4	32.0	81.5	27							
Marquette		FG	3P	FT	O-D-REB	PF	TP	А	ТО	В	S	MIN
Barro	f	5-7	0-0	1-4	1-6-7	2	11	1	0	1	0	27
ott	f	1-2	0-0	0-2	0-2-2		2	0	0	1	0	12
James	g	8-14	1-2	3-5	2-4-6	2 2	20	9	6	0	1	31
McNeal	ğ	6-9	0-0	5-7	2-3-5	2	17	4	2	0	6	29
Matthews	g	4-7	0-1	2-4	2-2-4	2 3	10	2	2 2	0	1	35
Fitzgerald	5	1-2	1-2	1-1	0-4-4	1	4	0	2	0	1	17
Cubillan		2-3	2-2	2-2	0-2-2	2	8	2	3	1	0	25
Burke		0-1	0-0	0-0	0-0-0	2	0	0	1	0	0	5
Blackledge		0-0	0-0	2-2	0-0-0	0	2	1	0	0	0	3
Hayward		2-4	0-0	2-4	1-1-2	3	6	0	0	0	0	14
Briće		0-0	0-0	0-0	0-0-0	0	0	0	0	0	0	1
Kuphall		0-0	0-0	0-0	0-0-0	0	0	0	0	0	0	1
Team					1-2-3							
Totals		29-49	4-7	18-31	9-26	19	80	19	16	3	9	200
		59.2	57.1	58.1	35							
Officials: Cu Attendance:			ton Tyb	urski, N	like Robert	5						

Score by Periods	1st	2nd	Total	
Oakland	36	26	62	
Marquette	40	40	80	

Score by Periods Morgan State 1st 2nd Total 28 39 29 38 57 77 Marguette



Providence 74, 15/21 Marguette 59 Game 16 • January 3, 2007

Dunkin Donuts Center • Providence, R.I.

PROVIDENCE (AP) - Providence coach Tim Welsh saw Jerel Mc-Neal missing from Marquette's lineup and figured he had an answer for the Golden Eagles' speed.

"We can go to another strength, and that's power," Welsh said after the Friars outmuscled No. 15 Marguette for a 74-59 victory on Thursday night in the Big East opener for both teams. "They have three terrific guards. I said, 'Let's flip that and go with three power guys."

Herbert Hill had 23 points, nine rebounds and seven blocked shots, and Geoff McDermott had 11 points, 11 assists and nine rebounds for Providence (11-3). Weyinmi Efejuku added 18 points and 10 boards as the Friars played their third consecutive game without Sharaud Curry, the team leader in points and assists per game, who was suspended for violating team rules.

"Good teams are built around a lot of good players, not just one," Welsh said, adding that Curry will miss one more game, against Seton Hall on Saturday, and will return on Jan. 13 against Louisville. "He made a mistake. He paid his penalty."

Marguette (13-3) was without McNeal, its No. 2 scorer, who banged heads with Wesley Matthews in practice on Monday.

"He brings a lot of toughness and fierceness to the table ... such a huge part of our toughness package," Coach Tom Crean said. "Providence is a very aggressive, tough-minded team — as is the rest of the Big East. We've got to join that party."

Crean said McNeal would be evaluated daily.

"As Tommy said, 'It's a wild business," Welsh said. "They lost a very good player and so did we. I guess it evens out."

Providence 74, 15/21 Marquette 59

Marquette		FG	3P	FT	0-D-RFB	PF	TP	Δ	то	B	s	MIN	Svracuse		FG	3P	FT	O-D-REB
Marquette Matthews Lott Barro James Cubillan Fitzgerald Burke	f f g g	FG 6-18 2-3 2-4 3-11 1-7 3-8 0-0	3P 1-4 0-0 1-8 1-5 1-5 0-0	FT 1-2 0-0 2-5 5-7 0-0 1-1 0-0	O-D-REB 3-2-5 1-2-3 3-0-3 0-2-2 1-1-2 2-3-5 0-0-0	PF 4 3 4 3 0 4 2	TP 14 4 6 12 3 8 0	A 1 0 1 4 1 1 0	TO 2 1 2 1 1 2 0	B 0 1 0 0 0 0 0	2 0 2 2 0 0	MIN 34 13 29 37 30 25 4	Syracuse Roberts Nichols Watkins Rautins Wright Harris Devendorf	f c g	FG 3-4 5-16 4-6 0-1 2-7 1-3 8-17	3P 0-0 2-7 0-0 0-1 0-3 0-0 1-3	FT 2-2 5-9 6-8 0-0 5-10 0-0 3-6	O-D-REB 1-5-6 3-4-7 6-4-10 0-1-1 1-6-7 1-3-4 2-2-4
Blackledge Hayward Kinsella Team		0-1 2-9 0-0	0-0 0-1 0-0	0-0 8-8 0-0	0-0-0 4-1-5 0-1-1 3-2-5	0 2 3	0 12 0	0 0 0	0 1 2	0 0 1	0 1 0	0+ 21 7	Team Totals		23-54 42.6	3-14 21.4	21-35 60.0	4-1-5 18-26 44
Totals		19-61 31.1	4-23 17.4	17-23 73.9	17-14 31	25	59	8	12	2	7	200	Marquette		FG	3P	FT	O-D-REB
Providence McDermott	f	FG 4-8	3P 0-1	73.9 FT 3-6	0-D-REB 2-7-9	PF 4	TP 11	A 11	<u>то</u> 2	B 1	S 3	<u>MIN</u> 39	Hayward Barro James McNeal	f f g	2-3 3-5 3-12 7-17	0-0 0-0 0-7 2-6	3-4 1-1 0-3 0-4	3-2-5 3-6-9 1-3-4 1-2-3
Kale	f	4-0 3-6	0-0	3-0 3-4	2-7-9	3	9	0	2	0	0	25	Matthews	g	6-18	2-0 0-3	2-3	4-4-8
Hill Williams Efejuku	c g g	9-16 4-9 3-6	0-0 3-6 2-4	5-11 0-0 10-10	3-6-9 1-0-1 3-7-10	2 1 4	23 11 18	1 2 2	6 2 2	7 0 1	0 2 0	32 38 38	Fitzgerald Cubillan Burke		0-0 2-5 0-1	0-0 2-5 0-0	0-0 0-0 0-0	0-1-1 1-0-1 2-3-5
McKenzie Burch Hall		0-0 0-1 1-2	0-0 0-1 0-0	0-0 0-0 0-0	0-1-1 0-3-3 1-0-1	0 1 3	0 0 2	0 1 0	1 0 4	0 0 0	0 1 0	4 16 8	Blackledge Lott Team		0-1 1-2	0-0 0-0	0-0 0-0	1-0-1 0-0-0 2-0-2
Team Totals		24-48	5-12	21-31	4-1-5	18	74	17	1 20	9	6	200	Totals		24-64 37.5	4-21 19.0	6-15 40.0	18-21 39
Officials: Jar		50.0 Luckie,	41.7	67.7	42		74	17	20	7	0	200	Officials: Jin Attendance:		ırr, Tom			

Attendance: 8.954

Score by Periods	1st	2nd	Total
Marquette	28	31	59
Providence	37	37	74

Syracuse 70, 15/21 Marguette 58 Game 17 • January 7, 2007

Bradlev Center • Milwaukee

points to help Syracuse upset No. 15 Marguette 70-58 on Sunday night

It was the first victory in four games against ranked teams this season for the Orange (12-4, 1-1 Big East).

Marguette (13-4, 0-2) has lost its first two conference games for the first time in eight seasons under coach Tom Crean.

Syracuse had only two field goals in the final 9 minutes of the game, but managed to keep pace with the Golden Eagles by going to the free-throw line and holding Marquette's offense in check. The Orange held Golden Eagles guard Dominic James to a season-low six points.

Jerel McNeal led Marguette with 16 in his return to the starting lineup. McNeal sat out Marguette's loss at Providence on Thursday with a concussion after bumping heads with Wesley Matthews during practice Monday.

Syracuse went into a prolonged shooting slump after an acrobatic driving layup by Devendorf gave the Orange a 48-46 lead with 9:05 remaining. They managed to keep pace with an equally troubled Marguette offense by going to the free-throw line

The Golden Eagles tied the game 55-55 on a 3-pointer by David Cubillan with 4:03 remaining. But Demetris Nichols' 3pointer broke Syracuse's drought with 2:31 left, putting the Orange up 59-55

In fast-paced game in which both squads occasionally played out of control on offense, each team had 12 turnovers at halftime.

O-D-REB PE

6-15 40.0 18-21 39 28 58

O-D-RFB PF

TP

70 11 20

TP

6 16 14

002

2 0 0

0

0 0 0

20

1 3 20

15

A TO B S MIN

9 11 200

02

15 23 8 14 200

2 5 2 2

ò

TO

0

0 1 1 7 31 38

35

39 13 37

S MIN

3 5

21

18

Syracuse 70, 15/21 Marquette 58

1st 2nd Total

28 29 42 29 70 58

Score by Periods

Marquette

Marguette 73, 24/22 Connecticut 69

Game 18 • January 10, 2007 Gampel Pavilion • Storrs, Conn.

MILWAUKEE (AP) — Eric Devendorf scored a season-high 20 STORRS, Conn. (AP) — Marquette broke a couple of Connecticut's big streaks Wednesday night. More importantly, the Golden Eagles ended one of their own.

> Ousman Barro had 17 points and 13 rebounds and Marquette used a 16-2 second-half run to beat the 24th-ranked Huskies 73-69, snapping their 31-game home winning streak.

> Jerel McNeal had 19 points and Dominic James added 17 for the Golden Eagles (14-4, 1-2 Big East), who lost their previous two games by an average of 13.5 points.

> "This was a great get-better, stay-together game for us," Marquette coach Tom Crean said. "The losses were a great reawakening for our guys to get back to what we are. There weren't a million things wrong with us, we just didn't play the way we had played."

> The Golden Eagles were far from perfect on Wednesday, but they did look a lot more like the team that had been ranked all season until falling out of the Top 25 following the losses to Providence and Syracuse.

> Marquette shot 39.3 percent for the game (24-for-61), including 2-for-10 from 3-point range, but the Golden Eagles finished with a 50-39 rebound advantage and outscored the Huskies 38-22 in the paint.

> "That was part of the plan," Crean said of Marquette's inside domination. "They are lethal in the lane and what we did to them in there was a small victory in itself for our team."

> Doug Wiggins had 19 points and Jeff Adrien added 18 for the Huskies (12-3, 1-2), who lost consecutive games for the first time since February 2004.

Marquette 73, 24/21 Connecticut 69

	FG	3P	FT	O-D-REB	PF	TP	А	TO	В	S	MIN
f	1-5	0-1	0-0	2-0-2	3	2	0	1	0	2	13
f		0-0		7-6-13							33
g		1-5									33
ġ											34
ġ											34
											14
											12
											23
	0-0	0-0	0-0		2	0	0	0	0	0	4
				5-1-6							
	24-61	2-10	23-35	23-27	25	73	12	22	2	10	200
	39.3	20.0	65.7	50							
	FG	3P	FT	O-D-REB	PF	TP	А	то	В	S	MIN
f	0-3	0-1	0-0	0-3-3	5	0	1	2	0	2	11
f	6-14	0-0	6-7	4-3-7	4	18	0	3	2	2	30
С	1-1	0-0	1-1	1-2-3	3	3	1	3	4	0	16
g	0-5	0-2	6-8	2-1-3	5	6	1	2	0	0	24
ğ	1-2	0-1	1-2	2-4-6	1	3			1	2	22
	0-0	0-0	0-0	0-0-0	0	0			0	0	1
		3-6									30
		0-0									22
											9
											29
											4
	0-1	0-0	0-0		0	0	0	1	0	0	2
				0-1-1							
_		5-15	26-34	18-21	28	69	8	21	8	_	200
	f g g g f f c g	$ \begin{array}{ccccc} f & 1.5 \\ f & 7.11 \\ g & 5.18 \\ g & 5.13 \\ g & 3.5 \\ 1.2 \\ 0.2 \\ 2.5 \\ 0.0 \\ \end{array} \\ \begin{array}{cccc} 24.61 \\ 39.3 \\ \hline & FG \\ f & 0.3 \\ f & 6.14 \\ c & 1.1 \\ g & 0.5 \\ g & 1.2 \\ \end{array} $	$ \begin{array}{cccccccccccccccccccccccccccccccccccc$								

Total

73 69

Officials: John Cahill, Bob Donato, Pat Driscoll Attendance: 10,167

Score by Periods 2nd

Marquette 81, 21/21 West Virginia 63 Game 19 • January 13, 2007 Bradley Center • Milwaukee

MILWAUKEE (AP) — In preparation for his team's game against West Virginia, Marguette coach Tom Crean spliced together footage of all 20 of the 3-point shots the Mountaineers made in a blowout victory over the Golden Eagles last season

Marguette responded by holding No. 21 West Virginia to 5for-22 shooting from 3-point range on Saturday, then turned the resulting long rebounds into transition baskets in an 81-63 victory

"We never wanted to stop running," Crean said.

Dominic James snapped out of his shooting slump to score 21 points for Marguette (15-4, 2-2), which dropped out of the national rankings last week after losing its first two Big East conference games to unranked opponents.

The Golden Eagles rebounded with a victory at No. 24 Connecticut on Wednesday night, and now have won two straight against ranked teams.

The Mountaineers (13-3, 3-2) had their first conference loss at Notre Dame on Tuesday night to snap an eight-game winning streak and now have lost two straight on the road. West Virginia coach John Beilein said it's only natural that his young team will struggle at times.

"We're going to have some games like this, and we're going to have to suck it up and try to play better," Beilein said.

Frank Young scored 11 to lead West Virginia.

"We haven't played with poise," Young said. "We're not playing well under pressure. We let the crowd get into it.'

O-D-REB PF

0-0-0 2-2-4 0-2-2 0-3-3 1-1-2 0-0 1-3 2-2 2-2 3-3 2-2 0-0 3-4

0-1-1 1-0-1 1-4-5

7-19 26

1-4-5 3-6-9

3-6-9 0-1-1 1-4-5 1-3-4 0-4-4 0-0-0

0-2-2 0-0-0 0-0-0

1-0-1 3-1-4

14-26

40

63 81

0

1 2 2 10

TP

11 9

63

21 11 13

2 0000

5 0

02 000 0 0

2

0 1 0 0 0 0 0 0 0 0 0 0

0 0

20 81 TO B S MIN

0 3 2 32 30

TO В S MIN

0 0

0

0 0

5 11 200

0

Õ

19 17 0 11 200

1 18

0 0 0

The Golden Eagles' 81-point performance was the most points the Mountaineers have given up all season.

Marquette 81, 22/22 West Virginia 63

3-8 0-4 2-2 5-5 1-1-2 1-3-4

0-0 0-1 1-3 0-2 0-0

0-2 0-1 1-1

5-22 22.7 20-23 87.0

3-5 0-0

0-1 0-3 4-4 0-0 0-0 0-0 0-0 0-0 0-0 0-0 0-0

8-14 57.1 29-55 52.7

> 1st 2nd Total

30 40 33 41

FT O-D-RFB PF TP

2-4 3-5 0-0 0-0 3-4 0-0

0-0 0-0

0-0 2-2

15-23 65.2

FG 3P FT

3-10 2-7 2-2 4-11 2-6 0-2 2-4 0-2 1-2 3-3

19-49

38.8

FG

1-1 4-9 1-1 0-0 1-2 1-2 0-0-0 4-1-5 0 1 4 9 0 0 0 2 4 7 0 0

8-17 4-10 5-6 1-4 5-5 1-1 0-1

0-0 0-0 0-0

0-1

Officials: Tim Higgins, Joe Lindsay, Jeff Clark Attendance: 17,468

g

g g

West Virginia

Young Ruoff

Summers Alexander Nichols

Butler Mazzula

Bawinkel

Smalligan

Marquette

Hayward Barro

James McNeal

Matthews Fitzgerald Cubillan

Burke Blackledge

Kinsella

Kuphall Lott

Totals

Score by Periods

st Virginia

Marguette

Brice

Smith

Totals

24/- Marguette 74, Louisville 65

Game 20 • January 15, 2007 Freedom Hall • Louisville, Ky.

LOUISVILLE, Ky. (AP) — Dominic James let the shot go and immediately raised his arms.

After making his third straight deep 3-pointer, the Marquette guard was ready to celebrate.

James scored 18 points - 11 during a decisive second-half run - to put an exclamation point on Marquette's return to the Top 25, as the 24th-ranked Golden Eagles raced by Louisville 74-65 on Monday night.

"This just happened to be my night," James said. "Big players step up at big moments. I knew it was my time for my team.'

Marguette (16-4, 3-2) won its third straight behind a balanced attack that had four players in double figures and a defense that held the Cardinals (12-6, 2-2) to 42 percent shooting.

"We wanted to stay poised against their press and play our game," James said. "We didn't want to let the crowd rattle us."

The Golden Eagles committed just 13 turnovers in the face of constant pressure from the Cardinals and made 14 of 17 free throws. Not bad for a team that came in shooting 62 percent from the line.

Marguette had been ranked as high as eighth earlier in the season but dropped out of the poll after opening Big East play with consecutive losses to Providence and Syracuse. Wins last week over Connecticut and West Virginia pushed the Golden Eagles back into the Top 25 on Monday, and coach Tom Crean thinks they could stick around this time.

"The most important thing is we're starting to get better, we're starting to learn how to play," Crean said.

24/- Marguette 74, Louisville 65

O-D-REB PF TP TO B S MIN Marquette FG 3P FT Α Fitzgerald Barro 2-6 6-10 1-5 0-0 1-1 2-2 3-2-5 4-7-11 2 6 14 0 0 1 0 5 7 1 0 0 30 29 35 28 36 22 8 Barro James McNeal Matthews Cubillan Burke 7-16 4-10 5-6 0-2 0-0 1-1 1-1 0-0 7-8 4-6 0-0 0-0 0-0 0-0 0-0 4-7 0-2 3-4 0-2 0-0 0-3-3 0-2-2 1-4-5 0-1-1 1-0-1 0-1-1 1-2-3 18 15 17 0 0 0 0 0 0 0 02 0 0 Hayward Kinsella 0 0 8 0-0 0-0 1 2 0 0 0 0 0 Team 1.1.3 Totals 26-52 50.0 8-20 40.0 14-17 82.4 74 13 0 4 200 11-23 34 Louisville FG D-D-REI S MIN 10 18 13 Williams 4-16 0-0 8-9 0-2-2 2-8 3 0 0 2 1 40 30 29 31 32 1 0 0 0 0 5-9 6-12 0-3 5-9 Padgett 0-0 6-3-9 2 0-0 2-2 0-0 Sosa 1-3 0-2 1-3 0-2-2 0 1 g Jenkins 1-1-2 2 11 Smith 1-3-4 Palacios Clark Scott 0-1 0-0 0-1 0-0 0-0 3-3-6 0-2-2 0-0-0 3-5 0-0 0-1 2-2 1-4 0-0 0-2 0-0 0 2 0 0 0 0 19 8 5 5 Caracter 1-2 0-0 1-0-1 0-0-0 0 0 0 0 2 1 0 2 Farley Team 1-1-2 24-57 42.1 16 65 10 8 2 7 200 Totals 4-18 22.2 13-19 68.4 13-17 30 Officials: Jim Burr, John Cahill, Ed Corbett Attendance: 19,434

Score by Periods	1st	2nd	Total
Marguette	33	41	74
Louiovillo	20	25	4 E

24/- Marquette 77, 6/6 Pittsburgh 74 • OT Game 21 • January 21, 2007

Petersen Events Center • Pittsburgh, Pa.

PITTSBURGH (AP) — Dominic James made two free throws after being fouled with less than a second remaining in overtime and no. 24 Marguette rallied after squandering an 11-point lead to surprise no. 6 Pittsburgh 77-74, making all 10 of its free throws in overtime.

James scored 23 points and Dan Fitzgerald and Wesley Matthews had 14 each as the Golden Eagles (17-4, 4-2) improved to 4-1 against Top 25 teams and dealt Pittsburgh (17-3, 5-1) only its second home court loss in 30 games the last two seasons. Pitt is 0-3 against ranked teams.

"We haven't lost a lot, and this is disappointing," Pitt coach Jamie Dixon said. "But there's not many times a team is going to go 10-of-10 at the line in overtime and lose."

Ronald Ramon scored 21 points and 7-footer Aaron Gray had 16 points and nine rebounds despite sitting out the final 3 1/2minutes of regulation, when Pitt surged back after trailing 60-51 following Fitzgerald's two 3s. Fitzgerald also hit an important 3 during the overtime.

The Panthers, who had never led or been tied since holding a 10-9 lead, sent it to overtime on Ramon's two free throws that made it 64-all with 3.5 seconds remaining.

Asked what was going through his mind when he stepped to the line, James said, "Ice water was going through my mind at the end. I've never had two free throws to win a game like that."

Last year, James sat out for 8 1/2 minutes at Pittsburgh following a collision with Antonio Graves, and the Panthers came back to win 77-71.

24/- Marquette 77, 6/6 Pittsburgh 74 • OT

Marquette		FG	3P	FT	O-D-REB	PF	TP	Α	TO	В	S	MIN
Hayward	f	2-5	0-1	0-0	1-0-1	3	4	0	3	0	1	9
Barro	f	4-5	0-0	4-6	0-7-7	3	12	0	4	3	0	39
James	g	6-14	4-9	7-8	0-1-1	3	23	5 2	0	0	0	39
McNeal	ġ	3-10	1-3	1-1	0-3-3	5	8		3	0	1	33
Matthews	g	2-5	0-1	10-11	1-2-3	4	14	1	0	0	3	33
Fitzgerald		4-7	4-6	2-2	0-2-2	5	14	1	0	0	1	30
Cubillan		0-3	0-2	0-0	0-4-4	1	0	2	2	0	0	30
Burke		1-1	0-0	0-2	0-3-3	2	2	0	1 1	0	0	10
Kinsella Team		0-0	0-0	0-1	0-0-0 3-2-5	2	0	U	1	0	0	2
		00.50	0.00	04.04		00			<u> </u>	0	,	0.05
Totals		22-50	9-22	24-31	5-24	28	77	11	15	3	6	225
		44.0	40.9	77.4	29							
Pittsburgh		50		FT							~	
		FG	3P	FT	O-D-REB	PF	TP	Α	TO	В	S	MIN
Kendall	f	FG 3-8	3P 0-1	4-6	0-D-REB 3-3-6	PF 5	TP 10	A 4	T0 1	0 B	<u>S</u>	MIN 34
Kendall Cook	f f	-	-			5 5		4	1 4	0		34 35
Cook Gray		3-8 4-9 7-14	0-1 0-2 0-0	4-6 3-4 2-8	3-3-6 2-2-4 3-6-9	5 5 4	10 11 16	4 2 2	1 4 4	0 0 1	1 1 0	34 35 35
Cook Gray Fields	f	3-8 4-9 7-14 1-4	0-1 0-2 0-0 0-1	4-6 3-4 2-8 0-0	3-3-6 2-2-4 3-6-9 0-2-2	5 5 4 5	10 11 16 2	4 2 2 4	1 4 4 2	0 0 1 0	1 1 0 0	34 35 35 27
Cook Gray Fields Graves	f C	3-8 4-9 7-14 1-4 3-10	0-1 0-2 0-0 0-1 1-7	4-6 3-4 2-8 0-0 5-7	3-3-6 2-2-4 3-6-9 0-2-2 1-4-5	5 5 4 5 2	10 11 16 2 12	4 2 2 4 4	1 4 4 2 1	0 0 1 0	1 1 0 0 1	34 35 35 27 39
Cook Gray Fields Graves Benjamin	f c g	3-8 4-9 7-14 1-4 3-10 0-1	0-1 0-2 0-0 0-1 1-7 0-1	4-6 3-4 2-8 0-0 5-7 2-3	3-3-6 2-2-4 3-6-9 0-2-2 1-4-5 1-0-1	5 5 4 5 2 1	10 11 16 2 12 2	4 2 2 4 4 0	1 4 2 1 2	0 0 1 0 1 0	1 1 0 1 1 0	34 35 35 27 39 10
Cook Gray Fields Graves Benjamin Ramon	f c g	3-8 4-9 7-14 1-4 3-10 0-1 5-9	0-1 0-2 0-0 0-1 1-7 0-1 4-6	4-6 3-4 2-8 0-0 5-7 2-3 7-8	3-3-6 2-2-4 3-6-9 0-2-2 1-4-5 1-0-1 0-4-4	5 5 4 5 2 1 2	10 11 16 2 12 2 21	4 2 4 4 0 1	1 4 2 1 2 1	0 0 1 0 1 0 0	1 1 0 1 1 0	34 35 35 27 39 10 34
Cook Gray Fields Graves Benjamin Ramon Biggs	f c g	3-8 4-9 7-14 1-4 3-10 0-1 5-9 0-0	0-1 0-2 0-0 0-1 1-7 0-1 4-6 0-0	4-6 3-4 2-8 0-0 5-7 2-3 7-8 0-0	3-3-6 2-2-4 3-6-9 0-2-2 1-4-5 1-0-1 0-4-4 0-0-0	5 5 4 5 2 1 2 0	10 11 16 2 12 2 21 0	4 2 4 4 0 1 0	1 4 2 1 2 1 1	0 0 1 0 1 0 0 0 0	1 0 0 1 0 1 0	34 35 35 27 39 10 34 6
Cook Gray Fields Graves Benjamin Ramon Biggs Young	f c g	3-8 4-9 7-14 1-4 3-10 0-1 5-9	0-1 0-2 0-0 0-1 1-7 0-1 4-6	4-6 3-4 2-8 0-0 5-7 2-3 7-8	3-3-6 2-2-4 3-6-9 0-2-2 1-4-5 1-0-1 0-4-4 0-0-0 1-1-2	5 5 4 5 2 1 2 0 1	10 11 16 2 12 2 21	4 2 4 4 0 1	1 4 2 1 2 1 1 1	0 0 1 0 1 0 0	1 1 0 1 1 0	34 35 35 27 39 10 34
Cook Gray Fields Graves Benjamin Ramon Biggs Young Team	f c g	3-8 4-9 7-14 1-4 3-10 0-1 5-9 0-0 0-0	0-1 0-2 0-0 0-1 1-7 0-1 4-6 0-0 0-0	4-6 3-4 2-8 0-0 5-7 2-3 7-8 0-0 0-0	3-3-6 2-2-4 3-6-9 0-2-2 1-4-5 1-0-1 0-4-4 0-0-0 1-1-2 3-3-6	5 4 5 2 1 2 0 1	10 11 16 2 12 2 21 0 0	4 2 4 4 0 1 0 0	1 4 2 1 2 1 1 1 1	0 0 1 0 1 0 0 0 0	1 0 0 1 0 1 0	34 35 27 39 10 34 5
Cook Gray Fields Graves Benjamin Ramon Biggs Young	f c g	3-8 4-9 7-14 1-4 3-10 0-1 5-9 0-0 0-0 23-55	0-1 0-2 0-0 0-1 1-7 0-1 4-6 0-0 0-0 5-18	4-6 3-4 2-8 0-0 5-7 2-3 7-8 0-0 0-0 23-36	3-3-6 2-2-4 3-6-9 0-2-2 1-4-5 1-0-1 0-4-4 0-0-0 1-1-2 3-3-6 14-25	5 5 4 5 2 1 2 0 1	10 11 16 2 12 2 21 0	4 2 4 4 0 1 0	1 4 2 1 2 1 1 1	0 0 1 0 1 0 0 0 0	1 0 0 1 0 1 0	34 35 35 27 39 10 34 6
Cook Gray Fields Graves Benjamin Ramon Biggs Young Team	f c g	3-8 4-9 7-14 1-4 3-10 0-1 5-9 0-0 0-0	0-1 0-2 0-0 0-1 1-7 0-1 4-6 0-0 0-0	4-6 3-4 2-8 0-0 5-7 2-3 7-8 0-0 0-0	3-3-6 2-2-4 3-6-9 0-2-2 1-4-5 1-0-1 0-4-4 0-0-0 1-1-2 3-3-6	5 4 5 2 1 2 0 1	10 11 16 2 12 2 21 0 0	4 2 4 4 0 1 0 0	1 4 2 1 2 1 1 1 1	0 0 1 0 1 0 0 0 0	1 0 0 1 0 1 0	34 35 27 39 10 34 5

Officials: Tim Higgins, Tony Greene, Curtis Shaw Attendance: 12,508

Score by Periods	1st	2nd	OT	Total
Marquette	32	32	13	77
Pittsburgh	27	37	10	74



15/20 Marguette 89, Seton Hall 76 Game 22 • January 24, 2007 Bradlev Center • Milwaukee

MILWAUKEE (AP) — Three days after its victory over Big East leading Pittsburgh, Marguette sophomores Wesley Matthews and Jerel McNeal scored 22 points apiece and No. 15 Marguette had little trouble beating Seton Hall 89-76 on Wednesday night.

"It's really hard to maintain a top-notch intensity level that these guys have maintained the past few weeks," Golden Eagles coach Tom Crean said. "Our guys are really doing quite well with it. They come to play, they come to win, they come to work hard."

thrilling 77-74 overtime victory at Pittsburgh on Sunday. The player. It's just about the team." Golden Eagles have won five consecutive games after starting conference play with losses to Providence and Syracuse.

The reason for the improved play has been Marguette's ability to drive to the basket instead of relying on 3-point shots. In their losses to Providence and Syracuse, the Golden Eagles went 8-for-44 in 3-pointers.

Against Seton Hall, Marquette scaled back its long jumpers, making 5-of-12 threes, instead using speed to outscore Seton Hall, 38-2, in fastbreak points and 56-30 in the paint.

"We went to the hole," said Matthews, who tied his career high in points

has lost two consecutive games. The Pirates started the season 6-1, but have gone 5-7 since.

McNeal has big a big part of Marguette's success. He made 9-of-15 shots, and had seven rebounds, four steals and a careerhigh 10 assists.

15/20 Marquette 89, Seton Hall 76

Seton Hall		FG	3P	FT	O-D-REB	PF	TP	Α	TO	В	S	MIN
aing	f	5-14	0-1	3-6	3-6-9	3	13	3	4	0	2	38
Gaines	f	3-5	1-1	2-3	1-3-4	1	9	1	0	0	0	19
Garcia	С	5-6	0-0	0-0	2-0-2	3	10	0	0	0	0	17
Harvey	g	4-10	1-1	5-5	0-1-1	4	14	2	6	0	0	37
Davis	ğ	2-8	1-2	0-0	1-3-4	4	5	2	0	0	2	20
Vutter		7-12	2-5	2-2	3-4-7	2	18	1	2	0	0	32
Pratt		0-1	0-0	0-0	0-0-0	1	0	0	0	0	1	3
Marshall		0-0	0-0	0-0	0-0-0	0	0	0	1	0	0	1
/lessy		0-1	0-1	0-0	0-4-4	4	0	0	0	0	0	9
Gause		2-6	2-6	1-2	1-0-1	2	7	2	1	0	2	24
leam 🛛					1-2-3	1						
Fotals		28-63	7-17	13-18	12-23	25	76	11	14	0	7	200
		44.4	41.2	72.2	35							
Aarquette		FG	3P	FT	O-D-REB	PF	TP	А	ТО	В	S	MIN
layward	f	3-4	0-1	1-4	1-2-3	3	7	0	0	0	0	16
Barro	f	6-7	0-0	1-2	5-1-6	2	13	ō	1	1	2	25
lames	g	5-10	1-3	0-4	0-4-4	2	11	4	1	0	1	36
/cNeal	ğ	9-15	2-4	2-2	0-7-7	2	22	10	3	1	4	34
/latthews	g	6-13	0-0	10-12	1-4-5	2	22	2	4	0	4	38
itzgerald	5	2-3	2-3	0-0	0-1-1	4	6	0	1	1	0	20
Cubillan		0-3	0-1	0-0	0-1-1	2	0	1	0	0	0	13
Burke		1-1	0-0	0-3	1-1-2	1	2	0	0	1	0	8
Cinsella		0-0	0-0	0-0	0-1-1	0	0	0	1	0	0	1
ott		1-1	0-0	4-4	0-2-2	1	6	0	0	1	0	9
eam					1-1-2		-	-	-	·		
otals		33-57	5-12	18-31	9-25	19	89	17	11	5	11	200
		57.9	41.7	58.1	34							

76

Officials: Jim Burr, J.D. Collins, Ray Perone
Technical fouls: Seton Hall-Team. Marguette-None.
AU 1 45 50/

Allenuarice. 15,500			
Score by Periods	1st	2nd	Total

Seton Hall 30 46 Marquette

15/20 Marguette 70, USF 68 Game 23 • January 27, 2007

Sun Dome • Tampa, Fla.

TAMPA, Fla. (AP) — Jerel McNeal had a hunch Marquette was going to be fine.

"Everybody just had a look in their eyes like: 'Hey, we're going to pull it out. We're not going to lose this game," the sophomore guard said Sunday after stealing a pass and driving nearly the length of the floor to make a layup at the buzzer to give the Golden Eagles (No. 20 ESPN/USA Today; No. 15 AP) a 70-68 victory over USF.

"It was an unbelievable feeling. ... It's just the character of Marquette (18-4, 5-2 Big East) avoided an upset after its this team," McNeal added. "It's not about me. It's not about one

> Dominic James scored 16 points and McNeal finished with 13 as Marguette (19-4, 6-2) won its sixth straight — all in Big East play — after losing its first two league games to Providence and Syracuse.

> James made a difficult layup in heavy traffic to tie the score with 15 seconds remaining, then McNeal provided his heroics after South Florida called a timeout to set up a potential gamewinning play with 9 seconds left.

"I just read it, just trusted my instincts, and I was able to come up with the ball and make a big play at the end," McNeal said.

McHugh Mattis inbounded to Chris Howard, who was trying It was the first time this season that Seton Hall (11-8, 3-4) to get the ball to Melvin Buckley when McNeal made the steal and dribbled upcourt. Howard hustled back to get defensive position under the basket, but was unable to stop McNeal from scoring.

14/15 Marguette 69, Providence 62

Game 24 • February 3, 2007 Bradley Center • Milwaukee

MILWAUKEE (AP) — Jerel McNeal didn't want to spoil Dwayne McNeal had 18 points and tied a career high with 12 rebounds, and Dan Fitzgerald had four 3-pointers to help No. 14 Marquette win its seventh straight game, beating Providence 69-62.

The victory came as Marguette retired Wade's No. 3 jersey at halftime.

"It was a real emotional day for him," McNeal said. "We definitely didn't want to mess that up by losing."

Sharaud Curry led Providence (14-7, 4-4 Big East) with 17 points. Herbert Hill added 14.

With the victory, the Golden Eagles (20-4, 7-2) reached the 20-win mark for the second straight year and fourth time in coach Tom Crean's seven-plus seasons. The Golden Eagles last won seven straight conference games in 2002-03, Wade's last with Marguette, en route to a 27-6 season and Final Four berth.

"We can get a lot better," Crean said. "I tell the team I was part of 22 straight at Michigan State as an assistant."

Wesley Matthews made all 10 of his free throws and finished with 12 points for the Golden Eagles.

Providence, coming off its first road win of the season at Connecticut last Saturday, held Marquette star Dominic James to six points, tying a season low, on 2-of-11 shooting but had no answer for McNeal early.

McNeal — a game after hitting a buzzer-beating layup to beat USF - made 6-of-8 shots and had 13 points and eight rebounds in the first half. Curry also had 13 first-half points.

Reserves David Cubillan and Fitzgerald were key in the second half, when each had a pair of 3-pointers.

15/20 Marquette 70, USF 68

Marquette		FG	3P	FT	O-D-REB	PF	TP	А	то	В	S	MIN
Hayward	f	0-3	0-1	1-2	2-0-2	2	1	0	1	0	1	13
Barro	f	5-9	0-0	1-2	2-3-5	3	11	Ō	3	Ō	2	34
James	q	5-11	2-6	4-7	0-3-3	2	16	6	3	0	4	33
McNeal		5-13	1-3	2-5	4-1-5	4	13	1	4	1		28
Matthews	ğ			8-8	2-4-6	0						35
Fitzgerald				0-0	1-1-2	4						14
												24
												11
		0-1	0-0	0-0		0	0	1	0	1	0	8
Team					3-1-4							
Totals		23-60	8-19	16-24	18-19	18	70	14	16	2	11	200
		38.3	42.1	66.7	37							
USF		FG	3P	FT	O-D-REB	PF	TP	А	то	В	S	MIN
Buckley	f	7-15	2-7	0-0	1-8-9	0	16	0	1	2	0	40
Mattis	f	9-12	0-0	2-6	4-5-9	2	20	4	5	6	1	31
Gransberry	С	5-8	0-0	1-2	2-3-5	5	11	1	3	1	0	24
Verdejo	g	3-3	1-1	2-2	0-3-3	2	9			0	1	25
Howard	ğ	2-2	0-0	3-5	0-3-3		7	9	5	0	0	31
Richardson		0-3	0-0	0-0	1-1-2		0	0	1	0	0	14
Lovett		0-0				0	0	0	0			1
		0-1				1	0		0			9
Bozeman		1-7	0-3	3-3		2	5	3	2	0	5	25
Team					0-3-3							_
Totals		27-51	3-11	11-18	10-26	16	68	20	19	10	8	200
		52.9	27.3	61.1	36							
Officials: Tor	iy G	ireene, .	Joe Lin	dsay, T	Im Cloughe	rty						
Iecnnical tou	JIS:	Marque	ette-Noi	ne. USI	Ieam.							
Attendance:	4,3	13										
Score by Pe	erio	ds	1st	2nd	Total							
	Hayward Barro James McNeal Matthews Fitzgerald Cubillan Burke Lott Team Totals USF Buckley Mattis Gransberry Verdejo Howard Richardson Lovett Saaka Bozeman Team Totals	Hayward f Barro f Barro f McNeal g McNeal g Fitzgerald Cubillan Burke Lott Totals USF Buckley f Mattis f Gransberry G Gransberry g Howard g Richardson Lovett Saaka Bozeman Team Totals	Hayward f 0.3 Barro f 5-9 James g 5-11 McNeal g 5-13 McNeal g 5-13 Mathews g 2-11 Flizgerald 3-3 3-7 Burke 0-2 Lot Totals 23-60 38.3 USF F G Buckley f 7-15 Mattis f 9-12 Gransberty 5 8 Verdejo g 3.3 Lovett 0-0 Saka Lovett 0-0 Saka Lovett 0-0 Saka Totals 27-51 52.9 Officials: Tory 52.9	Hayward f 0-3 0-1 Barro f 5-9 0-0 James g 5-11 2-0 McNeal g 5-13 1-3 Matthews g 2-11 0-1 Fitzgerald 3-3 2-2 Cubilian 3-7 3-6 Burke 0-2 0-0 Lott 0-1 0-0 Team 23-60 8-19 38.3 42.1 USF FG 3P Buckley f 7-15 2-7 Mattis f 9-12 0-0 Gransberry 5-8 0-0 Verdejo 3-3 1-1 Gransberry 5-8 0-0 0-0 0-2 0-0 0 Rotava 0-0 0-2 0-0 0-2 0-0 0-2 0-1 0-1 0-0 0-2 0-1 0-1 0-0 0-3 3-1 1 0-2 0-0 0-3 0-0 0-2 0-3 0-0 <t< td=""><td>Hayward f 0.3 0.1 1.2 Barro f 5.9 0.0 1.2 Barro f 5.9 0.0 1.2 James g 5.11 3.4 6.4.7 McNeal g 5.13 1.3 2.5 Mathews g 2.11 0.1 8.8 Fitzgeraid 3.7 3.6 0.0 Duttle 0.2 0.0 0.0 Lott 0.1 0.0 0.0 Totals 23.60 8-19 16.24 38.3 42.1 60.1 1.2 Verdejo g 3.3 1.4 2.4 Verdejo g 3.3 1.4 2.4 Verdejo g 3.3 1.1 2.2 Howard g 2.2 0.0 3.5 Richardson 0.40 0.40 0.40 0.40 Saaka 0.1 0.40 0.40 0.40<!--</td--><td>$\begin{array}{c ccccccccccccccccccccccccccccccccccc$</td><td>$\begin{array}{c ccccccccccccccccccccccccccccccccccc$</td><td>$\begin{array}{c ccccccccccccccccccccccccccccccccccc$</td><td>$\begin{array}{c ccccccccccccccccccccccccccccccccccc$</td><td>$\begin{array}{c ccccccccccccccccccccccccccccccccccc$</td><td>$\begin{array}{c ccccccccccccccccccccccccccccccccccc$</td><td>$\begin{array}{cccccccccccccccccccccccccccccccccccc$</td></td></t<>	Hayward f 0.3 0.1 1.2 Barro f 5.9 0.0 1.2 Barro f 5.9 0.0 1.2 James g 5.11 3.4 6.4.7 McNeal g 5.13 1.3 2.5 Mathews g 2.11 0.1 8.8 Fitzgeraid 3.7 3.6 0.0 Duttle 0.2 0.0 0.0 Lott 0.1 0.0 0.0 Totals 23.60 8-19 16.24 38.3 42.1 60.1 1.2 Verdejo g 3.3 1.4 2.4 Verdejo g 3.3 1.4 2.4 Verdejo g 3.3 1.1 2.2 Howard g 2.2 0.0 3.5 Richardson 0.40 0.40 0.40 0.40 Saaka 0.1 0.40 0.40 0.40 </td <td>$\begin{array}{c ccccccccccccccccccccccccccccccccccc$</td> <td>$\begin{array}{cccccccccccccccccccccccccccccccccccc$</td>	$\begin{array}{c ccccccccccccccccccccccccccccccccccc$	$\begin{array}{cccccccccccccccccccccccccccccccccccc$					

Marquette

35 35 70

14/15 Marquette 69, Providence 62

Providence		FG	3P	FT	O-D-REB	PF	TP	А	то	В	S	MIN
McDermott Hill	f f	2-8 7-15	0-1 0-0	0-2 0-2	2-4-6 2-3-5	0 4	4 14	10 1	0 4	0 0	6 0	38 36
Kale Curry	c g	3-5 8-18	0-0 1-4	0-0 0-0	3-3-6 1-1-2	3 3	6 17	0 4	2 3 2 2	2 0	2 0	22 37
Efejúku Williams McKenzie	g	2-5 2-5 2-5	1-3 1-2 1-4	3-4 3-3 0-0	0-5-5 0-1-1 0-1-1	1 4 3	8 8 5	1 1 1	2 2 2	0 0 0	1 0 0	32 19 16
Team					2-1-3				1	-		
Totals		26-61 42.6	4-14 28.6	6-11 54.5	10-19 29	18	62	18	16	2	9	200
Marquette		FG	3P	FT	O-D-REB	PF	TP	А	TO	В	S	MIN
Hayward Barro	f f	2-5 3-6	0-0 0-0	1-2 0-4	3-2-5 3-3-6	3 1	5 6	1 1	1 1	0 2	2 2	13 30
James McNeal	g g	2-11 8-13	0-4 1-3	2-4 1-4	0-2-2 3-9-12	1 3	6 18	3 5	2 5 5	0 1	0 1	31 35
Matthews Fitzgerald	g	1-6 5-7	0-2 4-6	10-10 0-0	1-1-2 3-2-5	4	12 14	1	0	0	0	30 25
Cubillan Burke Lott		2-4 0-0 1-1	2-3 0-0 0-0	0-0 0-0 0-0	0-3-3 0-0-0 1-3-4	1 1 4	6 0 2	1 0 1	2 1 4	0 0 1	1 0 0	21 5 10
Team Totals		24-53	7-18	14-24	1-2-3	. 19	69	. 14	21	4	7	200
TUIdIS		45.3	38.9	58.3	42	17	09	14	21	4	'	200

Officials: Tim Higgins, Tony Greene, William Bush

Score by Periods	1st	2nd	Total
Providence	30	32	62
Marguette	33	36	69

11/12 Marguette 67, Rutgers 47 Game 25 • February 7, 2007 Bradley Center • Milwaukee

MILWAUKEE (AP) — Ousmane Barro had 11 points and 11 rebounds to lead no. 11 Marguette to a 67-47 win over Rutgers on Wednesday night.

Dominic James, Marquette's leading scorer, had his second consecutive subpar scoring game, tying a season-low with six points on 1-of-7 shooting. In the Golden Eagles' 69-62 victory over Providence on Saturday, he also was held to six points, making only 2-of-11 shots.

James, though, had seven assists without any turnovers in 34 minutes

"You have off nights," said Marguette assistant Bennie Seltzer, filling in during a post-game news conference because Tom Crean was feeling ill. "He didn't shoot it well. But as a point guard your passing is never off. Tonight was no different with that.'

The Golden Eagles (21-4, 8-2 Big East) opened the conference season with losses to Providence and Syracuse, but are unbeaten since.

Rutgers (9-15, 2-9) has lost three consecutive games and eight of nine.

Jerel McNeal, Wesley Matthews, David Cubillan and Dan Fitzgerald each scored 10 points as Marguette easily won a tuneup before a key game Saturday against No. 22 Georgetown. "Five players in double figures: That's what happens when

you share the ball," Matthews said. Rutgers has had trouble scoring and rebounding all season

and continued to struggle against Marquette. The Scarlet Knights made only 17-of-48 shots (35 percent)

11/12 Marquette 67, Rutgers 47

Rutgers		FG	3P	FT	O-D-REB	PF	TP	А	то	В	S	MIN
Hill	f	5-7	0-0	0-0	4-2-6	3	10	1	2	0	0	25
Inman	f	3-9	1-4	4-6	2-5-7	3	11	3	2	1	0	33
Griffin	f	3-12	1-4	0-0	2-3-5		7	0	Õ	1	1	28
Webb	g	4-10	3-7	1-1	0-4-4	5 2	12	1	2	ò	1	38
Farmer	g	0-4	0-0	1-2	0-1-1	ĩ	1	4	2	õ	Ó	35
Nelson	9	0-2	0-1	0-0	0-1-1	ò	0	1	ĩ	õ	1	13
N'Diaye		2-3	0-0	2-4	1-2-3	2	6	0	1	2	0	20
Mimmo		0-0	0-0	0-0	0-0-0	0	0	0	0	0	0	2
Cherry		0-1	0-1	0-0	0-0-0	0	0	0	0	0	0	2
Keating		0-0	0-0	0-0	0-1-1	0	0	0	0	0	0	4
Russell		0-0	0-0	0-0	0-0-0	1	0	0	0	0	0	0+
Team									1			
Totals		17-48	5-17	8-13	9-19	17	47	10	11	4	3	200
		35.4	29.4	61.5	28							
Marquette		FG	3P	FT	O-D-REB	PF	TP	А	TO	В	S	MIN
Fitzgerald	f	4-14	2-7	0-0	2-2-4	2	10	0	0	1	0	30
Barro	f	5-9	0-0	1-2	5-6-11	0	11	0	2	0	1	31
James	g	1-7	0-4	4-4	1-3-4	3	6	7	0	0	1	34
McNeal	ġ	4-7	2-4	0-0	0-5-5	4	10	4	4	2	0	28
Matthews	ġ	4-8	0-1	2-4	4-2-6	5	10	1	2	0	0	31
Cubillan		2-6	2-5	4-4	2-1-3	1	10	2	0	0	0	23
Burke		0-1	0-0	1-2	0-1-1	1	1	0	0	0	0	7
Blackledge		0-0	0-0	0-0	0-0-0	0	0	1	0	0	0	1
Hayward		2-3	1-2	0-0	0-3-3	0	5	0	0	0	0	10
Kinsella		0-0	0-0	0-0	0-0-0	0	0	0	0	0	0	1
Brice		0-0	0-0	0-0	0-0-0	0	0	0	0	0	1	1
Kuphall		1-1 1-1	0-0	0-0	0-0-0	0	2	0 1	0	0	0	1
Lott		1-1	0-0	0-0	0-0-0		2		U	U	0	2
Team					2-1-3						-	
Totals		24-57 42.1	7-23 30.4	12-16 75.0	16-24 40	17	67	16	8	3	3	200
Officials: Bol Attendance: Score by Pe	17,	194	at Dris	coll, Wa 2nd	ally Rutecki Total							

Rutgers Marguette 24 35 22/23 Georgetown 76, 11/12 Marquette 58 Game 26 • February 10, 2007

Verizon Center • Washington, D.C.

WASHINGTON (AP) - Roy Hibbert and Jeff Green combined for 47 points Saturday and No. 22 Georgetown celebrated the 100th anniversary of Hoyas basketball with a 76-58 victory over No. 11 Marguette

On a day in which Patrick Ewing was honored as the most popular player on the school's all-century team, Hibbert maintained the legacy of the great Georgetown centers with 23 points and 11 rebounds, and big forward Green matched his career-high with 24 points in the seventh-straight victory for the Hoyas (18-5, 8-2 Big East) and their first win over a Top 25 team.

Hibbert's hook shot and Green's 3-pointer started a 23-5 game-ending run that broke open a close game. Marguette trailed 53-52 after Jerel McNeal's 3-pointer with 7:29 remaining, but the Golden Eagles made only one field goal and four free throws the rest of the game.

Ousmane Barro had 14 points and 12 rebounds for the Golden Eagles (21-5, 8-3 Big East), who had won eight straight. The sophomore guard trio of Dominic James, Wesley Matthews and McNeal combined for 19 points, less than half of their 42.6 average. James' shooting woes continued - he went 2-for-17 from the field and is 5-for-35 over his last three games.

The game was a classic battle of speed vs. size, of Marquette's drive-to-the-basket backcourt against Georgetown's towering frontcourt of Hibbert and Green. The Golden Eagles wanted to play fast; the Hoyas were deliberate.

22/23 Georgetown 76, 11/12 Marquette 58

Marquette		FG	3P	FT	O-D-REB	PF	TP	А	TO	В	S	MIN
James	*	2-17	0-6	2-2	0-4-4	1	6	3	2	0	0	34
McNeal	*	5-13	1-5	0-0	1-2-3	5	11	1	3	0	1	26
Matthews	*	1-3	0-1	0-0	0-2-2	2	2	1	2	0	0	19
Hayward	*	4-7	1-1	5-5	3-1-4	1	14	0	0	0	0	17
Barro	*	5-8	0-0	4-4	7-5-12	5	14	2	1	1	2	30
Fitzgerald		3-4	1-2	0-0	1-2-3	2	7	1	1	1	0	27
Cubillan		1-8	1-6	0-0	0-2-2	1	3	1	0	0	0	26
Burke		0-1	0-0	1-2	2-0-2	0	1	0	0	0	0	8
Blackledge		0-0	0-0	0-0	0-0-0	1	0	0	0	0	0	4
Kinsella		0-1	0-0	0-0	0-2-2	3	0	0	0	1	0	9
Team					1-0-1				1			
Totals		21-62	4-21	12-13	15-20	21	58	9	10	3	3	200
		33.9	19.0	92.3	35							
Georgetown		FG	3P	FT	O-D-REB	PF	TP	Α	TO	В	S	MIN
Wallace	*	3-9	1-4	3-4	1-5-6	2	10	6	1	0	1	36
Summers	*	4-7	2-3	0-1	1-4-5	3	10	2	1	1	0	33
Sapp	*	3-6	1-3	2-2	0-3-3	3	9	2	2	0	1	32
Green	*	9-15	2-4	4-5	2-3-5	1	24	4	1	1	0	38
Hibbert	*	7-12	0-0	9-11	4-7-11	3	23	0	4	3	1	35
Macklin		0-1	0-0	0-0	1-0-1	0	0	0	0	0	0	4
Rivers		0-2	0-0	0-0	0-1-1	0	0	0	0	0	0	8
Crawford		0-1	0-1	0-0	1-0-1	1	0	0	0	0	0	4
Ewing		0-2	0-1	0-0	2-1-3	0	0	1	1	1	0	10
Team					1-2-3							
Totals		26-55	6-16	18-23	13-26	13	76	15	10	6	3	200
		47.3	37.5	78.3	39							
	~											
Officials: Ed			ian O'C	onnell,	Frank Scag	liotta						
Attendance:	17,	807										
Score by Pe	orio	de	1st	2nd	Total							
Marquette		us	26	32	58							
Georgetown			28	48	76							
Congetown			20	10	.0							

DePaul 72, 12/13 Marguette 67

Game 27 • February 14, 2007 Allstate Arena • Rosemont, Ill.

ROSEMONT, III. (AP) — Marquette coach Tom Crean promised to bring a megaphone next time his team plays at the Allstate Arena. That way, he said, maybe the referees will be able to hear his cries for a timeout.

Crean tried to stop the clock and set up a play in the final minute Wednesday night. But when he couldn't get one called, Dominic James put up about a 30-foot airball with 14 seconds to go and DePaul was able to hold on and upset Marguette (No. 13 ESPN/USA Today; No. 12 AP) 72-67.

"It must have been the loudest building in America for the referee not to hear me screaming for a timeout," Crean said. "We never got a chance to put this thing in our hands to at least tie it."

Draelon Burns' two free throws gave DePaul a 70-67 lead with 26 seconds left. But on the ensuing possession Marquette never got into its offense before James put up his long 3-point attempt that missed everything.

Sammy Mejia then made one of two free throws for DePaul, James missed another 3-pointer and then Karron Clarke dropped in one more free throw to give DePaul the final margin of victory with two seconds left.

"They won the game, but we would have loved to had an opportunity to see if we could execute at the end.'

James led Marquette (21-6, 8-4 in the Big East) with 17 points, while Jerel McNeal and Dan Fitzgerald added 16 points each for the Golden Eagles, who lost their second straight, both on the road.

DePaul 72, 12/13 Marquette 67

Marquette		FG	3P	FT	O-D-REB	PF	TP	А	TO	В	S	MIN
Hayward Barro	f f	2-4 0-4	0-0 0-0	0-2 0-0	3-5-8 3-6-9	4 1	4	0	1 0	0	0	19 30
James	g	6-17	1-5	4-7	1-3-4	3	17	6	3	Ő	1	38
McNeal	g	7-18	1-4	1-2	2-2-4	ĭ	16	2	4	1	3	36
Matthews	q	3-9	1-3	5-6	3-6-9	4	12	2	5	Ó	1	28
Fitzgerald	5	6-10	3-6	1-2	2-2-4	5	16	1	1	0	1	21
Cubillan		0-1	0-1	0-0	0-0-0	2	0	1	1	0	1	18
Burke		0-0	0-0	0-2	1-0-1	0	0	0	0	0	0	4
Kinsella		0-0	0-0	0-0	0-0-0	0	0	0	0	0	0	3
Lott		1-1	0-0	0-0	0-0-0	1	2	0	1	0	0	4
Team					4-1-5							
Totals		25-64	6-19	11-21	19-25	21	67	13	16	1	7	200
		39.1	31.6	52.4	44							
Marquette		FG	3P	FT	O-D-REB	PF	TP	А	то	В	S	MIN
				6-10	/ F 11	4	14	2	0	0	2	33
Chandler	f	4-11	0-2		0-2-11	4				0		
Chandler Thompson	f C	4-11 1-1	0-2 0-0	0-10	6-5-11 0-1-1	4	2		2 1	0 0	1	
Chandler Thompson Currie	C					1	2 7	0 3	1	0	1 1	13 26
Thompson	c g	1-1	0-0	0-0	0-1-1	1 1 3	2	0	1 2 4		1 1 2	13
Thompson Currie	C	1-1 3-7 2-9 6-13	0-0 0-2	0-0 1-1 4-5 5-7	0-1-1 0-0-0	1 1 3 2	2 7	0 3	1 2 4 3	0	1 1	13 26
Thompson Currie Burns Mejia Clarke	c g g	1-1 3-7 2-9 6-13 2-5	0-0 0-2 1-5 1-2 1-2	0-0 1-1 4-5 5-7 1-2	0-1-1 0-0-0 1-4-5 2-5-7 1-4-5	1 1 3 2 1	2 7 9 18 6	0 3 1 4 0	1 2 4 3 1	0 2 0 0 0	1 1 2 3 0	13 26 32 33 16
Thompson Currie Burns Mejia Clarke Clinkscales	c g g	1-1 3-7 2-9 6-13 2-5 1-3	0-0 0-2 1-5 1-2 1-2 0-1	0-0 1-1 4-5 5-7 1-2 0-0	0-1-1 0-0-0 1-4-5 2-5-7 1-4-5 0-1-1	1 1 3 2 1	2 7 9 18 6 2	0 3 1 4 0 1	1 2 4 3 1	0 2 0 0 0 0	1 2 3 0	13 26 32 33 16 13
Thompson Currie Burns Mejia Clarke Clinkscales Heard	c g g	1-1 3-7 2-9 6-13 2-5 1-3 5-6	0-0 0-2 1-5 1-2 1-2 0-1 2-3	0-0 1-1 4-5 5-7 1-2 0-0 2-2	0-1-1 0-0-0 1-4-5 2-5-7 1-4-5 0-1-1 2-2-4	1 1 3 2 1 1 4	2 7 9 18 6 2 14	0 3 4 0 1 1	1 2 4 3 1 1 0	0 2 0 0 0 0 2	1 2 3 0 0	13 26 32 33 16 13 21
Thompson Currie Burns Mejia Clarke Clinkscales Heard Butler	c g g	1-1 3-7 2-9 6-13 2-5 1-3	0-0 0-2 1-5 1-2 1-2 0-1	0-0 1-1 4-5 5-7 1-2 0-0	0-1-1 0-0-0 1-4-5 2-5-7 1-4-5 0-1-1 2-2-4 0-4-4	1 1 3 2 1	2 7 9 18 6 2	0 3 1 4 0 1	1 2 4 3 1	0 2 0 0 0 0	1 2 3 0	13 26 32 33 16 13
Thompson Currie Burns Mejia Clarke Clinkscales Heard	c g g	1-1 3-7 2-9 6-13 2-5 1-3 5-6	0-0 0-2 1-5 1-2 1-2 0-1 2-3	0-0 1-1 4-5 5-7 1-2 0-0 2-2	0-1-1 0-0-0 1-4-5 2-5-7 1-4-5 0-1-1 2-2-4	1 1 3 2 1 1 4	2 7 9 18 6 2 14	0 3 4 0 1 1	1 2 4 3 1 1 0	0 2 0 0 0 0 2	1 2 3 0 0	13 26 32 33 16 13 21
Thompson Currie Burns Mejia Clarke Clinkscales Heard Butler	c g g	1-1 3-7 2-9 6-13 2-5 1-3 5-6	0-0 0-2 1-5 1-2 1-2 0-1 2-3	0-0 1-1 4-5 5-7 1-2 0-0 2-2	0-1-1 0-0-0 1-4-5 2-5-7 1-4-5 0-1-1 2-2-4 0-4-4	1 1 3 2 1 1 4	2 7 9 18 6 2 14	0 3 4 0 1 1	1 2 4 3 1 1 0	0 2 0 0 0 0 2	1 2 3 0 0	13 26 32 33 16 13 21

Officials: Mike Kitts, Pat Driscoll, Bill Laubenstein Attendance: 14,503

Score by Periods	1st	2nd	Total
Varquette	33	34	67
DePaul	40	32	72



133

2006-07 BOX SCORES

Louisville 61, 12/13 Marguette 59

Game 28 • February 17, 2007 Bradley Center • Milwaukee

MILWAUKEE (AP) — Jerry Smith hit a 3-pointer as time expired to give Louisville a 61-59 comeback victory over No. 12 Marquette on Saturday night.

Smith, a freshman, scored all nine of his points on 3-pointers in the final 3:04 as Louisville (19-8, 9-4) took sole possession of third place in the Big East.

"I'm just speechless," said Smith, a freshman who played in high school at suburban Wauwatosa East. "I never dreamed about this."

With Marquette (21-7, 8-5) leading 59-58, Edgar Sosa took the inbounds pass up the court and found Smith open for the winning shot.

"He was in the right place at the right time," Marquette head coach Tom Crean said of Smith's shot. "We didn't have a hand up like I like. He got good elevation and knocked it down. Credit to him.'

After reviewing television replays for nearly two minutes, the referees ruled that Smith got the shot off on time.

It was the second victory over a ranked team for Louisville this week. The Cardinals won 66-53 at No. 7 Pittsburgh on Monday night.

Sosa scored 15 points and freshman Derrick Caracter had 14 points to lead Louisville. Terrence Williams, the Cardinals' leading scorer at 12 points a game, missed all six of his shots and was held scoreless with six turnovers.

Jerel McNeal scored 18 points to lead Marguette, which has lost three consecutive games for the first time this year.

Louisville 61, 12/13 Marquette 59

ouisville		FG	3P	FT	O-D-REB	PF	TP	Α	TO	В	S	MIN
Nilliams	f	0-6	0-2	0-2	3-4-7	3	0	6	6	0	2	38
Palacios	f	4-7	1-3	0-0	1-5-6	1	9	1	0	0	2	29
Padgett	С	2-3	0-0	2-2	1-0-1	5	6	1	0	1	0	7
Sosa	g	5-9	3-6	2-2	0-1-1	3	15	4	1	0	3	30
Jenkins	g	1-3	0-2	0-1	1-2-3	1	2	1	1	0	1	19
Clark		3-4	0-0	0-0	0-0-0	2	6	0	0	0	0	13
Scott		0-0	0-0	0-0	0-0-0	0	0	0	0	0	0	0+
Caracter		6-8	0-0	2-5	2-0-2	4	14	2	4	0	2	27
McGee		0-1	0-0	0-0	0-1-1	1	0	1	1	0	0	10
Smith		3-4	3-4	0-0	0-1-1	3	9	3	1	0	1	24
Farley		0-0	0-0	0-0	0-0-0	0	0	0	0	2	0	3
Totals		24-45	7-17	6-12	8-14	23	61	19	14	3	11	200
		53.3	41.2	50.0	22							
Marquette		FG	3P	FT	O-D-REB	PF	TP	А	ТО	В	S	MIN
Hayward	f	1-3	0-0	2-2	2-1-3	2	4	3	2	0	0	16
Barro	f	3-6	0-0	1-1	2-2-4	3	7	1	1	0	1	23
James	g	3-6	0-1	3-6	1-4-5	3 3 2	9	3	4	0	2	34
McNeal	ğ	6-13	3-4	3-5	1-0-1		18	4	3	1	1	37
Matthews	ğ	2-7	0-3	4-5	3-2-5	2 2	8	2	2	0	3	33
Fitzgerald		3-4	2-2	1-1	2-1-3	2	9	0		0	0	27
Cubillan		1-4	1-3	1-2	0-4-4	0	4	0	0	0	1	13
Burke		0-1	0-0	0-0	0-1-1	2	0	0	1	2	0	11
Kinsella		0-1	0-0	0-2	1-0-1	1	0	0	1	0	0	6
Team					3-0-3							
Totals		19-45	6-13	15-24	15-15	17	59	13	16	3	8	200
		42.2	46.2	62.5	30							

Officials: Curtis Shaw, Reggie Greenwood, John Higgins Attendance: 18,904

Score by Periods	1st	2nd	Total
Louisville	29	32	61
Marquette	28	21	50

16/16 Marquette 80, Villanova 67

Game 29 • February 19, 2007 Bradley Center • Milwaukee

MILWAUKEE (AP) — As far as Lazar Hayward was concerned, it was about time.

The freshman scored a career-high 18 points to lead No. 16 Marguette to an 80-67 victory over Villanova on Monday night.

Hayward, who entered the game averaging six points per game, had 13 in the first half before fouling out late in the second.

"Guys were making fun of me how it was about time I start playing this way," said Hayward, who was 5-for-7 from the floor. "I can't let this be a one-hit wonder."

Dominic James added 18 points and Wesley Matthews had 16 points for the Golden Eagles (22-7, 9-5 Big East), who snapped a three-game losing streak.

Marguette made all 16 of its free throws in the final 5:58 of the game. Matthews was 12-for-12 from the line.

For the game, Marguette shot 31-35 (88.6 percent) from the foul line. The team entered the game with a 64.2 shooting percentage, 15th out of 16 Big East teams.

"They've been struggling shooting free throws, but they were drilling them," Villanova coach Jay Wright said.

Scottie Reynolds scored 25 points for Villanova (18-9, 6-7),

which lost its second straight game.

"If there's a better freshman guard in the country, I'm not sure who it is," Marguette coach Tom Crean said of Reynolds. Curtis Sumpter added 14 points for the Wildcats, whose last

four losses have come against Top 25 teams.

"You're going to lose some games," Sumpter said. "You can't worry about that. You've got to focus on your next game.'

16/16 Marquette 80, Villanova 67

Marquette

N	Villanova		FG	3P	FT	O-D-REB	PF	TP	А	TO	В	S	MIN
3	Clark	f	2-6	1-3	0-0	3-2-5	5	5	2	2 2	1	2	32
9	Sumpter	f	3-8	0-2	8-11	3-2-5	4	14	2	2	0	0	27
7	Sheridan	С	1-4	0-0	2-3	1-2-3	3	4	0	2	2	1	19
)	Reynolds	g	7-15	5-10	6-7	0-1-1	4	25	2	5	0	2	37
9	Nardi	g	3-6	2-3	2-2	0-3-3	2 3 2	10	1	2	0	1	22
3	Benn		0-0	0-0	1-2	2-1-3	3	1	0	1	0	0	13
ŀ	Redding		0-4	0-3	0-1	1-3-4		0	1	2	0	2	30
7	Cunningham	1	2-5	0-0	4-6	1-1-2	4	8	1	1	0	1	20
)	Team					4-1-5				1			
1	Totals		18-48	8-21	23-32	15-16	27	67	9	18	3	9	200
5			37.5	38.1	71.9	31							
)			= 0					-		-		~	
	Marquette		FG	3P	FT	O-D-REB	PF	TP	Α	TO	В	-	MIN
	Hayward	f	5-7	2-3	6-8	2-2-4	5	18	0	1	0	0	28
4	Barro	f	1-1	0-0	0-0	2-2-4	4	2	0	1	3	1	27
5	James	g	5-13	2-7	6-6	1-2-3	4	18	5 3	4	1	2	35
3	McNeal	g	6-15	1-2	2-2	2-5-7	5	15	3	3 3	0	1	32
1	Matthews	g	2-5	0-1	12-12	3-4-7	1	16	2		0	3	27
7	Fitzgerald		0-1	0-0	3-3	0-0-0	2	3	0	1	0	0	9
8	Cubillan		2-6	2-6	2-2	0-1-1	2	8	1	0	0	0	29
	Burke		0-1	0-0	0-2	2-1-3	4	0	0	0	0	0	8
3	Kinsella		0-0	0-0	0-0	0-1-1	0	0	0	1	0	0	3 2
ļ	Lott		0-0	0-0	0-0	0-0-0	0	0	0	0	0	0	2
5	Team					1-1-2						_	
)	Totals		21-49	7-19	31-35	13-19	27	80	11	14	4	7	200
)			42.9	36.8	88.6	32							
	Officials: Joh Attendance:			aul Jan:	ssen, E	d Corbett							
		,											
	Score by Pe Villanova	erio	ds	1st 33	2nd 34	Total 67							

67

-/23 Notre Dame 85, 16/16 Marquette 73 Game 30 • February 24, 2007 Joyce Center • Notre Dame, Ind.

NOTRE DAME, Ind. (AP) — Luke Harangody scored 22 points and Tory Jackson added 21 — both career highs — to lead Notre Dame to an 85-73 victory over No. 16 Marquette on Saturday.

The Irish trailed by as many as 13 points midway through the first half, but used an 11-0 run late to take a 42-36 halftime lead. Marguette cut the lead to 42-40 early in the first half, but Colin Falls hit a 3 and scored on a rebound to extend the lead to seven points.

The Golden Eagles cut the lead to 54-50 when Wesley Matthews scored on a fastbreak with 14:08 left. But Luke Zeller hit a 3 for the Irish and Marguette never got closer than seven points

The Irish (22-6, 10-5), who finished the season unbeaten at home and beat a ranked team for the fourth time this season, can clinch a bye in the first round of the Big East tournament with a win at Rutgers on March 3. The Golden Eagles (22-8, 9-6) have lost four of their last five.

Harangody also matched his career high with 13 rebounds. Colin Falls added 14 points, including four 3-pointers. Russell Carter added 13 points and eight rebounds.

Wesley Matthews led Marquette with 17 points before fouling out with 5 minutes left. Jerel McNeal added 16 points and Dominic James had 14 points on 6-of-20 shooting. David Cubillan added 10 points for Marquette, which shot 36 percent.

Though it was just the second home sellout for Notre Dame, the Marquette fans ringing the top of the arena were louder than the Irish fans early.

-/23 Notre Dame 85, 16/16 Marquette 73

Marquette		FG	3P	FT	O-D-REB	PF	TP	А	то	В	S	MIN
Hayward	f	1-5	0-3	0-0	1-2-3	4	2	1	1	0	0	20
Barro	f	3-6	0-0	0-0	4-5-9	3	6	1	1	1	0	17
James	g	6-20	1-4	1-3	3-6-9	4	14	8	1	0	2	36
McNeal	g	3-10	2-3	8-11	3-0-3	4	16	0	4	0	1	28
Matthews	g	7-8	1-2	2-3	2-2-4	5	17	1	1	0	0	22
Fitzgerald		1-8	1-8	2-2	1-6-7	3	5	1	2	0	0	29
Cubillan		2-6	2-5	4-4	1-0-1	2	10	2	0	0	2	27
Burke		1-3	0-0	0-0	2-3-5	2	2	0	0	1	1	19
Kinsella		0-1	0-0	1-2	1-0-1	1	1	0	0	0	0	2
Lott		0-0	0-0	0-0	0-0-0	0	0	0	0	0	0	0+
Team					1-1-2				_			
Totals		24-67	7-25	18-25	19-25	28	73	14	10	2	6	200
		35.8	28.0	72.0	44							
Notre Dame		35.8 FG	28.0 3P	72.0 FT	44 O-D-REB	PF	TP	A	то	В	S	MIN
Notre Dame Kurz	f					PF 1	TP 5	A 0	<u>то</u> 1	<u>В</u>	S 0	MIN 24
Kurz	f f	FG	3P	FT	O-D-REB			0 0			0	
-	f	FG 2-6	3P 0-2	FT 1-1	0-D-REB 0-1-1	1	5	0 0 7	1 0 4	1	0	24
Kurz Harangody	f	FG 2-6 7-20	3P 0-2 0-0	FT 1-1 8-9	0-D-REB 0-1-1 9-4-13	1 5	5 22	0 0	1 0 4 3	1 1 0 0	0	24 29
Kurz Harangody Jackson Falls Carter	f	FG 2-6 7-20 6-12 5-9 3-12	3P 0-2 0-0 1-1 4-7 0-4	FT 1-1 8-9 8-11 0-0 7-8	O-D-REB 0-1-1 9-4-13 5-2-7 1-7-8 1-7-8 1-7-8	1 5 2 4 4	5 22 21 14 13	0 0 7 2 1	1 0 4 3 2	1 1 0 0 2	0 2 2 1 0	24 29 40
Kurz Harangody Jackson Falls Carter Peoples	f g g	FG 2-6 7-20 6-12 5-9 3-12 0-0	3P 0-2 0-0 1-1 4-7 0-4 0-0	FT 1-1 8-9 8-11 0-0 7-8 0-0	O-D-REB 0-1-1 9-4-13 5-2-7 1-7-8	1 5 2 4 4 0	5 22 21 14 13 0	0 0 7 2 1 0	1 0 4 3 2 0	1 1 0 2 0	0 2 2 1 0 0	24 29 40 35 33 0+
Kurz Harangody Jackson Falls Carter	f g g	FG 2-6 7-20 6-12 5-9 3-12 0-0 2-3	3P 0-2 0-0 1-1 4-7 0-4 0-0 0-0	FT 1-1 8-9 8-11 0-0 7-8 0-0 1-4	O-D-REB 0-1-1 9-4-13 5-2-7 1-7-8 1-7-8 1-7-8	1 5 2 4 4	5 22 21 14 13 0 5	0 0 7 2 1 0 2	1 0 4 3 2 0 0	1 1 0 2 0 1	0 2 2 1 0	24 29 40 35 33
Kurz Harangody Jackson Falls Carter Peoples Hillesland Piller	f g g	FG 2-6 7-20 6-12 5-9 3-12 0-0 2-3 0-0	3P 0-2 0-0 1-1 4-7 0-4 0-0 0-0 0-0 0-0	FT 1-1 8-9 8-11 0-0 7-8 0-0 1-4 0-0	O-D-REB 0-1-1 9-4-13 5-2-7 1-7-8 1-7-8 0-0-0 1-4-5 0-0-0	1 5 2 4 4 0 4 0	5 22 21 14 13 0 5 0	0 0 7 2 1 0 2 0	1 0 4 3 2 0 0 0	1 1 0 2 0 1 0	0 2 2 1 0 0 1 0	24 29 40 35 33 0+ 21 0+
Kurz Harangody Jackson Falls Carter Peoples Hillesland Piller Zeller	f g g	FG 2-6 7-20 6-12 5-9 3-12 0-0 2-3 0-0 1-1	3P 0-2 0-0 1-1 4-7 0-4 0-0 0-0 0-0 0-0 1-1	FT 1-1 8-9 8-11 0-0 7-8 0-0 1-4 0-0 0-0	O-D-REB 0-1-1 9-4-13 5-2-7 1-7-8 1-7-8 0-0-0 1-4-5 0-0-0 0-1-1	1 5 2 4 4 0 4 0 4 0 1	5 22 21 14 13 0 5 0 3	0 0 7 2 1 0 2 0 0	1 0 4 3 2 0 0 0 0 0	1 0 2 0 1 0 0	0 2 2 1 0 0 1 0 0	24 29 40 35 33 0+ 21 0+ 6
Kurz Harangody Jackson Falls Carter Peoples Hillesland Piller Zeller Ayers	f g g	FG 2-6 7-20 6-12 5-9 3-12 0-0 2-3 0-0	3P 0-2 0-0 1-1 4-7 0-4 0-0 0-0 0-0 0-0	FT 1-1 8-9 8-11 0-0 7-8 0-0 1-4 0-0	0-D-REB 0-1-1 9-4-13 5-2-7 1-7-8 1-7-8 1-7-8 0-0-0 0-0-0 0-1-1 0-1-1	1 5 2 4 4 0 4 0	5 22 21 14 13 0 5 0	0 0 7 2 1 0 2 0	1 0 4 3 2 0 0 0 0 0 0 0	1 1 0 2 0 1 0	0 2 2 1 0 0 1 0	24 29 40 35 33 0+ 21 0+
Kurz Harangody Jackson Falls Carter Peoples Hillesland Piller Zeller	f g g	FG 2-6 7-20 6-12 5-9 3-12 0-0 2-3 0-0 1-1	3P 0-2 0-0 1-1 4-7 0-4 0-0 0-0 0-0 0-0 1-1	FT 1-1 8-9 8-11 0-0 7-8 0-0 1-4 0-0 0-0	O-D-REB 0-1-1 9-4-13 5-2-7 1-7-8 1-7-8 0-0-0 1-4-5 0-0-0 0-1-1	1 5 2 4 4 0 4 0 4 0 1	5 22 21 14 13 0 5 0 3 2	0 0 7 2 1 0 2 0 0	1 0 4 3 2 0 0 0 0 0	1 0 2 0 1 0 0	0 2 2 1 0 0 1 0 0	24 29 40 35 33 0+ 21 0+ 6
Kurz Harangody Jackson Falls Carter Peoples Hillesland Piller Zeller Ayers	f g g	FG 2-6 7-20 6-12 5-9 3-12 0-0 2-3 0-0 1-1	3P 0-2 0-0 1-1 4-7 0-4 0-0 0-0 0-0 0-0 1-1	FT 1-1 8-9 8-11 0-0 7-8 0-0 1-4 0-0 0-0	0-D-REB 0-1-1 9-4-13 5-2-7 1-7-8 1-7-8 1-7-8 0-0-0 0-0-0 0-1-1 0-1-1	1 5 2 4 4 0 4 0 4 0 1	5 22 21 14 13 0 5 0 3	0 0 7 2 1 0 2 0 0	1 0 4 3 2 0 0 0 0 0 0 0	1 0 2 0 1 0 0	0 2 2 1 0 0 1 0 0	24 29 40 35 33 0+ 21 0+ 6

Officials: Reggie Greenwood, Bryan Kersey, Paul Faia James (MARQ), Fitzgerald (MARQ), Hillesland (ND). Technical fouls: Jam Attendance: 11.418

Score by Periods Marquette Notre Dame 2nd 37 43 Total 73 85 1st 36 42

20/21 Marguette 75, 12/12 Pittsburgh 71 Game 31 • March 3, 2007 Bradley Center • Milwaukee

MILWAUKEE (AP) — With one of its top point producers wear-

ing street clothes and a brace on his hand, Marguette needed another scorer to help pull out of its recent nose dive with an upset victory

Along came freshman David Cubillan, who scored a seasonhigh 20 points.

Cubillan hit a key 3-pointer with 1:40 remaining, then went 8-for-8 from the free-throw line in the final minute as No. 20 Marquette held off No. 12 Pittsburgh for a 75-71 victory on Saturday night

"He was huge tonight, and he's going to have to continue to remain that way," said Wesley Matthews, who also scored 20 for Marguette

Marquette (23-8, 10-6 Big East) came into the game shaky and short-handed, but looked more athletic and energetic than Pittsburgh from the opening tip - until the Panthers nearly stole the game with a late rally.

The Golden Eagles remained in the Top 25 this week despite losing four of their past five games. And Marquette was forced to play without guard Jerel McNeal on Saturday, their secondleading scorer. McNeal sat out with a cast on his right hand and thumb protecting a previously undisclosed injury.

Given the adversity, Marguette coach Tom Crean said the victory was huge for his team.

"Without sounding corny, this is one of those days they will never forget," Crean said.

20/21 Marquette 75, 12/12 Pittsburgh 71

Pittsburgh		FG	3P	FT	O-D-REB	PF	TP	А	TO	В	S	MIN
Kendall	f	3-5	1-1	2-3	1-0-1	2	9	0	0	2	2	19
Cook	f	4-8	1-1	4-5	2-1-3	3	13	3	1	0	1	24
Gray	С	7-8	0-0	4-5	9-4-13	4	18	4	3	5	0	35
Fields	g	2-13	1-8	0-0	2-7-9	1	5	1	3	0	2	33
Graves	g	1-8	1-3	2-2	0-1-1	1	5	1	3	1	0	23
Benjamin		1-4	0-2	0-1	0-2-2	2	2	2	0	0	0	10
Ramon		3-9	2-7	0-0	0-2-2	4	8	3	0	0	0	30
Biggs		0-1	0-0	0-2	0-0-0	0	0	0	0	0	0	4
Young		4-10	1-3	2-2	4-2-6	4	11	1	0	0	0	22
Team					1-3-4				1			
Totals		25-66	7-25	14-20	19-22	21	71	15	11	8	5	200
		37.9	28.0	70.0	41							
Marquette		FG	3P	FT	O-D-REB	PF	TP	А	то	В	S	MIN
Marquette	f									-		
Hayward	f	3-10	0-2	1-2	2-2-4	4	7	1	1	0	1	28
	f	3-10 5-6	0-2 0-0	1-2 0-0	2-2-4 5-3-8	4 3	7 10	1 0		-		28 37
Hayward Barro James	f	3-10	0-2	1-2	2-2-4	4 3 1	7	1	1 1	0	1 0	28
Hayward Barro	f g g	3-10 5-6 3-10	0-2 0-0 1-5	1-2 0-0 1-2	2-2-4 5-3-8 0-2-2	4 3 1 3 2	7 10 8	1 0 10	1 1 1	0 1 1	1 0 1	28 37 27
Hayward Barro James Fitzgerald	f	3-10 5-6 3-10 0-4	0-2 0-0 1-5 0-3	1-2 0-0 1-2 2-2	2-2-4 5-3-8 0-2-2 1-4-5	4 3 1 3 2 2	7 10 8 2	1 0 10 0	1 1 1 2	0 1 1 0	1 0 1 0	28 37 27 27
Hayward Barro James Fitzgerald Matthews	f g g	3-10 5-6 3-10 0-4 7-15	0-2 0-0 1-5 0-3 1-3	1-2 0-0 1-2 2-2 5-7	2-2-4 5-3-8 0-2-2 1-4-5 0-3-3	4 3 1 3 2	7 10 8 2 20	1 0 10 0 4	1 1 2 3	0 1 1 0 0	1 0 1 0 3	28 37 27 27 36 26 3
Hayward Barro James Fitzgerald Matthews Cubillan	f g g	3-10 5-6 3-10 0-4 7-15 4-7	0-2 0-0 1-5 0-3 1-3 4-7	1-2 0-0 1-2 2-2 5-7 8-8	2-2-4 5-3-8 0-2-2 1-4-5 0-3-3 0-5-5	4 3 1 3 2 2 1 1	7 10 8 2 20 20 20 0 6	1 0 10 0 4 2	1 1 2 3 0	0 1 1 0 0 0	1 0 1 0 3 0	28 37 27 27 36 26 3 9
Hayward Barro James Fitzgerald Matthews Cubillan Burke Kinsella Lott	f g g	3-10 5-6 3-10 0-4 7-15 4-7 0-0	0-2 0-0 1-5 0-3 1-3 4-7 0-0	1-2 0-0 1-2 2-2 5-7 8-8 0-0	2-2-4 5-3-8 0-2-2 1-4-5 0-3-3 0-5-5 0-0-0 1-1-2 0-0-0	4 3 1 3 2 2 1	7 10 8 2 20 20 0	1 0 10 0 4 2 0	1 1 2 3 0 1	0 1 1 0 0 0 0	1 0 1 0 3 0 0	28 37 27 27 36 26 3
Hayward Barro James Fitzgerald Matthews Cubillan Burke Kinsella	f g g	3-10 5-6 3-10 0-4 7-15 4-7 0-0 2-3	0-2 0-0 1-5 0-3 1-3 4-7 0-0 2-3	1-2 0-0 1-2 2-2 5-7 8-8 0-0 0-0	2-2-4 5-3-8 0-2-2 1-4-5 0-3-3 0-5-5 0-0-0 1-1-2	4 3 1 3 2 2 1 1	7 10 8 2 20 20 20 0 6	1 0 10 4 2 0 0	1 1 2 3 0 1 0	0 1 0 0 0 0 0	1 0 1 0 3 0 0 0	28 37 27 27 36 26 3 9
Hayward Barro James Fitzgerald Matthews Cubillan Burke Kinsella Lott	f g g	3-10 5-6 3-10 0-4 7-15 4-7 0-0 2-3	0-2 0-0 1-5 0-3 1-3 4-7 0-0 2-3	1-2 0-0 1-2 2-2 5-7 8-8 0-0 0-0	2-2-4 5-3-8 0-2-2 1-4-5 0-3-3 0-5-5 0-0-0 1-1-2 0-0-0 3-2-5 12-22	4 3 1 3 2 2 1 1	7 10 8 2 20 20 20 0 6	1 0 10 4 2 0 0	1 1 2 3 0 1 0	0 1 0 0 0 0 0	1 0 1 0 3 0 0 0	28 37 27 27 36 26 3 9
Hayward Barro James Fitzgerald Matthews Cubillan Burke Kinsella Lott Team	f g g	3-10 5-6 3-10 0-4 7-15 4-7 0-0 2-3 1-1	0-2 0-0 1-5 0-3 1-3 4-7 0-0 2-3 0-0	1-2 0-0 1-2 2-2 5-7 8-8 0-0 0-0 0-0	2-2-4 5-3-8 0-2-2 1-4-5 0-3-3 0-5-5 0-0-0 1-1-2 0-0-0 3-2-5	4 3 1 3 2 2 1 1 0	7 10 8 2 20 20 0 6 2	1 0 10 0 4 2 0 0 0	1 1 2 3 0 1 0 0	0 1 0 0 0 0 1	1 0 1 0 3 0 0 0 0 0	28 37 27 27 36 26 3 9 7

Officials: Mike Kitts, John Cahill, Michael Stephens Attendance: 19.021

Score by Periods	1st	2nd	Total
Pittsburgh	30	41	71
Marguette	43	32	75

18/19 Marquette 76, St. John's 67 Game 32 • March 8, 2007 • BIG EAST Tournament

Madison Square Garden • New York, N.Y.

NEW YORK (AP) — Marquette needed to huddle up and quickly analyze the situation. Its big lead was gone and St. John's was scoring at will.

The Golden Eagles knew if they weren't careful, the Red Storm might send them home early from the Big East tournament.

"We just wanted to focus on our defense," guard Dominic James said. "They were stealing momentum from us. We were emphasizing getting stops."

Marquette held St. John's to three points over the next 4 1/2 minutes and regained control. Dan Fitzgerald scored eight of his 20 points during the game-turning 15-3 run and the 18th-ranked Golden Eagles held off upset-minded St. John's 76-67 in the opening round Wednesday night.

"We totally anticipated a tough game with St. John's," Marquette coach Tom Crean said. "They have so many good, young players."

Wesley Matthews added 15 points and Lazar Hayward 14 for the sixth-seeded Golden Eagles (24-8), who advanced to play third-seeded Pittsburgh (25-6) on Thursday. It will be third game between the teams, with Marquette winning both - including last Saturday night.

Marguette won despite playing without Jerel McNeal, a second-team all-Big East selection who averages 14.7 points, 4.8 rebounds, 3.8 assists and 2.6 steals. The sophomore guard injured a thumb in practice last Friday and didn't play in Saturday's regular-season finale against Pittsburgh.

18/19 Marquette 76, St. John's 67

Score by Periods

Marquette St. John's

1st 35 28 2nd Total

41 76

Marquette		FG	3P	FT	O-D-REB	PF	TP	А	TO	В	S	MIN
Fitzgerald	f	6-10	4-8	4-5	2-3-5	5	20	0	0	0	0	31
Hayward	f	5-13	1-4	3-5	4-3-7	1	14	1	2	0	0	26
Barro	С	3-3	0-0	0-0	3-2-5	4	6	0	0	0	1	24
James	g	2-14	0-9	5-6	0-5-5	2 3	9	8	5	0	1	37
Matthews	g	2-9	2-4	9-10	2-3-5	3	15	4	0	0	0	34
Cubillan		1-3	1-1	2-4	0-2-2	2 3	5	1	0	0	0	19
Burke		0-1	0-0	1-2	2-1-3		1	0	0	0	1	11
Kinsella		2-2	2-2	0-0	0-4-4	2	6	3	0	0	0	14
Lott Team		0-0	0-0	0-0	0-0-0 2-3-5	1	0	0	0 1	0	0	4
Totals		21-55	10-28	24-32	15-26	23	76	17	8	0	3	200
Totals		38.2	35.7	75.0	41	25	70		0	U	5	200
St. John's		FG	3P	FT	O-D-REB	PF	TP	А	то	В	S	MIN
Calhoun	f	3-6	0-2	3-6	2-2-4	3	9	0	0	1	0	38
Mason	f	6-17	4-11	3-5	2-6-8	2 3	19	1	2	0	0	30
Spears	С	6-7	0-0	6-8	0-3-3	3	18	1	0	0	0	29
Lawrence	g	0-6	0-3	2-4	0-3-3	5	2	12	3	2	2	39
Patterson	g	1-3	1-3	0-0	0-3-3	1	3	0	1	0	1	26
Wright		3-5	2-4	3-3	0-2-2	4	11	0	1	0	0	19
Mayo		0-0	0-0	0-0	0-0-0	3	0	0	0	0	0	1
Jasiulionis		1-3	0-0	0-0	0-1-1	2	2	0	1	2	0	12
Torres		1-1	0-0	1-1	1-0-1	1	3	0	0	0	0	5
Abit		0-0	0-0	0-0	0-0-0	1	0	0	0	0	0	1
Team					2-1-3							
Totals		21-48	7-23	18-27	7-21	25	67	14	8	5	3	200
		43.8	30.4	66.7	28							

led by one early in the second half before using a 7-0 run capped by Antonio Graves' 3-pointer to build a 49-41 advantage.

The Golden Eagles could only get as close as five before Pitt slowly extended the lead to 69-57 with 8:49 left.

13/11 Pittsburgh 89, 18/19 Marquette 79

NEW YORK (AP) — Aaron Gray scored 22 points to help No. 13

Pittsburgh beat No. 18 Marquette 89-79 in the quarterfinals of

lost both regular-season meetings to Marguette - including a

75-71 defeat on Saturday that spoiled the Panthers' chances of

Sam Young added 17 and Mike Cook 16 for Pitt (26-6), which

Pitt is the No. 3 seed in the tournament and has played in

The Panthers will play second-seeded Louisville in the semifinals Friday night. Terrence Williams scored 21 points and Earl

Dan Fitzgerald matched his career high with 20 points to lead

Clark added 17 as the No. 12 Cardinals beat West Virginia 82-71

Marquette (24-9). He had set that high in the Golden Eagles' 76-

67 win over St. John's in the opening round Wednesday night.

Wesley Matthews had 19 points and Dominic James added 16

team all-Big East selection who averages 14.7 points, 4.8 re-

bounds, 3.8 assists and 2.6 steals. The sophomore guard injured

a thumb in practice last Friday and didn't play in the finale

The Panthers, who had five players score in double figures,

against Pitt or Wednesday's win against St. John's.

The Golden Eagles were still without Jerel McNeal, a second-

Game 33 • March 9, 2007 • BIG EAST Tournament

Madison Square Garden • New York, N.Y.

the Big East tournament Thursday night.

getting a share of the conference title.

in double overtime.

for the Golden Eagles.

five of the last six tournament title games.

13/11 Pittsburgh 89, 18/19 Marquette 79

Pittsburgh		FG	3P	FT	O-D-REB	PF	TP	Α	TO	В	S	MIN
Fitzgerald	f	6-10	4-8	4-5	0-4-4	3	20	1	2	0	1	34
Hayward	f	4-10	0-2	3-3	2-0-2	4	11	1	1	0	0	18
Barro	С	4-7	0-0	0-0	5-5-10	4	8	0	3	1	0	23
James	g	5-12	2-8	4-4	0-3-3	3	16	5	2	0	1	35
Matthews	ġ	6-11	1-2	6-6	2-5-7	3	19	3	4	0	1	35
Cubillan		2-7	1-4	0-0	0-3-3	3 3 3 2	5	3	0	0	0	30
Burke		0-0	0-0	0-0	0-0-0	2	0	0	1	0	0	9
Kinsella		0-1	0-0	0-1	1-0-1	3	0	0	0	1	0	11
Lott		0-0	0-0	0-0	0-0-0	1	0	0	0	0	0	5
Team					2-1-3				1			
Totals		27-58	8-24	17-19	12-21	26	79	13	14	2	3	200
		46.6	33.3	89.5	33							
Pittsburgh		FG	3P	FT	O-D-REB	PF	TP	А	TO	В	S	MIN
Kendall	f	2-5	0-0	3-4	4-3-7	4	7	4	0	1	1	30
-Gray	С	7-16	0-0	8-14	6-4-10	3	22	1	2	2	0	28
Fields	g	5-10	2-5	1-2	0-4-4	0	13	4	1	0	3	30
Graves	ġ	3-6	2-3	2-2	1-0-1	3	10	0	2	0	0	27
Benjamin		0-0	0-0	0-0	0-0-0	0	0	0	0	0	0	5
Ramon		1-2	1-2	1-2	0-2-2	1	4	2	1	0	2	24
Biggs		0-0	0-0	0-0	0-1-1	1	0	1	0	0	0	3
Young		5-6	0-0	7-10	1-1-2	3	17	1	1	0	1	19
Team					2-1-3							
Totals		28-57	6-11	27-41	16-21	17	89	13	7	3	8	200
		49.1	54.5	65.9	37							

Officials: Mike Kitts, Ed Corbett, Jeff Clark

Attendance: 19.594

Score by Periods 1st 2nd Total Marquette Pittsburgh 37 40 42 49 79 89



Michigan State 61, 18/19 Marquette 49 Game 34 • March 17, 2007 • NCAA Tournament Joel Coliseum • Winston-Salem, N.C.

WINSTON-SALEM, N.C. (AP) - Raymar Morgan scored eight of his 14 points during a dominating first half, and ninth-seeded Michigan State clamped down on eighth-seeded Marquette in a 61-49 win in the first round of the East Regional on Thursday night.

"I don't want to just be a defensive team — basketball is a two-way game," Michigan State head coach Tom Izzo said. "Saying that, if you can only be good at one, your chances of moving on are better if it's the defensive end."

Drew Neitzel and Marquise Gray added 12 points apiece for the Spartans (23-11), who shot nearly 54 percent and never trailed in advancing to face the North Carolina-Eastern Kentucky winner in the second round Saturday.

"It's been our mind-set the whole season to win with defense," Neitzel said. "We don't have the most dynamic weapons on the offensive end, so we've had to rely on our team defense the whole season - especially in this game."

The nation's fourth-best scoring defense held Marquette scoreless for almost 10 minutes to start the game and limited the Golden Eagles — coached by Izzo's longtime friend, Tom Crean — to less than 32 percent shooting in one of their worst performances of the season.

Izzo saved a few tricks for his first matchup against his close friend, with most coming on defense.

"We had some new things, but bottom line, they executed their defense game plan really well, and we didn't," Crean said. "It's not easy to chase those screens."

Michigan State 61, 18/19 Marquette 49

Michigan St	ate	FG	3P	FT	O-D-REB	PF	TP	А	TO	В	S	MIN
Morgan	f	4-7	0-0	6-6	2-7-9	1	14	0	4	1	0	35
Gray	f	4-5	0-0	4-4	1-4-5	4	12	2	2	1	0	20
Naymick	С	2-3	0-0	0-0	0-1-1	5	4	0	1	1	0	11
Walton	g	2-2	0-0	1-2	0-2-2	1	5	5	3	0	4	35
Neitzel	ğ	4-11	2-6	2-3	0-5-5	0	12	5	2	0	1	39
Ibok		0-0	0-0	0-0	0-0-0	2	0	0	1	0	0	5
Suton		3-5	0-0	0-0	1-2-3	4	6	3	1	0	0	29
Dahlman		0-0	0-0	0-0	0-0-0	0	0	0	0	0	0	1
Joseph		2-6	2-4	0-0	0-1-1	0	6	1	1	0	1	17
Hannon		1-2	0-0	0-0	0-0-0	1	2	1	0	0	0	8
Team					0-2-2							
Totals		22-41	4-10	13-15	4-24	18	61	17	15	3	6	200
		53.7	40.0	86.7	28							
										_		
Marquette		FG	3P	FT	O-D-REB	PF						
		10	JI	11	U-D-RED	11	TP	Α	TO	В	2	MIN
Fitzgerald	f	2-7	2-6	0-0	1-3-4	5	6	0	0	0	0	25
Hayward	f	2-7 2-5	2-6 0-1	0-0 0-0	1-3-4 0-4-4	5 3	6 4	0 0	0	0 0	0 0	25 25
Fitzgerald Hayward Barro		2-7 2-5 0-0	2-6 0-1 0-0	0-0 0-0 1-2	1-3-4 0-4-4 2-0-2	5 3 4	6 4 1	0 0 0	0 2 2	0 0 0	0 0 0	25 25 17
Hayward Barro James	f	2-7 2-5 0-0 6-16	2-6 0-1 0-0 4-10	0-0 0-0 1-2 2-2	1-3-4 0-4-4 2-0-2 1-1-2	5 3 4 0	6 4 1 18	0 0 0 2	0 2 2 3	0 0 0 0	0 0 0 2	25 25 17 36
Hayward Barro James Matthews	f	2-7 2-5 0-0 6-16 2-9	2-6 0-1 0-0 4-10 1-4	0-0 0-0 1-2 2-2 5-6	1-3-4 0-4-4 2-0-2 1-1-2 5-1-6	5 3 4 0 4	6 4 1 18 10	0 0 0 2 1	0 2 2 3 6	0 0 0 0	0 0 0 2 1	25 25 17 36 31
Hayward Barro James Matthews Cubillan	f f g	2-7 2-5 0-0 6-16 2-9 3-8	2-6 0-1 0-0 4-10 1-4 3-8	0-0 0-0 1-2 2-2 5-6 0-0	1-3-4 0-4-4 2-0-2 1-1-2 5-1-6 0-2-2	5 3 4 0 4 2	6 4 1 18 10 9	0 0 2 1 3	0 2 2 3 6 1	0 0 0 1 0	0 0 2 1	25 25 17 36 31 27
Hayward Barro James Matthews Cubillan Burke	f f g	2-7 2-5 0-0 6-16 2-9 3-8 0-1	2-6 0-1 0-0 4-10 1-4 3-8 0-0	0-0 0-0 1-2 2-2 5-6 0-0 0-2	1-3-4 0-4-4 2-0-2 1-1-2 5-1-6 0-2-2 0-0-0	5 3 4 0 4 2 0	6 4 1 18 10 9 0	0 0 2 1 3 0	0 2 2 3 6 1 0	0 0 0 1 0	0 0 2 1 1 0	25 25 17 36 31 27 4
Hayward Barro James Matthews Cubillan Burke Kinsella	f f g	2-7 2-5 0-0 6-16 2-9 3-8 0-1 0-1	2-6 0-1 0-0 4-10 1-4 3-8 0-0 0-0	0-0 0-0 1-2 2-2 5-6 0-0 0-2 0-0	1-3-4 0-4-4 2-0-2 1-1-2 5-1-6 0-2-2 0-0-0 1-2-3	5 3 4 0 4 2 0 0	6 4 1 18 10 9 0 0	0 0 2 1 3 0	0 2 3 6 1 0 1	0 0 0 1 0 1	0 0 2 1 1 0 0	25 25 17 36 31 27 4 12
Hayward Barro James Matthews Cubillan Burke Kinsella Lott	f f g	2-7 2-5 0-0 6-16 2-9 3-8 0-1	2-6 0-1 0-0 4-10 1-4 3-8 0-0	0-0 0-0 1-2 2-2 5-6 0-0 0-2	1-3-4 0-4-4 2-0-2 1-1-2 5-1-6 0-2-2 0-0-0 1-2-3 2-2-4	5 3 4 0 4 2 0	6 4 1 18 10 9 0	0 0 2 1 3 0	0 2 2 3 6 1 0	0 0 0 1 0	0 0 2 1 1 0	25 25 17 36 31 27 4
Hayward Barro James Matthews Cubillan Burke Kinsella	f f g	2-7 2-5 0-0 6-16 2-9 3-8 0-1 0-1	2-6 0-1 0-0 4-10 1-4 3-8 0-0 0-0 0-0	0-0 0-0 1-2 2-2 5-6 0-0 0-2 0-0 1-3	1-3-4 0-4-4 2-0-2 1-1-2 5-1-6 0-2-2 0-0-0 1-2-3 2-2-4 0-2-2	5 3 4 0 4 2 0 1	6 4 18 10 9 0 0 1	0 0 2 1 3 0 0	0 2 3 6 1 0 1 0	0 0 0 1 0 1 2	0 0 2 1 1 0 0	25 25 17 36 31 27 4 12 23
Hayward Barro James Matthews Cubillan Burke Kinsella Lott	f f g	2-7 2-5 0-0 6-16 2-9 3-8 0-1 0-1 0-0 15-47	2-6 0-1 0-0 4-10 1-4 3-8 0-0 0-0 0-0 0-0 10-29	0-0 0-0 1-2 2-2 5-6 0-0 0-2 0-0 1-3 9-15	1-3-4 0-4-4 2-0-2 1-1-2 5-1-6 0-2-2 0-0-0 1-2-3 2-2-4 0-2-2 12-17	5 3 4 0 4 2 0 0	6 4 1 18 10 9 0 0	0 0 2 1 3 0	0 2 3 6 1 0 1	0 0 0 1 0 1	0 0 2 1 1 0 0	25 25 17 36 31 27 4 12
Hayward Barro James Matthews Cubillan Burke Kinsella Lott Team	f f g	2-7 2-5 0-0 6-16 2-9 3-8 0-1 0-1 0-0	2-6 0-1 0-0 4-10 1-4 3-8 0-0 0-0 0-0	0-0 0-0 1-2 2-2 5-6 0-0 0-2 0-0 1-3	1-3-4 0-4-4 2-0-2 1-1-2 5-1-6 0-2-2 0-0-0 1-2-3 2-2-4 0-2-2	5 3 4 0 4 2 0 1	6 4 18 10 9 0 0 1	0 0 2 1 3 0 0	0 2 3 6 1 0 1 0	0 0 0 1 0 1 2	0 0 2 1 1 0 0 2	25 25 17 36 31 27 4 12 23

Officials: Mike Kitts, D.J. Carstensen, Bryan Kersey	
Attendance: 14 148	

Score by Periods	1st	2nd	Total
Michigan State	30	31	61
Marquette	18	31	49

	All G	ames	BIG EAST	Games
Scoring Offense	71.9	7th	70.6	5th
Scoring Defense	64.9	9th	66.8	10th
Scoring Margin	+6.9	9th	+1.8	9th
FT Pct.	66.9	11th	69.6	7th
FG Pct.	43.6	9th	41.9	10th
FG Pct. Def.	42.0	11th	42.3	9th
3FG Pct.	33.3	10th	33.1	10th
3FG Pct. Def.	34.5	11th	31.5	5th
Rebounding	36.8	5th	37.2	4th
Rebounds Allowed	33.5	7th	35.5	8th
Rebound Margin	+3.3	7th	+1.7	6th
Blocked Shots	3.38	13th	2.81	15th
Assists	13.97	10th	13.50	9th
Steals	8.68	2nd	7.50	6th
Turnover Margin	+2.47	4th	+0.62	7th
Ast/TO Ratio	0.96	11th	0.93	10th
Off. Rebounds	14.35	2nd	14.94	2nd
Def. Rebounds	22.44	12th	22.25	9th
3FG Made	6.38	9th	6.25	9th
Attendance	15,345	3rd	17,929	3rd

MU in the BIG EAST Statistics

Individuals in the **BIG EAST Statistics** (All Games)

Ousmane Barro	Field Goal Pct.	59.9	3rd
	Rebounding	6.9	16th
Dominic James	Assists	5.13	3rd
	Steals	1.88	4th
	Scoring	14.9	11th
Wesley Matthews	Scoring	12.6	28th
	Steals	1.44	15th
	Free Throw Pct	.77.5	15th
Jerel McNeal	Steals	2.62	2nd
	Scoring	14.7	15th
	Assists	3.76	14th
MU in the NC	AA Statistics	(Top 50)	
Steals		8.7	26th
Individuals in	the NCAA S	tatist	ics
Jerel McNeal	Steals	2.6	10th
Dominic James	Steals	1.9	73rd

Assists

4.9

61st

2006-07 SEASON SUPERLATIVES

vs Eastern Michigan (Nov. 18)

vs Texas Tech (Nov. 20)

Marquette Highs Points

inal quette mgno		
Points	95	
FG Made	34	
FG Attempts	69	
FG Percentage	59.2	29-49
3FG Made	13	
3FG Attempts	29	
3FG Percentage	64.3	9-14
FT Made	31	
FT Atttempts	35	
FT Percentage	92.3	12-13
Rebounds	53	
Assists	22	
Steals	17	
Blocks	11	
Turnovers	23	
Fouls	28	
Marquette Lows		

marquette Lono		
Points	49	
FG Made	15	
FG Attempts	42	
FG Percentage	29.2	19-65
3FG Made	2	
3FG Attempts	7	
3FG Percentage	16.7	3-18
FT Made	6	
FT Atttempts	13	
FT Percentage	33.3	6-18
Rebounds	27	
Assists	7	
Steals	3	
Blocks	0	
Turnovers	8	
Fouls	14	

vs Eastern Michigan (Nov. 18) vs Oakland (Dec. 19) vs Eastern Michigan (Nov. 18) vs Michigan State (March 17) vs Delaware State (Dec. 5) vs Villanova (Feb. 19) Twice at Georgetown (Feb. 10) vs Northwestern State (Dec. 1) vs Eastern Michigan (Nov. 18) vs Detroit (Nov. 14) vs Eastern Michigan (Nov. 18) Twice Three times vs Michigan State (March 17) vs Michigan State (March 17) vs Savannah State (Dec. 30)

vs suvullium state (bee. so)
vs Idaho State (Nov. 13)
Three times
vs Oakland (Dec. 19)
vs Wisconsin (Dec. 9)
Twice
at Georgetown (Feb. 10)
vs MdBaltimore County (Dec. 16)
vs Morgan State (Dec. 22)
Twice
Four times
Three times
Twice
Twice

Marguette — Individual Game Highs

Marquette — In	dividual Gam	e Highs
Points	25	Jerel McNeal vs Morgan State (Dec. 22)
	25	Dominic James vs Duke (Nov. 21)
FG Made	10	Ousmane Barro vs Northwestern State (Dec.
1)		
	9	Twice
FG Attempts	22	Jerel McNeal vs Hillsdale Coll. (Nov. 10)
	20	Dominic James at Notre Dame (Feb. 24)
FG Percentage	100.0 (5-5)	David Cubillan vs West Virginia (Jan. 13)
	87.5 (7-8)	Wesley Matthews, twice
3FG Made	4	10 times
3FG Attempts	10	Dominic James vs Michigan State (March 17)
	9	Dominic James, three times
3FG Percentage	100.0 (4-4)	David Cubillan vs West Virginia (Jan. 13)
	100.0 (2-2)	Seven times
FT Made	12	Wesley Matthews vs Villanova (Feb. 19)
FT ALL	11	Dominic James at Valparaiso (Nov. 27)
FT Atttempts	13	Jerel McNeal at Connecticut (Jan. 10)
FT Deverterer 1	13	Dominic James at Valparaiso (Nov. 27)
FT Percentage 1	. ,	Wesley Matthews vs Villanova (Feb. 19)
	.00.0 (10-10)	Wesley Matthews vs Providence (Feb. 3)
Rebounds	13	Ousmane Barro, three times
Assists	10	Dominic James vs Pittsburgh (March 3)
ASSISTS	10	Jerel McNeal vs Seton Hall (Jan. 24)
Steals	10	Jerel McNeal vs North Dakota State (Dec. 2)
Stears	6	Jerel McNeal, three times
Blocks	3	Eight times
DIOCKS	5	Light times
Turnovers	8	Jerel McNeal at Connecticut (Jan. 10)
iuniovers	7	Jerel McNeal vs Syracuse (Jan. 7)
	,	seren menear vs synacuse (sun. 7)

LAII	VLJ		
Opponent High	5		
Points	89		vs Pittsburgh (March 8)
FG Made	29		vs Wisconsin (Dec. 9)
FG Attempts	66		vs Pittsburgh (March 3)
FG Percentage	53.7	22-41	vs Michigan State (March 17)
3FG Made	12		at Valparaiso (Nov. 27)
3FG Attempts	25		Twice
3FG Percentage	54.5	6-11	vs Pittsburgh (March 8)
FT Made	27		Twice
FT Atttempts	41		vs Pittsburgh (March 8)
FT Percentage	94.4	17-18	vs Duke (Nov. 21)
Rebounds	47		at Notre Dame (Feb. 24)
Assists	20		at USF (Jan. 28)
Steals	14		at Connecticut (Jan. 10)
Blocks	10		at USF (Jan. 28)
Turnovers	25		vs Idaho State (Nov. 13)
Fouls	28		Twice
Opponent Low			
Opponent Lows Points	45		vs Detroit (Nov. 14)
FG Made	16		Twice
FG Attempts	41		vs Michigan State (March 17)
FG Percentage	31.4	16-51	vs Oakland (Dec. 19)
3FG Made	3	10 01	Four times
3FG Attempts	8		vs North Dakota State (Dec. 2)
3FG Percentage	21.1	4-19	vs Savannah State (Dec. 30)
FT Made	2		vs Idaho State (Nov. 13)
FT Atttempts	5		vs Idaho State (Nov. 13)
FT Percentage	40.0	2-5	vs Idaho State (Nov. 13)
Rebounds	22		vs Louisville (Feb. 17)
Assists	7		Twice
Steals	3		Four times
Blocks	0		Three times
Turnovers	7		vs Pittsburgh (March 8)
Fouls	15		Twice
Opponent — In	dividual Gam	e Highs	
Points	28		lo Tucker vs Wisconsin (Dec. 9)
	26		e Smith vs North Dakota State (Dec. 2)
FG Made	13		lo Tucker vs Wisconsin (Dec. 9)
	11	Andre	e Smith vs North Dakota State (Dec. 2)
FG Attempts	22	Aland	lo Tucker vs Wisconsin (Dec. 9)
	20		Harangody at Notre Dame (Feb. 24)
FG Percentage	87.5 (7-8)	Aaror	n Gray vs Pittsburgh (March 3)
	85.7 (6-7)		n Spears at St. John's (March 7)
3FG Made	5		ie Reynolds vs Villanova (Feb. 19)
	4		times
3FG Attempts	11		ony Mason at St. John's (March 7)
	11		angas vs Oakland (Dec. 19)
3FG Percentage	100.0 (2-2)		lefka vs Texas Tech (Nov. 20)
ET Mada	100.0 (2-2)		N Kinghorn vs Idaho State (Nov. 13)
FT Made	10	,	nmi Efejuku at Providence (Jan. 4)
FT Atttempts	9 14		libbert at Georgetown (Feb. 10) n Gray vs Pittsburgh (March 8)
FTALLEINPLS	14	Four	
FT Percentage 1			nmi Efejuku at Providence (Jan. 4)
	100.0 (10-10)		k Nelson vs Oakland (Dec. 19)
Rebounds	100.0 (0 0)		n Gray vs Pittsburgh (March 3)
	13		Harangody at Notre Dame (Feb. 24)
Assists	12		ne Lawrence at St. John's (March 7)
	11	0	McDermott at Providence (Jan. 4)
Steals	6		McDermott vs Providence (Feb. 3)
	5		non Bozeman at USF (Jan. 28)
Blocks	7		ert Hill at Providence (Jan. 4)
	6	Twice	

Twice

Three times

Carlos Medlock vs Eastern Michigan (Nov. 18)

6

8

7

Turnovers

136

MARQUETTE HISTORY & RECORDS

WROUETTE

ALL-TIME LETTERWINNERS

Craig Aamot - 1992, 93

Eraisal Abraham - 1994, 95, 96, 97 Glenn Adams - 1938, 39, 40 Vic Aiello - 1946 Steven Algeo - 1926, 27 Ryan Amoroso - 2005, 06 Ralph Amsden - 1938, 39, 40 Dan Anderson - 1965, 66, 67 William Anderson - 1928, 29 LeRoy Andrews - 1929, 30, 31 Mark Anglavar - 1988, 89, 90, 91 Fred Arsulich - 1947 Al Avant - 1956

Richard Bader - 1926 Sylvester Bado - 1952 Jim Bailey - 1967, 68 Tyrone Baldwin - 1989, 90 Odell Ball - 1978, 79 Mike Bargen - 1996, 97, 98, 99 Cedric Barnett - 1950, 51 Brian Barone - 2000, 01 Ousmane Barro - 2005, 06, 07 Peter Basarich - 1951, 52, 53 Wayland Becker - 1934, 35 George Belhumeur - 1938, 39 Brandon Bell - 2004 Marvin Bell - 1934, 35 Pat Below - 1961 Gerald Benka - 1945 Jim Benka - 1956, 57, 58 Eugene Berce - 1945, 47, 48 Niv Berkowitz - 2005 Bob Black - 1969, 70, 71 Lawrence Blackledge, 2007 Odartey Blankson - 2001, 02 James Blask - 1933, 34, 35 William Blommer - 1932, 33, 34 Raymond Bonning - 1921 David Boone - 1986, 87 Lee Borowski - 1961, 62, 63 Andrew Boylan - 1932, 33 Jim Boylan - 1977, 78 Karon Bradley - 2003, 04 Charles Brakes - 1991 Sean Brannon - 1982 Harvey Brechtl - 1946 Marvin Bredow - 1931, 32 Gary Brell - 1970, 71 Barry Brennan - 1973, 74, 75, 76 Tommy Brice, 2007 Burton Bril - 1942, 43 Joseph Brock - 1929, 30 Gene Bromstead - 1969 Frank Bruce - 1934 Tillman Bruett - 1934 Brian Brunkhorst - 1965, 66, 67, 68 John Bryant - 1974 Randy Buchmann - 1973, 74, 75 Walter Budrunas - 1931, 32 Erwin Buettner - 1944 Don Bugalski - 1954, 55, 56 Larry Bugge - 1929, 30, 31 Raymond Buivid - 1936 Dwight Burke - 2006, 07 Jack Burke - 1968, 69, 70 James Burke - 1967, 68 Robert Burns - 1921 Dave Burton - 1964, 65 Craig Butrym - 1973, 75, 76, 77 Roger Buxton - 1964, 65, 66 Robert Byrd - 1977, 78, 79, 80 Charles Byrnes - 1921, 22

Albert Cafone - 1937, 38, 39 Rubin Cain - 1921 Rocke Calvelli - 1963, 64, 65 Rick Campbell - 1973, 74, 75 Anthony Candelino - 1988, 89 Tom Canti - 1929 Paul Carbins - 1965, 66, 67 A.J. Cardinal - 1922 Dennis Carroll - 1955, 56, 57 Ed Carter - 1959, 60, 61 Cory Casterton - 1933, 34, 35, 36 William Chandler - 1942, 43, 44, 45 Joe Chapman - 2003, 04, 05, 06 Jim Chermak - 1967 Bob Chmielewski - 1961, 62, 63 Jim Chones - 1971, 72 Carlton Christian - 2004 Andy Chuchvara - 1961 Harold Clancy - 1928 Donald Clark - 1945 D.V. Clark - 1945 Eugene Clark - 1945, 46, 49, 50 Greg Clausen - 1998, 1999, 2000, 01 Odin Clemenson - 1928 John Cliff - 1997, 98, 99, 2000 Ric Cobb - 1969, 70 George Collentine - 1939, 40 Richard Collentine - 1941, 42, 43 Jim Cook - 1968 Arthur Cook - 1921 Tom Copa - 1984, 85, 86, 87 Robert Corbett - 1929 Wendel Corwin - 1933, 34 Jeff Couch - 1987 Chris Crawford - 1994, 95, 96, 97 Mario Crivello - 1960, 61, 62 Thomas Cronin - 1920 William Crowley - 1919 David Cubillan, 2007 Dave Culver - 1962, 63 Mike Curran - 1966, 67, 68, 69 William Curran - 1925, 26, 27, 28 Ron Curry - 1991, 92, 93 Pat Cusak - 1950, 51

D____

Ed Daniels - 1973, 74 Michael Davis - 1985, 86 Tony Davis - 1978, 79, 80, 81 James Dean - 1948 Al Delmore - 1918, 19 Dave Delsman - 1973, 74, 75 Robert Demoling - 1925, 26, 27 Robert Deneen - 1938, 39, 40 Jack Detinger - 1942 Hubert Devine - 1917, 18 Joseph Devine - 1924, 25, 26 Ron Dibelius - 1958 Bruce Dickman - 1964 Roland Diehl - 1950, 51 Travis Diener - 2002, 03, 04, 05 David Diggs - 1999, 2000, 01, 02 Laverne Dilweg - 1926 Harry Dobraska - 1943 Jay Dolezal - 1961, 62 Oliver Dostaler - 1928 John Doucette - 1945, 48, 49 Robert Doucette - 1942, 43 Malcolm Douglas - 1918 Pat Dowd - 1963, 64 William Downey - 1943, 44 Walter Downing - 1985, 86 Gerald Doyle - 1960 Jim Dudley - 1977, 78, 79 Pat Duffy - 1999 Wilfred (Dukes) Duford - 1921, 22, 23 Charles Dunn - 1952 Cornelius Dunn - 1927, 28 Joseph (Red) Dunn - 1922, 23, 24, 25

Norman Ebel - 1940 Raymond Eckstein - 1944, 45 Bernard Ederer - 1922, 23 Roney Eford - 1993, 94, 95, 96 Alfred Ehrig - 1935, 36, 37 Clement Eibl - 1935 Thomas Eidler - 1921 Charles Eirich - 1936, 37, 38 Curt Ekmark - 1986, 87 John Ellenson - 1987, 88 Maurice (Bo) Ellis - 1974, 75, 76, 77 Robert (Jim) Elsbury - 1948, 49, 50 Lawrence Engbring - 1945, 46, 47 Herbert Engel - 1944, 45 Dave Erickson - 1961, 62, 63 Jim Estes - 1961 John Evans - 1918 Joseph Evans - 1945

John Fahay - 1924, 25, 26 Gordon Falls - 1944 John Farrell - 1942, 43 Joseph Faupl - 1947, 48, 49, 50 John Fay - 1918, 19 John Fedders - 1961, 62 Art Felker - 1949, 50, 51 Tom Fetherston - 1956, 57 Mario Fiorani - 1932, 33, 34, 35 Charlie Fischer - 1983 Fred Fischer - 1959 Dan Fitzgerald - 2006, 07 Joseph Fitzgerald - 1932 William Fitzgerald - 1922, 23, 24, 25 Michael Flory - 1987, 89 Tom Flynn - 1964, 65, 66 Pat Foley - 1985, 86, 87, 88 Mike Fons - 1968 George Frazier - 1971, 72, 73 Ralph Freeman - 1926 Andy Freund - 2004 Andy Friedrich - 1972 LeRoi Fulmer - 1947

G_____ Jack Gardner - 1957

William Gates - 1992, 93, 95 Anthony Gauckler - 1923 Guido Gauckler - 1924, 25,26 Walter (Swede) Gebert - 1928, 29, 30 Russell Geldmacher - 1949, 50, 51 Frank Geralts - 1940 Donald Gerkan - 1944, 45 Doug Gill - 1952, 53, 54 Raymond Gieringer - 1946 Paul Glasener - 1945, 46 Frank Glaser -1928 John Glaser - 1956, 57, 58 Ron Glaser - 1961, 62, 63 Joseph Goemans - 1927, 28 Alan Gomber - 1964 Neil Gonyo - 1929, 30, 31 Jim Goodin - 1966, 67 John Goodyear - 1940, 41 Adolph Gorychka - 1933, 34, 35 Bill Gosse - 1982. 83 Robert Grace - 1935 Erwin Graf - 1938, 39, 40 Frank Graff, Jr. - 1948, 49 Pete Grant - 1964 Artie Green - 1979, 80, 81 John Gresik - 1938 39 Tony Gries - 2003, 04 Chris Grimm - 2003, 04, 05, 06 Rod Grosse - 1988, 89, 90, 91 Joseph Grove - 1944 Gary Grzesk - 1970, 71, 72 Tom Gurtler - 1957, 58

H_____ Bronson Haase - 1964, 65

Paul Hagerty - 1959 Pete Hall - 1958 Robert Hall - 1958, Robert Hall - 1984, 85 Holton Halverson - 1920, 21 Charles Hammer - 1939, 40, 41 Rob Hanley - 2005 Walde Harbin - 1995 William Harrigan - 1928 Jon Harris - 1999, 2000, 01, 02 Mark Harris - 1994, 95, 96 Herbert Harrison - 1984, 85, 86, 87 Larry Hatchett - 1978, 79, 80, 81 Bruce Hayes - 1990, 91 Lazar Haward, 2007 Jack Heaps - 1917 John Heimsch - 1925, 26, 27 John Heisdorf - 1929 Cordell Henry - 1999, 2000, 01, 02 Edward Herte - 1927, 28 George Hesik - 1938, 39 Krunti Hester - 2000 Arthur Himmelmann - 1927 Willie Hines - 1984, 85 Simon Hochhaus - 1932, 33 Albert Hoffman - 1927 John Holmes - 1921 Marty Holmes - 1965, 66 Jerry Homan - 1973, 74, 75 Jerry Hopfensperger - 1956, 57 Bob Hornak - 1961, 62, 63 Ron Howard - 2002 Frank Hozeska - 1946 Carl Hren - 1994 Harvey Hruska - 1944 LeRoy Hughes - 1936 William Hughes - 1938, 39 Aaron Hutchins -1995, 96, 97, 98 Bob Hutchison - 1956, 57, 58 Donald Huth - 1931 John Hyde - 1935

Mike Haviland - 1957

Raymond Illig - 1921

Marcus Jackson - 2004, 05 Robert Jackson - 2003 Dominic James - 2006, 07 Roman (Pat) Jankiewicz - 1948 John Jansky - 1952, 53, 54, 55 Robert Jaskulski - 1947, 48, 49, 50 Len Jefferson - 1961, 62 John Jimmerson - 1986 Walter Joers - 1947 Bill Johnson - 1962 Charles (Mandy) Johnson - 1982, 83, 84, 85 Dwayne Johnson - 1982, 83, 84 Greg Johnson - 1973, 74, 75 Kevin Johnson - 1986, 87 Vernjoy Johnson - 1946 Ward Johnson - 1918 Robert Jonas - 1947, 49 Abel Joseph - 1994, 95, 97, 98 Eugene Joyce - 1941

K_____ Mike Kakuska - 1958, 59

Gus Kalb - 1917 Howard Kallenberger - 1943, 44, 46 Carl Kaminski - 1945 Harold Kane - 1943 Edward Karst - 1921, 22 Gerald Keidel -1960 61 Anthony Kelly - 1940 Kenneth Penny - 1935, 36 Paul Kern - 1925 James Kersten - 1958, 59, 60 Bernol Ketchum - 1940, 41 Damon Key - 1991, 92, 93, 94 Joseph King - 1930, 31, 32 Willie Kingsley - 1962, 63, 64 Mike Kinsella - 2005, 06, 07 Ernest Kivisto -1943, 46 Junius Klumb - 1923, 24, 25, 26 Roland Klumb - 1923, 24, 25 Don Kojis - 1959, 60, 61 Conrad Kolb - 1918, 19 Jim Kollar - 1958, 59, 60 Frank Komar - 1935, 36 William Komenich - 1939. 40. 41 Daniel Koster - 1939 William Kosterman - 1943 Gil Krueger - 1950, 51 Joe Krysiak - 1989, 90, 91 Raymond Kuffel - 1942, 43, 47



George Kuker - 1938, 39 Ernest Kukla - 1933, 34, 35 Craig Kuphall, 2007 James Kuppe - 1943

Robert Lackey - 1971, 72 Guy Lam - 1970, 71, 72 Jim Langenkamp - 1967, 68 Mark Lavin - 1977 Vic Lazzaretti - 1983, 84 John Leaf - 1969 Alfred (Butch) Lee - 1975, 76, 77, 78 Oliver Lee - 1978, 79, 80, 81 Craig Leonard - 1964, 65 Holly Lepley - 1934 John Leurck - 1988, 89, 90 Gerald Liska - 1934, 35, 36 Shane Littles - 1994 Robb Logterman - 1991, 92, 93, 94 J.C. Long - 1918, 19 Herbert Lonsdorf - 1932 Jamil Lott - 2006, 07 Jarrod Lovette - 1996, 97, 98 Maurice Lucas - 1973, 74 Brad Luchini - 1966, 67, 68 Charles Luter - 1989, 90, 91

Joe Mack - 1958, 59 Edward Magnus - 1948, 49, 50 Jon Malmstrom - 1963 Douglas Mangan -1933 William Mangen - 1934 Walter Mangham - 1958, 59, 60 Dennis Manning - 1941 Donald Marek - 1949, 50, 51, 52 Edward Marek - 1918 Marc Marotta - 1981, 82, 83, 84 Dean Marquardt - 1979, 80, 81, 82 Gerald Martens - 1927 Dameon Mason - 2004, 05 Joseph Masnaghetti - 1950 Clem Massey - 1956, 57, 58 Dane Mathews - 1965 Wesley Matthews - 2006, 07 Frank McCabe - 1946, 47, 48, 49 Zack McCall - 1995, 96 Bob McCarthy - 1955, 56 Thomas McCarthy - 1940, 41 Amal McCaskill - 1992, 94, 95, 96 Ralph McClone - 1948, 49, 50 Francis McCormick - 1925 26 Richard McCormick - 1984 Vincent McCormick - 1921 James McCoy - 1957, 58, 59 William McDonald - 1939, 40 Francis McElligott - 1930, 31, 32 Mike McGonigle - 1980 Allie McGuire - 1971, 72, 73 Jim McIlvaine - 1991, 92, 93, 94 Robert McIntosh - 1943 John McKenna - 1922, 23, 24, 25 Patrick McKenzie - 1921 Charles McLaughlin - 1929 Hugh McMahon - 1969, 70, 71 LeRoy McMahon - 1936, 37, 38 John McNamara - 1931 Jerel McNeal - 2006, 07 Larry McNeill - 1972, 73 Terry McQuade - 1969, 70, 71 Thomas McQueen - 1931, 32 Jack Meganck - 1948 Dean Meminger - 1969, 70, 71 Kevin Menard - 2002 Scott Merritt - 2001, 02, 03, 04 Don Metz - 1954, 55, 56 Alex Meyer - 1929 Don Meyers - 1945, 46 Robert Meyers - 1944, 45, 46, 47 Bart Miller - 1997, 98, 99, 2000 Tony Miller - 1992, 93, 94, 95 Mike Mills - 1971, 72, 73 John Millunze - 1942, 46, 47 Joe Mimlitz - 1964, 65 DeMarcus Minor - 1998 Melvin Mochalski - 1945 Benny Moore - 1985, 86

Lloyd Moore - 1983 Mike Moran - 1957, 58, 59 L.C. Moran - 1921, 22, 23 Leo Moriarity - 1918, 19, 20 Raymond Morstadt - 1934, 35, 36 Ben Moser - 1929, 30, 31 John Mueller - 1998, 99, 2000, 01 Edward Mullen - 1933, 34, 35 Robert Mullen - 1938, 39 Walter Mullen - 1942, 43 LeRov Muth - 1936 Cyril Multhauf - 1936 Clarence Mundt - 1931, 32 John (Jack) Myers - 1949, 50, 51

Delbert Nachazel - 1952, 53, 54 Jack Nagle - 1939, 40 Bill Neary - 1973, 75, 76, 77 Joe Nethen - 1988, 89, 90 Abel Netzer - 1919 Paul Newman - 1983 George Nicoud - 1936 Richard Nixon - 1961, 62, 63 Oluoma Nnamaka - 1999, 2000, 01, 02 Steve Novak - 2003, 04, 05, 06 Brian Nyenhuis - 1981, 82

Eugene O'Brien - 1941 Gerald O'Brien - 1953 Paul O'Brien - 1931 Edward O'Byrne - 1926 James O'Connell - 1946, 47, 48 James O'Donnell - 1929, 30, 31 Pat O'keefe - 1954, 55, 56 Robert O'Keefe - 1936, 37, 38 Edward Oleniczak - 1949 Earl O'Malley - 1921 Mark O'Malley - 1919, 20, 21 Donald Orth - 1942 Mark Ostrans - 1971, 72, 73 James Ove - 1947, 48

Tom Packee - 1963 John Padden - 1927, 28, 29 Orlando Palesse - 1946 Melvin Paterson - 1921 William Pautkee - 1944 Ulice Payne - 1976, 77, 78 Robert Paynter - 1946 Ben Peavy - 1992, 93 Melvin Peterson - 1947, 48, 49, 50 Richard Peterson - 1947, 48, 49, 50 Anthony Pieper - 1994, 95, 96, 97 Robert Pierce - 1942, 43 Bob Piercy - 1970 Leonard Piontek - 1947 Joel Plinska - 1959, 60, 61 Joel Pogodzinski - 1994 Michael Poia - 1941 John Polonowski - 1997, 98, 99, 2000 Charles Polzin - 1943, 44, 47 Gerald Posey - 1989 Jim Poulsen - 1962, 63, 64 Trevor Powell - 1988, 89, 90, 91 John Powers - 1951, 52 Pedro Prado - 1944, 45 Joe Price - 1964 Scott Przybyla - 1988 John Puk - 1952, 53, 54 Dick Pyzunski - 1961

Dave Quabius - 1938, 39 Richard Quinn - 1922, 23, 24, 25 James Quirk - 1927

Ron Rahn - 1968, 69, 70 Francis Ramierz - 1950, 51 Terry Rand - 1954, 55, 56 James Rasmusen - 1935, 36, 37 Leo Ratchen - 1920, 21, 22 Steve Raymonds - 1972, 73 Floyd Razner - 1927, 28, 29 Terry Reason - 1982, 83, 84

James Reavley - 1940, 41 William Redmond - 1931 Tony Reeder - 1985, 86, 87, 88 Charles Regan - 1922, 23 Matthew Reich - 1940, 41 John Reider - 1968, 69 Pierce Reilley - 1918, 19, 20 M.O. Reinhart - 1923 Joel Reitinger - 1960 Ken Rice - 1986, 87 Greg Ripp - 1960 Glenn (Doc) Rivers - 1981, 82, 83 Tim Rogan - 1959 William Rogers - 1939, 40, 41 Alfred Rohlofl - 1941 Eugene Ronzani - 1932, 33, 34 Floyd Ronzani - 1932, 33 Tom Rooyakkers - 1963 Gary Rosenberger - 1975, 76, 77, 78 Robert Rosendahl - 1941, 42, 43, 46 Frank Rozga - 1941 William (Cy) Rubado - 1935, 36, 37 Al Rudolph - 1933 Clare Ruehl - 1931 William Ryan, Jr. - 1949

Edwin Sadowski - 1947

William Saffeld - 1939, 40 Terry Sanders - 2001, 02, 03, 04 Anthony Santilli - 1950 Samuel Sauceda - 1947, 48, 49, 50 Eugene Sanders - 1921 Thomas Savage - 1931, 32, 33 Joe Scanlon - 1960, 61, 62 Adam Schabes - 1992, 93 C.C. Schad - 1923, 24, 25 Robert Schaefer - 1943 Jay Schauer - 1956 Tom Schilke - 1963 John Schimenz - 1947 Terrell Schlundt - 1980, 81, 82, 83 Eric Schnepp - 1950, 51 Roger Scholbe - 1944 Gene Schramka - 1950, 51, 52 Jerome Schudrowitz - 1941, 42, 43 Carl Schuette - 1943 William Schuette - 1930 Rueben (Rube) Schulz - 1952, 53, 54, 55 Jack Schumacker - 1928, 29 Richard Schwab - 1951, 52, 53 Franklin Schweers - 1941 Howard Scott - 1934, 35 Tom Sebastian - 1957 Elmer Seefeld - 1935. 36 Fredrick Seegar - 1934, 35, 36 Lawlor Seely - 1927 Dale Sevcik - 1952, 53, 54, 55 Jeff Sewell - 1968, 69, 70 Richard Shaw - 1995, 96, 97, 98 William Sheely - 1921, 22 Greg Shimon - 1979, 80, 81, 82 Charles Shinner - 1937 Albert Shipley - 1930, 31, 32 John Sichterman - 1984, 85 Jared Sichting - 2003, 04 Glenn Sievers - 1951, 52, 53 Blanton Simmons - 1966, 67, 68 Michael Sims - 1985, 86, 87, 88 Erich Siverling - 1951, 52, 53 Alvin Skat - 1942, 43, 47 Billy Joe Smith - 1965, 66 Gene Smith - 1966, 67 Jim Smith - 1954, 55, 56 Leo Smith - 1933 Marcell Smith - 1921 Morley Smith - 1966 Pat Smith - 1967, 68, 69 Shannon Smith - 1992, 93 Tony Smith - 1987, 88, 89, 90 Donald Smolinski - 1981, 82, 83, 84 Frank Snyder - 1944 Paul Sokody - 1937, 38, 39 Tom Sonnenberg - 1969, 70, 71 Frank Sprafka - 1923, 24 Kurt Spychalla - 1971, 72, 73 Joe Stadden - 1932 William Staffeld - 1938, 39, 40

Charles Stark - 1921 Raymond Stawicki - 1946 Bob Steber - 1966 Harry Stehling - 1926 Thomas Stemper - 1922, 23, 24 William Stemper - 1931, 32 John Stone - 1963, 64 Joseph Storto - 1939, 40 Dwaine Streater - 1993, 94, 95, 96 Walter Stumpf - 1940 Robert Sullivan - 1948, 49 Gene Suppelsa - 1957, 58, 59 George Sutter - 1939, 40 Anthony Swanke - 1935 Michael Swieciak - 1941, 47

William (Earl) Tatum - 1973, 74, 75, 76 Joe Thomas - 1968, 69, 70 Gil Thomsen - 1940 George Thompson - 1967, 68, 69 John Thranow - 1927 Bernard Toone - 1976, 77, 78, 79 Todd Townsend - 2002, 03, 04, 05 lames Trad - 1948 John Traudt - 1934 James Treis - 1955 Kerry Trotter - 1983, 84, 85, 86 Terry True - 1958

Robert Vanderhyden - 1962, 63 Ray Van Landuyt - 1951 Robert Van Vooren - 1952, 53, 54, 55 Robert Van Bereghy - 1939, 40, 41 Paul Vollmer - 1972, 73, 74, 75 Vic Vrobel - 1927, 28 William Vytiska - 1937

Dwyane Wade - 2002, 03 Randy Wade - 1972 William Waite, Jr., 1948, 49 Bob Walczak - 1952, 55, 56, 57 Lloyd Walton - 1974, 75, 76 Brian Wardle - 1998, 1999, 2000, 01 Jim Warras - 1964 Marcus Washington - 1972, 73, 74 Carl Weisner - 1944 Henry Weisner - 1945, 46 William Wendt - 1933 Roy Werntz - 1942, 43 Marcus West - 1997, 98 James Westerdahl - 1944 Raymond Wherry - 1937 Jerome Whitehead - 1976, 77, 78 Kenneth Wiesner - 1945, 46, 47 Michael Wilson - 1979, 80, 81, 82 Ralph Wilson - 1952, 53, 54 Fred Winter - 1944 Thomas Wise - 1946 Grant Wittberger - 1951, 52 Russell Wittberger - 1952, 53, 54, 55 Michael Wittenberg - 1928 Jon Wochner - 1965 John Wold - 1944 Bob Wolf - 1965, 66, 67 John Wolf - 1989, 90 Bernard Wolfe - 1936, 37, 38 Mark Worgull - 1980 Sam Worthen - 1979, 80 Eugene Wozny - 1937 Calvin Wunsch - 1946

Con Yagodzinski - 1964

Jeff Zavada - 1990, 91 Thaddeus Zimowicz - 1953 Jay Zulauf - 1991, 92, 93 Francis Zummach - 1932, 33, 34 Jack Zummach - 1928, 29, 30

YEAR-BY-YEAR RESULTS

1916-17 (8-3) Coach: Ralph Risch

Captain: John Fay Leading Scorer: Al Delmore (7.3 ppg)

J 13	at Whitewater Normal	W	35-26	
J 20	at Milwaukee Normal	W	24-16	
J 24	at Concordia (Wis.)	W	35-31	
F 3	at Campion	L	14-22	
F 16	Carroll	L	21-24	
F 20	at Milwaukee Normal	W	22-7	
F 24	Oshkosh Normal	W	24-16	
F 26	at Carroll	W	22-19	
M 2	at Lawrence	L	12-19	
M 10	Beloit	W	23-14	

1917-18 (4-6) Coach: Jack Ryan

Captain: J.C. Long Leading Scorer: Al Delmore (5.1 ppg)

D 14	at Lawrence	L	13-25	
D 19	at Wisconsin	L	14-15	
J 14	Carroll	W	44-11	
J 19	Milwaukee YMCA	L	10-26	
J 26	Lawrence	W	28-14	
F 9	at Ripon	W	22-17	
F 15	at Northwestern College	L	12-24	
F 16	at DePaul	L	17-21	
F 22	DePaul	W	20-19	
M 2	Ripon	L	10-20	

1918-19 (no games)

1919-20 (9-3) Coach: Jack Ryan Captain: Mark O'Malley Leading Scorer: Mark O'Malley J 9 at Ripon L 15-17 J 10 at Oshkosh Normal W 17-9 J 17 Milwaukee YMCA W 20-14 J 24 Beloit W 28-16 J 26 Milwaukee Normal W 22-18 J 31 at Notre Dame W 23-22 F 4 Milwaukee Normal W 31-14 F 14 Oshkosh Normal w F 20 at Stout W 35-17 F 21 at St. Thomas (Minn.) L 11-17 F 27 at Beloit W 16-10 M 5 Ripon L 16-29 1920-21 (14-3)

32-14

Coach: Frank Murray Captain: Mark O'Malley Leading Scorer: Red Dunn

D 18	Wisconsin	L	18-23
J1	at Jonesboro (Ind.) YMCA	W	26-25
J 2	at Memphis YMCA	L	13-14
J 3	at Vanderbilt	W	29-6
J 4	at Nashville	W	44-13
J 5	Evansville YMCA	W	31-16
J 8	Hamline	W	38-22
J 15	at St. Viator	W	26-13
J 27	at Dubuque	W	26-13
J 28	at St. Thomas (Minn.)	W	24-19
J 29	at Hamline	L	23-30
F 5	at Notre Dame	W	26-19
F 9	Michigan Coal Mines	W	39-23
F 11	at Oshkosh Normal	W	17-13
F 25	Lawrence	W	23-13
M 2	Campion	W	29-20
M 7	Northwestern	W	31-18

1921-22 (15-5) **Coach: Frank Murray** Captain: Dukes Deford Leading Scorer: Dick Quinn (7.0 ppg)

	.8 ocoron 2101 Canin (110 p	P6/	
D 10	at Milton	W	22-10
D 17	Oshkosh Normal	W	27-10
D 21	at Jonesboro (Ind.) YMCA	L	19-20
D 23	at Memphis YMCA	L	12-20
D 24	at Nashville	W	15-9
D 26	at Nashville	W	28-15
D 27	at Evansville YMCA	W	22-10
D 28	at Vincennes	W	24-21
D 29	at Michigan City (Ind.)	W	45-32
D 30	at Gary (Ind.) YMCA at South Bend	W L	22-21
D 31 J 14	at Bradley Tech	Ŵ	17-25 23-16
F 2	Indiana	L	17-20
F 9	at Columbia	Ŵ	21-10
F 10	at St. Mary's (Minn.)	W	27-6
F 11	at St. Thomas (Minn.)	L	11-21
F 16	at Michigan State	W	26-19
F 17	at Detroit	W	38-22
F 18	at St. Viator	W	20-10
F 25	at DePaul	W	44-17
400			
	2-23 (19-2)		
	: Frank Murray		
	in: Red Dunn		
Leadir	ng Scorer: Dick Quinn		
D 13	Milton	w	26.10
D 12 D 15	Milton at Armour Tech	w	26-10 32-13
D 15 D 16	Butler	w	18-17
D 10 D 21	DePauw	w	23-16
J 3	at Wisconsin	w	9-8
18	Augustana	W	11-8
J 12	Lombard	W	19-18
J 13	Lombard	W	16-9
J 19	at Detroit	W	21-11
J 20	at DePauw	L	16-39
J 27	Carroll	W	21-18
F 1	St. Mary's (Minn.)	W	35-2
F 8	at Augustana	W	24-14
F 9	at Creighton	L	9-24
F 10	at Creighton	W	19-15
F 16	St. Viator	W	18-15
F 19	Detroit	W W	16-13
F 22 F 23	Creighton Creighton	w	25-16 7-6
F 24	Armour Tech	w	27-19
F 28	at Carroll	w	33-19
1 20	at carron	••	55 15
192	3-24 (10-10)		
	: Frank Murray		
Captai	in: Dick Quinn		
Leadir	ng Scorer: Dick Quinn		
D 10	Milwaukee Normal	W	22-5
D 12	Milton	W	21-8
D 17	Millikin	w	22-14
D 19	Wisconsin Franklin 20T	L	7-27
J 3 J 5	Franklin 2OT at Iowa	W	18-19 21-20
J 10	Augustana	w	30-23
J 10	Carroll	w	26-13
J 18	at Lombard	L	19-34
J 19	at Lombard	L	16-34
J 26	Lawrence	w	16-12
J 28	DePauw	W	20-18
F 8	Creighton	L	17-28
F 9	Creighton	W	20-18
F 13	Butler	L	18-24
F 16	St. Mary's (Minn.)	W	25-11
F 23	at Franklin	L	15-47
F 25	at DePauw	L	20-29
F 29 M 1	at Creighton	L	21-39
IVI I	at Creighton	L	12-34

1924-25 (8-11) **Coach: Frank Murray** Captain: John Fahay Leading Scorer: Robert Demoling (3.6 ppg)

D 10	Milton	W	17-12
D 13	Millikin	L	12-22
D 16	Milwaukee Normal	w	16-11
D 20	Butler	L	17-25
J 1	lowa	L	17-28
J 7	DePauw	L	16-26
J 10	Creighton	L	15-31
J 16	at Millikin	L	12-31
J 17	at Concordia (Mo.)	w	23-15
J 21	at Carroll	L	16-36
J 24	Lawrence	L	13-25
J 29	St. Viator	W	29-22
F 7	at Loyola (III.)	W	18-17
F 10	at Lawrence	L	17-33
F 12	Carroll	W	18-17
F 20	at Armour Tech	L	16-32
F 21	at Creighton	L	13-24
F 24	Armour Tech	W	30-13
F 28	Loyola (III.)	W	31-20

1925-26 (8-13)

Coach: Frank Murray **Captain: Robert Demoling** Leading Scorer: Robert Demoling

		.9	
D 5	Milwaukee Normal	w	30-14
D 10	Milton	W	25-10
D 14	Minnesota	W	28-17
D 18	Wisconsin	L	26-42
J 2	lowa	L	16-19
J 5	Mercer	L	21-28
18	at Millikin	L	18-28
J 9	at Saint Louis	L	19-32
J 11	at Vanderbilt	W	19-16
J 12	at Georgia Tech	L	19-23
J 13	at Mercer	L	26-32
J 23	Creighton	W	17-15
F 4	at Lawrence	L	17-18
F 6	Butler	L	20-42
F 11	at Michigan State	W	29-25
F 12	at St. Viator	W	28-24
F 13	at Loyola (III.)	L	16-26
F 18	Loyola (III.)	W	19-18
F 20	Lawrence	L	13-16
F 26	at Des Moines	L	17-20
F 27	at Creighton	L	16-24

1926-27 (5-10)

Coach: Frank Murray Captain: Ed Herte Leading Scorer: Floyd Razner (4.5 ppg)

		-		
D 16	Milton		W	33-10
D 22	Wisconsin		L	26-29
D 29	Vanderbilt		L	15-22
J1	lowa		L	21-35
J 8	at Michigan State	OT	L	33-35
J 10	at Butler		L	30-33
J 15	Creighton		W	31-22
J 22	Michigan State		W	24-12
F 4	Notre Dame		L	21-27
F 11	at Creighton		L	23-39
F 12	at Des Moines		W	26-24
F 19	Butler		L	23-35
F 22	Lawrence		W	24-22
F 26	at Notre Dame		L	13-33
M 1	at Lawrence		L	25-37

1927-28 (7-11) Captain: Floyd Razner Leading Scorer: Jim O'Donnell (6.3 ppg)

D 8	Milw. State Teachers	W	31-22
D 13	at Northwestern	L	22-53
D 21	Loyola (III.)	L	9-20
D 29	at Minnesota	L	22-38
J1	lowa	L	17-31
J 4	Oregon	W	16-15
J 6	at Lawrence	W	31-21
J 13	at Loyola (III.)	L	12-27
J 14	Creighton	W	26-20
J 21	Michigan State	W	21-18
F 4	Butler	L	20-23
F 13	Lawrence	W	29-20
F 17	at Des Moines	W	39-18
F 18	at Creighton	L	21-38
F 23	Notre Dame	L	13-23
F 25	at Michigan State	L	25-30
F 27	at Butler	L	15-53
M 3	at Notre Dame	L	19-24

1928-29 (8-8)

Coach: Frank Murray **Captain: Walter Gerbert**

Leading Scorer: Roy Andrew (5.3 ppg)

D 21	at Iowa	L	15-38
J 5	Beloit	W	31-27
J7	Lawrence	W	25-21
J 12	at Michigan State	L	19-29
J 13	at Detroit	W	21-13
J 19	Creighton	L	20-32
J 21	Grinnell	W	27-25
J 28	at Lawrence	W	28-22
F 2	Drake	W	23-22
F 5	Notre Dame	L	17-29
F 9	at Grinnell	L	22-23
F 18	Detroit	W	19-14
F 23	at Creighton	L	17-26
F 25	at Drake	W	37-31
M 2	at Notre Dame	L	16-19
M 4	Michigan State	L	15-26

1929-30 (11-12) Coach: Cord Lipe

Captain: Jim O'Donnell

eading Scorer:	Roy	Andrew	(6.7	ppg)	

D 10	Milw. State Teachers	W	20-16
D 14	at Grinnell	L	15-22
D 16	at Illinois Wesleyan	L	18-25
D 21	lowa	W	29-19
D 28	Montana State	L	30-39
J 1	North Dakota State	W	26-17
J 4	Lawrence	W	26-23
J 11	at Notre Dame	L	28-44
J 14	Grinnell	W	26-22
J 18	Creighton	L	17-19
J 20	Detroit	W	30-21
J 31	at Michigan State	L	17-24
F 1	at Detroit	L	23-24
F 4	Notre Dame	L	18-20
F 7	at Northwestern	L	19-40
F 11	at Wisconsin	L	15-29
F 13	Wisconsin	L	22-29
F 15	at Drake	W	22-16
F 17	at Creighton	L	26-28
F 25	at Lawrence	W	26-25
F 27	Drake	W	41-14
M 1	Michigan State	W	21-14
M 4	at Iowa	W	39-21



1930-31 (11-7) Coach: Bill Chandler Captain: Joe King Leading Scorer: Whitey Budrunas (8.9 ppg) Ed Mullen Milw. State Teachers W 27-19 D 12 Illinois Wesleyan W 16-11 D 6 D 17 Pittsburgh L 18-24 D 9 Brigham Young D 22 W 35-31 D 12 Wisconsin D 30 W 16-14 20-23 Chicago D 20 L at Michigan State 16-19 D 29 L W 26-21 J 10 at Detroit J 2 at Notre Dame 23-20 J 13 L J 9 Creighton W 22-18 J 12 at Lawrence W 18-14 J 18 J 31 Detroit W 35-22 J 20 Grinnell 17-21 L F 3 F 16 Lawrence W 28-24 F 10 at Grinnell W 33-22 F 17 F 24 at Creighton W 22-21 F 25 F 19 F 28 Michigan State L 21-24 F 23 Notre Dame L 25-26 F 28 M 6 M 3 1931-32 (11-8) M 10 Coach: Bill Chandler Captains: Whitey Budrunas, Frank Zummach Leading Scorer: Whitey Budrunas (8.9 ppg) D 10 at Milw. State Teachers W/ 44-24 D 7 D 14 Brigham Young 1 32-39 D 17 Lawrence W 25-22 D 11 D 21 Wisconsin W 26-23 D 15 W 36-21 Chicago D 17 at Notre Dame J 12 L 31-43 D 22 Creighton W 30-24 J 18 D 28 16-18 J 20 at Wisconsin L J 2 at Lawrence 24-21 J 29 W J 5 L 23-26 at Purdue J 8 at Indiana 18-30 J 14 L F 11 Grinnell W 43-29 J 17 at Detroit w 31-30 F 13 J 19 F 15 at Michigan State 20T L 23-25 F 6 F 22 Detroit W 37-26 F 16 Michigan State W 43-18 F 18 F 25 F 27 at Creighton L 22-51 F 23 at Grinnell W 40-22 F 29 F 26 Notre Dame L 26-37 M 4 M 1 1932-33 (14-3) Coach: Bill Chandler Captains: Gene Ronzani, Al Shipley Leading Scorer: Ray Morstadt (9.6 ppg) Whitewater St. Teachers W 45-19 D 2 D 10 at Northwestern L 29-36 D 7 D 17 at Wisconsin W 18-16 D 10 D 20 Indiana W 21-20 D 14 W 22-16 Wisconsin D 21 at Notre Dame W 35-32 D 28 J 12 at Michigan State W 32-28 D 30 W 28-20 at Detroit 14 114 Creighton 22-27 J 11 J 16 L Mexico City Falls w J 28 36-29 J 14 44-16 F 11 Chicago W J 17 F 20 at Carroll W 35-23 J 18 F 25 Michigan State w 28-21 J 22 Carroll W 28-20 F 7 F 28 Northwestern w 26-24 F 15 M 2 M 4 Detroit w 35-21 F 18 Notre Dame

L 34-36

D 8

J 6

٦9

J 19

F 2

F 7

J 4

F 3

F 4

D 6

J3

17

M 7

1933-34 (15-4) Coach: Bill Chandler Captains: Adolph Gorychka, Leading Scorer: Ray Morstadt (8.5 ppg) Oshkosh State Teachers W 44-19 W 41-10 Lawrence Northwestern W 24-22 D 16 at Wisconsin 30-32 L 25-22 Nebraska w at Chicago W 31-24 Wisconsin W 28-26 at Notre Dame 28-30 L Western Michigan w 37-26 at Michigan State w 26-24 at Western Michigan L 18-30 Chicago W 33-25 Ohio State w 39-28 at Creighton 25-31 L at St. Ambrose w 23-20 Michigan State w 40-16 w 40-20 Ripon Saint Louis w 30-21 Notre Dame w 21-20 1934-35 (11-7) Coach: Bill Chandler Captain: Ray Morstadt Leading Scorer: Ray Morstadt (10.9 ppg) W 40-13 Milw. State Teachers W 48-17 Lawrence L 20-29 at Wisconsin w Chicago 33-23 Wisconsin W 33-25 Stanford w 39-26 35-44 Purdue L 28-24 at Chicago W at Notre Dame L 20-23 29-31 Creighton L at Michigan State 29-30 L at Western Reserve w 37-34 Oshkosh State Teachers W 42-30 Northwestern 23-34 L Michigan State w 20-17 at Saint Louis 35-38 L at Lawrence w 31-24 Notre Dame w 36-21 1935-36 (7-12) Coach: Bill Chandler Captain: Cv Rubado Leading Scorer: Charles Eirich (5.7 ppg) Milw. State Teachers W 29-25 Lawrence W 37-22 Chicago W 28-27 at Wisconsin 1 22-35 Wisconsin L 21-46 at Minnesota W 34-31 27-31 lowa L Northwestern 15-37 L Oshkosh State Teachers W 32-31 22-37 at Notre Dame L at Michigan State W 21-20 at Michigan State OT L 31-35 Chicago 40-45 L Butler 35-38 L Western Reserve w 28-24 at Saint Louis L 27-32 Michigan State F 22 L 28-29 F 29 at Creighton 34-44 L M 7 Notre Dame L 34-37

		6-37 (8-8)			
		: Bill Chandler in: Bob O'Keefe			
		ng Scorer: Glenn Ada	ms (5.0	aga (z)
					,,
	D 5	Chicago		W	25-21
9	D 7	Ripon		W	40-14
0	D 12			L	21-29
2	D 19	Wisconsin		L	29-35
2	J2	lowa		L W	34-37
2 4	19 16	at Chicago Saint Louis		W	
+ 6	J 16	at Michigan State		w	
0	J 18	at Western Michigan	n	L	26-31
5	J 23	at Butler OT		L	26-29
4	F 6	at Northwestern		L	34-37
D	F 11	at Saint Louis		w	
5	F 13	Michigan State		W	31-26
В	F 20	at Notre Dame		L	24-41
1	F 24	Creighton		W	44-31
0	F 27	Notre Dame		L	35-39
6	102	7 20 /14 5)			
0		7-38 (14-5)			
1 D		: Bill Chandler			
J		ins: Al Cofone, Georg okody	e Hesi	к,	
		ng Scorer: Paul Sokod	ly (6.7	ppg)	
	D4	at Wisconsin		w	32-21
	D 7	Northwestern		L	29-31
	D 11	at Chicago		L	28-36
3	D 18	Wisconsin		W	38-32
7	D 28	Chicago		w	
9	J1	lowa		W	
3	18	Butler		W	
5	J 15	Western Michiga	n	W	
5 4	J 21	at Michigan State	_	W W	
4 4	J 24 F 4	at Western Michigar at Canisius	n	L	42-36 42-44
+ 3	F 5	at Niagara		Ŵ	
1	F9	Notre Dame		w	
5	F 12	at Butler		w	
4	F 14	at Kentucky		L	33-35
0	F 19	Michigan State		W	40-26
4	F 26	at Creighton		W	33-32
7	F 28	at Columbia 2C	T	W	32-30
8	M 4	at Notre Dame		L	28-39
4	102	8-39 (12-5)			
1		• •			
		:: Bill Chandler ins: Erwin Graf, Dave	Quahi		
	-	ng Scorer: Bob Denee			g)
	D 5	at Wisconsin		L	26-27
	D 10	Chicago		w	
5	D 17	Wisconsin		W	46-27
2	D 21	at Chicago		W	40-32
7	D 23	at Carleton		W	35-28
5	D 31	Santa Clara		W	
6	J 2	Butler		W	43-36
1	J 11	at Long Island		L	34-41
1	J 13	at Temple		L	36-38
7	J 21	Western Michiga	n	W	45-32
1 7	F 2 F 4	at Northwestern		w	36-26
, D	F 4 F 11	at Kentucky at Western Michiga	n	L W	31-39 37-31
5	F 13	at Michigan State		L	29-35
5	F 18	at Notre Dame		Ŵ	
8	F 20	Michigan State	ОТ	w	38-36
4	F 25	Notre Dame		w	58-50
2					
9		9-40 (7-9)			
4		: Bill Chandler			
7		ins: Bob Deneen, Bill			
	Leadi	ng Scorer: Bob Denee	:n (9.7	ppg)	
	D 2	Ripon		w	35-26
	D 2	at Wisconsin		L	39-46
	D 16	Wisconsin		w	41-28
	D 21				24 47

D 21 at Duquesne

lowa

OT

D 30

J6	at Wayne State	W	42-39
J 13	at Detroit	W	
J 15	at Michigan State	L	19-48
J 20	Northwestern	W	46-30
F 3	Kentucky	L	45-51
F7	Chicago	w	41-29
		L	
F 12	Detroit		25-29
F 17	at Butler	L	32-43
F 20	at Notre Dame	L	39-56
F 24	Michigan State	L	17-21
M 2	Notre Dame	L	32-36
194	0-41 (2-13)		
	: Bill Chandler		
	in: Bill Komenich		
Leadi	ng Scorer: Bill Komenich (7	.2 pp	g)
D7	at Wisconsin	L	32-38
D 14	at Nebraska	L	20-35
D 16	at Creighton	Ĺ	12-57
D 21	-	Ŵ	
	Wisconsin		40-30
D 31	Illinois	L	32-40
J 4	at Chicago	L	28-34
J 10	at Michigan State	L	18-25
J 11	at Detroit	L	45-48
J 14	Duquesne	L	18-24
F 1	at Notre Dame	Ē	40-58
F7		Ŵ	
	Butler		41-37
F 15	at Butler	L	38-40
F 22	Michigan State	L	36-37
M 1	Detroit	L	33-36
M 8	Notre Dame	L	39-44
194	1-42 (6-11)		
	: Bill Chandler		
	ins: Bernol Ketchum, Matt		1l
Leadi	ng Scorer: Ray Kuffel (8.4 p	opg)	
D 6	at Wisconsin	L	34-35
D9	at Illinois	L	43-45
D 13	Chicago	w	49-24
D 20	Wisconsin	L	
D 31			49-42
	Michigan		
J 10	Butler	W	39-29
J 14	at Syracuse	L	29-41
J 16	at Michigan State	L	40-51
J 17	at Detroit	L	32-34
J 31	at Notre Dame	L	42-66
F 5	at Bradley OT	L	50-52
F7	Georgetown (N)	Ē	34-35
F 14	at Butler	Ŵ	40-30
F 21			
	Michigan State	L	45-47
F 28	Detroit	L W	45-47 42-38
F 28 M 7	Detroit Notre Dame	L	45-47 42-38 46-43
F 28	Detroit Notre Dame	L W	45-47 42-38
F 28 M 7 M 10	Detroit Notre Dame at Great Lakes	L W W	45-47 42-38 46-43
F 28 M 7 M 10	Detroit Notre Dame at Great Lakes	L W W	45-47 42-38 46-43
F 28 M 7 M 10 194	Detroit Notre Dame at Great Lakes 2-43 (9-10)	L W W	45-47 42-38 46-43
F 28 M 7 M 10 194 Coach	Detroit Notre Dame at Great Lakes 2-43 (9-10) : Bill Chandler	L W W	45-47 42-38 46-43
F 28 M 7 M 10 194 Coach Capta	Detroit Notre Dame at Great Lakes 2-43 (9-10) : Bill Chandler ins: Bill Chandler, Jr.,	L W W	45-47 42-38 46-43
F 28 M 7 M 10 194 Coach Capta Jerry	Detroit Notre Dame at Great Lakes 2-43 (9-10) :: Bill Chandler ins: Bill Chandler, Jr., Schudrowitz	L W U	45-47 42-38 46-43
F 28 M 7 M 10 194 Coach Capta Jerry	Detroit Notre Dame at Great Lakes 2-43 (9-10) : Bill Chandler ins: Bill Chandler, Jr.,	L W U	45-47 42-38 46-43
F 28 M 7 M 10 194 Coach Capta Jerry 1 Leadin	Detroit Notre Dame at Great Lakes 2-43 (9-10) :: Bill Chandler ins: Bill Chandler, Jr., Schudrowitz ng Scorer: Ray Kuffel (8.9 p	L W U L	45-47 42-38 46-43 48-52
F 28 M 7 M 10 194 Coach Capta Jerry 3 Leadin D 1	Detroit Notre Dame at Great Lakes 2-43 (9-10) :: Bill Chandler ins: Bill Chandler, Jr., Schudrowitz ng Scorer: Ray Kuffel (8.9 p Carroll	L W U	45-47 42-38 46-43
F 28 M 7 M 10 194 Coach Capta Jerry 5 Leadin D 1 D 5	Detroit Notre Dame at Great Lakes 2-43 (9-10) :: Bill Chandler ins: Bill Chandler, Jr., Schudrowitz ng Scorer: Ray Kuffel (8.9 p	L W U L	45-47 42-38 46-43 48-52
F 28 M 7 M 10 194 Coach Capta Jerry 3 Leadin D 1	Detroit Notre Dame at Great Lakes 2-43 (9-10) :: Bill Chandler ins: Bill Chandler, Jr., Schudrowitz ng Scorer: Ray Kuffel (8.9 p Carroll	L W U L	45-47 42-38 46-43 48-52 52-37
F 28 M 7 M 10 194 Coach Capta Jerry 5 Leadin D 1 D 5 D 8	Detroit Notre Dame at Great Lakes 2-43 (9-10) : Bill Chandler ins: Bill Chandler, Jr., Schudrowitz Ig Scorer: Ray Kuffel (8.9 p Carroll at Wisconsin Carleton	L W L DPPg) W L	45-47 42-38 46-43 48-52 52-37 36-45
F 28 M 7 M 10 194 Coach Capta Jerry 3 Leadin D 1 D 5 D 8 D 12	Detroit Notre Dame at Great Lakes 2-43 (9-10) :: Bill Chandler ins: Bill Chandler, Jr., Schudrowitz Ig Scorer: Ray Kuffel (8.9 p Carroll at Wisconsin Carleton at Michigan	L W L V V L V L V L	45-47 42-38 46-43 48-52 52-37 36-45 40-36 32-42
F 28 M 7 M 10 194 Coach Capta Jerry 3 Leadin D 1 D 5 D 8 D 12 D 14	Detroit Notre Dame at Great Lakes 2-43 (9-10) :: Bill Chandler ins: Bill Chandler, Jr., Schudrowitz ng Scorer: Ray Kuffel (8.9 p Carroll at Wisconsin Carleton at Michigan at Chicago	U W U U W U U W U W U W	45-47 42-38 46-43 48-52 52-37 36-45 40-36 32-42 53-40
F 28 M 7 M 10 194 Coach Capta Jerry 3 Leadin D 1 D 5 D 8 D 12 D 14 D 19	Detroit Notre Dame at Great Lakes 2-43 (9-10) :: Bill Chandler ins: Bill Chandler, Jr., Schudrowitz ng Scorer: Ray Kuffel (8.9 p Carroll at Wisconsin Carleton at Michigan at Chicago Wisconsin	L W U L W L W L W L U U L	45-47 42-38 46-43 48-52 52-37 36-45 40-36 32-42 53-40 38-50
F 28 M 7 M 10 194 Coach Capta Jerry 3 Leadin D 1 D 5 D 8 D 12 D 14 D 19 D 31	Detroit Notre Dame at Great Lakes 2-43 (9-10) : Bill Chandler ins: Bill Chandler, Jr., Schudrowitz ng Scorer: Ray Kuffel (8.9 p Carroll at Wisconsin Carleton at Michigan at Chicago Wisconsin DePaul	L W W L W L W L U U L	45-47 42-38 46-43 48-52 52-37 36-45 40-36 32-42 53-40 38-50 46-54
F 28 M 7 M 10 194 Coach Capta Jerry 3 Leadin D 1 D 5 D 8 D 12 D 14 D 19 D 31 J 9	Detroit Notre Dame at Great Lakes 2-43 (9-10) :: Bill Chandler ins: Bill Chandler, Jr., Schudrowitz g Scorer: Ray Kuffel (8.9 p Carroll at Wisconsin Carleton at Michigan at Chicago Wisconsin DePaul at DePaul	L W W L W L W L L L L	45-47 42-38 46-43 48-52 52-37 36-45 40-36 32-42 53-40 38-50 38-50 38-54 37-42
F 28 M 7 M 10 194 Coach Capta Jerry 3 Leadin D 1 D 5 D 8 D 12 D 14 D 19 D 31 J 9 J 11	Detroit Notre Dame at Great Lakes 2-43 (9-10) : Bill Chandler ins: Bill Chandler, Jr., Schudrowitz ng Scorer: Ray Kuffel (8.9 p Carroll at Wisconsin Carleton at Michigan at Chicago Wisconsin DePaul	L W U U U U U U U U U U W U U U W	45-47 42-38 46-43 48-52 52-37 36-45 40-36 32-42 53-40 38-50 46-54
F 28 M 7 M 10 194 Coach Capta Jerry 3 Leadin D 1 D 5 D 8 D 12 D 14 D 19 D 31 J 9	Detroit Notre Dame at Great Lakes 2-43 (9-10) :: Bill Chandler ins: Bill Chandler, Jr., Schudrowitz g Scorer: Ray Kuffel (8.9 p Carroll at Wisconsin Carleton at Michigan at Chicago Wisconsin DePaul at DePaul	L W W L W L W L L L L	45-47 42-38 46-43 48-52 52-37 36-45 40-36 32-42 53-40 38-50 38-50 38-54 37-42
F 28 M 7 M 10 194 Coach Capta Jerry 3 Leadin D 1 D 5 D 8 D 12 D 14 D 19 D 31 J 9 J 11	Detroit Notre Dame at Great Lakes 2-43 (9-10) E Bill Chandler Ins: Bill Chandler, Jr., Schudrowitz Ing Scorer: Ray Kuffel (8.9 p Carroll at Wisconsin Carleton at Michigan at Chicago Wisconsin DePaul at DePaul Michigan State	L W U U U U U U U U U U W U U U W	45-47 42-38 46-43 48-52 52-37 36-45 40-36 32-42 53-40 38-50 46-54 37-42 41-32
F 28 M 7 M 10 Coacta Jerry 1 Leadii D 1 D 5 D 8 D 12 D 14 D 19 J 31 J 11 J 16 J 30	Detroit Notre Dame at Great Lakes 2-43 (9-10) E Bill Chandler ins: Bill Chandler, Jr., Schudrowitz ng Scorer: Ray Kuffel (8.9 p Carroll at Wisconsin Carleton at Michigan at Chicago Wisconsin DePaul Michigan State Great Lakes at Bradley	L W W L W U U U U U W U U W U W U W	45-47 42-38 46-43 48-52 52-37 36-45 40-36 32-42 53-40 38-50 46-54 37-42 41-32 41-32 54-60 52-45
F 28 M 7 M 10 194 Coacht Jerry 3 Leadin D 1 D 1 D 1 D 1 D 1 D 1 D 1 D 1 D 1 D 1	Detroit Notre Dame at Great Lakes 2-43 (9-10) : Bill Chandler ins: Bill Chandler, Jr., Schudrowitz g Scorer: Ray Kuffel (8.9 p Carroll at Wisconsin Carleton at Michigan at Chicago Wisconsin DePaul at DePaul Michigan State Great Lakes at Bradley at Notre Dame	L W U L W L W L W L W L W L U V L	45-47 42-38 46-43 48-52 52-37 36-45 40-36 32-42 53-40 38-50 46-54 37-42 41-32 54-60 52-45 45-50
F 28 M 7 M 10 1944 Coacht Leadin D 1 D 1 D 1 D 1 D 1 D 1 D 1 D 2 D 14 D 19 D 31 J 9 J 11 J 16 J 300 F 2 F 6	Detroit Notre Dame at Great Lakes 2-43 (9-10) E Bill Chandler Jins: Bill Chandler Jins: Bill Chandler Jins: Bill Chandler Jins: Bill Chandler Scorer: Ray Kuffel (8.9 p Carroll at Wisconsin Carleton at Michigan at Chicago Wisconsin DePaul at DePaul Michigan State Great Lakes at Bradley at Notre Dame Ripon	L W V L W L W L V U V U V U V U V V U V V U	45-47 42-38 46-43 48-52 52-37 36-45 40-36 32-42 53-40 38-50 46-54 37-42 41-32 54-60 52-45 45-50 48-39
F 28 M 7 M 10 194 Coach Capta Jerry : Leadin D 1 D 5 D 8 D 12 D 14 D 19 J 31 J 30 F 2 F 6 F 13	Detroit Notre Dame at Great Lakes 2-43 (9-10) E Bill Chandler Ins: Bill Chandler, Jr., Schudrowitz og Scorer: Ray Kuffel (8.9 p Carroll at Wisconsin Carleton at Michigan at Chicago Wisconsin DePaul at DePaul Michigan State Great Lakes at Bradley at Notre Dame Ripon at Detroit	L W U U U U U U U U U U U U U U U U U U	45-47 42-38 46-43 48-52 52-37 36-45 40-36 32-42 53-40 38-50 46-54 33-50 46-54 37-42 41-32 54-60 52-45 45-50 48-39 31-39
F 28 M 7 M 10 1944 Coacht Leadin D 1 D 1 D 1 D 1 D 1 D 1 D 1 D 2 D 14 D 19 D 31 J 9 J 11 J 16 J 300 F 2 F 6	Detroit Notre Dame at Great Lakes 2-43 (9-10) E Bill Chandler Jins: Bill Chandler Jins: Bill Chandler Jins: Bill Chandler Jins: Bill Chandler Scorer: Ray Kuffel (8.9 p Carroll at Wisconsin Carleton at Michigan at Chicago Wisconsin DePaul at DePaul Michigan State Great Lakes at Bradley at Notre Dame Ripon	L W V L W L W L V U V U V U V U V V U V V U	45-47 42-38 46-43 48-52 52-37 36-45 40-36 32-42 53-40 38-50 46-54 37-42 41-32 54-60 52-45 45-50 48-39

F 24

F 27

M 6

τ. 34-47

W 49-43

Syracuse

Detroit

at Great Lakes

Notre Dame

W 50-48

L 37-56

W 38-30

L 47-49

ALL FOR OR ONE.

194	3-4	44 (8-6)		
		ill Chandler		
Leadir	ng So	corer: Howie Kallenberge	r (12.1	ppg)
				54.42
D 4 D 11	at	Wisconsin Lawrence	W	51-43 43-31
D 11 D 18		Wisconsin	L	37-40
D 31		Camp Grant	L	44-47
18 1		St. Thomas (Minn.)	W	44-30
J 11	at	Notre Dame	L	46-52
J 15		Great Lakes	L	36-45
J 18		Camp Grant	W	46-38
J 21 J 29	at	DePaul Notre Dame	W	51-49 60-43
F 2	at	Great Lakes	L	24-67
F 11		Western Michigan	L	30-47
F 12		Detroit	W	63-34
F 19		Detroit	W	45-11
104		45 (7 10)		
		45 (7-10)		
		ill Chandler corer: Gene Berce (13.4	nng)	
Leaun	ig J	Corer. Gene berce (13.4	PPE)	
D 2		Milw. State Teachers	w	83-28
D 9	at	Wisconsin	L	40-45
D 16	at	Northwestern	L	44-58
D 23		Wisconsin	L	39-46
D 30		Minnesota	L	40-43
J2	at	Truax Field	L	42-45
J 6 J 13		Western Michigan Great Lakes	L	45-48 47-57
J 16	at	Notre Dame	L	56-79
J 20	ut	Lawrence	Ŵ	51-19
J 27	at	DePaul	L	32-59
J 31	at	Lawrence	W	83-47
F 3		Truax Field	W	73-55
F 6	at	Western Michigan	W	52-50
F 10		Detroit	w	50-32
F 13 F 17	at	Great Lakes Notre Dame	L W	65-75 56-55
F 17		Notre Dame	vv	30-33
194	5-4	46 (11-7)		
	n: Bi	ill Chandler		
Capta	n: Bi ins:	: Orlando Palesse,		
Capta Bob F	n: Bi lins: lose	: Orlando Palesse, endahl	or (0 3	angl
Capta Bob F	n: Bi lins: lose	: Orlando Palesse,	er (9.3	ppg)
Capta Bob F	n: Bi lins: lose	: Orlando Palesse, endahl	er (9.3 W	ppg) 46-23
Capta Bob F Leadir	n: Bi lins: lose	: Orlando Palesse, endahl corer: Howie Kallenberg		
Capta Bob F Leadin	n: Bi lins: lose	: Orlando Palesse, endahl corer: Howie Kallenberg Carroll	w	46-23 57-18
Capta Bob F Leadin N 23 N 26 D 1 D 8	n: Bi lins: lose ng S	: Orlando Palesse, endahl corer: Howie Kallenberg Carroll Milw. State Teachers Ripon Wisconsin	W W W L	46-23 57-18 55-21 32-42
Capta Bob F Leadin N 23 N 26 D 1 D 8 D 15	n: Bi lins: lose ng S	: Orlando Palesse, endahl corer: Howie Kallenberg Carroll Milw. State Teachers Ripon Wisconsin Northwestern	W W U L L	46-23 57-18 55-21 32-42 35-64
Capta Bob F Leadin N 23 N 26 D 1 D 8 D 15 D 22	n: Bi lins: lose ng S	: Orlando Palesse, endahl corer: Howie Kallenberg Carroll Milw. State Teachers Ripon Wisconsin Northwestern Wisconsin	W W L L W	46-23 57-18 55-21 32-42 35-64 62-41
Capta Bob F Leadin N 23 N 26 D 1 D 8 D 15 D 22 D 31	n: Bi lins: lose ng S at at	: Orlando Palesse, endahl corer: Howie Kallenberg Carroll Milw. State Teachers Ripon Wisconsin Northwestern Wisconsin Nebraska	W W L L W W	46-23 57-18 55-21 32-42 35-64 62-41 48-36
Capta Bob F Leadin N 23 N 26 D 1 D 8 D 15 D 22 D 31 J 5	n: Bi lins: Rose ng S at at	Corlando Palesse, endahl corer: Howie Kallenberg Carroll Milw. State Teachers Ripon Wisconsin Northwestern Wisconsin Nebraska Bradley	W W L L W W	46-23 57-18 55-21 32-42 35-64 62-41 48-36 47-30
Capta Bob F Leadin N 23 N 26 D 1 D 8 D 15 D 22 D 31 J 5 J 12	n: Bi iins: Rose ng S at at	Corroll Milw. State Teachers Ripon Wisconsin Northwestern Wisconsin Nebraska Bradley Great Lakes	W W L W W W	46-23 57-18 55-21 32-42 35-64 62-41 48-36 47-30 47-37
Capta Bob F Leadin N 23 N 26 D 1 D 8 D 15 D 22 D 31 J 5 J 12	n: Bi ins: lose ng S at at	Corlando Palesse, endahl corer: Howie Kallenberg Carroll Milw. State Teachers Ripon Wisconsin Northwestern Wisconsin Nebraska Bradley	W W L L W W W L	46-23 57-18 55-21 32-42 35-64 62-41 48-36 47-30 47-37 47-46 36-43
Capta Bob F Leadin N 23 N 26 D 1 D 8 D 15 D 22 D 31 J 5 J 12 J 18 J 19 J 22	n: Bi ins: Cose ng S at at at at at	Corroll Milw. State Teachers Ripon Wisconsin Northwestern Wisconsin Nebraska Bradley Great Lakes Western Michigan Detroit Notre Dame	W W L L W W W L L	46-23 57-18 55-21 32-42 35-64 62-41 48-36 47-30 47-37 47-46 36-43 67-69
Capta Bob F Leadin N 23 N 26 D 1 D 8 D 15 D 22 D 31 J 5 J 12 J 18 J 19 J 22 J 26	n: Bi iins: Rose ng S at at at at at at	Corroll Milw. State Teachers Ripon Wisconsin Northwestern Wisconsin Nebraska Bradley Great Lakes Western Michigan Detroit Notre Dame DePaul	W W L L W W W L L L	46-23 57-18 55-21 32-42 35-64 62-41 48-36 47-30 47-37 47-46 36-43 67-69 38-66
Capta Bob F Leadin N 23 N 26 D 1 D 8 D 15 D 22 D 31 J 5 J 12 J 18 J 19 J 22 J 26 F 2	at at at at at at at at	Corlando Palesse, endahl corer: Howie Kallenberg Carroll Milw. State Teachers Ripon Wisconsin Northwestern Wisconsin Nebraska Bradley Great Lakes Western Michigan Detroit Notre Dame DePaul Detroit	W W L L W W W W L L L L	46-23 57-18 55-21 32-42 35-64 62-41 48-36 47-30 47-37 47-46 36-43 67-69 38-66 27-35
Capta Bob F Leadin N 23 N 26 D 15 D 22 D 31 J 5 J 12 J 18 J 19 J 22 J 26 F 2 F 5	at at at at at at at at at	Corlando Palesse, endahl corer: Howie Kallenberg Carroll Milw. State Teachers Ripon Wisconsin Northwestern Wisconsin Nebraska Bradley Great Lakes Western Michigan Detroit Notre Dame DePaul Detroit Great Lakes	W W L L W W W W L L L L L	46-23 57-18 55-21 32-42 35-64 62-41 48-36 47-30 47-37 47-46 36-43 67-69 38-66 27-35 61-66
Capta Bob F Leadin N 23 N 26 D 1 B 8 D 15 D 22 D 31 J 5 J 12 J 18 J 19 J 22 J 26 F 2 F 5 F 9	at at at at at at at at	Corroll Carroll Milw. State Teachers Ripon Wisconsin Northwestern Wisconsin Nebraska Bradley Great Lakes Western Michigan Detroit Notre Dame DePaul Detroit Great Lakes Western Michigan	W W L L W W W W L L L L V	46-23 57-18 55-21 32-42 35-64 62-41 48-36 47-37 47-46 36-43 67-69 38-66 27-35 61-66 56-47
Capta Bob F Leadin N 23 N 26 D 1 D 8 D 15 D 22 D 31 J 5 J 12 J 18 J 19 J 22 J 26 F 5 F 9 F 11	at at at at at at at at	Carroll Milw. State Teachers Ripon Wisconsin Northwestern Wisconsin Nebraska Bradley Great Lakes Western Michigan Detroit Notre Dame DePaul Detroit Great Lakes Western Michigan Bradley	W W U L U W W W U L L U W W	46-23 57-18 55-21 32-42 35-64 62-41 48-36 47-30 47-37 47-46 36-43 36-69 38-66 27-35 61-66 56-47 56-55
Capta Bob F Leadin N 23 N 26 D 1 D 8 D 15 D 22 J 31 J 12 J 12 J 12 J 12 J 12 J 26 F 2 F 5 F 9 F 11 F 16	at at at at at at at at at at at at	Corlando Palesse, endahl corer: Howie Kallenberg Carroll Milw. State Teachers Ripon Wisconsin Northwestern Wisconsin Nebraska Bradley Great Lakes Western Michigan Detroit Notre Dame Detroit Great Lakes Western Michigan Bradley Notre Dame	W W U L U W W W U L L U W W	46-23 57-18 55-21 32-42 35-64 62-41 48-36 47-37 47-46 36-43 67-69 38-66 27-35 61-66 56-47
Capta Bob F Leadii N 23 N 26 D 1 D 22 D 31 J 5 J 12 J 12 J 12 J 12 J 12 J 12 J 12 F 5 F 9 F 11 F 16 194	at at at at at at at at	Corlando Palesse, endahl corer: Howie Kallenberg Carroll Milw. State Teachers Ripon Wisconsin Northwestern Wisconsin Nebraska Bradley Great Lakes Western Michigan Detroit Notre Dame DePaul Detroit Great Lakes Western Michigan Bradley Notre Dame Padley Notre Dame Padley Notre Dame	W W U L U W W W U L L U W W	46-23 57-18 55-21 32-42 35-64 62-41 48-36 47-30 47-37 47-46 36-43 36-69 38-66 27-35 61-66 56-47 56-55
Capta Bob F Leadii N 23 N 26 D 1 D 22 D 31 J 5 J 12 J 26 F 5 F 9 F 11 F 16 1944 Coact	at at at at at at at at at at at at at a	Corlando Palesse, endahl corer: Howie Kallenberg Carroll Milw. State Teachers Ripon Wisconsin Northwestern Wisconsin Nebraska Bradley Great Lakes Western Michigan Detroit Notre Dame DePaul Detroit Great Lakes Western Michigan Bradley Notre Dame 47 (9-14) ill Chandler	W W U L U W W W U L L U W W	46-23 57-18 55-21 32-42 35-64 62-41 48-36 47-30 47-37 47-46 36-43 36-69 38-66 27-35 61-66 56-47 56-55
Capta Bob F Leadin N 23 N 26 D 1 D 8 D 15 D 22 J 31 J 12 J 12 J 12 J 12 J 12 J 12 F 5 F 9 F 11 F 16 D 14 Coact Capta C	at at at at at at at at at at at at at	Corlando Palesse, endahl corer: Howie Kallenberg Carroll Milw. State Teachers Ripon Wisconsin Northwestern Wisconsin Nebraska Bradley Great Lakes Western Michigan Detroit Notre Dame DePaul Detroit Great Lakes Western Michigan Beradley Notre Dame DePaul Detroit Great Lakes Western Michigan Bradley Notre Dame	W W L L W W W W W L L L L W W W	46-23 57-18 55-21 32-42 32-64 48-36 47-30 47-37 47-46 38-66 27-35 56-63 56-47 56-55 68-59
Capta Bob F Leadin N 23 N 26 D 1 D 8 D 15 D 22 J 31 J 12 J 12 J 12 J 12 J 12 J 12 F 5 F 9 F 11 F 16 D 14 Coact Capta C	at at at at at at at at at at at at at	Corlando Palesse, endahl corer: Howie Kallenberg Carroll Milw. State Teachers Ripon Wisconsin Northwestern Wisconsin Nebraska Bradley Great Lakes Western Michigan Detroit Notre Dame DePaul Detroit Great Lakes Western Michigan Bradley Notre Dame 47 (9-14) ill Chandler	W W L L W W W W W L L L L W W W	46-23 57-18 55-21 32-42 32-64 48-36 47-30 47-37 47-46 38-66 27-35 56-63 56-47 56-55 68-59
Capta Bob F Leadii N 23 N 26 D 1 S D 22 D 31 J 5 J 12 J 12 J 12 J 12 J 12 J 12 F 5 F 9 F 11 F 16 194 Coact Capta Leadii	at at at at at at at at at at at at at a	Corlando Palesse, endahl corer: Howie Kallenberg Carroll Milw. State Teachers Ripon Wisconsin Northwestern Wisconsin Nebraska Bradley Great Lakes Western Michigan Detroit Notre Dame Detroit Great Lakes Western Michigan Bradley Notre Dame Bradley Notre Dame 47 (9-14) III Chandler Chuck Polzin Scorer: Gene Berce (14.	W W U U W W W U U U U U U U V W W V 7 ppg;	46-23 57-18 55-21 32-42 35-64 48-36 47-30 47-37 47-46 36-43 67-69 38-66 27-35 61-66 56-47 56-55 68-59
Capta Bob F Leadii N 23 N 26 D 1 D 22 D 31 J 5 J 12 J 12 J 12 J 12 J 12 J 12 J 12 F 5 F 9 F 11 F 16 Coact Capta Leadii N 20 N 20 N 20 N 20 N 20 N 20 N 20 N 20	at at at at at at at at at at at at at a	Corlando Palesse, endahl corer: Howie Kallenberg Carroll Milw. State Teachers Ripon Wisconsin Northwestern Wisconsin Nebraska Bradley Great Lakes Western Michigan Detroit Notre Dame DePaul Detroit Great Lakes Western Michigan Bradley Notre Dame 47 (9-14) ill Chandler Chuck Polzin Scorer: Gene Berce (14.	W W U U W W W W U U U U U U U V W W W W	46-23 57-18 55-21 32-42 35-64 462-41 48-36 47-30 47-37 47-46 67-69 38-66 27-35 61-66 56-47 56-55 68-59 72-43
Capta Bob F Leadii N 23 N 26 D 1 D 22 D 31 J 5 J 12 J 26 F 2 J 26 F 5 F 9 F 11 F 16 Coact Capta Leadii N 26 D 2 Z 2 D 31 J 22 J 26 F 5 F 9 F 11 F 16 Coact Capta C	at at at at at at at at at at at at at a	Corlando Palesse, endahl corer: Howie Kallenberg Carroll Milw. State Teachers Ripon Wisconsin Northwestern Wisconsin Nebraska Bradley Great Lakes Western Michigan Detroit Notre Dame Detroit Great Lakes Western Michigan Bradley Notre Dame Bradley Notre Dame 47 (9-14) III Chandler Chuck Polzin Scorer: Gene Berce (14.	W W U L W W W U L L L L U W W W W 7 ppg; W W	46-23 57-18 55-21 32-42 35-64 48-36 47-30 47-37 47-46 36-43 67-69 38-66 27-35 61-66 56-47 56-55 68-59
Capta Bob F Leadii N 23 N 26 D 1 D 8 D 15 D 22 D 31 J 5 J 12 J 12 J 12 J 12 J 12 J 12 J 12 J 12	at a	Corlando Palesse, endahl corer: Howie Kallenberg Carroll Milw. State Teachers Ripon Wisconsin Northwestern Wisconsin Nebraska Bradley Great Lakes Western Michigan Detroit Notre Dame DePaul Detroit Great Lakes Western Michigan Bradley Notre Dame 47 (9-14) ill Chandler Chuck Polzin Scorer: Gene Berce (14. Beloit Ripon	W W U U W W W U U U U U U U U U V W W W U U U U	46-23 57-18 55-21 32-42 35-64 62-41 48-36 47-30 47-37 47-46 38-63 56-63 56-75 68-59 72-43 65-46
Capta Bob F Leadii N 23 N 26 D 1 D 8 D 15 D 22 D 31 J 5 J 12 J 12 J 12 J 12 J 12 J 12 J 12 J 12	at a	Corlando Palesse, endahl corer: Howie Kallenberg Carroll Milw. State Teachers Ripon Wisconsin Northwestern Wisconsin Nebraska Bradley Great Lakes Western Michigan Detroit Notre Dame DePaul DePaul Detroit Great Lakes Western Michigan Bradley Notre Dame 47 (9-14) ill Chandler Chuck Polzin Groer: Gene Berce (14. Beloit Ripon Wisconsin	W W U L W W W W U L L L U W W W U L L U W W U L L L L	46-23 57-18 55-21 32-42 35-64 62-41 48-36 47-30 47-37 47-46 38-63 67-69 38-66 27-35 61-66 56-47 56-55 68-59 72-43 65-46 51-65 51-65
Capta Bob F Leadin N 23 N 26 D 1 D 22 D 31 J 5 J 12 J 26 F 2 F 5 F 9 F 11 F 16 Capta Capta Leadin N 26 Capta Capta Capta D 20 D 1 D 15 D 22 D 31 J 12 D 31 D 35 D 15 D 15 D 15 D 15 D 15 D 15 D 15 D 1	at at at at at at at at at at at at at a	Corlando Palesse, endahl corer: Howie Kallenberg Carroll Milw. State Teachers Ripon Wisconsin Northwestern Wisconsin Nebraska Bradley Great Lakes Western Michigan Detroit Notre Dame DePaul Detroit Great Lakes Western Michigan Bradley Notre Dame 47 (9-14) ill Chandler Chuck Polzin Scorer: Gene Berce (14. Beloit Ripon Wisconsin Illinois Northwestern Rice	W W U L L W W W U L L L L W W W W U L L L L	46-23 57-18 55-21 32-42 35-64 62-41 48-36 47-30 47-37 47-46 38-63 67-69 38-66 27-35 61-66 56-47 56-55 68-59 72-43 65-46 51-65 51-64 51-65 51-64 51-65 51-64 51-65 51-64 51-65 51-64 51-65 51-64 51-64 51-64 51-65 51-64 51-65 51-64 51-65 51-64 51-65 51-64 51-65 51-65 51-64 51-65 51-64 51-65 51-65 51-64 51-65 51-65 51-64 51-65 51-65 51-66 51-66 51-65 51-66 51-66 51-65 51-66 51-66 51-65 51-66 51-66 51-66 51-66 51-65 51-66
Capta Bob F Leadii N 23 N 26 D 1 D 8 D 15 D 22 D 31 J 12 J 12 J 12 J 12 J 12 J 12 J 12 J 1	at a	Corlando Palesse, endahl corer: Howie Kallenberg Carroll Milw. State Teachers Ripon Wisconsin Northwestern Wisconsin Nebraska Bradley Great Lakes Western Michigan Detroit Oreat Lakes Western Michigan Detroit Great Lakes Western Michigan Bradley Notre Dame 247 (9-14) Ill Chandler Chuck Polzin Great Lakes Western Michigan Bradley Notre Dame 47 (9-14) Ill Chandler Chuck Polzin Great Lakes Notre Dame 47 (9-14) Ill Chandler Chuck Polzin Great Lakes Notre Dame	W W W L L W W W W L L L L W W W W L L L L W W W W L L L L W W W W L L L L W	46-23 57-18 55-21 32-42 35-64 62-41 48-36 47-30 47-37 47-46 38-63 56-49 38-66 56-47 56-55 68-59 72-43 65-46 51-65 40-73 49-63 88-45 55-47
Capta Bob F Leadii N 23 N 26 D 1 D 8 D 15 D 22 D 31 J 5 J 12 J 12 J 12 J 12 J 12 J 12 J 12 J 12	at a	: Orlando Palesse, endahl corer: Howie Kallenberg Carroll Milw. State Teachers Ripon Wisconsin Northwestern Wisconsin Nebraska Bradley Great Lakes Western Michigan Detroit Notre Dame DePaul Detroit Great Lakes Western Michigan Bradley Notre Dame 47 (9-14) ill Chandler Chuck Polzin Groer: Gene Berce (14. Beloit Ripon Wisconsin Illinois Northwestern Rice Wisconsin Illinois	W W W L L W W W W U L L L W W W W U L L L U W W W W	46-23 57-18 55-21 32-42 35-64 47-30 47-30 47-36 47-36 47-36 47-36 47-36 47-36 47-36 47-36 47-36 56-69 56-67 56-55 68-59 72-43 65-46 51-65 40-73 38-45 55-47 50-74
Capta Bob F Leadii N 23 N 26 D 1 D 8 D 15 D 22 D 31 J 12 J 12 J 12 J 12 J 12 J 12 J 12 J 1	at a	Corlando Palesse, endahl corer: Howie Kallenberg Carroll Milw. State Teachers Ripon Wisconsin Northwestern Wisconsin Nebraska Bradley Great Lakes Western Michigan Detroit Oreat Lakes Western Michigan Detroit Great Lakes Western Michigan Bradley Notre Dame 247 (9-14) Ill Chandler Chuck Polzin Great Lakes Western Michigan Bradley Notre Dame 47 (9-14) Ill Chandler Chuck Polzin Great Lakes Notre Dame 47 (9-14) Ill Chandler Chuck Polzin Great Lakes Notre Dame	W W W L L W W W W L L L L W W W W L L L L W W W W L L L L W W W W L L L L W	46-23 57-18 55-21 32-42 35-64 62-41 48-36 47-30 47-37 47-46 38-63 56-43 67-69 38-66 56-55 68-59 72-43 65-66 51-65 540-73 49-63 88-45 55-47

I	J4	at Detroit	L	41-48
	J 6	at Michigan State	L	51-53
	J 11	Loyola (III.)	Ē	50-55
	J 16	at Bradley	L	59-69
	J 18	Ft. Sheridan	W	67-58
	J 28	at Notre Dame	L	61-87
	F 3	Michigan State	L	55-56
	F7	at St. Thomas (Minn.)	W	70-55
	F 11	at DePaul	w	52-45
	F 15	Loyola (La.)	W	61-46
	F 22	Bradley	Ŵ	67-57
	F 26	at Loyola (III.)	L	52-62
	M 1	Detroit	W	71-46
	M 8	Notre Dame	L	68-73
	194	7-48 (9-15)		
	Coach	: Bill Chandler		
		in: Gene Berce		
		ng Scorer: Gene Berce (17	7 nng	۱ ۱
	Leaun	ing Scorer. Gene Derce (17	., 662	,
	N 20	Dinon	w	64 52
	N 29	Ripon		64-52
	D6	at Wisconsin	L	50-57
	D 8	Wayne State	W	67-55
	D 10	at Purdue	L	44-61
	D 13	Ohio State	L	70-83
	D 20	Michigan	Ĺ	70-78
		-		
	D 31	Wisconsin	L	60-67
	13	Springfield	W	79-57
	J 12	at Detroit	W	71-43
	J 13	at Michigan State	L	54-57
	J 17	Bowling Green	w	69-66
	J 19	at Northwestern	ï	38-68
			Ĺ	
	J 24	Loyola (III.)		64-70
	J 28	Illinois	L	66-88
	F 2	Regis	W	57-48
	F7	at DePaul	L	49-65
	F 10	Loyola (La.)	w	81-52
	F 14	Michigan State	Ľ	48-53
	F 17	-	Ĺ	
		at Loyola (III.)		58-60
	F 20	at John Carroll	W	73-58
	F 21	at Bowling Green	L	55-74
	F 25	at Notre Dame	Ē	55-72
			L	
	F 28	Detroit	L W	63-40
			L	
	F 28 M 6	Detroit Notre Dame	L W	63-40
	F 28 M 6 194	Detroit Notre Dame 8-49 (8-13)	L W	63-40
	F 28 M 6 194 Coact	Detroit Notre Dame 8-49 (8-13) n: Bill Chandler	L W	63-40
	F 28 M 6 194 Coach Capta	Detroit Notre Dame 8-49 (8-13) n: Bill Chandler in: Frank McCabe	L W L	63-40 62-76
	F 28 M 6 194 Coach Capta	Detroit Notre Dame 8-49 (8-13) n: Bill Chandler	L W L	63-40 62-76
	F 28 M 6 194 Coach Capta Leadin	Detroit Notre Dame 8-49 (8-13) n: Bill Chandler in: Frank McCabe ng Scorer: Frank McCabe	L W L	63-40 62-76 pg)
	F 28 M 6 194 Coach Capta Leadin N 27	Detroit Notre Dame 8-49 (8-13) n: Bill Chandler in: Frank McCabe ng Scorer: Frank McCabe Carroll	L W L (12.7 p W	63-40 62-76 pg) 70-37
	F 28 M 6 194 Coach Capta Leadin N 27 D 4	Detroit Notre Dame 8-49 (8-13) 1: Bill Chandler 1: Frank McCabe ng Scorer: Frank McCabe Carroll at Wisconsin OT	L W L (12.7 p U L	63-40 62-76 pg) 70-37 63-67
	F 28 M 6 194 Coach Capta Leadin N 27	Detroit Notre Dame 8-49 (8-13) n: Bill Chandler in: Frank McCabe ng Scorer: Frank McCabe Carroll	L W L (12.7 p W	63-40 62-76 pg) 70-37
	F 28 M 6 194 Coach Capta Leadin N 27 D 4	Detroit Notre Dame 8-49 (8-13) 1: Bill Chandler 1: Frank McCabe ng Scorer: Frank McCabe Carroll at Wisconsin OT	L W L (12.7 p U L	63-40 62-76 pg) 70-37 63-67
	F 28 M 6 194 Coach Capta Leadin N 27 D 4 D 6	Detroit Notre Dame 8-49 (8-13) i: Bill Chandler in: Frank McCabe ng Scorer: Frank McCabe Carroll at Wisconsin OT at Ohio State Purdue	L W L (12.7 p U L L	63-40 62-76 pg) 70-37 63-67 47-72
	F 28 M 6 194 Coach Capta Leadin N 27 D 4 D 6 D 11 D 20	Detroit Notre Dame 8-49 (8-13) In: Bill Chandler In: Frank McCabe Ing Scorer: Frank McCabe Carroll at Wisconsin OT at Ohio State Purdue San Diego State	L W (12.7 p W L L U W	63-40 62-76 pg) 70-37 63-67 47-72 51-65 56-50
	F 28 M 6 194 Coach Capta Leadin N 27 D 4 D 6 D 11 D 20 D 31	Detroit Notre Dame 8-49 (8-13) i: Bill Chandler in: Frank McCabe ng Scorer: Frank McCabe Carroll at Wisconsin OT at Ohio State Purdue San Diego State Wisconsin	L W (12.7 p U L L W L	63-40 62-76 pg) 70-37 63-67 47-72 51-65 56-50 34-60
	F 28 M 6 194 Coach Capta Leadii N 27 D 4 D 6 D 11 D 20 D 31 J 3	Detroit Notre Dame 8-49 (8-13) :: Bill Chandler in: Frank McCabe ng Scorer: Frank McCabe Carroll at Wisconsin OT at Ohio State Purdue San Diego State Wisconsin at Indiana	L W (12.7 p W L L U L	63-40 62-76 pg) 70-37 63-67 47-72 51-65 56-50 34-60 47-56
	F 28 M 6 194 Coach Capta Leadii N 27 D 4 D 6 D 11 D 20 D 31 J 3 J 7	Detroit Notre Dame 8-49 (8-13) :: Bill Chandler in: Frank McCabe ng Scorer: Frank McCabe Carroll at Wisconsin OT at Ohio State Purdue San Diego State Wisconsin at Indiana at Michigan State	L W L (12.7 p U L L U U U W	63-40 62-76 pg) 70-37 63-67 47-72 51-65 56-50 34-60 47-56 68-48
	F 28 M 6 194 Coach Capta Leadin N 27 D 4 D 6 D 11 D 20 D 31 J 3 J 7 J 8	Detroit Notre Dame 8-49 (8-13) :: Bill Chandler in: Frank McCabe ng Scorer: Frank McCabe Carroll at Wisconsin OT at Ohio State Purdue San Diego State Wisconsin at Indiana at Michigan State at Detroit	L W L (12.7 p U L L U U L U L U L	63-40 62-76 pg) 70-37 63-67 47-72 51-65 56-50 34-60 47-56 68-48 38-39
	F 28 M 6 194 Coach Capta Leadii N 27 D 4 D 6 D 11 D 20 D 31 J 3 J 7	Detroit Notre Dame 8-49 (8-13) :: Bill Chandler in: Frank McCabe ng Scorer: Frank McCabe Carroll at Wisconsin OT at Ohio State Purdue San Diego State Wisconsin at Indiana at Michigan State	L W L (12.7 p U L L U U U W	63-40 62-76 pg) 70-37 63-67 47-72 51-65 56-50 34-60 47-56 68-48
	F 28 M 6 194 Coach Capta Leadin N 27 D 4 D 6 D 11 D 20 D 31 J 3 J 7 J 8	Detroit Notre Dame 8-49 (8-13) :: Bill Chandler in: Frank McCabe ng Scorer: Frank McCabe Carroll at Wisconsin OT at Ohio State Purdue San Diego State Wisconsin at Indiana at Michigan State at Detroit	L W L (12.7 p U L L U U L U L U L	63-40 62-76 pg) 70-37 63-67 47-72 51-65 56-50 34-60 47-56 68-48 38-39
	F 28 M 6 194 Coach Capta Leadin N 27 D 4 D 6 D 11 D 20 D 31 J 3 J 7 J 8 J 11 J 14	Detroit Notre Dame 8-49 (8-13) :: Bill Chandler in: Frank McCabe ng Scorer: Frank McCabe Carroll at Wisconsin OT at Ohio State Purdue San Diego State Wisconsin at Indiana at Michigan State at Detroit St. Thomas (Minn.) at John Carroll	L W L (12.7 p U U U U U U U W U U W U U W W W W	63-40 62-76 pg) 70-37 63-67 47-72 51-65 56-50 34-60 47-56 68-48 38-39 61-52 56-54
	F 28 M 6 194 Coact Capta Leadii N 27 D 4 D 6 D 11 D 20 D 31 J 7 J 8 J 11 J 14 J 15	Detroit Notre Dame 8-49 (8-13) :: Bill Chandler in: Frank McCabe ng Scorer: Frank McCabe carroll at Wisconsin OT at Ohio State Purdue San Diego State Wisconsin at Indiana at Michigan State at Detroit St. Thomas (Minn.) at Bowling Green	L W L (12.7 p U L L U U U W U U W U U U U U U U U U U	63-40 62-76 70-37 63-67 47-72 51-65 56-50 34-60 47-56 68-48 38-39 61-52 56-54 56-59
	F 28 M 6 194 Coact Capta Leadii N 27 D 4 D 6 D 11 D 20 D 31 J 3 J 7 J 8 J 11 J 14 J 15 J 18	Detroit Notre Dame 8-49 (8-13) :: Bill Chandler in: Frank McCabe ng Scorer: Frank McCabe at Wisconsin OT at Ohio State Purdue San Diego State Wisconsin at Indiana at Michigan State at Detroit St. Thomas (Minn.) at John Carroll at Bowling Green at Loyola (III.)	L W L (12.7 p W L L U W U W U U W U U U U U U U U U U	63-40 62-76 Pg) 70-37 63-67 47-72 51-65 56-50 34-60 47-56 68-48 38-39 61-52 56-79 41-56
	F 28 M 6 194 Coact Leadi N 27 D 4 D 6 D 11 J 20 D 31 J 7 J 8 J 11 J 14 J 15 J 18 J 24	Detroit Notre Dame 8-49 (8-13) in: Frank McCabe mg Scorer: Frank McCabe Carroll at Wisconsin OT at Ohio State Purdue San Diego State Wisconsin at Indiana at Michigan State at Detroit St. Thomas (Minn.) at John Carroll at Bowling Green at Loyola (III.) at Northwestern	L W L (12.7 p W L L W U U W U U W U U U U U U U U	63-40 62-76 Pg) 70-37 63-67 47-72 51-65 56-50 34-60 47-56 68-48 38-39 61-52 56-54 56-54 38-39 61-52 56-54 56-59 41-56 38-70
	F 28 M 6 M 6 Coact Leadi N 27 D 4 D 6 D 11 D 20 D 31 J 3 J 7 J 8 J 11 J 14 J 15 J 18 J 24 J 29	Detroit Notre Dame 8-49 (8-13) :: Bill Chandler in: Frank McCabe ng Scorer: Frank McCabe Carroll at Wisconsin OT at Ohio State Purdue San Diego State Wisconsin at Indiana at Michigan State at Detroit St. Thomas (Minn.) at John Carroll at Bowling Green at Loyola (III.)	L W L (12.7 p W L L U W L W U U U U U U U U U U U	63-40 62-76 70-37 63-67 47-72 51-65 34-60 47-56 68-48 38-39 61-52 56-54 56-54 56-79 41-56 56-54 56-79 41-50 53-870 59-74
	F 28 M 6 194 Coact Leadii N 27 D 4 D 6 D 11 D 20 D 31 J 3 J 7 J 8 J 11 J 14 J 15 J 18 J 24 J 29 F 5	Detroit Notre Dame 8-49 (8-13) :: Bill Chandler in: Frank McCabe ng Scorer: Frank McCabe at Wisconsin OT at Ohio State Purdue San Diego State Wisconsin at Indiana at Michigan State at Detroit St. Thomas (Minn.) at John Carroll at Bowling Green at Loyola (III.) at Northwestern #13 Loyola (III.) Michigan State	L W L (12.7 p W L L W W U L W W U L L W W	63-40 62-76 70-37 63-67 47-72 51-65 34-60 47-56 68-48 38-39 61-52 56-54 56-79 41-56 38-70 59-74 59-74
	F 28 M 6 M 6 Coact Leadi N 27 D 4 D 6 D 11 D 20 D 31 J 3 J 7 J 8 J 11 J 14 J 15 J 18 J 24 J 29	Detroit Notre Dame 8-49 (8-13) :: Bill Chandler in: Frank McCabe ng Scorer: Frank McCabe at Wisconsin OT at Ohio State Purdue San Diego State Wisconsin at Indiana at Michigan State at Detroit St. Thomas (Minn.) at John Carroll at Bowling Green at Loyola (III.) at Northwestern #13 Loyola (III.) Michigan State Notre Dame	L W L (12.7 p W L L U W L W U U U U U U U U U U U	63-40 62-76 70-37 63-67 47-72 51-65 56-50 47-56 68-48 38-39 61-52 56-54 56-79 41-56 38-70 41-56 38-70 59-74 59-74
	F 28 M 6 194 Coact Leadii N 27 D 4 D 6 D 11 D 20 D 31 J 3 J 7 J 8 J 11 J 14 J 15 J 18 J 24 J 29 F 5	Detroit Notre Dame 8-49 (8-13) :: Bill Chandler in: Frank McCabe ng Scorer: Frank McCabe at Wisconsin OT at Ohio State Purdue San Diego State Wisconsin at Indiana at Michigan State at Detroit St. Thomas (Minn.) at John Carroll at Bowling Green at Loyola (III.) at Northwestern #13 Loyola (III.)	L W L (12.7 p W L L W W U L W W U L L W W	63-40 62-76 70-37 63-67 47-72 51-65 34-60 47-56 68-48 38-39 61-52 56-54 56-79 41-56 38-70 59-74 59-74
	F 28 M 6 194 Coact Leadii N 27 D 4 D 6 D 11 D 20 D 31 J 3 J 7 J 8 J 11 J 14 J 15 J 18 J 24 J 29 F 5 F 8 F 14	Detroit Notre Dame 8-49 (8-13) in: Frank McCabe ng Scorer: Frank McCabe Carroll at Wisconsin OT at Ohio State Purdue San Diego State Wisconsin at Indiana at Michigan State at Detroit St. Thomas (Minn.) at John Carroll at Bowling Green at Loyola (III.) at Northwestern #13 Loyola (III.) at Northwestern #13 Loyola (III.) at Northwestern #13 Loyola (III.)	L W L (12.7 p W L L U W L U U U U U U U U U U U U U U	63-40 62-76 70-37 63-67 47-72 51-65 56-50 34-60 47-56 68-48 38-39 61-52 56-54 56-79 41-56 38-70 59-74 59-742 56-59
	F 28 M 6 194 Coact Leadi D 4 D 4 D 4 D 20 D 20 D 20 D 31 J 7 J 8 J 11 J 14 J 15 J 18 J 24 J 29 F 5 F 8 F 14 F 16	Detroit Notre Dame 8-49 (8-13) :: Bill Chandler in: Frank McCabe ng Scorer: Frank McCabe at Wisconsin OT at Ohio State Purdue San Diego State Wisconsin at Indiana at Michigan State at Detroit St. Thomas (Minn.) at John Carroll at Bowling Green at Loyola (III.) at Northwestern #13 Loyola (III.) Michigan State Notre Dame #14 Bowling Green at Notre Dame	L W L (12.7 p U U L U U U U U U U U U U U U U U U U	63-40 62-76 70-37 63-67 47-72 51-65 34-60 47-56 68-48 38-39 61-52 56-54 56-54 56-54 56-54 56-54 56-54 56-59 41-56 59-74 59-74 59-74 59-74
	F 28 M 6 194 Coach Capta Leadii N 27 D 4 D 4 D 20 D 31 J 3 J 7 J 8 J 11 J 14 J 14 J 15 J 14 J 29 F 5 F 8 F 14 F 16 F 19	Detroit Notre Dame 8-49 (8-13) :: Bill Chandler in: Frank McCabe ng Scorer: Frank McCabe at Wisconsin OT at Ohio State Purdue San Diego State Wisconsin at Indiana at Michigan State at Detroit St. Thomas (Minn.) at John Carroll at Bowling Green at Loyola (III.) at Northwestern #13 Loyola (III.) at Northwestern #13 Loyola (III.) Michigan State Notre Dame #14 Bowling Green at Notre Dame #14 Bowling Green at Notre Dame	L W L (12.7 p U U U U U U U U U U U U U U U U U U U	63-40 62-76 70-37 63-67 47-72 51-65 56-50 34-60 47-56 68-48 38-39 61-52 56-54 56-79 41-56 38-79 41-56 38-79 41-56 38-79 41-52 59-74 59-74 59-74 59-74
	F 28 M 6 194 Coact Leadi D 4 D 4 D 4 D 20 D 20 D 20 D 31 J 7 J 8 J 11 J 14 J 15 J 18 J 24 J 29 F 5 F 8 F 14 F 16	Detroit Notre Dame 8-49 (8-13) :: Bill Chandler in: Frank McCabe ng Scorer: Frank McCabe at Wisconsin OT at Ohio State Purdue San Diego State Wisconsin at Indiana at Michigan State at Detroit St. Thomas (Minn.) at John Carroll at Bowling Green at Loyola (III.) at Northwestern #13 Loyola (III.) Michigan State Notre Dame #14 Bowling Green at Notre Dame	L W L (12.7 p U U L U U U U U U U U U U U U U U U U	63-40 62-76 70-37 63-67 47-72 51-65 34-60 47-56 68-48 38-39 61-52 56-54 56-54 56-54 56-54 56-54 56-54 56-59 41-56 59-74 59-74 59-74 59-74
	F 28 M 6 194 Coact Capta Leadi D 4 D 4 D 4 D 4 D 4 D 11 D 20 D 31 J 3 J 7 J 8 J 11 J 14 J 15 F 8 F 8 F 8 F 8 F 8 F 14 F 16 F 19 F 26	Detroit Notre Dame 8-49 (8-13) in: Frank McCabe ng Scorer: Frank McCabe at Wisconsin OT at Ohio State Purdue San Diego State Wisconsin at Indiana at Michigan State at Detroit St. Thomas (Minn.) at John Carroll at Bowling Green at Loyola (III.) at Northwestern #13 Loyola (III.) michigan State Notre Dame #14 Bowling Green at Notre Dame Wayne State Detroit	L W L (12.7 p U U U U U U U U U U U U U U U U U U U	63-40 62-76 70-37 63-67 47-72 51-65 56-50 34-60 47-56 68-48 38-39 61-52 56-54 56-79 41-56 38-79 41-56 38-79 41-56 38-79 41-52 59-74 59-74 59-74 59-74
	F 28 M 6 194 Coact Leadi D 4 D 4 D 4 D 4 D 1 D 20 D 31 J 3 J 7 J 8 J 11 J 14 J 15 F 8 F 8 F 14 F 16 F 19 F 26 194	Detroit Notre Dame 8-49 (8-13) The Bill Chandler In: Frank McCabe ng Scorer: Frank McCabe Carroll at Wisconsin OT at Ohio State Purdue San Diego State Wisconsin at Indiana at Michigan State at Detroit St. Thomas (Minn.) at John Carroll at Bowling Green at Loyola (III.) at Bowling Green at Loyola (III.) Michigan State Notre Dame #14 Bowling Green at Notre Dame #14 Bowling Green at Notre Dame #14 Bowling Green at Notre Dame #14 Bowling Green at Notre Dame	L W L (12.7 p U U U U U U U U U U U U U U U U U U U	63-40 62-76 70-37 63-67 47-72 51-65 56-50 34-60 47-56 68-48 38-39 61-52 56-54 56-79 41-56 38-79 41-56 38-79 41-56 38-79 41-52 59-74 59-74 59-74 59-74
	F 28 M 6 194 Coact Leadii N 27 D 4 D 6 D 11 J 20 D 31 J 7 J 8 J 11 J 14 J 15 J 24 J 29 F 5 F 8 F 14 F 16 F 19 F 26 194 Coact Coact Capta Coact Capta Capta Capta Capta Capta Capta Capta Capta Capta Capta Capta Capta Capta Capta Capta Capta Capta Capta Capta Capta Capta Capta Capta Capta Capta Capta Capta Capta Capta Capta Capta Capta Capta Capta Capta Capta Capta Capta Capta Capta Capta Capta Capta Capta Capta Capta Capta Capta Capta Capta Capta Capta Capta Capta Capta Capta Capta Capta Capta Capta Capta Capta Capta Capta Capta Capta Capta Capta Capta Capta Capta Capta Capta Capta Capta Capta Capta Capta Capta Capta Capta Capta Capta Capta Capta Capta Capta Capta Capta Capta Capta Capta Capta Capta Capta Capta Capta Capta Capta Capta Capta Capta Capta Capta Capta Capta Capta Capta Capta Capta Capta Capta Capta Capta Capta Capta Capta Capta Capta Capta Capta Capta Capta Capta Capta Capta Capta Capta Capta Capta Capta Capta Capta Capta Capta Capta Capta Capta Capta Capta Capta Capta Capta Capta Capta Capta Capta Capta Capta Capta Capta Capta Capta Capta Capta Capta Capta Capta Capta Capta Capta Capta Capta Capta Capta Capta Capta Capta Capta Capta Capta Capta Capta Capta Capta Capta Capta Capta Capta Capta Capta Capta Capta Capta Capta Capta Capta Capta Capta Capta Capta Capta Capta Capta Capta Capta Capta Capta Capta Capta Capta Capta Capta Capta Capta Capta Capta C	Detroit Notre Dame 8-49 (8-13) :: Bill Chandler in: Frank McCabe ng Scorer: Frank McCabe at Wisconsin OT at Ohio State Purdue San Diego State Wisconsin at Indiana at Michigan State at Detroit St. Thomas (Minn.) at John Carroll at Bowling Green at Loyola (III.) at Northwestern #13 Loyola (III.) Michigan State Notre Dame #14 Bowling Green at Notre Dame #14 Bowling Green at Notre Dame Wayne State Detroit 9-50 (6-17) :: Bill Chandler	L W L (12.7 p U U U U U U U U U U U U U U U U U U U	63-40 62-76 70-37 63-67 47-72 51-65 56-50 34-60 47-56 68-48 38-39 61-52 56-54 56-79 41-56 38-79 41-56 38-79 41-56 38-79 41-52 59-74 59-74 59-74 59-74
	F 28 M 6 194 Coact Leadii N 27 D 4 D 6 D 11 D 20 D 31 J 3 J 7 J 8 J 11 J 14 J 15 J 14 J 12 J 12 J 12 F 5 F 8 F 14 F 16 F 19 F 26 194 Coact Capta 20 Capta 20 Capt	Detroit Notre Dame 8-49 (8-13) :: Bill Chandler in: Frank McCabe ng Scorer: Frank McCabe at Wisconsin OT at Ohio State Purdue San Diego State Wisconsin at Indiana at Michigan State at Detroit st. Thomas (Minn.) at John Carroll at Bowling Green at Loyola (III.) at Northwestern #13 Loyola (III.) Michigan State Notre Dame #14 Bowling Green at Notre Dame #15 Loyola (III.) Michigan State Detroit	L W L (12.7 p U U L U U U U U U U U U U U U U U U U	63-40 62-76 70-37 63-67 47-72 51-65 56-50 34-60 47-56 68-48 38-39 41-56 58-74 56-59 41-56 38-70 41-56 38-70 41-56 38-70 41-56 59-74 59-42 64-71 59-42 64-71 59-42 64-71
	F 28 M 6 194 Coact Leadii N 27 D 4 D 6 D 11 D 20 D 31 J 3 J 7 J 8 J 11 J 14 J 15 J 14 J 12 J 12 J 12 F 5 F 8 F 14 F 16 F 19 F 26 194 Coact Capta 20 Capta 20 Capt	Detroit Notre Dame 8-49 (8-13) :: Bill Chandler in: Frank McCabe ng Scorer: Frank McCabe at Wisconsin OT at Ohio State Purdue San Diego State Wisconsin at Indiana at Michigan State at Detroit St. Thomas (Minn.) at John Carroll at Bowling Green at Loyola (III.) at Northwestern #13 Loyola (III.) Michigan State Notre Dame #14 Bowling Green at Notre Dame #14 Bowling Green at Notre Dame Wayne State Detroit 9-50 (6-17) :: Bill Chandler	L W L (12.7 p U U L U U U U U U U U U U U U U U U U	63-40 62-76 70-37 63-67 47-72 51-65 56-50 34-60 47-56 68-48 38-39 41-56 58-74 56-59 41-56 38-70 41-56 38-70 41-56 38-70 41-56 59-74 59-42 64-71 59-42 64-71 59-42 64-71
	F 28 M 6 194 Coact Leadii N 27 D 4 D 6 D 11 D 20 D 31 J 3 J 7 J 8 J 11 J 14 J 15 J 14 J 12 J 12 J 12 F 5 F 8 F 14 F 16 F 19 F 26 194 Coact Capta 20 Capta 20 Capt	Detroit Notre Dame 8-49 (8-13) :: Bill Chandler in: Frank McCabe ng Scorer: Frank McCabe at Wisconsin OT at Ohio State Purdue San Diego State Wisconsin at Indiana at Michigan State at Detroit st. Thomas (Minn.) at John Carroll at Bowling Green at Loyola (III.) at Northwestern #13 Loyola (III.) Michigan State Notre Dame #14 Bowling Green at Notre Dame #15 Loyola (III.) Michigan State Detroit	L W L (12.7 p U U L U U U U U U U U U U U U U U U U	63-40 62-76 70-37 63-67 47-72 51-65 56-50 34-60 47-56 68-48 38-39 41-56 58-74 56-59 41-56 38-70 41-56 38-70 41-56 38-70 41-56 59-74 59-42 64-71 59-42 64-71 59-42 64-71
	F 28 M 6 194 Coact Leadii N 27 D 4 D 6 D 11 D 20 D 31 J 3 J 7 J 8 J 11 J 14 J 15 J 14 J 12 J 12 J 12 F 5 F 8 F 14 F 16 F 19 F 26 194 Coact Capta 20 Capta 20 Capt	Detroit Notre Dame 8-49 (8-13) :: Bill Chandler in: Frank McCabe ng Scorer: Frank McCabe at Wisconsin OT at Ohio State Purdue San Diego State Wisconsin at Indiana at Michigan State at Detroit st. Thomas (Minn.) at John Carroll at Bowling Green at Loyola (III.) at Northwestern #13 Loyola (III.) Michigan State Notre Dame #14 Bowling Green at Notre Dame #15 Loyola (III.) Michigan State Detroit	L W L (12.7 p U U L U U U U U U U U U U U U U U U U	63-40 62-76 70-37 63-67 47-72 51-65 56-50 34-60 47-56 68-48 38-39 41-56 58-74 56-59 41-56 38-70 41-56 38-70 41-56 38-70 41-56 59-74 59-42 64-71 59-42 64-71 59-42 64-71
	F 28 M 6 I 94 Coact Leadi D 4 D 4 D 4 D 20 D 31 J 7 J 8 J 11 J 14 J 15 J 18 J 11 J 14 J 29 F 5 F 8 F 14 F 16 F 19 F 26 I 94 Coact Capta Leadi N 27 D 4 D 4 D 4 D 4 D 4 D 4 D 4 D 4 D 4 D 4	Detroit Notre Dame 8-49 (8-13) :: Bill Chandler in: Frank McCabe ng Scorer: Frank McCabe at Wisconsin OT at Ohio State Purdue San Diego State Wisconsin at Indiana at Michigan State at Detroit St. Thomas (Minn.) at John Carroll at Bowling Green at Loyola (III.) at John Carroll at Bowling Green at Loyola (III.) Michigan State Motre Dame #14 Bowling Green at Notre Dame #14 Bowling Green at Notre Dame Betroit St. Thomas (Minn.) at Notre Dame Wayne State Detroit St. Thoma State Michigan State Michigan State Notre Dame #14 Bowling Green at Notre Dame Betroit St. Thomas (Minn.)	L W L (12.7 p W L L W U L U W U L U W U L U W W U L U W W W W	63-40 62-76 70-37 63-67 47-72 51-65 34-60 47-56 68-48 38-39 61-52 56-54 56-59 41-56 88-39 41-56 59-74 59-74 59-74 59-74 59-74 59-74 59-74 59-74 59-74 59-74 59-74 59-74 59-74 59-74 71-47
	F 28 M 6 194 Coact Leadi D 4 D 4 D 4 D 4 D 20 D 31 J 3 J 7 J 8 J 11 J 14 J 15 J 18 J 24 J 29 F 5 F 8 F 14 F 16 F 19 F 26 194 Coact Capta Leadi N 27 D 4 D 4 D 4 D 5 D 11 J 7 J 8 J 11 J 14 J 15 J 14 J 15 J 14 J 14 J 15 J 14 J 14 J 15 J 14 J 14 J 15 J 14 J 15 J 14 J 14 J 15 J 14 J 15 J 14 J 15 J 14 J 16 F 10 F 10 F 10 F 10 F 10 F 10 F 10 F 10	Detroit Notre Dame 8-49 (8-13) :: Bill Chandler in: Frank McCabe ng Scorer: Frank McCabe at Wisconsin OT at Ohio State Purdue San Diego State Wisconsin at Indiana at Michigan State at Detroit St. Thomas (Minn.) at John Carroll at Bowling Green at Loyola (III.) Michigan State Notre Dame #13 Loyola (III.) Michigan State Detroit st. Thomas (Minn.) at Northwestern #13 Loyola (III.) Michigan State Detroit 9-50 (6-17) :: Bill Chandler in: Joe Faupl ng Scorer: Mel Peterson (State Ripon	L W L (12.7 p W L L W U L W W U L U W W U L U U W W W U U U U	63-40 62-76 70-37 63-67 47-72 51-65 56-50 34-60 47-56 68-48 38-39 41-56 68-48 38-39 41-56 38-70 59-74 59-74 59-74 59-42 64-71 59-59 59-44 71-47
	F 28 M 6 I 94 Coact Leadi D 4 D 4 D 4 D 20 D 31 J 7 J 8 J 11 J 14 J 15 J 18 J 11 J 14 J 29 F 5 F 8 F 14 F 16 F 19 F 26 I 94 Coact Capta Leadi N 27 D 4 D 4 D 4 D 4 D 4 D 4 D 4 D 4 D 4 D 4	Detroit Notre Dame 8-49 (8-13) :: Bill Chandler in: Frank McCabe ng Scorer: Frank McCabe at Wisconsin OT at Ohio State Purdue San Diego State Wisconsin at Indiana at Michigan State at Detroit St. Thomas (Minn.) at John Carroll at Bowling Green at Loyola (III.) at John Carroll at Bowling Green at Loyola (III.) Michigan State Motre Dame #14 Bowling Green at Notre Dame #14 Bowling Green at Notre Dame Betroit St. Thomas (Minn.) at Notre Dame Wayne State Detroit St. Thoma State Michigan State Michigan State Notre Dame #14 Bowling Green at Notre Dame Betroit St. Thomas (Minn.)	L W L (12.7 p W L L W U L U W U L U W U L U W W U L U W W W W	63-40 62-76 70-37 63-67 47-72 51-65 34-60 47-56 68-48 38-39 61-52 56-54 56-59 41-56 88-39 41-56 59-74 59-74 59-74 59-74 59-74 59-74 59-74 59-74 59-74 59-74 59-74 59-74 59-74 59-74 71-47

L	41-48	D 5	at Ohio State	L	53-82
L	51-53	D 10	Houston	W	69-64
L	50-55	D 12	at Loyola (III.)	L	48-76
L	59-69	D 17	Wisconsin	L	45-62
W	67-58	D 31	UCLA	L	52-68
L	61-87	J7	at #10 Minnesota	L	38-74
L	55-56	J 11	Loyola (III.)	L	56-59
W	70-55	J 13	at Michigan State	L	64-81
W	52-45			Ē	
		J 14	at Wayne State		50-54
W	61-46	J 28	at Purdue	L	58-74
W	67-57	J 30	Detroit	L	55-64
		F 4			61-79
L	52-62	F4	at #16 Notre Dame	L	61-79
W	71-46	F 6	at John Carroll	L	64-77
L	68-73	F7	at Detroit	L	44-57
-	00-75				
		F 11	Wayne State	W	59-54
		F 18	Creighton	W	80-68
		F 20	-	L	52-61
			at Northwestern		
		F 25	Michigan State	W	75-58
ppg))	F 28	at Saint Louis	L	44-69
PPO	,				
		M 4	Notre Dame	L	58-65
W	64-52				
L	50-57	195	0-51 (8-14)		
W	67-55	Coach	n: Bill Chandler		
L	44-61	Capta	in: Russ Geldmacher		
	70-83				-1
L			ng Scorer: Grant Wittberge		
L	70-78	Leadi	ng Rebounder: Grant Wit	tberger (10.5 rpg)
L	60-67				
W	79-57	N 25	St. Norbert	L	53-61
W	71-43	N 27	Ripon	W	64-54
L	54-57	D 2	at Wisconsin	L	42-49
W	69-66	D 4	at Illinois	L	47-66
L	38-68	D 9	Ohio State	L	55-76
L	64-70	D 12	at Michigan	L	37-40
L	66-88	D 16	Wisconsin	W	61-58
w	57-48	D 19	at Michigan State	L	42-74
			-		
L	49-65	D 20	at Detroit	L	51-64
W	81-52	D 28	Northwestern	L	69-81
L	48-53	18	Detroit	W	65-62
L	58-60	J 13	Wayne State	w	63-49
w	73-58	J 15	at Bowling Green	L	66-72
			-		
L	55-74	J 16	at Kent	L	50-56
L	55-72	F 3	at Notre Dame	L	56-82
W	63-40	F 5	at Wayne State	W	50-45
L	62-76	F 10	Purdue	L	58-76
		F 17	at Loyola (III.)	L	61-67
		F 19	at Creighton	W	57-55
		F 23	Loyola (III.)	L	54-55
		F 26	Bowling Green	W	60-56
2.7 p	(ga	M 3	Notre Dame	W	55-50
•	,				
		100	1 53 /13 14)		
W	70-37	132	1-52 (12-14)		
L	63-67	Natio	nal Catholic Champions		
L	47-72		n: Fred (Tex) Winter		
L	51-65	Capta	in: Gene Schramka		
w	56-50	Loadir	ng Scorer: Russ Wittberger	(12 0 nng	4
L	34-60	Leadi	ng Rebounder: Grant W	ittberge	r (9.1
L	47-56	rpg)			
w	68-48				
					TO C
L	38-39	N 24	Carroll	W	78-67
W	61-52	N 26	St. Norbert	W	81-37
W	56-54	D1	at Wisconsin	L	46-48
L	56-79	D 4	Ripon	W	94-27
L	41-56	D8	at Louisville	L	63-76
L	38-70	D 10	at Purdue	L	68-81
L	59-74	D 15	Michigan State	L	48-53
	59-42		Wisconsin		
W		D 22		W	51-47
L	64-71	D 27	at Bradley	L	52-61
L	56-59	D 31	#2 Illinois	Ē	57-68
L	42-59	J 2	Detroit	L	61-63
W	59-44	J 5	Loyola (III.)	L	65-66
W	71-47	J 12	Notre Dame	L	56-74
		J 19	Valparaiso	L	60-63
		F 2	Michigan	w	64-57
			-		
		F 7	at Notre Dame	W	57-50
		F 9	at Bowling Green	W	75-74
1					
.1 pp	ч <u>в)</u>	F 14	at Toledo	W	58-52
		F 16	at Detroit	L	66-72
w	64-56	F 21	at Loyola (III.)	L	55-74
W	78-63	F 23	Creighton	W	55-45
L	48-63	F 25	Bowling Green	L	67-68

L	53-82	M 1 at #5 Saint Louis	L 63-98
W	69-64	M 19 Iona*	W 66-59
L	48-76	M 20 St. Francis (N.Y.)*	W 76-57
L	45-62	M 22 St. Francis (Pa.)*	W 76-64
L	52-68	*National Catholic Tournament (Troy, N.Y.)
L	38-74		
		1052 52 (12 11)	
L	56-59	1952-53 (13-11)	
L	64-81	Coach: Fred (Tex) Winter	
L	50-54	Captain: Dick Schwab, Glenn Sie	
L	58-74	Leading Scorer: Russ Wittberger (19	9.4 ppg)
L	55-64	Leading Rebounder: Russ Wittberg	er (8.5 mg)
L	61-79		
L	64-77	D 1 at Michigan	L 72-80
L	44-57	D 5 at Wisconsin	L 55-76
W	59-54	D 6 at Michigan State	L 51-62
W	80-68	D 8 Ripon	W 83-55
	52-61		
L		D 13 Notre Dame	L 64-84
W	75-58	D 16 St. Norbert	W 110-70
L	44-69	D 20 at Louisville	L 76-78
L	58-65	D 27 at Bradley	
		D 31 #9 Minnesota	W 70-59
		J 3 Loyola (III.)	W 66-58
		J 8 at Creighton	W 55-54
		J 10 at #1 Kansas State	L 72-88
.8 pp	a)	J 12 at Wichita State	W 83-80
ger	10.5 rpg)	J 17 Valparaiso	W 86-67
		J 30 at Detroit	W 92-83
L	53-61	F 2 at Toledo	L 70-72
W	64-54	F 7 Louisville	L 83-86
L	42-49	F 9 at Drake	L 67-74
L	47-66	F 14 Drake	W 83-74
L	55-76	F 18 at Notre Dame	L 68-74
L	37-40	F 21 Bowling Green	W 90-67
w			
	61-58		
L	42-74	M 2 Detroit	W 80-74
L	51-64	M 7 Bradley	L 74-78
L	69-81	4050 54 (44 45)	
W	65-62	1953-54 (11-15)	
W	63-49	Coach: Jack Nagle	
		-	
L	66-72	Captain: Ralph Wilson	
		Loading Coorer, Term, Dand /15	
L	50-56	Leading Scorer: Terry Rand (15.2	2 ppg)
L	56-82	Leading Rebounder Terry Rand (10.	
L W	56-82 50-45	Leading Rebounder Terry Rand (10	.3 rpg)
L W L	56-82 50-45 58-76	Leading Rebounder Terry Rand (10. D 1 Ripon	.3 rpg) W 80-34
L W L L	56-82 50-45 58-76 61-67	Leading Rebounder Terry Rand (10 D 1 Ripon D 4 Wisconsin	3 rpg) W 80-34 L 56-64
L W L	56-82 50-45 58-76	Leading Rebounder Terry Rand (10. D 1 Ripon	.3 rpg) W 80-34
L W L L W	56-82 50-45 58-76 61-67 57-55	Leading Rebounder Terry Rand (10 D 1 Ripon D 4 Wisconsin D 7 Creighton	W 80-34 L 56-64 W 92-73
L W L W L	56-82 50-45 58-76 61-67 57-55 54-55	Leading Rebounder Terry Rand (10 D 1 Ripon D 4 Wisconsin D 7 Creighton D 12 at Michigan	3 rpg) W 80-34 L 56-64 W 92-73 L 74-89
L W L L W	56-82 50-45 58-76 61-67 57-55	Leading Rebounder Terry Rand (10 D 1 Ripon D 4 Wisconsin D 7 Creighton	W 80-34 L 56-64 W 92-73
L W L W L	56-82 50-45 58-76 61-67 57-55 54-55	Leading Rebounder Terry Rand (10) D 1 Ripon D 4 Wisconsin D 7 Creighton D 12 at Michigan D 14 at Valparaiso	3 rpg) W 80-34 L 56-64 W 92-73 L 74-89
L W L W L W	56-82 50-45 58-76 61-67 57-55 54-55 60-56	Leading Rebounder Terry Rand (10) D 1 Ripon D 4 Wisconsin D 7 Creighton D 12 at Michigan D 14 at Valparaiso D 17 Michigan State	3 rpg) W 80-34 L 56-64 W 92-73 L 74-89 W 82-74 L 60-65
L W L W L W	56-82 50-45 58-76 61-67 57-55 54-55 60-56	Leading Rebounder Terry Rand (10) D 1 Ripon D 4 Wisconsin D 7 Creighton D 12 at Michigan D 14 at Valparaiso D 17 Michigan State D 23 at #8 Minnesota	3 rpg) W 80-34 L 56-64 W 92-73 L 74-89 W 82-74 L 60-65 L 73-91
L W L W L W	56-82 50-45 58-76 61-67 57-55 54-55 60-56	Leading Rebounder Terry Rand (10 D 1 Ripon D 4 Wisconsin D 7 Creighton D 12 at Michigan D 14 at Valparaiso D 17 Michigan State D 23 at #8 Minnesota D 28 Yale	3 rpg) W 80-34 L 56-64 W 92-73 L 74-89 W 82-74 L 60-65 L 73-91 L 57-66
L W L W L W	56-82 50-45 58-76 61-67 57-55 54-55 60-56	Leading Rebounder Terry Rand (10) D 1 Ripon D 4 Wisconsin D 7 Creighton D 12 at Michigan D 14 at Valparaiso D 17 Michigan State D 23 at #8 Minnesota	3 rpg) W 80-34 L 56-64 W 92-73 L 74-89 W 82-74 L 60-65 L 73-91
L W L W L W	56-82 50-45 58-76 61-67 57-55 54-55 60-56	Leading Rebounder Terry Rand (10. D 1 Ripon D 4 Wisconsin D 7 Creighton D 12 at Michigan D 14 at Valparaiso D 17 Michigan State D 23 at # 8 Minnesota D 28 Yale D 31 Michigan	W 80-34 L 56-64 W 92-73 L 74-89 W 82-74 L 60-65 L 73-91 L 57-66 L 68-76
L W L W L W	56-82 50-45 58-76 61-67 57-55 54-55 60-56	Leading Rebounder Terry Rand (10) D 1 Ripon D 4 Wisconsin D 7 Creighton D 12 at Michigan D 14 at Valparaiso D 17 Michigan State D 23 at #8 Minnesota D 28 Yale D 31 Michigan J 2 at Louisville	3 rpg) W 80-34 L 56-64 W 92-73 L 74-89 W 82-74 L 60-65 L 73-91 L 57-66 L 68-76 L 68-76 L 68-76
L W L W L W W	56-82 50-45 58-76 61-67 57-55 54-55 60-56 55-50	Leading Rebounder Terry Rand (10) D 1 Ripon D 4 Wisconsin D 7 Creighton D 12 at Michigan D 14 at Valparaiso D 17 Michigan State D 23 at #8 Minnesota D 23 at #8 Minnesota D 24 Yale D 31 Michigan J 2 at Louisville J 5 Toledo	3 mg) W 80-34 L 56-64 W 92-73 L 74-89 W 82-74 L 60-65 L 73-91 L 57-66 L 68-76 L 68-76 W 80-60
L W L W L W W	56-82 50-45 58-76 61-67 57-55 54-55 60-56 55-50	Leading Rebounder Terry Rand (10) D 1 Ripon D 4 Wisconsin D 7 Creighton D 12 at Michigan D 14 at Valparaiso D 17 Michigan State D 23 at #8 Minnesota D 28 Yale D 31 Michigan J 2 at Louisville	3 rpg) W 80-34 L 56-64 W 92-73 L 74-89 W 82-74 L 60-65 L 73-91 L 57-66 L 68-76 L 68-76 L 68-76
L W L W W W	56-82 50-45 58-76 61-67 57-55 54-55 60-56 55-50	Leading Rebounder Terry Rand (10) D 1 Ripon D 4 Wisconsin D 7 Creighton D 12 at Michigan D 14 at Valparaiso D 17 Michigan State D 23 at #8 Minnesota D 28 Yale D 31 Michigan J 2 at Louisville J 5 Toledo J 9 Drake	3 ppg) W 80-34 L 56-64 W 92-73 L 74-89 W 82-74 L 60-65 L 73-91 L 57-66 L 68-76 W 80-60 W 80-60 W 81-69
L W L W W W	56-82 50-45 58-76 61-67 57-55 54-55 60-56 55-50	Leading Rebounder Terry Rand (10) D 1 Ripon D 4 Wisconsin D 7 Creighton D 12 at Michigan D 14 at Valparaiso D 17 Michigan State D 23 at #8 Minnesota D 28 Yale D 31 Michigan J 2 at Louisville J 5 Toledo J 9 Drake J 11 at Loyola (III.)	3 mg) W 80-34 L 56-64 W 92-73 L 74-89 W 82-74 L 60-65 L 73-91 L 57-66 L 68-76 L 68-76 L 68-76 W 80-60 W 81-69 W 68-63
L W L W W W	56-82 50-45 58-76 61-67 57-55 54-55 60-56 55-50	Leading Rebounder Terry Rand (10) D 1 Ripon D 4 Wisconsin D 7 Creighton D 12 at Michigan D 14 at Valparaiso D 17 Michigan State D 23 at #8 Minnesota D 28 Yale D 31 Michigan J 2 at Louisville J 5 Toledo J 9 Drake J 11 at Loyola (III.) J 16 Valparaiso	3 mg) W 80-34 L 56-64 W 92-73 L 74-89 W 82-74 L 60-65 L 73-91 L 57-66 L 68-76 L 68-76 L 68-76 W 80-60 W 81-69 W 81-69 W 91-72
L W L W W W	56-82 50-45 58-76 61-67 57-55 54-55 60-56 55-50	Leading Rebounder Terry Rand (10) D 1 Ripon D 4 Wisconsin D 7 Creighton D 12 at Michigan D 14 at Valparaiso D 17 Michigan State D 23 at #8 Minnesota D 28 Yale D 31 Michigan J 2 at Louisville J 5 Toledo J 9 Drake J 11 at Loyola (III.)	3 mg) W 80-34 L 56-64 W 92-73 L 74-89 W 82-74 L 60-65 L 73-91 L 57-66 L 68-76 L 68-76 L 68-76 W 80-60 W 81-69 W 68-63
L W L W W W	56-82 50-45 58-76 61-67 57-55 54-55 60-56 55-50	Leading Rebounder Terry Rand (10) D 1 Ripon D 4 Wisconsin D 7 Creighton D 12 at Michigan D 14 at Valparaiso D 17 Michigan State D 23 at #8 Minnesota D 28 Yale D 31 Michigan J 2 at Louisville J 5 Toledo J 9 Drake J 11 at Loyola (III.) J 16 Valparaiso J 30 at Bowling Green	3 mg) W 80-34 L 56-64 W 92-73 L 74-89 W 82-74 L 60-65 L 73-91 L 57-66 L 68-76 L 68-76 L 68-76 W 80-60 W 81-69 W 81-69 W 88-63 W 91-72 L 79-86
L W L W W W	56-82 50-45 58-76 61-67 57-55 54-55 60-56 55-50 \$ \$ \$ \$ \$ \$ \$ \$ \$ \$ \$ \$ \$ \$ \$ \$ \$ \$ \$	Leading Rebounder Terry Rand (10) D 1 Ripon D 4 Wisconsin D 7 Creighton D 12 at Michigan D 14 at Valparaiso D 17 Michigan State D 23 at #8 Minnesota D 28 Yale D 31 Michigan J 2 at Louisville J 5 Toledo J 9 Drake J 11 at Loyola (III.) J 16 Valparaiso J 30 at Bowling Green F 2 Detroit	3 rpg) W 80-34 L 56-64 W 92-73 L 74-89 W 82-74 L 60-65 L 73-91 L 57-66 L 68-76 W 80-60 W 81-69 W 68-33 W 91-72 L 79-86 W 74-68
L W L W W W	56-82 50-45 58-76 61-67 57-55 54-55 60-56 55-50	Leading Rebounder Terry Rand (10) D 1 Ripon D 4 Wisconsin D 7 Creighton D 12 at Michigan D 14 at Valparaiso D 17 Michigan State D 23 at #8 Minnesota D 28 Yale D 31 Michigan J 2 at Louisville J 5 Toledo J 9 Drake J 11 at Loyola (III.) J 16 Valparaiso J 30 at Bowling Green	3 mg) W 80-34 L 56-64 W 92-73 L 74-89 W 82-74 L 60-65 L 73-91 L 57-66 L 68-76 L 68-76 L 68-76 W 80-60 W 81-69 W 81-69 W 88-63 W 91-72 L 79-86
L W L W W W W W W	56-82 50-45 58-76 61-67 57-55 54-55 60-56 55-50 r (9.1 78-67 81-37	Leading Rebounder Terry Rand (10) D 1 Ripon D 4 Wisconsin D 7 Creighton D 12 at Michigan D 14 at Valparaiso D 17 Michigan State D 23 at #8 Minnesota D 28 Yale D 31 Michigan J 2 at Louisville J 5 Toledo J 9 Drake J 11 at Loyola (III.) J 16 Valparaiso J 30 at Bowling Green F 2 Detroit F 6 at Drake	3 ppg) W 80-34 L 56-64 W 92-73 L 74-89 W 82-74 L 60-51 L 57-66 L 68-76 L 68-76 L 68-60 W 80-60 W 81-69 W 68-73 W 91-72 L 79-86 W 74-68 L 69-76
L W L W W W W W L	56-82 50-45 58-76 61-67 57-55 54-55 60-56 55-50 r (9.1 78-67 81-37 46-48	Leading Rebounder Terry Rand (10) D 1 Ripon D 4 Wisconsin D 7 Creighton D 12 at Michigan D 14 at Valparaiso D 17 Michigan State D 23 at #8 Minnesota D 28 Yale D 31 Michigan J 2 at Louisville J 5 Toledo J 9 Drake J 11 at Loyola (III.) J 16 Valparaiso J 30 at Bowling Green F 2 Detroit F 6 at Drake F 8 at Creighton	3 ppg) W 80-34 L 56-64 W 92-73 L 74-89 W 82-74 L 60-65 L 57-66 L 68-76 L 68-76 L 68-63 W 91-72 L 79-86 W 74-68 L 69-76 L 82-93
L W L W W W W W L W	56-82 50-45 58-76 61-67 57-55 54-55 60-56 55-50 rr (9.1 78-67 81-37 46-48 94-27	Leading Rebounder Terry Rand (10) D 1 Ripon D 4 Wisconsin D 7 Creighton D 12 at Michigan D 14 at Valparaiso D 17 Michigan State D 23 at #8 Minnesota D 28 Yale D 31 Michigan J 2 at Louisville J 5 Toledo J 9 Drake J 11 at Loyola (III.) J 16 Valparaiso J 30 at Bowling Green F 2 Detroit F 6 at Creighton F 12 Bradley	3 rpg) W 80-34 L 56-64 W 92-73 L 74-89 W 82-74 L 60-65 L 73-91 L 57-66 L 68-76 L 68-76 W 80-60 W 81-69 W 68-63 W 91-72 L 79-86 W 74-68 L 69-76 L 82-93 L 90-97
L W L W W W W W L	56-82 50-45 58-76 61-67 57-55 54-55 60-56 55-50 r (9.1 78-67 81-37 46-48	Leading Rebounder Terry Rand (10) D 1 Ripon D 4 Wisconsin D 7 Creighton D 12 at Michigan D 14 at Valparaiso D 17 Michigan State D 23 at #8 Minnesota D 28 Yale D 31 Michigan J 2 at Louisville J 5 Toledo J 9 Drake J 11 at Loyola (III.) J 16 Valparaiso J 30 at Bowling Green F 2 Detroit F 6 at Drake F 8 at Creighton	3 ppg) W 80-34 L 56-64 W 92-73 L 74-89 W 82-74 L 60-65 L 57-66 L 68-76 L 68-76 L 68-63 W 91-72 L 79-86 W 74-68 L 69-76 L 82-93
L W L W W W W U Dpppg erge W U U U U U U U U U U U U U U U U U U	56-82 50-45 58-76 61-67 57-55 54-55 60-56 55-50 *********************************	Leading Rebounder Terry Rand (10) D 1 Ripon D 4 Wisconsin D 7 Creighton D 12 at Michigan D 14 at Valparaiso D 17 Michigan State D 23 at #8 Minnesota D 23 at #8 Minnesota D 24 Yale D 31 Michigan J 2 at Louisville J 5 Toledo J 9 Drake J 11 at Loyola (III.) J 16 Valparaiso J 30 at Bowling Green F 2 Detroit F 6 at Drake F 12 Bradley F 12 St. Norbert	3 rpg) W 80-34 L 56-64 W 92-73 L 74-89 W 82-74 L 60-65 L 73-91 L 57-66 L 68-76 W 80-60 W 81-69 W 91-72 L 79-86 W 92-72 L 79-86 W 82-93 L 90-97 W 87-58
L W L W W W W U D pppe g erge W U L L L	56-82 50-45 58-76 61-67 57-55 54-55 60-56 55-50 r (9.1 78-67 81-37 46-48 94-27 63-76 68-81	Leading Rebounder Terry Rand (10) D 1 Ripon D 4 Wisconsin D 7 Creighton D 12 at Michigan D 14 at Valparaiso D 17 Michigan State D 23 at #8 Minnesota D 28 Yale D 31 Michigan J 2 at Louisville J 5 Toledo J 9 Drake J 11 at Loyola (III.) J 16 Valparaiso J 30 at Bowling Green F 2 Detroit F 6 at Creighton F 12 Bradley F 12 St. Norbert F 20 Louisville	3 ppg) W 80-34 L 56-64 W 92-73 L 74-89 W 82-74 L 57-66 L 57-66 L 68-76 L 68-76 L 68-63 W 91-72 L 79-86 L 69-76 L 82-93 L 90-97 W 87-58 L 79-88
L W L W W W W U D D D D D D D D D D D D D D D	56-82 50-45 58-76 51-67 57-55 54-55 60-56 55-50 r (9.1 78-67 81-37 46-48 94-27 63-76 68-81 48-53	Leading Rebounder Terry Rand (10) D 1 Ripon D 4 Wisconsin D 7 Creighton D 12 at Michigan D 14 at Valparaiso D 17 Michigan State D 23 at #8 Minnesota D 28 Yale D 31 Michigan J 2 at Louisville J 5 Toledo J 9 Drake J 11 at Loyola (III.) J 16 Valparaiso J 30 at Bowling Green F 2 Detroit F 6 at Creighton F 12 Bradley F 15 St. Norbert F 20 Louisville F 22 Loyola (III.)	3 ppg) W 80-34 L 56-64 W 92-73 L 74-89 W 82-74 L 57-66 L 57-66 L 68-76 L 68-76 L 68-63 W 91-72 L 79-86 L 69-76 L 82-93 L 90-97 W 87-58 W 88-82
L W L W W W W U D pppe g erge W U L L L	56-82 50-45 58-76 61-67 57-55 54-55 60-56 55-50 r (9.1 78-67 81-37 46-48 94-27 63-76 68-81	Leading Rebounder Terry Rand (10) D 1 Ripon D 4 Wisconsin D 7 Creighton D 12 at Michigan D 14 at Valparaiso D 17 Michigan State D 23 at #8 Minnesota D 28 Yale D 31 Michigan J 2 at Louisville J 5 Toledo J 9 Drake J 11 at Loyola (III.) J 16 Valparaiso J 30 at Bowling Green F 2 Detroit F 6 at Creighton F 12 Bradley F 12 St. Norbert F 20 Louisville	3 ppg) W 80-34 L 56-64 W 92-73 L 74-89 W 82-74 L 57-66 L 57-66 L 68-76 L 68-76 L 68-63 W 91-72 L 79-86 L 69-76 L 82-93 L 90-97 W 87-58 L 79-88
L W L W W W W C C C C C C C C C C C C C	56-82 50-45 58-76 61-67 57-55 54-55 60-56 55-50 r (9.1 78-67 81-37 46-48 94-27 63-76 68-81 48-53 51-47	Leading Rebounder Terry Rand (10) D 1 Ripon D 4 Wisconsin D 7 Creighton D 12 at Michigan D 14 at Valparaiso D 17 Michigan State D 23 at #8 Minnesota D 28 Yale D 31 Michigan J 2 at Louisville J 5 Toledo J 9 Drake J 11 at Loyola (III.) J 16 Valparaiso J 30 at Bowling Green F 2 Detroit F 6 at Drake F 12 Bradley F 12 Bradley F 12 Louisville F 20 Louisville F 22 Loyola (III.) F 25 at #6 Notre Dame	3 ppg) W 80-34 L 56-64 W 92-73 L 74-89 W 82-74 L 57-66 L 57-66 L 68-76 L 68-76 L 80-60 W 81-69 W 68-63 W 91-72 L 79-86 L 69-76 L 82-93 L 90-97 W 87-58 L 79-88 W 88-82 L 66-79
L W L W W W W L L L L W L L	56-82 50-45 58-76 61-67 57-55 54-55 60-56 55-50 r (9.1 78-67 81-37 46-48 94-27 63-76 68-81 48-53 51-47 52-61	Leading Rebounder Terry Rand (10) D 1 Ripon D 4 Wisconsin D 7 Creighton D 12 at Michigan D 14 at Valparaiso D 17 Michigan State D 23 at #8 Minnesota D 24 Yale D 31 Michigan J 2 at Louisville J 5 Toledo J 9 Drake J 11 at Loyola (III.) J 16 Valparaiso J 30 at Bowling Green F 2 Detroit F 6 at Drake F 12 Bradley F 13 St. Norbert F 20 Louisville F 22 Loyola (III.) F 23 at % Norbert F 20 Louisville F 22 Loyola (III.) F 25 at % Norbert F 20 Louisville F 24 at % Norbert F 25 at % Norbert F 26 at % Norbert F 27 at Detroit	3 ppg) W 80-34 L 56-64 W 92-73 L 74-89 W 82-74 L 60-65 L 73-91 L 57-66 L 68-76 L 68-76 L 80-60 W 81-69 W 91-72 L 79-86 W 74-68 L 69-76 L 82-93 L 90-97 W 88-82 L 66-79 L 66-79 L 76-80
L W L W W W W L L L L U U L L L	56-82 50-45 58-76 61-67 57-55 54-55 60-56 55-50 r (9.1 78-67 81-37 46-48 94-27 63-76 68-81 48-53 51-47	Leading Rebounder Terry Rand (10)D 1RiponD 4WisconsinD 7CreightonD 12at MichiganD 14at ValparaisoD 17Michigan StateD 23at #8 MinnesotaD 28YaleD 31MichiganJ 2at LouisvilleJ 5ToledoJ 9DrakeJ 11at Loyola (III.)J 16ValparaisoJ 30at Bowling GreenF 2DetroitF 6at CreightonF 12BradleyF 12St. NorbertF 20LouisvilleF 22Loyola (III.)F 25at #6 Notre DameF 27at DetroitM 6#5 Notre Dame	3 ppg) W 80-34 L 56-64 W 92-73 L 74-89 W 82-74 L 57-66 L 57-66 L 68-76 L 68-76 L 80-60 W 81-69 W 68-63 W 91-72 L 79-86 L 69-76 L 82-93 L 90-97 W 87-58 L 79-88 W 88-82 L 66-79
L W L W W W W L L L L W L L	56-82 50-45 58-76 61-67 57-55 54-55 60-56 55-50 r (9.1 78-67 81-37 46-48 94-27 63-76 68-81 48-53 51-47 52-61	Leading Rebounder Terry Rand (10) D 1 Ripon D 4 Wisconsin D 7 Creighton D 12 at Michigan D 14 at Valparaiso D 17 Michigan State D 23 at #8 Minnesota D 24 Yale D 31 Michigan J 2 at Louisville J 5 Toledo J 9 Drake J 11 at Loyola (III.) J 16 Valparaiso J 30 at Bowling Green F 2 Detroit F 6 at Drake F 12 Bradley F 13 St. Norbert F 20 Louisville F 22 Loyola (III.) F 23 at % Norbert F 20 Louisville F 22 Loyola (III.) F 25 at % Norbert F 20 Louisville F 24 at % Norbert F 25 at % Norbert F 26 at % Norbert F 27 at Detroit	3 ppg) W 80-34 L 56-64 W 92-73 L 74-89 W 82-74 L 60-65 L 73-91 L 57-66 L 68-76 L 68-76 L 80-60 W 81-69 W 91-72 L 79-86 W 74-68 L 69-76 L 82-93 L 90-97 W 88-82 L 66-79 L 66-79 L 76-80
L W L W W W W W L U U U U L L L L L	56-82 50-45 58-76 61-67 57-55 54-55 60-56 55-50 r (9.1 78-67 81-37 46-48 94-27 63-76 68-81 48-53 51-47 52-61 57-68 61-63	Leading Rebounder Terry Rand (10)D 1RiponD 4WisconsinD 7CreightonD 12at MichiganD 14at ValparaisoD 17Michigan StateD 23at #8 MinnesotaD 28YaleD 31MichiganJ 2at LouisvilleJ 5ToledoJ 9DrakeJ 11at Loyola (III.)J 16ValparaisoJ 30at Bowling GreenF 2DetroitF 6at CreightonF 12BradleyF 12St. NorbertF 20LouisvilleF 22Loyola (III.)F 25at #6 Notre DameF 27at DetroitM 6#5 Notre Dame	3 pg) W 80-34 L 56-64 W 92-73 L 74-89 W 82-74 L 57-66 L 57-66 L 68-76 W 80-60 W 81-69 W 68-63 W 91-72 L 79-86 W 82-93 W 91-72 L 79-86 W 82-93 W 87-58 L 79-88 W 88-82 L 66-79 L 76-80 L 66-79
L W L W W W W V U U U U U U L L L L L	56-82 50-45 58-76 61-67 57-55 54-55 60-56 55-50 a b r 9 7 8 -137 46-48 94-27 63-76 68-81 48-53 51-47 52-61 57-68 61-63 65-66	Leading Rebounder Terry Rand (10) D 1 Ripon D 4 Wisconsin D 7 Creighton D 12 at Michigan D 14 at Valparaiso D 17 Michigan State D 23 at #8 Minnesota D 28 Yale D 31 Michigan J 2 at Louisville J 5 Toledo J 9 Drake J 11 at Loyola (III.) J 16 Valparaiso J 30 at Bowling Green F 2 Detroit F 6 at Drake F 8 at Creighton F 12 Bradley F 15 St. Norbert F 20 Louisville F 22 Loyola (III.) F 25 at #6 Notre Dame F 27 at Detroit M 6 #5 Notre Dame M 8 at Bradley	3 pg) W 80-34 L 56-64 W 92-73 L 74-89 W 82-74 L 57-66 L 57-66 L 68-76 W 80-60 W 81-69 W 68-63 W 91-72 L 79-86 W 82-93 W 91-72 L 79-86 W 82-93 W 87-58 L 79-88 W 88-82 L 66-79 L 76-80 L 66-79
L W L W W W W W L U U U U L L L L L	56-82 50-45 58-76 61-67 57-55 54-55 60-56 55-50 r (9.1 78-67 81-37 46-48 94-27 63-76 68-81 48-53 51-47 52-61 57-68 61-63	Leading Rebounder Terry Rand (10)D 1RiponD 4WisconsinD 7CreightonD 12at MichiganD 14at ValparaisoD 17Michigan StateD 23at #8 MinnesotaD 28YaleD 31MichiganJ 2at LouisvilleJ 5ToledoJ 9DrakeJ 11at Loyola (III.)J 16ValparaisoJ 30at Bowling GreenF 2DetroitF 6at CreightonF 12BradleyF 12St. NorbertF 20LouisvilleF 22Loyola (III.)F 25at #6 Notre DameF 27at DetroitM 6#5 Notre Dame	3 pg) W 80-34 L 56-64 W 92-73 L 74-89 W 82-74 L 57-66 L 57-66 L 68-76 W 80-60 W 81-69 W 68-63 W 91-72 L 79-86 W 82-93 W 91-72 L 79-86 W 82-93 W 87-58 L 79-88 W 88-82 L 66-79 L 76-80 L 66-79
L W L W W W W V U U U U U U L L L L L	56-82 50-45 58-76 61-67 57-55 54-55 60-56 55-50 y r (9.1 78-67 81-37 46-48 94-27 63-76 68-81 48-53 51-47 52-61 57-65 63-66 65-66 56-74	Leading Rebounder Terry Rand (10)D 1RiponD 4WisconsinD 7CreightonD 12at MichiganD 14at ValparaisoD 17Michigan StateD 23at #8 MinnesotaD 24YaleD 31MichiganJ 2at LouisvilleJ 5ToledoJ 9DrakeJ 11at Loyola (III.)J 16ValparaisoJ 30at Bowling GreenF 2DetroitF 6at DrakeF 8at CreightonF 12BradleyF 12BradleyF 22Loyola (III.)F 25at #6 Notre DameF 27at DetroitM 6#5 Notre DameM 8at Bradley 1954-55 (24-3)	3 pg) W 80-34 L 56-64 W 92-73 L 74-89 W 82-74 L 57-66 L 57-66 L 68-76 W 80-60 W 81-69 W 68-63 W 91-72 L 79-86 W 82-93 W 91-72 L 79-86 W 82-93 W 87-58 L 79-88 W 88-82 L 66-79 L 76-80 L 66-79
L W L W W W W U V U U U U L L L L L L L L	56-82 50-45 58-76 61-67 57-55 54-55 60-56 55-50 r (9.1 78-67 81-37 46-48 94-27 68-81 48-53 51-47 52-61 57-68 61-63 65-66 65-76 60-76 6	Leading Rebounder Terry Rand (10) D 1 Ripon D 4 Wisconsin D 7 Creighton D 12 at Michigan D 14 at Valparaiso D 17 Michigan State D 23 at #8 Minnesota D 24 Yale D 31 Michigan J 2 at Louisville J 5 Toledo J 9 Drake J 11 at Loyola (III.) J 16 Valparaiso J 30 at Bowling Green F 2 Detroit F 6 at Drake F 12 Bradley F 12 Bradley F 12 Bradley F 20 Louisville F 22 Loyola (III.) F 23 at Detroit F 4 Nore Dame F 27 at Detroit M 6 #5 Notre Dame M 8 at Bradley 1954-55 (24-3) NCAA East Regional	3 pg) W 80-34 L 56-64 W 92-73 L 74-89 W 82-74 L 57-66 L 57-66 L 68-76 W 80-60 W 81-69 W 68-63 W 91-72 L 79-86 W 82-93 W 91-72 L 79-86 W 82-93 W 87-58 L 79-88 W 88-82 L 66-79 L 76-80 L 66-79
L W L W W W W U V W L L L L L L L U W	56-82 50-45 58-76 61-67 57-55 54-55 60-56 55-50 ** ** ** ** ** ** ** ** ** ** ** ** ** ** ** ** ** ** ** ** ** ** ** ** ** ** ** ** ** ** ** ** ** ** ** ** ** ** ** ** ** ** ** ** ** ** ** ** ** ** ** ** ** ** ** ** ** ** ** ** ** ** ** ** ** ** ** ** ** ** ** ** ** ** ** ** ** ** ** ** ** ** ** ** ** ** ** ** ** ** ** ** ** ** ** ** ** ** ** ** ** ** ** ** ** ** ** ** ** ** ** ** ** ** ** ** ** ** ** ** ** ** ** ** ** ** ** ** ** ** ** ** ** ** ** ** ** ** ** ** ** ** ** ** ** ** ** ** ** ** ** ** ** ** ** ** ** ** ** ** ** ** ** ** ** ** ** ** ** ** ** ** ** ** ** ** ** ** ** ** ** ** ** ** ** ** ** ** ** ** ** ** ** ** ** ** ** ** ** ** ** ** ** ** ** ** ** ** ** ** ** ** ** ** ** ** ** ** ** ** ** ** ** ** ** ** ** ** ** ** ** ** ** ** ** ** ** ** ** ** ** ** ** ** ** ** ** ** ** ** ** ** ** ** ** ** ** ** ** ** ** ** ** ** ** ** ** ** ** ** ** ** ** ** ** ** ** ** ** ** ** ** ** ** ** ** ** ** ** ** ** ** ** ** ** ** ** ** ** ** ** ** ** ** ** ** ** ** ** ** ** ** ** ** ** ** ** ** ** ** ** ** ** ** ** ** ** ** ** ** ** **	Leading Rebounder Terry Rand (10) D 1 Ripon D 4 Wisconsin D 7 Creighton D 12 at Michigan D 14 at Valparaiso D 17 Michigan State D 23 at #8 Minnesota D 28 Yale D 31 Michigan State D 23 at #8 Minnesota D 28 Yale D 31 Michigan J 2 at Louisville J 5 Toledo J 9 Drake J 11 at Loyola (III.) J 16 Valparaiso J 30 at Bowling Green F 2 Detroit F 6 at Drake F 8 at Creighton F 12 Bradley F 15 St. Norbert F 20 Louisville F 22 Loyola (III.) F 25 at #6 Notre Dame F 27 at Detroit M 6 #5 Notre Dame M 8 at Bradley 1954-55 (24-3) NCAA East Regional Coach: Jack Nagle	W 80-34 L 56-64 W 92-73 L 74-89 W 82-74 L 57-66 L 57-66 L 68-76 L 68-76 L 91-72 L 97-86 W 80-60 W 81-69 W 68-76 L 79-86 W 91-72 L 79-86 W 74-68 L 69-76 L 82-93 L 90-97 W 87-58 L 79-88 W 88-82 L 66-79 L 76-80 L 68-79 W 76-68
L W L W W W W U V U U U U L L L L L L L L	56-82 50-45 58-76 61-67 57-55 54-55 60-56 55-50 r (9.1 78-67 81-37 46-48 94-27 68-81 48-53 51-47 52-61 57-68 61-63 65-66 65-76 60-76 6	Leading Rebounder Terry Rand (10) D 1 Ripon D 4 Wisconsin D 7 Creighton D 12 at Michigan D 14 at Valparaiso D 17 Michigan State D 23 at #8 Minnesota D 24 Yale D 31 Michigan J 2 at Louisville J 5 Toledo J 9 Drake J 11 at Loyola (III.) J 16 Valparaiso J 30 at Bowling Green F 2 Detroit F 6 at Drake F 12 Bradley F 12 Bradley F 12 Bradley F 20 Louisville F 22 Loyola (III.) F 23 at Detroit F 4 Nore Dame F 27 at Detroit M 6 #5 Notre Dame M 8 at Bradley 1954-55 (24-3) NCAA East Regional	W 80-34 L 56-64 W 92-73 L 74-89 W 82-74 L 57-66 L 57-66 L 68-76 L 68-76 L 91-72 L 97-86 W 80-60 W 81-69 W 68-76 L 79-86 W 91-72 L 79-86 W 74-68 L 69-76 L 82-93 L 90-97 W 87-58 L 79-88 W 88-82 L 66-79 L 76-80 L 68-79 W 76-68
L W L W W W W U U V W U L L L L L L U V	56-82 50-45 58-76 57-55 54-55 60-56 55-50 9 9 9 9 9 9 9 9 9 9 9 9 9	Leading Rebounder Terry Rand (10) D 1 Ripon D 4 Wisconsin D 7 Creighton D 12 at Michigan D 14 at Valparaiso D 17 Michigan State D 23 at #8 Minnesota D 28 Yale D 31 Michigan J 2 at Louisville J 5 Toledo J 9 Drake J 11 at Loyola (III.) J 16 Valparaiso J 30 at Bowling Green F 2 Detroit F 6 at Drake F 8 at Creighton F 12 Bradley F 15 St. Norbert F 20 Louisville F 22 Loyola (III.) F 25 at #6 Notre Dame F 27 at Detroit M 6 #5 Notre Dame M 8 at Bradley 1954-55 (24-3) NCAA East Regional Coach: Jack Nagle Captains: Rube Schulz, Russ Witt	3 mg) W 80-34 L 56-64 W 92-73 L 74-89 W 82-74 L 60-65 L 73-91 L 57-66 L 68-76 L 68-76 U 80-60 W 81-69 W 68-63 W 91-72 L 79-86 W 91-72 L 79-86 U 69-76 L 82-93 L 90-97 W 87-58 L 90-97 W 88-82 L 66-79 U 88-82 L 66-79 U 88-68 W 88-82 L 66-79 U 76-68
	56-82 50-45 58-76 61-67 57-55 54-55 60-56 55-50 a b r 9 r 9 1 78 -67 81-37 46-48 94-27 63-76 68-81 48-53 51-47 52-61 57-68 61-63 65-66 56-74 60-63 65-66 56-74 60-63 64-57 57-50 75-750 75-74	Leading Rebounder Terry Rand (10) D 1 Ripon D 4 Wisconsin D 7 Creighton D 12 at Michigan D 14 at Valparaiso D 17 Michigan State D 23 at #8 Minnesota D 28 Yale D 31 Michigan J 2 at Louisville J 5 Toledo J 9 Drake J 11 at Loyola (III.) J 16 Valparaiso J 30 at Bowling Green F 2 Detroit F 6 at Drake F 8 at Creighton F 12 Bradley F 15 St. Norbert F 20 Louisville F 22 Loyola (III.) F 25 at #6 Notre Dame F 27 at Detroit M 6 #5 Notre Dame M 8 at Bradley 1 1954-55 (24-3) NCAA East Regional Coach: Jack Nagle Captains: Rube Schulz, Russ Wit Leading Scorer: Terry Rand (15.5)	3 ppg) W 80-34 L 56-64 W 92-73 L 74-89 W 82-74 L 57-66 L 57-66 L 68-76 L 68-76 L 90-97 W 82-53 L 90-97 W 87-58 L 90-97 W 87-58 L 79-86 L 66-79 L 66-79 L 76-88 W 76-68
L W L U W U W W W U U L L U W W W W W	56-82 50-45 58-76 61-67 57-55 54-55 60-56 55-50 r (9.1 78-67 81-37 46-48 94-27 63-76 68-81 48-53 51-47 52-61 57-68 61-63 65-66 55-66 55-674 60-63 64-57 57-58 57-58 52-61 57-68 61-67 57-68 61-67 57-68 61-67 57-68 61-67 57-68 61-67 57-68 61-67 57-68 61-67 57-68 61-67 57-55 54-56 55-56 54-57 57-58 54-57 57-58 54-57 57-58 54-57 57-58 54-57 57-57 57-57 57-57 57-57 58-57 57-57 57-57 58-57 57-57 58-57 57-57 58-57 57-57 58-57 57-57 58-57 57-57 58-57 57-57 58-57 57-57 58-57 57-57 58-57 57-57 58-57 57-57 58-57 57-57 58-57 57-57 58-57 57-57 58-57	Leading Rebounder Terry Rand (10) D 1 Ripon D 4 Wisconsin D 7 Creighton D 12 at Michigan D 14 at Valparaiso D 17 Michigan State D 23 at #8 Minnesota D 28 Yale D 31 Michigan J 2 at Louisville J 5 Toledo J 9 Drake J 11 at Loyola (III.) J 16 Valparaiso J 30 at Bowling Green F 2 Detroit F 6 at Drake F 8 at Creighton F 12 Bradley F 15 St. Norbert F 20 Louisville F 22 Loyola (III.) F 25 at #6 Notre Dame F 27 at Detroit M 6 #5 Notre Dame M 8 at Bradley 1954-55 (24-3) NCAA East Regional Coach: Jack Nagle Captains: Rube Schulz, Russ Witt	3 ppg) W 80-34 L 56-64 W 92-73 L 74-89 W 82-74 L 57-66 L 57-66 L 68-76 L 68-76 L 90-97 W 82-53 L 90-97 W 87-58 L 90-97 W 87-58 L 79-86 L 66-79 L 66-79 L 76-88 W 76-68
	56-82 50-45 58-76 61-67 57-55 54-55 60-56 55-50 a b r 9 r 9 1 78 -67 81-37 46-48 94-27 63-76 68-81 48-53 51-47 52-61 57-68 61-63 65-66 56-74 60-63 65-66 56-74 60-63 64-57 57-50 75-750 75-74	Leading Rebounder Terry Rand (10) D 1 Ripon D 4 Wisconsin D 7 Creighton D 12 at Michigan D 14 at Valparaiso D 17 Michigan State D 23 at #8 Minnesota D 28 Yale D 31 Michigan J 2 at Louisville J 5 Toledo J 9 Drake J 11 at Loyola (III.) J 16 Valparaiso J 30 at Bowling Green F 2 Detroit F 6 at Drake F 8 at Creighton F 12 Bradley F 15 St. Norbert F 20 Louisville F 22 Loyola (III.) F 25 at #6 Notre Dame F 27 at Detroit M 6 #5 Notre Dame M 8 at Bradley 1 1954-55 (24-3) NCAA East Regional Coach: Jack Nagle Captains: Rube Schulz, Russ Wit Leading Scorer: Terry Rand (15.5)	3 ppg) W 80-34 L 56-64 W 92-73 L 74-89 W 82-74 L 57-66 L 57-66 L 68-76 L 68-76 L 90-97 W 82-53 L 90-97 W 87-58 L 90-97 W 87-58 L 79-86 L 66-79 L 66-79 L 76-88 W 76-68
L W L U W U W W W U U U L U U U W W W U U U U	56-82 50-45 58-76 51-67 57-55 54-55 60-56 55-50 a b r (9.1 78-67 81-37 46-48 94-27 63-76 63-76 63-76 63-76 63-76 52-61 57-68 61-63 65-6-74 60-63 64-57 57-57 45-58 52-51 60-56 53-55 60-56 55-50 a 55-50 b 55-50 b 55-50 b 55-50 b 55-50 b 55-50 b 55-50 b 55-50 b 55-50 b 55-50 b 55-50 b 55-50 b 55-50 b 55-50 b 55-50 b 55-50 b 55-50 b 55-50 b 55-50 b 55-50 b 55-50 b 55-50 b 55-50 b 55-50 b 55-50 b 55-50 b 55-50 c 55-50 c 55-50 c 55-50 c 55-50 c 57-50 c 57-55 c 57-56 c 57-68 c 61-63 c 65-67 c 60-63 c 64-57 57-5	Leading Rebounder Terry Rand (10) D 1 Ripon D 4 Wisconsin D 7 Creighton D 12 at Michigan D 14 at Valparaiso D 17 Michigan State D 23 at #8 Minnesota D 28 Yale D 31 Michigan State D 23 at #8 Minnesota D 28 Yale D 31 Michigan J 2 at Louisville J 5 Toledo J 9 Drake J 11 at Loyola (III.) J 16 Valparaiso J 30 at Bowling Green F 2 Detroit F 6 at Drake F 8 at Creighton F 12 Bradley F 22 Loyola (III.) F 23 St. Norbert F 20 Louisville F 22 Loyola (III.) F 25 at #6 Notre Dame F 27 at Detroit M 6 #5 Notre Dame M 8 at Bradley	3 mgg) W 80-34 L 56-64 W 92-73 L 74-89 W 82-74 L 57-66 L 68-76 L 68-76 L 68-76 W 80-60 W 81-69 W 68-63 W 91-72 L 79-86 W 74-68 L 69-76 L 82-93 W 91-72 L 79-86 W 74-68 L 69-76 L 82-93 U 90-97 W 75-88 L 79-88 W 88-82 L 66-79 W 76-68 L 68-76 Source (Contemportal Contemportal Contemporter C
L W L U W W W U U U U U U U U U U U U U	56-82 50-45 58-76 61-67 57-55 54-55 60-56 55-50 9 9 9 9 9 9 9 9	Leading Rebounder Terry Rand (10) D 1 Ripon D 4 Wisconsin D 7 Creighton D 12 at Michigan D 14 at Valparaiso D 17 Michigan State D 23 at #8 Minnesota D 28 Yale D 31 Michigan State D 23 at Louisville J 5 Toledo J 9 Drake J 11 at Loyola (III.) J 16 Valparaiso J 30 at Bowling Green F 2 Detroit F 6 at Drake F 13 St. Norbert F 20 Louisville F 22 Loyola (III.) F 25 at #6 Notre Dame F 27 at Detroit M 6 #5 Notre Dame M 8 at Bradley 1954-55 (24-3) NCAA East Regional Coach: Jack Nagle Captains: Rube Schulz, Russ Witt Leading Rebounder: Terry Rand (14) D 1 at Michigan State	3 mgg) W 80-34 L 56-64 W 92-73 L 74-89 W 82-74 L 60-65 L 73-91 L 57-66 L 68-76 L 68-76 U 68-76 W 80-60 W 81-69 W 68-63 W 91-72 L 79-86 W 91-72 L 79-86 W 91-72 L 79-86 U 69-76 L 82-93 L 90-97 W 87-58 L 69-76 L 82-93 L 90-97 W 87-58 L 90-97 W 87-58 L 76-88 W 88-82 L 66-79 U 76-88 W 76-68 Hereger P pg) L 72-91
L W L U W U W W W U U U L U U U W W W U U U U	56-82 50-45 58-76 51-67 57-55 54-55 60-56 55-50 a b r (9.1 78-67 81-37 46-48 94-27 63-76 63-76 63-76 63-76 63-76 52-61 57-68 61-63 65-6-74 60-63 64-57 57-57 45-58 52-51 60-56 53-55 60-56 55-50 a 55-50 b 55-50 b 55-50 b 55-50 b 55-50 b 55-50 b 55-50 b 55-50 b 55-50 b 55-50 b 55-50 b 55-50 b 55-50 b 55-50 b 55-50 b 55-50 b 55-50 b 55-50 b 55-50 b 55-50 b 55-50 b 55-50 b 55-50 b 55-50 b 55-50 b 55-50 b 55-50 c 55-50 c 55-50 c 55-50 c 55-50 c 57-50 c 57-55 c 57-56 c 57-68 c 61-63 c 65-67 c 60-63 c 64-57 57-5	Leading Rebounder Terry Rand (10) D 1 Ripon D 4 Wisconsin D 7 Creighton D 12 at Michigan D 14 at Valparaiso D 17 Michigan State D 23 at #8 Minnesota D 28 Yale D 31 Michigan State D 23 at #8 Minnesota D 28 Yale D 31 Michigan J 2 at Louisville J 5 Toledo J 9 Drake J 11 at Loyola (III.) J 16 Valparaiso J 30 at Bowling Green F 2 Detroit F 6 at Drake F 8 at Creighton F 12 Bradley F 22 Loyola (III.) F 23 St. Norbert F 20 Louisville F 22 Loyola (III.) F 25 at #6 Notre Dame F 27 at Detroit M 6 #5 Notre Dame M 8 at Bradley	3 mgg) W 80-34 L 56-64 W 92-73 L 74-89 W 82-74 L 57-66 L 68-76 L 68-76 L 68-76 W 80-60 W 81-69 W 68-63 W 91-72 L 79-86 W 74-68 L 69-76 L 82-93 W 91-72 L 79-86 W 74-68 L 69-76 L 82-93 U 90-97 W 75-88 L 79-88 W 88-82 L 66-79 W 76-68 L 68-76 Source (Construction) M 76-68 Source (Construction) M 76-68 Source (Construction) M 76-68 Source (Construction) M 76-68 Source (Construction) M 76-68 M 76-68 Source (Construction) M 76-68 M 76-68 Source (Construction) M 76-68 M 76-



D 8	St. Norbert	W	83-47	J 5	Loyola (III.)
D 15	at Michigan	W	83-78	J 7	Detroit
D 18	Valparaiso	W	78-67	J 21	at Minnesota
D 21	South Dakota State	w	89-67	J 22	at St. Thomas (Minn.)
D 28	San Jose State	w	80-68	J 24	at North Dakota
D 31	#13 Louisville	w	66-62	J 30	Creighton
J 3	Drake	Ŵ	74-71	F 2	-
					Bowling Green
18	Bradley	W	97-73	F 6	#14 Canisius
J 10	at Loyola (III.)	W	92-77	F 9	at #8 Bradley
J 12	at #20 Louisville	W	82-78	F 13	at #8 Louisville
J 15	Loyola (III.)	W	80-67	F 18	at Missouri
J 27	at Loyola (La.)	W	73-70	F 23	at Loyola (III.) OT
J 28	at Loyola (La.) OT	W	90-88	F 26	Notre Dame
F 5	at Drake	w	64-60	M 6	at Notre Dame
F 7	at Creighton	w	88-77		ollege Tournament (Oklah
F 12	-		101-56		oliege roumanient (okian
	Bowling Green			105	7-58 (11-11)
F 14	Detroit		100-81		
F 16	at Bradley	W	93-83		n: Jack Nagle
F 24	at Notre Dame	W	84-74		in: John Glaser
F 26	at Valparaiso	W	81-68		ng Scorer: Mike Moran (1
M 5	vs Notre Dame	L	64-85	Leadin	ng Rebounder: Walt Mangh
M 9	vs Miami (Ohio)*	W	90-79	D 2	at Illinois
M 11	vs #2 Kentucky#	W	79-71	D 4	St. Norbert
	vs #5 Iowa#	L	81-86	D 6	Missouri
	A Tournament (Lexington,		01 00	D 9	Kansas
				D 14	
#INCA	A Tournament (Evanston, I	II.)			#15 Notre Dame
405	F FC (42 44)			D 18	at Louisville
	5-56 (13-11)			D 20	Nebraska
Natio	nal Invitation Tournament			D 27	vs Georgia Tech*
Coach	1: Jack Nagle			D 28	vs Columbia*
Capta	in: Don Bugalski			J 4	Loyola (III.)
Leadi	ng Scorer: Terry Rand (20.	3 ppg)		J 11	Louisville
	ng Rebounder Terry Rand (13			J 25	at Loyola (III.)
Leadin	ig nebounder reny nund (15			J 27	
	CL Nuclear		00.40		Toledo
D 2	St. Norbert	W	88-43	F 1	Boston College
D 7	Valparaiso	W	89-75	F 5	Creighton
D 10	South Dakota State	W	84-70	F 8	at Creighton
D 13	Miami (Ohio)	W	71-65	F 10	at Notre Dame
D 16	vs #1 San Francisco*	L	58-65	F 15	at Canisius OT
D 17	vs #6 Duquesne*	W	83-59	F 17	at Bowling Green
D 21	Louisville	L	68-84	F 22	at Western Michigan
D 26	North Dakota	w	72-37	F 25	Valparaiso
D 29	vs #7 Utah#		84-89	F 27	
		L			at Drake
D 30	vs #19 Alabama#	L	75-77	*Mot	or City Tournament (Detr
J 4	Paris (France)	W	74-43		
J 7	Loyola (La.)	W	85-68	195	8-59 (23-6)
J 10	at Valparaiso	W	78-76	NCAA	Mideast Regional
J 14	Loyola (III.)	W	68-59	Coach	1: Eddie Hickey
J 28	Bradley	L	57-65	Capta	in: Gene Suppelsa
F 4	Drake	L	63-66		ng Scorer: Mike Moran (1
F 8	Michigan State OT	Ŵ	90-81		ng Rebounder: Don Kojis (13
	-			Leauii	ig Rebounder. Don Rojis (1.
F 11	at Louisville	L	65-76		
F 14	Creighton	W	73-65	D 2	at Wisconsin
F 18	at Detroit	L	71-72	D 6	Illinois
F 20	at Notre Dame	L	85-88	D 8	at Nebraska
F 25	at Loyola (III.)	W	80-73	D 9	at Creighton
F 29	Notre Dame	L	69-87	D 13	St. Norbert
M 17	vs Seton Hall%	L	78-96	D 15	Drake
	aul Invitational (Chicago III.)		D 18	New York
	r Bowl Tournament (New Orl		a)	D 20	Creighton
-			a.)		
	ional Invitation Tournamer	τ		D 22	#9 Xavier
(New	York, N.Y.)			D 27	WisMilwaukee
				13	at Detroit
195	6-57 (10-15)			J 5	Loyola (III.)
Coach	n: Jack Nagle			19	Air Force
Capta	in: Dennis Carroll			J 13	at Valparaiso
	ng Scorer: Mike Moran (20).4 pp	g)	J 31	#17 Louisville
	ng Rebounder: John Glaser (1			F 2	Detroit
Jeauli	o			F 4	Bowling Green
D 3	St Norbert	w	77 5 2	F 7	
	St. Norbert		77-53		at Loyola (III.)
D 5	DePaul OT	w	61-60	F 9	at DePaul
D 8	at Kansas	L	61-78	F 14	at Louisville
D 10	Namble Dalvata Ctata	W	78-49	F 21	at Xavier (Ohio)
	North Dakota State		68-75	F 24	Notre Dame
D 15	#4 Louisville	L	0075		
D 15 D 17			100-84	F 27	at Western Michigan
	#4 Louisville Drake		100-84		
D 17 D 19	#4 Louisville Drake St. Francis (Pa.)	W L	100-84 72-79	F 27 F 28	at Western Michigan at Toledo
D 17 D 19 D 22	#4 Louisville Drake St. Francis (Pa.) at Michigan State	W L L	100-84 72-79 65-92	F 27 F 28 M 4	at Western Michigan at Toledo DePaul
D 17 D 19 D 22 D 27	#4 Louisville Drake St. Francis (Pa.) at Michigan State vs Georgia Tech*	W L L W	100-84 72-79 65-92 102-78	F 27 F 28 M 4 M 7	at Western Michigan at Toledo DePaul at Notre Dame
D 17 D 19 D 22 D 27 D 28	 #4 Louisville Drake St. Francis (Pa.) at Michigan State vs Georgia Tech* at #11 Oklahoma City* 	W L L W L	100-84 72-79 65-92 102-78 58-63	F 27 F 28 M 4 M 7 M 10	at Western Michigan at Toledo DePaul at Notre Dame vs Bowling Green*
D 17 D 19 D 22 D 27	#4 Louisville Drake St. Francis (Pa.) at Michigan State vs Georgia Tech*	W L L W	100-84 72-79 65-92 102-78	F 27 F 28 M 4 M 7	at Western Michigan at Toledo DePaul at Notre Dame vs Bowling Green*

J 5	Loyola (III.)	L 69-71	M 14 vs #2
J7	Detroit	W 69-64	*NCAA Tour
J 21	at Minnesota	L 78-99	#NCAA Tour
J 22	at St. Thomas (Minn.)	L 63-69	
J 24	at North Dakota	W 72-57	1959-60
J 30	Creighton	W 67-56	Coach: Eddi
F 2	Bowling Green	W 70-67	Captain: Jim
F 6 F 9	#14 Canisius at #8 Bradley	W 81-80 L 65-85	Leading Sco Leading Rebo
F 13	at #8 Louisville	L 79-99	Leaung Nebu
F 18	at Missouri	L 76-98	D3 at Ne
F 23	at Loyola (III.) OT	L 79-81	D5 Ab
F 26	Notre Dame	L 56-76	D8 Va
M 6	at Notre Dame	L 55-94	D 11 So
*All-C	ollege Tournament (Oklah	ioma City, Okia.)	D14 at Illi D19 W
195	7-58 (11-11)		D 22 Sta
	n: Jack Nagle		D 26 Wis
Capta	in: John Glaser		D 28 at De
	ng Scorer: Mike Moran (J2 Lo
	ng Rebounder: Walt Mangh		J6 St.
D 2 D 4	at Illinois St. Norbert	L 90-100 L 47-49	J9 Lo J12 #2
D 6	Missouri	L 56-57	J 28 St.
D 9	Kansas	L 62-82	J 30 #2
D 14	#15 Notre Dame	W 78-64	F 3 at #1
D 18	at Louisville	L 65-73	F 6 at Ai
D 20	Nebraska	W 79-64	F10 at Lo
D 27 D 28	vs Georgia Tech* vs Columbia*	L 58-67 W 82-51	F13 at Lo F15 at Xa
J 4	Loyola (III.)	W 64-61	F 20 at #1
J 11	Louisville	W 85-79	F 23 De
J 25	at Loyola (III.)	L 58-63	F 25 at Dr
J 27	Toledo	W 58-55	M1 Xa
F1	Boston College	W 80-64	M 4 at Cr
F 5 F 8	Creighton at Creighton	W 94-48 W 78-70	1960-61
F 10	at Notre Dame	L 74-106	NCAA Midw
F 15	at Canisius OT	W 84-80	Coach: Eddi
F 17	at Bowling Green	L 76-91	Captain: Ed
F 22	at Western Michigan	W 96-68	Leading Sco
F 25 F 27	Valparaiso	L 74-92 L 76-94	Leading Rebo
	at Drake or City Tournament (Detr		D3 No
	or only roundation (bea	one minority	D6 W
195	8-59 (23-6)		D10 at W
	Mideast Regional		D 13 #1
	n: Eddie Hickey		D 17 #1
	iin: Gene Suppelsa ng Scorer: Mike Moran (19 1 ppg)	D20 lov D23 at De
	ng Rebounder: Don Kojis (1		D 29 vs W
		10/	D 30 vs #6
D 2	at Wisconsin		D 31 vs Vi
D 6		W 76-47	
	Illinois	W 69-53	J4 Lo
D8	at Nebraska	W 69-53 L 60-62	J4 Lo J7 #4
D 9	at Nebraska at Creighton	W 69-53 L 60-62 W 53-49	J4 Lo J7 #4 J10 at De
D 9 D 13	at Nebraska	W 69-53 L 60-62 W 53-49 W 82-74	J4 Lo J7 #4 J10 at De J14 Cr
D 9	at Nebraska at Creighton St. Norbert	W 69-53 L 60-62 W 53-49 W 82-74	J4 Lo J7 #4 J10 at De J14 Cr
D 9 D 13 D 15	at Nebraska at Creighton St. Norbert Drake	 W 69-53 L 60-62 W 53-49 W 82-74 W 79-63 W 70-59 W 70-49 	J 4 Lo J 7 #4 J 10 at De J 14 Cr J 28 at #3 J 31 #2 F 8 De
D 9 D 13 D 15 D 18 D 20 D 22	at Nebraska at Creighton St. Norbert Drake New York Creighton #9 Xavier	 W 69-53 L 60-62 W 53-49 W 82-74 W 79-63 W 70-59 W 70-49 W 86-71 	J 4 Lo J 7 #4 J 10 at De J 14 Cr J 28 at #3 J 31 #2 F 8 De F 11 at Xa
D 9 D 13 D 15 D 18 D 20 D 22 D 27	at Nebraska at Creighton St. Norbert Drake New York Creighton #9 Xavier WisMilwaukee	 W 69-53 L 60-62 W 53-49 W 82-74 W 79-63 W 70-59 W 70-49 W 86-71 W 76-60 	J 4 Lo J 7 #4 J 10 at De J 14 Cr J 28 at #3 J 31 #2 F 8 De F 11 at Xa F 14 at Lo
D 9 D 13 D 15 D 18 D 20 D 22 D 27 J 3	at Nebraska at Creighton St. Norbert Drake New York Creighton #9 Xavier WisMilwaukee at Detroit	 W 69-53 L 60-62 W 53-49 W 79-63 W 70-59 W 70-49 W 86-71 W 76-60 W 78-63 	J4 Lo J7 #4 J10 at De J14 Cr J28 at #33 J31 #22 F8 De F11 at Xa F14 at Lo F18 at Air
D 9 D 13 D 15 D 18 D 20 D 22 D 27	at Nebraska at Creighton St. Norbert Drake New York Creighton #9 Xavier WisMilwaukee at Detroit Loyola (III.)	 W 69-53 L 60-62 W 53-49 W 82-74 W 79-63 W 70-59 W 70-49 W 86-71 W 78-63 W 78-63 W 70-59 	J4 Lo J7 #4 J10 at De J14 Cr J13 #2 F8 De F11 at Xa F14 at Lo F18 at Ai F18 at Ai F18 at St.
D 9 D 13 D 15 D 18 D 20 D 22 D 27 J 3 J 5	at Nebraska at Creighton St. Norbert Drake New York Creighton #9 Xavier WisMilwaukee at Detroit	 W 69-53 L 60-62 W 53-49 W 82-74 W 79-63 W 70-59 W 70-49 W 86-71 W 78-63 W 78-63 W 70-59 	J4 Lo J7 #4 J10 at De J14 Cr J13 #2 F8 De F11 at Xa F14 at Lo F18 at Ai F18 at Ai F18 at St.
D 9 D 13 D 15 D 18 D 20 D 22 D 27 J 3 J 5 J 9 J 13 J 31	at Nebraska at Creighton St. Norbert Drake New York Creighton #9 Xavier WisMilwaukee at Detroit Loyola (III.) Air Force at Valparaiso #17 Louisville	 W 69-53 L 60-62 W 53-49 W 79-63 W 70-59 W 70-49 W 86-71 W 76-60 W 78-63 W 70-59 W 67-46 W 96-74 W 66-62 	J 4 Lo J 7 #4 J 10 at De J 14 Cri J 28 at #3 J 31 #2 F 8 De F 11 at Xa F 14 at Lo F 18 at Ain F 23 at St. F 28 De M 4 at Lo
D 9 D 13 D 15 D 18 D 20 D 22 D 27 J 3 J 5 J 9 J 13 J 31 F 2	at Nebraska at Creighton St. Norbert Drake New York Creighton #9 Xavier WisMilwaukee at Detroit Loyola (III.) Air Force at Valparaiso #17 Louisville Detroit	 W 69-53 L 60-62 W 53-49 W 79-63 W 70-59 W 70-49 W 86-71 W 78-63 W 70-59 W 67-46 W 96-74 W 96-74 W 66-62 W 75-66 	J4 Lo J7 #4 J10 at De J14 Cr J28 at #3 J31 #2 F8 De F14 at Lo F18 at Ai F23 at St. F25 Dr F28 De M4 at Lo M4 at Lo M4 at Lo M9 Xa
D 9 D 13 D 15 D 18 D 20 D 22 D 27 J 3 J 5 J 9 J 13 J 31 F 2 F 4	at Nebraska at Creighton St. Norbert Drake New York Creighton #9 Xavier WisMilwaukee at Detroit Loyola (III.) Air Force at Valparaiso #17 Louisville Detroit Bowling Green	 W 69-53 L 60-62 W 53-49 W 79-63 W 70-59 W 70-49 W 70-49 W 86-71 W 78-63 W 70-59 W 67-46 W 96-74 W 66-62 W 75-66 W 75-66 W 73-62 	J4 Lo J7 #4 J10 at De J14 Crn J28 at #3 J31 #2 F8 De F11 at Xa F12 at Air F13 at Air F23 at St. F25 Dr F 28 De M 4 at Lo M 9 Xa M 11 vs Ke
D 9 D 13 D 15 D 18 D 20 D 22 D 27 J 3 J 5 J 9 J 13 J 31 F 2 F 4 F 7	at Nebraska at Creighton St. Norbert Drake New York Creighton #9 Xavier WisMilwaukee at Detroit Loyola (III.) Air Force at Valparaiso #17 Louisville Detroit Bowling Green at Loyola (III.)	 W 69-53 L 60-62 W 53-49 W 70-59 W 70-59 W 70-49 W 76-50 W 76-60 W 70-59 W 67-46 W 96-74 W 66-62 W 73-62 W 90-60 	J4 Lo J7 #4 J10 at De J14 Crn J28 at #3 J31 #2 F8 De F11 at Xa F18 at Air F23 at St. F25 Dr F28 De M 4 at Lo M 9 Xa M 11 vs Ke M 15 at Hot
D 9 D 13 D 15 D 18 D 20 D 22 D 27 J 3 J 5 J 9 J 13 J 31 F 2 F 4	at Nebraska at Creighton St. Norbert Drake New York Creighton #9 Xavier WisMilwaukee at Detroit Loyola (III.) Air Force at Valparaiso #17 Louisville Detroit Bowling Green	 W 69-53 L 60-62 W 53-49 W 79-63 W 70-59 W 70-49 W 70-49 W 70-59 W 78-63 W 70-59 W 67-46 W 96-74 W 66-62 W 75-66 W 75-66 W 73-62 	J4 Lo J7 #4 J10 at De J14 Crn J28 at #3 J31 #2 F8 De F11 at Xa F12 at Air F13 at Air F23 at St. F25 Dr F 28 De M 4 at Lo M 9 Xa M 11 vs Ke
D 9 D 13 D 15 D 18 D 20 D 22 D 27 J 3 J 5 J 9 J 13 J 31 F 2 F 4 F 7 F 9	at Nebraska at Creighton St. Norbert Drake New York Creighton #9 Xavier WisMilwaukee at Detroit Loyola (III.) Air Force at Valparaiso #17 Louisville Detroit Bowling Green at Loyola (III.) at DePaul	 W 69-53 L 60-62 W 53-49 W 79-63 W 70-59 W 70-59 W 70-49 W 86-71 W 76-60 W 78-63 W 70-59 W 67-46 W 96-74 W 66-62 W 75-66 W 75-66 W 75-62 W 90-60 L 80-89 	J 4 Lo J 7 #4 J 10 at De J 14 Cr. J 13 #2 F 8 De F 11 at Xa F 14 at Lo F 18 at Air F 23 at St. F 28 De M 4 at Lo M 9 Xa M 11 vs Ke M 15 at Hot *Dixie Classi
D 9 D 13 D 15 D 18 D 20 D 22 D 27 J 3 J 5 J 9 J 13 J 31 F 2 F 4 F 7 F 9 F 14 F 21 F 24	at Nebraska at Creighton St. Norbert Drake New York Creighton #9 Xavier WisMilwaukee at Detroit Loyola (III.) Air Force at Valparaiso #17 Louisville Detroit Bowling Green at Loyola (III.) at DePaul at Louisville at Xavier (Ohio) Notre Dame	 W 69-53 L 60-62 W 53-49 W 79-63 W 70-59 W 70-49 W 70-49 W 70-59 W 78-63 W 70-59 W 66-60 W 96-74 W 66-62 W 75-66 W 75-66 W 75-66 W 75-66 W 75-66 W 90-60 L 80-89 L 55-68 W 79-70 W 95-76 	J 4 Lo J 7 #4 J 10 at De J 14 Cr. J 13 #2 F 8 De F 11 at Xa F 14 at Lo F 18 at Air F 23 at St. F 28 De M 4 at Lo M 9 Xa M 11 vs Ke M 15 at Hot *Dixie Classi
D 9 D 13 D 15 D 18 D 20 D 22 D 27 J 3 J 5 J 9 J 13 J 31 F 2 F 4 F 7 F 9 F 14 F 21 F 24 F 27	at Nebraska at Creighton St. Norbert Drake New York Creighton #9 Xavier WisMilwaukee at Detroit Loyola (III.) Air Force at Valparaiso #17 Louisville Detroit Bowling Green at Loyola (III.) at DePaul at Louisville at Xavier (Ohio) Notre Dame at Western Michigan	 W 69-53 L 60-62 W 53-49 W 70-59 W 70-59 W 70-59 W 70-59 W 70-59 W 76-60 W 76-50 W 70-59 W 67-46 W 96-74 W 66-62 W 73-62 W 75-66 W 73-62 W 90-60 L 80-89 L 55-68 W 79-70 W 95-76 W 81-71 	J 4 Lo J 7 #4 J 10 at De J 14 Cr. J 13 #2 F 8 De F 11 at Xa F 14 at Lo F 18 at Air F 23 at St. F 28 De M 4 at Lo M 9 Xa M 11 vs Ke M 15 at Hot *Dixie Classi
D 9 D 13 D 15 D 18 D 22 D 27 J 3 J 5 J 9 J 13 J 31 F 2 F 4 F 7 F 9 F 14 F 21 F 24 F 27 F 28	at Nebraska at Creighton St. Norbert Drake New York Creighton #9 Xavier Wis-Milwaukee at Detroit Loyola (III.) Air Force at Valparaiso #17 Louisville Detroit Bowling Green at Loyola (III.) at DePaul at Louisville at Xavier (Ohio) Notre Dame at Western Michigan at Toledo	 W 69-53 L 60-62 W 53-49 W 79-63 W 70-59 W 70-49 W 86-71 W 76-60 W 78-63 W 70-59 W 67-46 W 96-74 W 66-62 W 75-66 W 73-62 W 90-60 L 80-89 L 55-68 W 79-70 W 95-76 W 81-71 W 56-53 	J 4 Lo J 7 #4 J 10 at De J 14 Cri J 13 #2 F 8 De F 11 at Xa F 14 at Lo F 18 at Ain F 23 at St. F 28 De M 4 at Lo M 9 Xa M 11 vs Ke M 15 at Hot *Dixie Classi
D 9 D 13 D 15 D 18 D 20 D 22 D 27 J 3 J 5 J 9 J 13 J 31 F 2 F 4 F 7 F 9 F 14 F 21 F 24 F 27	at Nebraska at Creighton St. Norbert Drake New York Creighton #9 Xavier WisMilwaukee at Detroit Loyola (III.) Air Force at Valparaiso #17 Louisville Detroit Bowling Green at Loyola (III.) at DePaul at Louisville at Xavier (Ohio) Notre Dame at Western Michigan	 W 69-53 L 60-62 W 53-49 W 70-59 W 70-59 W 70-59 W 70-59 W 70-59 W 76-60 W 76-50 W 70-59 W 67-46 W 96-74 W 66-62 W 73-62 W 75-66 W 73-62 W 90-60 L 80-89 L 55-68 W 79-70 W 95-76 W 81-71 	J 4 Lo J 7 #4 J 10 at De J 14 Cr. J 13 #2 F 8 De F 11 at Xa F 14 at Lo F 18 at Air F 23 at St. F 28 De M 4 at Lo M 9 Xa M 11 vs Ke M 15 at Hot *Dixie Classi

W 89-71 L 69-74

71	1			CO 00
71		vs #2 Kentucky#	L	69-98
64		A Tournament (Lexingt		
99	#NCA	A Tournament (Evansto	on, Ill.)	
69				
57	195	9-60 (13-12)		
56	Coach	: Eddie Hickey		
67		in: Jim Kollar		
80		ng Scorer: Don Kojis (2	0 9 nng)	
85		g Rebounder: Don Kojis		
	Leauii	ig Rebourider. Dorr Rojis	(13.41b8)	
99				co 70
98	D 3	at New York	L	69-70
81	D 5	Abilene Christian	W	
76	D 8	Valparaiso	W	75-58
94	D 11	South Dakota State	e W	74-69
la.)	D 14	at Illinois	L	77-89
	D 19	Wisconsin	W	84-66
	D 22	Stanford	W	63-50
	D 26	WisMilwaukee	W	84-70
	D 28		L	55-75
	J 2	Loyola (III.)	Ŵ	
	J 6	St. Norbert	Ŵ	
100	19		Ŵ	
100		Louisville		
49	J 12	#20 Detroit	L	
57	J 28	St. John's (N.Y.)	L	63-69
82	J 30		DT L	59-62
64	F 3	at #14 Detroit	L	58-65
73	F6	at Air Force 0	DT L	68-70
64	F 10	at Louisville	W	78-70
67	F 13	at Loyola (III.)	W	79-66
51	F 15	at Xavier (Ohio)	L	75-79
61	F 20	at #14 St. Bonaventu	re L	70-74
79	F 23	DePaul	L	63-65
63	F 25	at Drake	Ŵ	
55	M 1	Xavier (Ohio)	W	
64	M 4	at Creighton	L	66-69
48	1014	at creighton		00-05
+0 70	106	0-61 (16-11)		
		Midwest Regional		
.06		•		
30		: Eddie Hickey		
91		in: Ed Carter		
68		ng Scorer: Don Kojis (2		
92	Leadin	g Rebounder: Don Kojis	(17.1 rpg)	
94				
	D 3	North Dakota		107-69
	D 6	WisMilwaukee	W	99-63
	D 10	at Wisconsin	L	51-55
	D 13	#16 Wichita State	W	83-79
	D 17	#19 Illinois	W	96-87
	D 20	lowa State	W	70-62
	D 23	at DePaul 0	DT L	78-81
	D 29	vs Wake Forest*	W	91-83
	D 30	vs #6 Duke*	L	73-86
47	D 31	vs Villanova*	Ē	70-75
53	J 4	Loyola (III.)	Ŵ	
		#4 Louisville		
62	J7		L	63-84
49	J 10	at Detroit	W	
74	J 14	Creighton	W	
63	J 28	at #3 Bradley	L	68-84
59	J 31	#2 St. Bonaventure		63-92
49	F 8	DePaul	W	87-64
71	F 11	at Xavier (Ohio)	DT W	88-79
60	F 14	at Loyola (III.)	L	78-81
63	F 18	at Air Force	W	72-63
59	F 23	at St. John's	L	69-85
46	F 25	Drake	w	
74	F 28	Detroit	w	
62	M 4	at Louisville	L	50-75
66	M 9	Xavier (Ohio)	Ŵ	
62	M 11	vs Kentucky	Ŵ	
		-		
60 80	M 15	at Houston#	L Deleiek N	61-77
89		Classic Tournament (F		
68 70	#INCA	A Tournament (Housto	n, rexas)	
70				
76				
71				
53	1			

1961-62 (15-11) Coach: Eddie Hickey Captain: Dick Nixon Leading Scorer: Ron Glaser (16.4 ppg) Leading Rebounder: Dave Erickson (8.4 rpg

Leading Rebounder: Dave Erickson (8.4 rpg)							
D 1	Aguinas		w	79-50			
D1 D4	at Iowa State		L	68-72			
			_				
D 9	Northern Michiga	in	W	98-60			
D 15	at #8 Kansas State		L	64-80			
D 16	at Kansas		L	62-76			
D 20	Wisconsin		W	92-75			
D 23	Minnesota		W	69-63			
D 27	WisMilwaukee		W	93-50			
D 30	Bradley		L	56-87			
J 3	at DePaul		W	75-68			
J 6	Louisville		W	63-53			
19	Loyola (III.)		W	63-60			
J 13	Air Force		W	60-36			
J 27	at Saint Louis		L	64-74			
F 2	at Wichita State		L	71-79			
F 5	Creighton	OT	L	72-79			
F 10	Xavier (Ohio)		L	61-68			
F 13	at Detroit		W	73-66			
F 17	DePaul		W	99-83			
F 21	at Louisville		L	63-85			
F 24	at Loyola (III.)		L	84-98			
F 26	Saint Louis		W	80-64			
M 1	at Valparaiso		W	86-77			
M 3	St. John's (N.Y.)		L	69-71			
M 7	Detroit		w	93-92			
M 10	at Xavier (Ohio)		w	76-67			

1962-63 (20-9) National Invitation Tournament Coach: Eddie Hickey Captain: Dick Nixon Leading Scorer: Ron Glaser (17.6 ppg) Leading Rebounder: Dave Erickson (8.8 rpg)

D 3	Wake Forest		W	87-72
D7	UTEP		W	77-65
D 10	Kansas State		W	72-71
D 15	St. Mary's (Calif.)		W	82-70
D 19	at Wisconsin		L	58-76
D 22	at DePaul		L	72-79
D 28	vs Navy*		W	76-56
D 29	vs Wisconsin*		L	56-70
J 2	at Detroit		W	85-76
J 5	Louisville		W	68-64
18	#2 Loyola (III.)		L	68-87
J 12	Xavier (Ohio)		W	80-57
J 26	at Drake		W	90-76
J 28	St. John's (N.Y.)		W	51-47
J 31	at Saint Louis		L	62-73
F 2	at Bradley		L	69-85
F 5	Tampa		W	82-60
F 9	WisMilwaukee		W	101-54
F 12	at #2 Loyola (III.)	OT	L	90-92
F 16	DePaul		W	87-81
F 20	at Louisville		W	77-76
F 25	Saint Louis		W	69-58
F 28	Detroit		W	77-63
M 2	at Xavier (Ohio)		W	80-67
M 6	at Creighton		W	74-68
M 8	at Air Force		L	63-70
M 19	vs Saint Louis#		W	84-49
M 21	vs Providence#		L	64-70
M 23	vs Villanova#		W	66-58
*Milw	aukee Classic (Milwa	ukee, N	Nis.)	
#Natio	onal Invitation Tourna	ment		
(Nev	v York, N.Y.)			

L FOR ONE.

	-			
		64 (5-21) ddie Hickey		
		John Stone		
		corer: Tom Flynn (17.3		
Leadir	ng Ré	ebounder: Tom Flynn (10.	2 rpg)	
D 3		North Dakota	w	74-65
D 7		Western Michigan	L	83-84
D 12 D 14		Memphis State Wake Forest	L	74-88 62-95
D 14	aı	Iowa State	Ŵ	67-62
D 21	at	DePaul	L	69-90
D 27		Georgia Tech*	L	83-84
D 28		Dartmouth*	w	98-69
J 1 J 4	at	Louisville WisMilwaukee	L	67-85 98-67
18		#3 Loyola (III.)	L	80-96
J 11		Xavier (Ohio)	L	81-83
J 23	at	Creighton	L	57-84
J 28 F 1		Wisconsin #7 Wichita State	L	68-72
F1 F4	at	Bradley	L	63-100 73-81
F 8		Louisville	L	73-85
F 12		#10 DePaul	L	69-72
F 15		Air Force	L	62-78
F 20		Detroit	L	73-97
F 22 F 24	at	Loyola (III.) Valparaiso	L	81-99 68-74
F 26		#8 Villanova	L	64-87
F 29	at	St. John's (N.Y.)	L	60-68
M 4		Detroit	L	76-100
M 7		Xavier (Ohio) kee Classic (Milwaukee, '	W	98-95
IVIIIV	vaui	Ree Classic (Willwaukee,	vvis.j	
196	4-	65 (8-18)		
		l McGuire		
		Tom Flynn		
		corer: Tom Flynn (16.5 ebounder: Paul Carbins (1		a)
Leuun			1.7 i p	Б/
D 1		St. Thomas (Minn.)	W	69-49
D 5		Louisville	L	60-73
D 8 D 12	at	#6 Minnesota New Mexico State	L W	59-78 62-54
D 12 D 15	at	Valparaiso	L	62-54 61-72
D 18	at	#5 UCLA*	L	52-61
D 19		Wisconsin*	W	62-61
D 22		Iowa State	L	64-73
D 26 J 2		Loyola (III.) DePaul	L	
J 6	aı	Loyola (III.) OT		71-83
19			L	54-72
J 13		Xavier (Ohio)	L W W	
		Xavier (Ohio) Wisconsin	W W W	54-72 71-69 80-73 59-58
J 16		Xavier (Ohio) Wisconsin Detroit	W W W L	54-72 71-69 80-73 59-58 67-79
J 30	at	Xavier (Ohio) Wisconsin Detroit #7 St. John's (N.Y.)	W W U L W	54-72 71-69 80-73 59-58 67-79 78-50
J 30 F 4	at at	Xavier (Ohio) Wisconsin Detroit #7 St. John's (N.Y.) Brigham Young	W W L W L	54-72 71-69 80-73 59-58 67-79 78-50 64-91
J 30	at at	Xavier (Ohio) Wisconsin Detroit #7 St. John's (N.Y.)	W W U L W	54-72 71-69 80-73 59-58 67-79 78-50
J 30 F 4 F 6	at at at	Xavier (Ohio) Wisconsin Detroit #7 St. John's (N.Y.) Brigham Young Air Force Memphis State DePaul	W W L W L L	54-72 71-69 80-73 59-58 67-79 78-50 64-91 73-75
J 30 F 4 F 6 F 10 F 13 F 16	at at at at	Xavier (Ohio) Wisconsin Detroit #7 St. John's (N.Y.) Brigham Young Air Force Memphis State DePaul Washington (Mo.)	W W L U L L L L	54-72 71-69 80-73 59-58 67-79 78-50 64-91 73-75 70-82 61-67 66-72
J 30 F 4 F 6 F 10 F 13 F 16 F 20	at at at at	Xavier (Ohio) Wisconsin Detroit #7 St. John's (N.Y.) Brigham Young Air Force Memphis State DePaul Washington (Mo.) Bradley	W W L W L L L L L	54-72 71-69 80-73 59-58 67-79 78-50 64-91 73-75 70-82 61-67 66-72 56-77
J 30 F 4 F 6 F 10 F 13 F 16 F 20 F 22	at at at at	Xavier (Ohio) Wisconsin Detroit #7 St. John's (N.Y.) Brigham Young Air Force Memphis State DePaul Washington (Mo.) Bradley Creighton	W W L W L L L L L L	54-72 71-69 80-73 59-58 67-79 78-50 64-91 73-75 70-82 61-67 66-72 56-77 68-78
J 30 F 4 F 6 F 10 F 13 F 16 F 20	at at at at	Xavier (Ohio) Wisconsin Detroit #7 St. John's (N.Y.) Brigham Young Air Force Memphis State DePaul Washington (Mo.) Bradley Creighton Wis-Milwaukee	W W L W L L L L L	54-72 71-69 80-73 59-58 67-79 78-50 64-91 73-75 70-82 61-67 66-72 56-77 68-78 79-65
J 30 F 4 F 6 F 10 F 13 F 16 F 20 F 22 F 25	at at at at	Xavier (Ohio) Wisconsin Detroit #7 St. John's (N.Y.) Brigham Young Air Force Memphis State DePaul Washington (Mo.) Bradley Creighton	W W L W L L L L L W	54-72 71-69 80-73 59-58 67-79 78-50 64-91 73-75 70-82 61-67 66-72 56-77 68-78
J 30 F 4 F 6 F 10 F 13 F 16 F 20 F 22 F 25 F 27 M 2 M 6	at at at at at	Xavier (Ohio) Wisconsin Detroit #7 St. John's (N.Y.) Brigham Young Air Force Memphis State DePaul Washington (Mo.) Bradley Creighton Wis-Milwaukee Xavier (Ohio) Detroit #9 Villanova	W W U U U U U U U U U U U U U U U U U U	54-72 71-69 80-73 59-58 67-79 78-50 64-91 73-75 70-82 61-67 66-72 56-77 68-78 79-65 55-56
J 30 F 4 F 6 F 10 F 13 F 16 F 20 F 22 F 25 F 27 M 2 M 6	at at at at at	Xavier (Ohio) Wisconsin Detroit #7 St. John's (N.Y.) Brigham Young Air Force Memphis State DePaul Washington (Mo.) Bradley Creighton Wis-Milwaukee Xavier (Ohio) Detroit	W W U U U U U U U U U U U U U U U U U U	54-72 71-69 80-73 59-58 67-79 78-50 64-91 73-75 61-67 66-72 56-77 68-78 79-65 55-56 76-90
J 30 F 4 F 6 F 10 F 13 F 16 F 20 F 22 F 25 F 27 M 2 M 6 *Milv	at at at at at	Xavier (Ohio) Wisconsin Detroit #7 St. John's (N.Y.) Brigham Young Air Force Memphis State DePaul Washington (Mo.) Bradley Creighton Wis-Milwaukee Xavier (Ohio) Detroit #9 Villanova kee Classic (Milwaukee, 1990)	W W U U U U U U U U U U U U U U U U U U	54-72 71-69 80-73 59-58 67-79 78-50 64-91 73-75 61-67 66-72 56-77 68-78 79-65 55-56 76-90
J 30 F 4 F 6 F 10 F 13 F 16 F 20 F 22 F 25 F 27 M 2 M 6 *Milv	at at at at at at at	Xavier (Ohio) Wisconsin Detroit #7 St. John's (N.Y.) Brigham Young Air Force Memphis State DePaul Washington (Mo.) Bradley Creighton Wis-Milwaukee Xavier (Ohio) Detroit #9 Villanova	W W U U U U U U U U U U U U U U U U U U	54-72 71-69 80-73 59-58 67-79 78-50 64-91 73-75 61-67 66-72 56-77 68-78 79-65 55-56 76-90
J 30 F 4 F 6 F 10 F 13 F 16 F 20 F 22 F 25 F 27 M 2 M 6 * Milw 196 Coact Capta	at at at at at at at at	Xavier (Ohio) Wisconsin Detroit #7 St. John's (N.Y.) Brigham Young Air Force Memphis State DePaul Washington (Mo.) Bradley Creighton Wis-Milwaukee Xavier (Ohio) Detroit #9 Villanova kee Classic (Milwaukee, ' 66 (14-12) IMcGuire Tom Flynn	W W U U U U U U U W is.)	54-72 71-69 80-73 59-58 67-79 78-50 64-91 73-75 61-67 66-72 56-77 68-78 79-65 55-56 76-90
J 30 F 4 F 6 F 10 F 13 F 16 F 20 F 22 F 25 F 27 M 6 *Milw 196 Coact Capta Leadi	at at at at at at at at	Xavier (Ohio) Wisconsin Detroit #7 St. John's (N.Y.) Brigham Young Air Force Memphis State DePaul Washington (Mo.) Bradley Creighton Wis-Milwaukee Xavier (Ohio) Detroit #9 Villanova kee Classic (Milwaukee, ' 66 (14-12) IMCGuire Tom Flynn Georer: Bob Wolf (22.0 p	W W U U U U U U W wis.)	54-72 71-69 80-73 59-58 67-79 78-50 64-71 73-75 70-82 61-67 66-72 56-77 68-78 79-65 55-56 76-90 69-73
J 30 F 4 F 6 F 10 F 13 F 16 F 20 F 22 F 25 F 27 M 6 *Milw 196 Coact Capta Leadi	at at at at at at at at	Xavier (Ohio) Wisconsin Detroit #7 St. John's (N.Y.) Brigham Young Air Force Memphis State DePaul Washington (Mo.) Bradley Creighton Wis-Milwaukee Xavier (Ohio) Detroit #9 Villanova kee Classic (Milwaukee, ' 66 (14-12) IMcGuire Tom Flynn	W W U U U U U U W wis.)	54-72 71-69 80-73 59-58 67-79 78-50 64-71 73-75 70-82 61-67 66-72 56-77 68-78 79-65 55-56 76-90 69-73
J 30 F 4 F 6 F 10 F 13 F 16 F 20 F 22 F 25 F 27 M 2 M 6 *Milw 196 Coach Capta Leadir Leadir	at at at at at at at at	Xavier (Ohio) Wisconsin Detroit #7 St. John's (N.Y.) Brigham Young Air Force Memphis State DePaul Washington (Mo.) Bradley Creighton Wis-Milwaukee Xavier (Ohio) Detroit #9 Villanova eee Classic (Milwaukee, 1 66 (14-12) McGuire Tom Flynn scorer: Bob Wolf (22.0 p ebounder: Paul Carbins (1	W W U U U U U U U U U U U U U U U U U U	54-72 71-69 80-73 59-58 67-79 78-50 64-91 73-75 66-72 56-77 68-78 79-65 55-56 76-90 69-73
J 30 F 4 F 6 F 10 F 13 F 16 F 20 F 22 F 25 F 27 M 6 *Milw 196 Coact Capta Leadi	at at at at at at at at	Xavier (Ohio) Wisconsin Detroit #7 St. John's (N.Y.) Brigham Young Air Force Memphis State DePaul Washington (Mo.) Bradley Creighton Wis-Milwaukee Xavier (Ohio) Detroit #9 Villanova kee Classic (Milwaukee, ' 66 (14-12) IMCGuire Tom Flynn Georer: Bob Wolf (22.0 p	W W U U U U U U W wis.)	54-72 71-69 80-73 59-58 67-79 78-50 64-91 73-75 70-82 61-67 66-72 56-77 68-78 79-65 55-56 76-90 69-73
J 30 F 4 F 6 F 10 F 13 F 16 F 20 F 22 F 25 F 27 M 2 M 6 *Milv 196 Coaet Leadir Leadir Leadir D 1 D 4 D 7	at at at at at at at at	Xavier (Ohio) Wisconsin Detroit #7 St. John's (N.Y.) Brigham Young Air Force Memphis State DePaul Washington (Mo.) Bradley Creighton Wis-Milwaukee Xavier (Ohio) Detroit #9 Villanova kee Classic (Milwaukee, * 66 (14-12) McGuire Tom Flynn Scorer: Bob Wolf (22.0 p ebounder: Paul Carbins (1)	W W U U U U U U U U U U U U U U U U W V S.)	54-72 71-69 80-73 59-58 67-79 78-50 64-71 73-75 70-82 61-67 66-72 68-78 79-65 55-56 76-90 69-73
J 30 F 4 F 6 F 10 F 13 F 16 F 20 F 22 F 25 F 27 M 2 M 6 * Milw 196 Coact Capta Leadi Leadir D 1 D 4	at at at at at at at st at at at at at at at at at at at at at	Xavier (Ohio) Wisconsin Detroit #7 St. Johr's (N.Y.) Brigham Young Air Force Memphis State DePaul Washington (Mo.) Bradley Creighton Wis-Milwaukee Xavier (Ohio) Detroit #9 Villanova kee Classic (Milwaukee, 1 66 (14-12) McGuire Tom Flynn icorer: Bob Wolf (22.0 p ebounder: Paul Carbins (1 Valparaiso DePaul	W W U U U U U U U U U U U U U U U U U U	54-72 71-69 80-73 59-58 67-79 78-50 64-71 73-75 70-82 61-67 66-72 56-77 68-78 79-65 55-56 76-90 69-73

144

J 11 at Toledo 71-77 1 Indiana State w 94-74 J 15 J 29 at Detroit w 81-74 at #5 Loyola (III.) 84-85 F 5 L F 7 Washington (Mo.) w 90-72 at DePaul F 9 L 70-76 F 12 Air Force L 79-830T F 16 at Xavier (Ohio) L 78-82 F 19 Northern Michigan W 105-94 Wis,-Milwaukee W 82-64 F 21 F 26 at St. John's (N.Y.) L 68-70 F 28 at Niagara w 71-67 M 3 Detroit w 87-78 *Milwaukee Classic (Milwaukee, Wis.) #Evansville Holiday Tournament (Evansville, Ind.) 1966-67 (21-9) National Invitation Tournament Runners-Up Coach: Al McGuire Captain: Bob Wolf Leading Scorer: Bob Wolf (18.4 ppg) Leading Rebounder: Brian Brunkhorst (7.8 rpg) D 1 Aquinas \// 90-61 D 3 South Dakota w 99-66 D 9 at New York W 79-63 D 10 at Villanova 78-80 L Toledo 76-85 D 13 L D 16 South Carolina* 61-63 L Fordham* w 82-58 D 17 D 20 Minnesota w 74-61 D 28 at Dayton 76-95 L at Loyola (III.) 72-85 D 30 L J 2 **Brigham Young** w 81-70 J 4 at Wisconsin w 66-60 17 DePaul w/ 68-65 111 at Valnaraiso w 79-70 J 14 Xavier (Ohio) W 87-69 OT J 28 at Detroit L 92-94 J 30 Niagara W 80-67 St. John's (N.Y.) 71-54 F 1 w F 4 74-79 at DePaul Т Loyola (III.) F 8 W 81-80 F 11 Davidson w 66-65 F 15 at Xavier (Ohio) W 71-69 F 18 Wis.-Milwaukee w 90-80 F 23 at Denver L 87-100 F 25 at Air Force w 72-65 M 2 Detroit w/ 71-64 M 11 vs Tulsa# w 64-60 M 14 vs Providence# W 81-800T W 83-78 M 16 vs Marshall# M 18 vs Southern Illinois# 56-71 L *Milwaukee Classic (Milwaukee, Wis.) #National Invitation Tournament (New York, N.Y.) 1967-68 (23-6) NCAA Mideast Regional Coach: Al McGuire Captain: Brian Brunkhorst Leading Scorer: George Thompson (22.9 ppg) Leading Rebounder: George Thompson (8.6 rpg) D 2 St. Thomas (Minn.) W 87-45 South Dakota 89-65 D 8 W D 11 Air Force W 87-61 Florida State* 64-60 D 15 W Wisconsin* 65-77 D 16 L D 20 Villanova w 80-67 D 22 at Portland 73-65 W D 27 vs Ohio State# w 64-60

D 29

D 30

JЗ

W 100-87

w

75-74

D 17

D 18

West Virginia*

Washington*

vs #2 Houston#

DePaul

vs Northwestern#

D 22

D 28

D 29

13

J 5

18

#8 Wichita State

vs Yale#

at Evansville#

Wisconsin

Loyola (III.)

Xavier (Ohio)

W 95-76

w

L.

L

L

16

Dayton

W 83-68

J 10

at DePaul

W 72-60

74-68 J 11 Wisconsin \٨/ 71-56 86-88 113 Denver w 82-57 72-73 J 26 at Loyola (III.) L 71-79 65-87 J 27 at Detroit W 80-70 W 103-64 at DePaul 58-53 F 3 w F 7 Loyola (III.) 71-57 W Xavier (Ohio) F 10 w 72-57 F 14 Wis.-Milwaukee w 94-57 F 17 Detroit w 81-70 at South Dakota F 19 w 75-65 at St. John's (N.Y.) 57-56 F 24 W F 26 at Xavier (Ohio) ОТ Т 83-88 F 29 Creighton w 75-57 M 2 at Western Michigan T. 66-73 M 9 Bowling Green% w 72-71 M 15 at #5 Kentucky& L 89-107 M 16 Fast Tennessee State& w 69-57 *Milwaukee Classic (Milwaukee, Wis.) #Rainbow Classic (Honolulu, Hawaii) %NCAA Tournament (Kent, Ohio) &NCAA Tournament (Lexington, Ky.) 1968-69 (24-5) NCAA Mideast Regional Coach: Al McGuire Captain: George Thompson Leading Scorer: George Thompson (20.2 ppg) Leading Rebounder: Ric Cobb (9.7 rpg) D 2 St. John's (Minn.) W 68-45 D 3 at Minnesota L 73-75 D 7 Portland w 75-53 D 9 at Drake 63-68 L D 11 Valparaiso W 103-66 D 14 Denver W 81-70 D 21 Western Michigan w 76-60 D 27 Army* w 62-42 Wisconsin* w 59-56 D 28 OT J 4 #7 Detroit W 85-71 J 7 Loyola (III.) w 61-56 J 9 at DePaul w 77-72 J 11 Xavier (Ohio) w 82-69 J 14 Wis.-Milwaukee W 118-60 W 65-64 124 at Loyola (III.) J 28 at Wisconsin L 50-56 at Detroit w 75-74 F 1 Northern Michigan F 4 84-59 w Eastern Michigan F 8 W 82-58 F 13 at St. Bonaventure 62-84 L F 15 DePaul w 66-55 F 18 at Xavier (Ohio) w 67-54 F 20 at Denver w 65-61 F 26 Tulane w 85-72 M 1 at Creighton \٨/ 79-76 M 3 at Air Force w 69-57 M 8 Murray State# w 82-62 M 13 vs #7 Kentucky% w 81-74 ОТ M 15 vs #6 Purdue% 1 73-75 *Milwaukee Classic (Milwaukee, Wis.) #NCAA Tournament (Carbondale, III.) %NCAA Tournament (Madison, Wis.) 1969-70 (26-3) National Invitation Tournament Champions Coach: Al McGuire Captain: Joe Thomas Leading Scorer: Dean Meminger (18.8 ppg) Leading Rebounder: Ric Cobb (9.1 rpg) ר ס Northern Michigan w/ 98-60 D 6 Wis.-Milwaukee w 86-58 D 8 at Michigan L 78-86 D 11 72-70 Drake W

D 13

D 20

D 22

D 26

D 27

JЗ

J 6

L 65-77

w 80-67

w 71-50 North Texas State

Bowling Green

Minnesota

Delaware*

Wisconsin*

Loyola (III.)

Detroit

W 83-60

w 64-55

w

w 99-71

w 64-43

w 81-61

w 85-72

67-51

J 17 Southern Illinois w 67-57 124 Xavier (Ohio) w 82-73 127 Wisconsin w 60-51 J 31 at Lovola (III.) L 72-76 at Notre Dame 20T 95-96 F 7 L F 9 w 79-74 Air Force at Saint Louis F 12 W 66-54 F 14 DePaul w 79-60 F 21 at Detroit W 80-60 at Xavier (Ohio) F 23 W 81-73 Creighton 76-66 F 28 w M 3 at Southern Illinois w 75-68 M 5 at Tulane w 79-67 M 14 vs Massachusetts# w 62-55 M 17 vs Utah# w 83-63 M 19 vs LSU# W 101-79 M 21 vs St. John's # W 65-53 *Milwaukee Classic (Milwaukee, Wis.) #National Invitation Tournament (New York, N.Y.) 1970-71 (28-1) NCAA Mideast Regional Coach: Al McGuire Captain: Dean Meminger Leading Scorer: Dean Meminger (21.2 ppg) Leading Rebounder: Jim Chones (11.5 rpg) St. John's (Minn.) 87-58 D 2 w Saint Louis W 95-72 D 5 D 8 at Minnesota w 70-61 D 12 Nevada W 102-74 D 19 Cal State-Long Beach w 83-66 at North Texas State D 23 w 67-57 D 29 Dartmouth* w 98-55 D 30 Wisconsin* W 72-69 J 2 at Detroit W 70-61 J 5 Loyola (III.) w 78-63 J 9 Xavier (Ohio) w 91-60 J 12 #9 Notre Dame w 71-66 New Mexico State w 65-53 J 16 J 23 DePaul w 73-51 126 Northern Michigan W 106-57 J 29 at Lovola (III.) w 87-52 F 2 at Wisconsin w/ 89-75 F 6 at DePaul w 84-55 F 9 Wis-Milwaukee w 98-56 F 13 Detroit w 81-67 w F 20 at Air Force 77-62 at #11 Fordham OT w F 25 85-80 F 27 Tulane W 90-76 at Creighton W 66-61

M 1 M 3 at Bowling Green W 96-74 at Xavier (Ohio) W 76-58 M 6 M 13 vs #20 Miami (Ohio)# w 62-47 M 18 vs #10 Ohio State% 59-60 L M 20 vs #8 Kentucky% w 91-74 *Milwaukee Classic (Milwaukee, Wis.) #NCAA Tournament (South Bend, Ind.) %NCAA Tournament (Athens, Ga.) 1971-72 (25-4)

NCAA Mideast Regional Coach: Al McGuire Captain: Bob Lackey Leading Scorer: Bob Lackey (15.2 ppg) Leading Rebounder: Larry McNeill (9.2 rpg)

D 1	St. John's (Minn.)	W	89-50
D4	Bowling Green	w	84-64
D 7	at Memphis State	W	74-73
D 11	#9 Michigan	w	81-52
D 18	Fordham	w	87-68
D 21	Minnesota	W	55-40
D 27	Georgetown*	w	88-44
D 28	#17 Marshall*	W	74-72
J 3	Wisconsin	w	72-60
J 9	at #11 South Carolina	W	72-71
J 11	at Nevada	w	82-55
J 15	Detroit	w	68-66
J 19	Loyola (III.)	W	80-70



J 22	DePaul	W	70-61				
J 24	at Notre Dame	W	71-62				
J 29	at Loyola (III.)	W	69-67				
F 5	at DePaul	W	79-61				
F 9	Xavier (Ohio)	W	89-59				
F 12	Air Force	W	79-56				
F 14	Butler	W	90-76				
F 16	Jacksonville	W	88-79				
F 19	Creighton	W	70-61				
F 26	at Detroit	L	49-70				
F 28	at Xavier (Ohio)	W	63-55				
M 2	at Tulane	W	73-60				
M 5	at New Mexico State	L	69-73				
M 11	vs Ohio#	W	73-49				
M 16	vs #18 Kentucky%	L	69-85				
M 18	vs #11 Minnesota%	L	72-77				
*Milwaukee Classic (Milwaukee, Wis.)							
#NCAA Tournament (Knoxville, Tenn.)							
%NCAA Tournament (Dayton, Ohio)							

J

J 19

J 21

Xavier (Ohio)

Creighton

W 82-48

W 76-62

D 27

J 2

Texas*

at Wichita State

W 65-56

W 67-56

J 7

J 12

at Cal State-Long Beach

#2 DePaul

L 69-77

L 85-92

1972-73 (25-4)

NCAA Mideast Regional Coach: Al McGuire Captain: Allie McGuire Leading Scorer: Larry McNeill (17.6 ppg) Leading Rebounder: Maurice Lucas (10.9 rpg) D 2 St. Thomas (Minn.) w 66-42 D 5 #14 Tennessee W 56-30 D 9 #11 Memphis State w 72-69 D 16 Xavier (Ohio) W 70-52 D 23 at lowa W 69-61 89-85 D 27 Northwestern OT W D 29 Rice* w 71-40 20T D 30 Wisconsin* w 75-73 W 67-66 J 3 at Butler DePaul W 60-59 J 5 J 9 Loyola (III.) W 82-77 Notre Dame 69-71 J 13 L J 16 at #6 Minnesota 53-64 L South Carolina 71-54 J 20 w Northern Michigan w J 23 76-55 w 73-54 J 27 at Loyola (III.) J 29 at Xavier (Ohio) W 90-61 F 3 at DePaul w 70-55 F 6 at Wisconsin w 64-58 F 10 Tulane W 88-59 F 13 Northern Illinois W 93-80 F 17 Detroit W 77-55 F 20 at Bowling Green W 84-58 F 24 at Fordham W 63-57 M 3 at #4 Cal State-Long Beach L 66-76 M 5 at Creighton W 61-49 M 10 vs Miami (Ohio)# W 77-62 M 15 vs #6 Indiana% L 69-75 M 17 vs #19 Austin Peay% W 88-73 *Milwaukee Classic (Milwaukee, Wis.) #NCAA Tournament (Dayton, Ohio) %NCAA Tournament (Nashville, Tenn.)

1973-74 (26-5) NCAA Runners-Up

Coach: Al McGuire Captain: Marcus Washington Leading Scorer: Maurice Lucas (15.8 ppg) Leading Rebounder: Maurice Lucas (10.6 rpg)

D 1	St. John's (Minn	.)	W	91-45
D 3	Portland		W	83-46
D 5	at Tennessee	OT	W	67-65
D 8	lowa		W	86-70
D 15	Minnesota		W	68-50
D 18	at Northwestern		W	77-63
D 21	Xavier (Ohio)		W	68-55
D 28	#12 Arizona*		W	76-62
D 29	Wisconsin*	OT	W	49-48
J 2	at Xavier (Ohio)		W	73-53
J 5	at South Carolina		L	58-60
1 8 L	San Diego State		W	90-66
J 12	DePaul		W	63-59
J 15	Butler		W	73-54

I	J 19	Fordham	w	90-74	J 24	Fordham
	J 22	#10 Cal State-Long Beach	w	54-52	J 26	at Georgia Tech
	J 26	at Loyola (III.)	W	71-54	J 31	at Loyola (III.)
	J 29	at #3 Notre Dame	L	63-69	F 5	at Manhattan
	F 2	at DePaul	w	70-57	F 7	at Detroit
	F 5	Wisconsin	W	59-58	F 14	#18 Virginia
	F 9	Creighton	L	69-75	F 16	Tulane
	F 16	Loyola (III.)	W	69-43	F 18	DePaul
	F 21	at Manhattan	W	73-59	F 21	at #19 Louisville
	F 23	at Detroit	W	61-53	F 28	at #6 Notre Dar
	F 27	at Toledo	W	61-58	M 5	at Xavier (Ohio)
	M 2		L	77-92	M 7	
		vs Ohio#	W			vs Western Ken
		vs #6 Vanderbilt%	W	69-61		vs #10 Western
		vs #12 Michigan%	W	72-70		vs #1 Indiana%
		vs #6 Kansas&	W	64-51	1	vaukee Classic (M
		vs #1 North Carolina State&	L.,	64-76		A Tournament (D
		aukee Classic (Milwaukee, V			%NCA	A Tournament (E
		A Tournament (Terre Haute			107	6 77 (25 7)
		A Tournament (Tuscaloosa,				6-77 (25-7)
	&NCA	A Tournament (Greensbord	, N.C	.)		Champions
	107	1 75 (22 1)				Midwest Region
		4-75 (23-4)				n: Al McGuire
		Mideast Regional				in: Bo Ellis
		: Al McGuire				ng Scorer: Butch
		in: Rick Campbell	-1		Leadi	ng Rebounder: E
		ng Scorer: Bo Ellis (16.3 pp; ng Rebounder: Bo Ellis (10.			D1	St Loo
	Leaun	ig Rebounder: Do Eins (10.	Sib	5)	D6	St. Leo Western Mic
	D 3	St. John's (Minn.)	w	92-46	D8	at Florida
	D 7	St. Mary's (Calif.)	w		D 11	Penn State
	D 14	Toledo	W	64-61	D 18	#17 Louisville
	D 14 D 18	at Pittsburgh	L	58-65	D 21	#20 Minneso
	D 21	#4 Louisville	L	69-80	D 27	#11 Clemson
	D 27	Georgia*		100-70	D 28	Wisconsin*
	D 28	Virginia*	w	73-55	D 31	at Northwester
	J 3	DePaul	w		13	Georgia Tech
	J 6	at San Diego State	w	58-54	18	South Carolin
	18	at Portland	W		J 11	at Air Force
	J 11	Manhattan	W		J 16	#19 Notre Da
	J 14	#20 South Carolina	w	69-60	J 18	at Drake
	J 18	Notre Dame	W	71-68	J 22	Xavier (Ohio)
	J 21	Cincinnati	L	58-68	J 29	at DePaul
	J 29	at Xavier (Ohio)	w	73-55	F 6	at #12 Cincinna
	F 1	at DePaul	W		F 9	Loyola (III.)
	F4	at Wisconsin	w		F 12	Manhattan
	F 8	Xavier (Ohio)	w		F 14	DePaul
	F 11	Western Carolina	w	63-53	F 16	#15 Detroit
	F 15	Detroit	w		F 19	Wichita State
	F 17	at Butler	w	77-55	F 21	at Wisconsin
	F 20	at Fordham	W	101-64	F 26	at Virginia Tech
	F 22	at South Carolina	W	68-65	F 28	at Tulane
	M 1	Oklahoma City	W	86-65	M 5	at Creighton
	M 8	at #13 Creighton	W	64-60	M 6	at #3 Michigan
	M 10	at Tulane	W	73-65	M 12	vs #11 Cincinna
	M 15	vs #6 Kentucky#	L	54-76	M 17	vs Kansas State
	*Milw	aukee Classic (Milwaukee, V	Nis.)		M 19	vs #9 Wake For
	#NCA	A Tournament (Tuscaloosa,	Ala.)		M 26	vs #17 UNC Cha
		()			M 28	vs #5 North Car
		5-76 (27-2)			*Milw	vaukee Classic (M
	NCAA	Mideast Regional			#NCA	A Tournament (C
		: Al McGuire			%NCA	A Tournament (Ok
	-	ins: Earl Tatum, Lloyd Wal			&NCA	A Tournament (A
		ng Scorer: Earl Tatum (18.3			107	7 70 (24 4)
	Leadir	ng Rebounder: Bo Ellis (9.3	rpg)			7-78 (24-4)
ļ		.				Mideast Region
	D2	St. Joseph's (Ind.)	W	87-60		: Hank Raymond
ļ	D 6	Northern Michigan	W	56-45		in: Butch Lee
ļ	D 13	Drake	W	80-58		ng Scorer: Butch
ļ	D 16	Wisconsin at Minnasata OT	W	78-54	Leadir	ng Rebounder: Jero
J	D 18	at Minnesota OT	L	73-77	N 20	St Thomas (Ma
J	D 20	Northwestern	W	75-53	N 30	St. Thomas (Mir
ļ	D 29	Miami (Ohio)* Wisconsin*	W		D3	Western Mic
ļ	D 30	Wisconsin*	W	82-66	D 6	at Minnesota
ļ	J 3	South Carolina	W	82-70	D 10	Florida Rowling Groo
J	J 10	at Oklahoma City	W	71-60	D 17	Bowling Gree
ļ	J 14	at DePaul Pittsburgh	W	79-72	D 22	at #8 Louisville
ļ	J 17 I 19	Pittsburgh Xavier (Ohio)	W	73-62 82-48	D 26	Eastern Kent

nam		W	92-64	J6		Centenary	W	72-56	
gia Tech		W	55-44	19	at	Missouri	W	70-52	
a (III.)		W	85-59	J 13		Saint Louis	W	56-54	
hattan		W W	78-59	J 15		#11 UNLV	W W	97-81 80-74	
oit /irginia Tech		W	68-66 68-61	J 18 J 21		#18 DePaul Washington	W	80-74 71-63	
ie		w	75-63	J 24		Xavier (Ohio)	w	78-62	
ul		w	64-53	J 28	at	Loyola (III.)	L	64-68	
ouisville		W	72-62	F 2		Penn State	w	73-60	
otre Dame		w	81-75	F 5	at	South Carolina 2OT	w	69-66	
r (Ohio)		W	74-49	F 7		Creighton	W	82-57	
n Carolina		W	72-66	F 11		Air Force	W	76-59	
ern Kentuck		W	79-60	F 14		Wisconsin	W	75-64	
Vestern Mic	higan%		62-57	F 18		Cincinnati	W	57-45	
diana%		L	56-65	F 20		Xavier (Ohio)	W	75-53	
assic (Milwa				F 26	at	#9 Notre Dame	L	59-65	
ment (Dayto			,	M 2 M 4		Butler	W W	90-79	
iment (Bato	n Koug	e, La	.)			#6 Detroit Miami (Ohio)#	L	80-77 81-84	
25-7)						kee Classic (Milwaukee, V		01-04	
ons						ournament (Indianapolis,)	
t Regional						p,		'	
Guire				197	8-1	79 (22-7)			
lis				NCAA	We	est Regional			
: Butch Lee	(19.6	opg)		Coach	: H	ank Raymonds			
nder: Bo El	lis (8.3	rpg)				Bernard Toone			
						corer: Bernard Toone (18.7			
0		W	80-39	Leadin	g R	ebounder: Bernard Toone (6.7rp)g)	
ern Michiga	n	W	78-53	N 20		Dalmant Abbau	14/	70 50	
la State		W	64-61	N 29 D 2		Belmont Abbey	W	70-56	
ouisville	ОТ	W L	79-49 75-78	D 2 D 6	at	Northern Michigan Bowling Green	W W	80-50 72-57	
Ainnesota	01	L	59-66	D 9	aı	Missouri	w	74-57	
lemson*		w	67-49	D 16		Minnesota	w	72-55	
onsin*		W	64-57	D 20	at	Western Michigan	W	76-60	
western		w	66-53	D 23		Wisconsin	L	52-65	
gia Tech		W	63-45	D 29		North Texas State*	W	84-69	
n Carolina		W	65-54	D 30		UNC Charlotte*	W	61-57	
orce		W	74-56	1 3	at	Brown	W	57-49	
lotre Dame		W	78-69	J 5	at	Maine	W	57-46	
2		W	62-60	19		Southwestern Louisiana	W	84-78	
r (Ohio)		W	85-43	J 13		#2 Notre Dame	L	60-65	
ul		w	85-64	J 16		Cal State-Long Beach	W	99-80	
Cincinnati		L W	62-63	J 20 J 23		Xavier (Ohio) Oral Roberts	W W	67-50	
a (III.) nattan		w	81-71 86-60	J 25	at	#7 Duke	L	75-60 64-69	
ul	20T	L	72-77	J 30		Creighton	Ŵ	79-77	
roit	20.	Ľ	63-64	F 2		Saint Louis	w	71-51	
State		L	64-75	F 6		Detroit	L	63-64	
onsin		w	73-58	F 10		#5 Louisville	W	71-55	
nia Tech		W	75-70	F 13		Stetson	W	86-78	
e		W	63-44	F 17		Loyola (III.)	W	75-63	
hton		W	72-60	F 24	at	#20 DePaul	L	60-61	
ichigan			68-69	F 27		South Carolina	W		
Cincinnati#		W		M1		Air Force	w	61-43	
as State% ake Forest%		W	67-66	M 4 M 10	at	UNLV Pacific#	L W	83-86	
JNC Charlot		W	82-68 51-49			#6 DePaul%	L	73-48 56-62	
orth Carolin		w	67-59			ee Classic (Milwaukee, V		30-02	
assic (Milwa			07 35			ournament (Tucson, Ariz.			
ment (Omal						ournament (Provo, Utah)			
nent (Oklaho	,		.)						
ment (Atlar	nta, Ga.)		197	9-8	80 (18-9)			
				NCAA	Eas	st Regional			
24-4)						ank Raymonds			
Regional						Robert Byrd			
aymonds					-	corer: Sam Worthen (16.9 p			
Lee	/17 -	-		Leadin	g R	ebounder: Robert Byrd (10	.0 rp	3)	
: Butch Lee			8 2 mm	D1		Eastorn Montors	14/	75.20	
der: Jerome	whiteh	ead (a	o.o rpg)	D 1 D 4		Eastern Montana Fresno State	W W	75-36 57-54	
nas (Minn.)		w	80-45	D 4		Michigan	L	60-63	
ern Michiga	n	w	59-47	D 15		Wisconsin	L	56-57	
esota		w	61-44	D 22	at	Illinois	Ŵ	80-78	
la		W	81-67	D 28		St. Mary's (Calif.)*		100-74	
ing Green		W	86-54	D 29		Rhode Island*	L	57-64	
uisville		L	60-61	J 2		Cleveland State	W	93-69	
rn Kentucky	*	W	90-77	J4		Brown	W	80-49	
*		141	GE EC						

LFOR ONE.

J 15		Maine		w	87-77			
J 17	at	Xavier (Ohio)		W	76-62			
J 19		Florida State		W	74-64			
J 22	at	#7 Louisville		L	63-76			
J 26	at	South Carolina		W	80-65			
F 2	at	Oral Roberts	OT	L	101-102			
F 5		Creighton		W	81-71			
F 7	at	Loyola (III.)		W	90-84			
F 10		#10 Duke#		W	80-77			
F 12		Xavier (Ohio)		W	82-70			
F 16		Dayton		W	73-64			
F 20	at	Stetson		L	72-77			
F 24	at	#10 Notre Dame	2	W	77-74			
F 27	at	Detroit		W	80-76			
F 29		Air Force		W	70-50			
M 7	VS	Villanova%		L	59-77			
*Milwaukee Classic (Milwaukee, Wis.)								
#Dane	#Dane County Coliseum (Madison, Wis.)							
%NCAA Tournament (Providence, R.I.)								

1980-81 (20-11)

National Invitation Tournament Coach: Hank Raymonds Captain: Michael Wilson Leading Scorer: Oliver Lee (17.7 ppg) Leading Rebounder: Oliver Lee (6.5 rpg)

D 1		Charleston		w	106-58
D 6		Stanford		w	69-58
D 13		Illinois		L	68-69
D 17	at	Minnesota		W	92-84
D 19		Cal State-Bakersfield	*	W	95-60
D 20		Clemson*		W	68-67
D 23		Western Michigan	OT	w	79-74
D 27	vs	Pan American#		L	70-71
D 29	vs	Loyola Marymount#		W	91-80
D 30	vs	Louisiana Tech#		W	80-66
J 7		Southern Miss		L	72-84
J 10		#5 Notre Dame		W	54-52
J 13		Memphis State		W	86-67
J 15	at	Creighton		W	76-66
J 17		South Carolina		L	89-91
J 24	at	Dayton		L	73-85
J 26	at	Xavier (Ohio)		W	78-59
J 29	at	Cleveland State		W	58-54
J 31	at	#6 Wake Forest		L	60-83
F 5	at	St. Bonaventure		w	75-65
F 7		Detroit		w	65-42
F 10		Xavier (Ohio)		w	78-62
F 14		Louisville		L	60-79
F 17	at	UNC Charlotte		L	58-61
F 21	at	#3 DePaul		L	71-78
F 24		Loyola (III.)		w	63-62
F 26		Valparaiso		w	73-58
M 1		Florida State%		L	78-81
M 4		Stetson		w	91-58
M 10	at	Wisconsin		w	64-53
M 13	at	Syracuse&		L	81-88
		ee Classic (Milwauke	eΜ	-	01 00
		v Classic (Honolulu, H			
		me (Tampa, Fla.)		,	
		I Invitation Tourname	ont (Svra	cuse
N.Y.)				-,	ieuse,
,					
198	1-8	82 (23-9)			
		dwest Regional			
		ank Raymonds			
		Michael Wilson			
		corer: Michael Wilson (16.1	ppg)
		ebounder: Dean Marqu			
				1000	-0/
N 27	vs	McNeese State*		w	88-57
N 28		lona*		w	67-54
N 29		Southwestern Louisia	ana*		64-81
D 2		Ohio		w	49-45

D 5

D 9

D 12

D 19

#6 Iowa

D 22 at Stanford

at Old Dominion

Wake Forest

#8 Minnesota

D 28		East Tennessee State#	W	96-84	
D 29		Arizona State#	W	74-68	
J 2	at	Loyola (III.)	W	81-69	
J 6	at	Kansas State	L	65-70	
J 9		Southwestern Louisiana	W	80-67	
J 12		Maine	W	73-46	
J 16		Creighton	W	82-61	
J 20	at	Xavier (Ohio)	W	63-50	
J 23	at	lona	W	75-67	
J 27	at	Memphis State	L	70-77	
J 30	at	Notre Dame	W	70-62	
F 2		UNC Charlotte	W	67-66	
F 6		#4 DePaul	L	66-67	
F 9		St. Bonaventure	W	40-35	
F 13		Virginia Tech	W	52-51	
F 16		Duquesne	W	69-55	
F 20		Dayton	W	72-58	
F 24	at	Detroit	W	78-61	
F 28	at	Louisville	L	68-80	
M 6	at	Stetson	W	72-61	
M 9		Wisconsin	W	94-64	
M 11	VS	Evansville%	W	67-62	
M 13	vs	#5 Missouri%	L	69-73	
*Grea	t Al	aska Shootout (Anchorag	ge, A	laska)	
#Milw	aul	ee Classic (Milwaukee, V	Vis.)		
%NCA	ΑT	ournament (Tulsa, Okla.)			
	_				
		83 (19-10)			
NCAA	Mi	deast Regional			
Coach	. ц.	ank Paymonds			

Coach: Hank Raymonds Captains: Glenn Rivers, Terrell Schlundt Leading Scorer: Glenn Rivers (13.2 ppg) Leading Rebounder: Marc Marotta (6.0 rpg) D 1 Florida A&M W 91-58 Texas A&M W 73-58 D 4 D 8 at #7 lowa L 66-87 Northern Illinois W 66-56 D 11 Marshall W 79-72 D 18 D 20 at Minnesota L 66-100 D 22 Kansas State w 61-51 Wis.-Green Bay* D 27 W 57-47 D 28 Cincinnati* W 69-52 at Creighton W 64-52 J 2 at Arizona State W 71-65 J 4 Xavier (Ohio) J 8 W 72-64 J 11 lona W 85-78 J 15 Notre Dame L 57-59 Tennessee Tech W 78-59 J 18 J 23 at #12 Missouri OT W 60-59 J 25 at Duquesne W 72-53 J 29 at Virginia Tech L 68-72 F 6 at Wake Forest L 65-78 F 8 Old Dominion W 53-50 F 12 #11 Louisville L 73-81 F 15 Loyola (III.) W 97-85 F 17 at Wisconsin W 68-62 F 23 at Dayton L 63-65

F 27 at South Carolina L 64-66 Stetson OT W 69-66 M 1 M 6 at DePaul I 62-74 M 12 Southwestern Louisiana W 85-64 M 18 vs Tennessee# L 56-57 *Milwaukee Classic (Milwaukee, Wis.) #NCAA Tournament (Evansville, Ind.) 1983-84 (17-13) National Invitation Tournament

Coach: Rick Majerus Captains: Marc Marotta, Terry Reason, Don Smolinski Leading Scorer: Dwayne Johnson (14.0 ppg) Leading Rebounder: Marc Marotta (7.1 rpg) Air Force* N 25 W 80-60 N 26 at Clemson* OT L 61-66 D 1 Northeast Louisiana W 71-57 Minnesota D 3 W 77-60

Northwestern

OT

L 60-64

W 64-47

D 7 at Providence

D 10

65-68

L 65-68

W 66-65

L 54-76

OT L

OT w 75-70

OT

D 17		Syracuse		W	79-68
D 21		#17 Wake Forest	OT	L	65-71
D 27		McNeese State#		w	69-55
D 28		Miami (Ohio)#		W	59-47
D 30	at	Northern Illinois		L	78-79
J 7		Missouri		L	57-58
J 9	at	Southwestern Lou	iisiana	L	58-68
J 12		Colorado		Ē	62-66
J 14		South Carolina		W	74-69
J 17		Creighton		W	63-54
J 21		Dayton	OT	W	66-64
J 28	at	#14 Louisville		w	65-60
F 1		Marshall		L	67-68
F 4	at	Richmond		W	59-55
F 11		Holy Cross		W	90-69
F 16		Wisconsin		W	74-59
F 18		Stetson		w	69-55
F 22	^ +		от	L	68-82
		Xavier (Ohio)	01		
F 25	at	Notre Dame		L	56-65
F 28		WisGreen Bay		W	60-49
M 2	at	Loyola (III.)		L	75-79
M 10		#4 DePaul		L	49-64
		Iowa State%		W	73-53
M 19	at	Michigan&		L	70-83
*IPTAY	' To	urnament (Clemso	on, S.C.)	
#Milw	auk	ee Classic (Milwau	ikee M	/is)	
		I Invitation Tourna			
	ona	Invitation Tournar	ment (A	nn A	Arbor,
Mich.)					
1984	4-9	85 (20-11)			
		Invitation Tourna	ment		
		ck Majerus			
Captai	ins:	Robert Hall, Man	dy Joh	ncor	
			uy 3011	11301	
Leadin					.
	g Sc	orer: Kerry Trotter (12.4 pp	g)	
	g Sc		12.4 pp	g)	
Leadin	g Sc	corer: Kerry Trotter (ebounder: Kerry Tro	12.4 pp	ig) 2 rpg)
Leadin; D 1	g Sc	corer: Kerry Trotter (ebounder: Kerry Tro U.S. International	12.4 pp	ig) 2 rpg W) 74-27
Leadin	g Sc	corer: Kerry Trotter (ebounder: Kerry Tro	12.4 pp	eg) 2 rpg W W)
Leadin; D 1	g So g Ro	corer: Kerry Trotter (ebounder: Kerry Tro U.S. International	12.4 pp	ig) 2 rpg W) 74-27
Leading D 1 D 4 D 6	g So g Ro	corer: Kerry Trotter (ebounder: Kerry Tro U.S. International Loyola (III.) Northwestern	12.4 pp	eg) 2 rpg W W W) 74-27 74-67 53-44
Leading D 1 D 4 D 6 D 8	g So g Ro	corer: Kerry Trotter (ebounder: Kerry Tro U.S. International Loyola (III.) Northwestern Northern Illinois	12.4 pp	eg) 2 rpg W W W W	74-27 74-67 53-44 61-52
Leading D 1 D 4 D 6 D 8 D 15	g So g Ro at	orer: Kerry Trotter (ebounder: Kerry Tro U.S. International Loyola (III.) Northwestern Northern Illinois Kansas State	12.4 pp otter (6.2	eg) 2 rpg W W W W L	74-27 74-67 53-44 61-52 54-55
Leading D 1 D 4 D 6 D 8 D 15 D 20	g So g Ro at at	corer: Kerry Trotter (ebounder: Kerry Tro U.S. International Loyola (III.) Northwestern Northern Illinois Kansas State Holy Cross	12.4 pp	eg) 2 rpg W W W U L W	74-27 74-67 53-44 61-52 54-55 74-67
Leading D 1 D 4 D 6 D 8 D 15	g So g Ro at at	orer: Kerry Trotter (ebounder: Kerry Tro U.S. International Loyola (III.) Northwestern Northern Illinois Kansas State	12.4 pp otter (6.2	eg) 2 rpg W W W W L	74-27 74-67 53-44 61-52 54-55
Leading D 1 D 4 D 6 D 8 D 15 D 20	g So g Ro at at	orer: Kerry Trotter (ebounder: Kerry Tro U.S. International Loyola (III.) Northwestern Northern Illinois Kansas State Holy Cross Minnesota	12.4 pp otter (6.2	eg) 2 rpg W W W U L W	74-27 74-67 53-44 61-52 54-55 74-67 62-70
Leading D 1 D 4 D 6 D 8 D 15 D 20 D 26 D 28	g So g Ro at at	orer: Kerry Trotter (ebounder: Kerry Tro U.S. International Loyola (III.) Northwestern Northern Illinois Kansas State Holy Cross Minnesota Lehigh*	12.4 pp otter (6.2	98) 2 rpg W W W U U U W	74-27 74-67 53-44 61-52 54-55 74-67 62-70 85-56
Leading D 1 D 4 D 6 D 8 D 15 D 20 D 26 D 28 D 29	g So g Ro at at	orer: Kerry Trotter (ebounder: Kerry Tro U.S. International Loyola (III.) Northwestern Northern Illinois Kansas State Holy Cross Minnesota Lehigh* Gonzaga*	12.4 pp otter (6.2	98) 2 rpg W W W U U U U U U U	74-27 74-67 53-44 61-52 54-55 74-67 62-70 85-56 54-60
Leading D 1 D 4 D 6 D 8 D 15 D 20 D 26 D 28 D 29 J 2	g So g Ro at at	orer: Kerry Trotter (bounder: Kerry Tro U.S. International Loyola (III.) Northwestern Northern Illinois Kansas State Holy Cross Minnesota Lehigh* Gonzaga* WisGreen Bay	12.4 pp otter (6.2	ng) 2 rppg W W W L W L W L W L W	74-27 74-67 53-44 61-52 54-55 74-67 62-70 85-56 54-60 66-48
Leading D 1 D 4 D 6 D 8 D 15 D 20 D 26 D 28 D 29 J 2 J 5	g So g Ro at at	orer: Kerry Trotter (ebounder: Kerry Tro U.S. International Loyola (III.) Northwestern Northern Illinois Kansas State Holy Cross Minnesota Lehigh* Gonzaga* Wis-Green Bay Colorado	12.4 pp otter (6.2	ус) 2 груд W W W U W L W L W W W W W W	74-27 74-67 53-44 61-52 54-55 74-67 62-70 85-56 54-60
Leading D 1 D 4 D 6 D 8 D 15 D 20 D 26 D 28 D 29 J 2	g So g Ro at at	orer: Kerry Trotter (bounder: Kerry Tro U.S. International Loyola (III.) Northwestern Northern Illinois Kansas State Holy Cross Minnesota Lehigh* Gonzaga* WisGreen Bay	12.4 pp otter (6.2	ng) 2 rppg W W W L W L W L W L W	74-27 74-67 53-44 61-52 54-55 74-67 62-70 85-56 54-60 66-48
Leading D 1 D 4 D 6 D 8 D 15 D 20 D 26 D 28 D 29 J 2 J 5 J 9	g So g Ro at at	orer: Kerry Trotter (ebounder: Kerry Tro U.S. International Loyola (III.) Northwestern Northern Illinois Kansas State Holy Cross Minnesota Lehigh* Gonzaga* WisGreen Bay Colorado Texas A&M#	12.4 pp otter (6.2	g) 2 rpg W W W W U W U W U W U U W L	74-27 74-67 53-44 61-52 54-55 74-67 62-70 85-56 54-60 66-48 67-52 69-77
Leading D 1 D 4 D 6 D 8 D 15 D 20 D 26 D 28 D 29 J 2 J 2 J 5 J 9 J 12	g So g Ro at at	orer: Kerry Trotter (ebounder: Kerry Tro U.S. International Loyola (III.) Northwestern Northern Illinois Kansas State Holy Cross Minnesota Lehigh* Gonzaga* WisGreen Bay Colorado Texas A&M# Notre Dame	12.4 pp atter (6.2	g) 2 rpg W W W U W L W L W L U U U L L	74-27 74-67 53-44 61-52 54-55 54-67 62-70 85-56 54-60 66-48 67-52 69-77 62-63
Leading D 1 D 4 D 6 D 8 D 15 D 20 D 26 D 28 D 29 J 2 J 2 J 5 J 9 J 12 J 16	g So g Ro at at	orer: Kerry Trotter (ebounder: Kerry Tro U.S. International Loyola (III.) Northwestern Northern Illinois Kansas State Holy Cross Minnesota Lehigh* Gonzaga* WisGreen Bay Colorado Texas A&M# Notre Dame Utica	12.4 pp otter (6.2	g) 2 rpg W W W W U W U W U U W U L W U L W	74-27 74-67 53-44 61-52 54-55 74-67 62-70 85-56 54-60 66-48 67-52 69-77 62-63 55-53
Leading D 1 D 4 D 6 D 8 D 15 D 20 D 26 D 28 D 29 J 2 J 5 J 9 J 12 J 16 J 19	g So g R at at at at	orer: Kerry Trotter (bounder: Kerry Tro U.S. International Loyola (III.) Northwestern Northern Illinois Kansas State Holy Cross Minnesota Lehigh* Gonzaga* WisGreen Bay Colorado Texas A&M# Notre Dame Utica Providence	OT	g) 2 rpg W W W W U W U W U W U U W U U W W U U W W U U W W U W W W U W	74-27 74-67 53-44 61-52 54-55 74-67 62-70 85-56 64-88 67-52 69-77 62-63 55-53 64-58
Leading D 1 D 4 D 6 D 8 D 15 D 20 D 26 D 28 D 29 J 2 J 5 J 9 J 12 J 16 J 19	g So g R at at at at	orer: Kerry Trotter (ebounder: Kerry Tro U.S. International Loyola (III.) Northwestern Northern Illinois Kansas State Holy Cross Minnesota Lehigh* Gonzaga* WisGreen Bay Colorado Texas A&M# Notre Dame Utica	OT	g) 2 rpg W W W W U W U W U U W U L W U L W	74-27 74-67 53-44 61-52 54-55 74-67 62-70 85-56 54-60 66-48 67-52 69-77 62-63 55-53
Leading D 1 D 4 D 6 D 8 D 15 D 20 D 26 D 28 D 29 J 2 J 5 J 9 J 12 J 16 J 19	g Sc g R at at at at at	orer: Kerry Trotter (bounder: Kerry Trot U.S. International Loyola (III.) Northwestern Northern Illinois Kansas State Holy Cross Minnesota Lehigh* Gonzaga* Wis-Green Bay Colorado Texas A&M# Notre Dame Utica Providence Western Michigar	OT	g) 2 rpg W W W W U W U W U W U U W U U W W U U W W U U W W U W W W U W	74-27 74-67 53-44 61-52 54-55 74-67 62-70 85-56 54-60 66-48 67-52 69-77 62-63 55-53 55-53 80-59
Leading D 1 D 4 D 6 D 8 D 15 D 20 D 26 D 28 D 29 J 2 J 5 J 9 J 12 J 16 J 19 J 21 J 27	g Sc g R at at at at at	orer: Kerry Trotter (ebounder: Kerry Trot U.S. International Loyola (III.) Northwestern Northern Illinois Kansas State Holy Cross Minnesota Lehigh* Gonzaga* WisGreen Bay Colorado Texas A&M# Notre Dame Utica Providence Western Michigar Creighton	OT	ng) 2 rpg W W W W W W W W L W W L W W L W W L L W W L L W W L	74-27 74-67 53-44 61-52 54-55 74-67 62-70 85-56 54-60 66-48 67-52 69-77 62-63 55-53 64-58 80-59 59-71
Leading D 1 D 4 D 6 D 8 D 15 D 20 D 26 D 28 D 29 J 2 J 5 J 9 J 12 J 10 J 12 J 19 J 21 J 27 F 3	g Sc g R at at at at at at	orer: Kerry Trotter (ebounder: Kerry Tro U.S. International Loyola (III.) Northwestern Northern Illinois Kansas State Holy Cross Minnesota Lehigh* Gonzaga* WisGreen Bay Colorado Texas A&M# Notre Dame Utica Providence Western Michigar Creighton #9 Syracuse	OT	קפ) ארש איש איש איש איש איש איש איש איש איש אי	74-27 74-67 53-44 61-52 54-55 54-67 62-70 85-56 54-60 66-48 67-52 69-77 62-63 55-53 64-58 80-59 59-71 53-71
Leading D 1 D 4 D 6 D 8 D 15 D 20 D 26 D 28 D 29 J 2 J 5 J 9 J 12 J 16 J 19 J 21 J 21 J 27 F 3 F 5	g Sc g R at at at at at at	orer: Kerry Trotter (bounder: Kerry Tro U.S. International Loyola (III.) Northwestern Northern Illinois Kansas State Holy Cross Minnesota Lehigh* Gonzaga* WisGreen Bay Colorado Texas A&M# Notre Dame Utica Providence Western Michigar Creighton #9 Syracuse Richmond	12.4 pp ttter (6.3 OT	g) 2 rpg WWWUWUWWWWWWUWWUUWWWUUWWWUUWWWUUWWWUU	74-27 74-67 53-44 61-52 54-55 74-67 62-70 85-56 66-48 67-52 69-77 62-63 55-53 64-58 80-59 59-71 59-71 75-67
Leading D 1 D 4 D 6 D 8 D 15 D 20 D 26 D 28 D 29 J 2 J 5 J 9 J 12 J 10 J 12 J 19 J 21 J 27 F 3	g Sc g R at at at at at at	orer: Kerry Trotter (ebounder: Kerry Tro U.S. International Loyola (III.) Northwestern Northern Illinois Kansas State Holy Cross Minnesota Lehigh* Gonzaga* WisGreen Bay Colorado Texas A&M# Notre Dame Utica Providence Western Michigar Creighton #9 Syracuse	12.4 pp ttter (6.3 OT	g) 2 rpg WWWUWUWWWWWWUWWUUWWWUUWWWUUWWWUUWWWUU	74-27 74-67 53-44 61-52 54-55 54-67 62-70 85-56 54-60 66-48 67-52 69-77 62-63 55-53 64-58 80-59 59-71 53-71
Leading D 1 D 4 D 6 D 8 D 15 D 20 D 26 D 28 D 29 J 2 J 5 J 9 J 12 J 16 J 19 J 21 J 21 J 27 F 3 F 5	g Sc g R at at at at at at	orer: Kerry Trotter (bounder: Kerry Tro U.S. International Loyola (III.) Northwestern Northern Illinois Kansas State Holy Cross Minnesota Lehigh* Gonzaga* WisGreen Bay Colorado Texas A&M# Notre Dame Utica Providence Western Michigar Creighton #9 Syracuse Richmond	12.4 pp ttter (6.3 OT	g) 2 rpg WWWUWUWWWWWWUWWUUWWWUUWWWUUWWWUUWWWUU	74-27 74-67 53-44 61-52 54-55 74-67 62-70 85-56 66-48 67-52 69-77 62-63 55-53 64-58 80-59 59-71 59-71 75-67
Leading D 1 D 4 D 6 D 8 D 15 D 20 D 26 D 28 D 29 J 2 J 5 J 2 J 5 J 5 J 5 J 5 J 5 J 5 J 5 J 7 F 3 F 5 F 5 F 10 F 20 F 20 F 20 F 27 F 3 F 5 F 5 F 10 F 20 F 5 F 5 F 5 F 5 F 5 F 5 F 5 F 5 F 5 F 5	g Sc g R at at at at at at at	orer: Kerry Trotter (bounder: Kerry Trot U.S. International Loyola (III.) Northwestern Northern Illinois Kansas State Holy Cross Minnesota Lehigh* Gonzaga* Wis-Green Bay Colorado Texas A&M# Notre Dame Utica Providence Western Michigar Creighton #9 Syracuse Richmond Southwestern Lou Xavier (Ohio)	12.4 pp ttter (6.3 OT	g) 2 rpg WWWUUWUWWWWWWUUWWUUWWWUUWWWW	74-27 74-67 53-44 61-52 54-55 74-67 62-70 85-56 54-60 66-48 67-52 69-77 62-63 55-53 64-58 80-59 59-71 53-71 75-67 75-67 72-64 69-60
Leading D 1 D 4 D 6 D 8 D 15 D 20 D 26 D 28 D 29 J 2 J 5 J 9 J 12 J 10 J 19 J 21 J 19 J 21 J 19 J 22 J 7 F 3 F 5 F 10 F 20 F 20 C 7 F 20 F 20 C 7 F 20 F 20 F 20 C 7 F 20 F 20 C 7 F 20 F 20 F 20 F 20 F 20 C 7 F 20 F 20 F 20 C 7 F 20 F 20 F 20 F 20 F 20 F 20 F 20 F 20	g Sc g R at at at at at at at	orer: Kerry Trotter (bounder: Kerry Trotter (bounder: Kerry Tro U.S. International Loyola (III.) Northwestern Northern Illinois Kansas State Holy Cross Minnesota Lehigh* Gonzaga* Wis-Green Bay Colorado Texas A&M# Notre Dame Utica Providence Western Michigar Creighton #9 Syracuse Richmond Southwestern Lou Xavier (Ohio) Dayton	12.4 pp ttter (6.3 OT	g) 2 rpg WWWLWLWLWWLLWWWLLWWWL WWLLWWWLLWWWL	74-27 74-67 53-44 61-52 54-55 54-50 85-56 54-60 66-48 67-52 69-77 62-63 55-53 64-58 80-59 59-71 53-71 75-67 72-64 69-60 59-72
Leading D 1 D 4 D 6 D 8 D 15 D 20 D 26 D 28 D 29 J 2 J 5 J 9 J 12 J 10 J 19 J 21 J 19 J 21 J 19 J 22 J 7 F 3 F 5 F 10 F 20 F 23 F 17	g Sc g R at	orer: Kerry Trotter (bounder: Kerry Tro U.S. International Loyola (III.) Northwestern Northern Illinois Kansas State Holy Cross Minnesota Lehigh* Gonzaga* WisGreen Bay Colorado Texas A&M# Notre Dame Utica Providence Western Michigar Creighton #9 Syracuse Richmond Southwestern Lou Xavier (Ohio) Dayton Valparaiso	12.4 pp ttter (6.3 OT	g) 2 rpg WWWLWLWLWWLLWWWLLWWWLW	74-27 74-67 53-44 61-52 54-55 74-67 62-70 85-56 64-68 67-52 69-77 55-53 64-58 80-59 59-71 55-71 75-67 72-64 69-60 69-60 69-72 88-46
Leadin, D 1 D 4 D 6 D 8 D 15 D 20 D 26 D 28 D 29 J 2 J 12 J 12 J 12 J 12 J 12 J 12 J 12	g Sc g R at at at at at at at at at	orer: Kerry Trotter (bounder: Kerry Tro U.S. International Loyola (III.) Northwestern Northern Illinois Kansas State Holy Cross Minnesota Lehigh* Gonzaga* WisGreen Bay Colorado Texas A&M# Notre Dame Utica Providence Western Michigar Creighton #9 Syracuse Richmond Southwestern Lou Xavier (Ohio) Dayton Valparaiso DePaul	12.4 pp ttter (6.3 OT	yg) ppg WWWLWLWLWWLLWWWLLWL WWLLWLWWLLWL	74-27 74-67 53-44 61-52 54-55 54-55 54-60 66-48 67-52 69-77 62-63 55-53 64-58 80-59 59-71 53-71 75-67 72-64 69-60 59-72 88-46 52-69
Leading D 1 D 4 D 6 D 8 D 15 D 20 D 26 D 28 D 29 J 2 J 5 J 9 J 12 J 10 J 19 J 21 J 19 J 21 J 19 J 22 J 7 F 3 F 5 F 10 F 20 F 23 F 17	g Sc g R at at at at at at at at at	orer: Kerry Trotter (bounder: Kerry Tro U.S. International Loyola (III.) Northwestern Northern Illinois Kansas State Holy Cross Minnesota Lehigh* Gonzaga* WisGreen Bay Colorado Texas A&M# Notre Dame Utica Providence Western Michigar Creighton #9 Syracuse Richmond Southwestern Lou Xavier (Ohio) Dayton Valparaiso	12.4 pp ttter (6.3 OT	g) 2 rpg WWWLWLWLWWLLWWWLLWWWLW	74-27 74-67 53-44 61-52 54-55 74-67 62-70 85-56 64-68 67-52 69-77 55-53 64-58 80-59 59-71 55-71 75-67 72-64 69-60 69-60 69-72 88-46
Leadin, D 1 D 4 D 6 D 8 D 15 D 20 D 26 D 28 D 29 J 2 J 12 J 12 J 12 J 12 J 12 J 12 J 12	g Sc g R at at at at at at at at at	orer: Kerry Trotter (bounder: Kerry Tro U.S. International Loyola (III.) Northwestern Northern Illinois Kansas State Holy Cross Minnesota Lehigh* Gonzaga* WisGreen Bay Colorado Texas A&M# Notre Dame Utica Providence Western Michigar Creighton #9 Syracuse Richmond Southwestern Lou Xavier (Ohio) Dayton Valparaiso DePaul	12.4 pp ttter (6.3 OT	yg) ppg WWWLWLWLWWLLWWWLLWL WWLLWLWWLLWL	74-27 74-67 53-44 61-52 54-55 54-55 54-60 66-48 67-52 69-77 62-63 55-53 64-58 80-59 59-71 53-71 75-67 72-64 69-60 59-72 88-46 52-69
Leadin, D 1 D 4 D 6 D 8 D 15 D 20 D 26 D 28 D 29 J 2 J 5 J 5 J 5 J 5 J 5 J 5 J 5 J 7 J 7 F 3 F 5 F 10 F 20 F 20 F 27 F 3 F 5 F 10 F 20 F 20 F 3 F 10 F 10 F 20 F 20 F 20 F 20 F 20 F 20 F 20 F 2	g Sc g R at at at at at at at at at	orer: Kerry Trotter (bounder: Kerry Trotter (bounder: Kerry Tro U.S. International Loyola (III.) Northwestern Northern Illinois Kansas State Holy Cross Minnesota Lehigh* Gonzaga* Wis-Green Bay Colorado Texas A&M# Notre Dame Utica Providence Western Michigar Creighton #9 Syracuse Richmond Southwestern Lou. Xavier (Ohio) Dayton Valparaiso DePaul Notre Dame DePaul	12.4 pp ttter (6.3 OT	yg) 2 τρηg WWWUUWLWUWWUUWWUUWUUWUUWUUWUUWUUWU	74-27 74-67 53-44 61-52 54-55 74-67 62-70 85-56 54-60 66-48 66-48 66-48 67-52 69-77 62-63 55-53 64-58 80-59 59-71 53-71 75-67 72-64 69-60 59-72 88-46 52-69 60-66 68-64
Leadin, D 1 D 4 D 4 D 5 D 20 D 20 D 20 D 20 D 20 D 20 D 20 D 20	g Sc g R at at at at at at at at at at at at	orer: Kerry Trotter (bounder: Kerry Tro U.S. International Loyola (III.) Northwestern Northern Illinois Kansas State Holy Cross Minnesota Lehigh* Gonzaga* WisGreen Bay Colorado Texas A&M# Notre Dame Utica Providence Western Michigar Creighton #9 Syracuse Richmond Southwestern Lou Xavier (Ohio) Dayton Valparaiso DePaul Notre Dame DePaul Bradley%	12.4 pp ttter (6.3 OT	yg) γρηματικά τη	74-27 74-67 53-44 61-52 54-55 74-67 62-70 85-56 66-48 67-52 69-77 62-63 64-58 80-59 59-71 55-53 64-58 80-59 59-71 75-67 72-64 69-60 69-72 88-46 52-69 60-66 60-60 60-66 77 77 77 77 77 77 77 77 77 77 77 77 7
Leadin, D 1 D 4 D 6 D 8 D 15 D 20 D 26 D 28 D 29 J 2 J 5 J 2 J 5 J 5 J 5 J 5 J 5 J 5 J 5 J 7 J 7 F 3 F 5 F 10 F 20 F 23 F 17 M 2 M 6 M 9 M 14 M 19	g Sc g R at	orer: Kerry Trotter (bounder: Kerry Tro U.S. International Loyola (III.) Northwestern Northern Illinois Kansas State Holy Cross Minnesota Lehigh* Gonzaga* WisGreen Bay Colorado Texas A&M# Notre Dame Utica Providence Western Michigar Creighton #9 Syracuse Richmond Southwestern Lou Xavier (Ohio) Dayton Valparaiso DePaul Notre Dame DePaul Bradley% Cincinnati&	12.4 pp ttter (6.7 OT OT	yg) γρηματικά τη	74-27 74-67 53-44 61-52 54-55 54-55 54-60 66-48 67-52 69-77 62-63 55-53 64-58 80-59 59-71 75-67 72-64 69-60 59-72 88-46 59-72 88-46 59-72 88-46 59-72 88-46 59-72 88-46 59-72 59-72
Leadin, D 1 D 4 D 4 D 5 D 20 D 20 D 20 D 20 D 20 D 20 D 20 D 20	g Sc g R at	orer: Kerry Trotter (bounder: Kerry Tro U.S. International Loyola (III.) Northwestern Northern Illinois Kansas State Holy Cross Minnesota Lehigh* Gonzaga* WisGreen Bay Colorado Texas A&M# Notre Dame Utica Providence Western Michigar Creighton #9 Syracuse Richmond Southwestern Lou Xavier (Ohio) Dayton Valparaiso DePaul Notre Dame DePaul Bradley% Cincinnati&	12.4 pp ttter (6.3 OT	yg) γρηματικά τη	74-27 74-67 53-44 61-52 54-55 74-67 62-70 85-56 66-48 67-52 69-77 62-63 64-58 80-59 59-71 55-53 64-58 80-59 59-71 75-67 72-64 69-60 69-72 88-46 52-69 60-66 60-60 60-66 77 77 77 77 77 77 77 77 77 77 77 77 7
Leadin, D 1 D 4 D 4 D 5 D 20 D 26 D 26 D 26 D 28 D 29 J 2 J 5 J 2 J 5 J 2 J 5 J 12 J 5 J 12 J 5 J 12 J 5 F 17 F 5 F 17 M 2 M 2 M 14 M 19 M 24	g Sc g R at	orer: Kerry Trotter (bounder: Kerry Tro U.S. International Loyola (III.) Northwestern Northern Illinois Kansas State Holy Cross Minnesota Lehigh* Gonzaga* WisGreen Bay Colorado Texas A&M# Notre Dame Utica Providence Western Michigar Creighton #9 Syracuse Richmond Southwestern Lou Xavier (Ohio) Dayton Valparaiso DePaul Notre Dame DePaul Bradley% Cincinnati&	12.4 pp ttter (6.7 OT oT sisiana	gg) gg WWWWLWLWLWWWLLWWWLWLWLWWWL	74-27 74-67 53-44 61-52 54-55 54-55 54-60 66-48 67-52 69-77 62-63 55-53 64-58 80-59 59-71 75-67 72-64 69-60 59-72 88-46 59-72 88-46 59-72 88-46 59-72 88-46 59-72 88-46 59-72 59-72
Leadin, D 1 D 4 D 4 D 5 D 20 D 26 D 28 D 29 J 2 J 5 J 5 J 7 J 7 J 7 J 7 J 7 J 7 J 7 J 7 J 7 J 7	g Sc g R at	orer: Kerry Trotter (bounder: Kerry Trotter (bounder: Kerry Tro U.S. International Loyola (III.) Northwestern Northern Illinois Kansas State Holy Cross Minnesota Lehigh* Gonzaga* Wis-Green Bay Colorado Texas A&M# Notre Dame Utica Providence Western Michigar Creighton #9 Syracuse Richmond Southwestern Lou Xavier (Ohio) Dayton Valparaiso DePaul Bradley% Cincinnati& Indiana!	12.4 pp ttter (6./ OT oT iisiana	gg) gg WWWWLWLWLWWWLLWWWLWLWLWWWL	74-27 74-67 53-44 61-52 54-55 54-55 54-60 66-48 67-52 69-77 62-63 55-53 64-58 80-59 59-71 75-67 72-64 69-60 59-72 88-46 59-72 88-46 59-72 88-46 59-72 88-46 59-72 88-46 59-72 59-72

%National Invitation Tournament (Milwaukee, Wis.)

&National Invitation Tournament (Cincinnati, Ohio)

!National Invitation Tournament (Bloomington, Ind.)

1985-86 (19-11) **National Invitation Tournament**

Coach: Rick Majerus Captains: Walter Downing, Kerry Trotter Leading Scorer: David Boone (15.3 ppg) Leading Rebounder: David Boone (10.6 rpg)

N 26	Prairie View A&M	W	84-50
N 30	at Wisconsin	L	74-75
D 4	Western Michigan	W	82-78
D 7	Bradley	L	64-66
D 14	Creighton	W	76-62
D 17	Minnesota	W	74-63
D 21	at Northern Illinois	L	68-74
D 27	Valparaiso*	W	70-57
D 28	Cal State-Long Beach*	W	60-48
J 2	at Kansas State	L	55-56
J 5	at Loyola (III.)	W	72-70
18	Holy Cross	W	86-46
J 11	Colorado	W	91-71
J 13	at Southwestern Louisiana	W	87-71
J 18	Dayton	W	70-60
J 19	#1 North Carolina	L	64-66
J 24	at Hartford	W	66-55
J 27	at Virginia Commonwealth	L	56-61
F 1	at #14 Notre Dame OT	L	70-72
F 5	Xavier (Ohio)	L	71-85
F 8	DePaul OT	W	70-65
F 12	at Lehigh	W	77-66
F 19	at Stetson	W	68-63
F 22	at Dayton	W	82-79
F 26	WisGreen Bay	W	66-46
M 1	#12 Notre Dame	L	66-74
M 5	Miami (Fla.)	W	84-62
M 8	at DePaul	L	87-95
M13	#Drake	W	79-59
M 17	# at Missouri State	L	69-83
# Nati	onal Invitation Tournament		

1986-87 (16-13)

National Invitation Tournament Coach: Bob Dukiet Captain: David Boone Leading Scorer: David Boone (15.9 ppg) Leading Rebounder: David Boone (8.8 rpg) D 1 Wisconsin W 84-71 Lehigh W 83-66 D 3

D6		lona		W	87-79
D 13		Tennessee		W	63-56
D 16	at	Northwestern		L	54-56
D 20	at	Bradley		L	70-73
D 23	at	Creighton		W	63-57
D 26		Columbia*	OT	W	79-68
D 27		South Florida*		W	77-61
D 31	at	Loyola Marymou	unt	W	75-65
13	at	Colorado		W	83-68
J7		Kansas State		L	84-85
J 10	,	Virginia Commo	nwealth	L	60-63
J 12	at	Western Michig	an	W	78-76
J 17		Dayton		W	64-57
J 21	at	Loyola (III.)		L	68-84
J 24	at	Miami (Fla.)	OT	L	89-91
J 29	at	Notre Dame		L	48-58
F4		Valparaiso		W	80-60
F 7		Stetson		W	76-68
F 10	#5	DePaul		L	76-88
F 14		Hartford		W	76-66
F 15	at	#3 North Carolir	na	L	74-83
F 21		Dayton		L	57-59
F 25		Fordham		W	96-67
F 28		Notre Dame		L	60-72
M 3		Evansville		W	74-63
M 7	at	#5 DePaul		L	59-68
M 11		Nebraska#		L	76-78
		k Classic (Milwa			
#Natio	onal	Invitation Tourr	ament (Linco	oln, Neb.)



1987-88 (10-18) Coach: Bob Dukiet Captain: Pat Foley Leading Scorer: Tony Smith (13.1 ppg) Leading Rebounder: Trevor Powell (6.0 rpg)

F 2

F 4

F 8

F 11

F 15

F 20

F 22

F 23

F 25

F 28

M 2

M 4

M 8

at Notre Dame

at Wake Forest

Oregon State

Md.-Baltimore Cty

*Investor's Classic (Charlottesville, Va.)

#First Bank Classic (Milwaukee, Wis.)

Valparaiso

Fordham

at Xavier (Ohio)

Loyola (III.)

Notre Dame

at Dayton

at DePaul

at Wisconsin

Toledo

D 1	Hartford	W	70-61
D 3	at Tennessee	L	56-82
D 5	Xavier (Ohio)	w	67-61
D 10	at Wisconsin	L	55-66
D 12	Western Michigan	w	77-70
D 19	Northwestern	w	77-66
D 22	at Minnesota	L	65-89
D 28	Air Force*	w	80-52
D 29	Cleveland State*	L	70-72
J 3	at Kansas State	L	57-78
J 6	Loyola Marymount	L	98-102
J 9	Notre Dame	L	44-62
J 16	Miami (Fla.)	w	65-51
J 19	at Iona	L	56-71
J 23	at Dayton	L	62-67
J 27	at DePaul	L	66-81
F 1	at Fordham	L	63-83
F 3	Loyola (III.)	L	69-76
F 6	Wake Forest	w	76-57
F8	at Stetson	w	70-57
F 10	Canisius	w	85-73
F 13	Dayton	w	79-56
F 17	at Evansville	L	72-73
F 20	Virginia Tech	Ē	75-93
F 24	at Valparaiso	L	66-70
M 2	Creighton	Ē	58-72
M 5	at Notre Dame	Ē	50-72
M 12	DePaul	Ē	65-77
	Bank Classic (Milwaukee,	Wis.)	
	, , ,		
198	8-89 (13-15)		
	: Bob Dukiet		
Capta	in: Mike Flory		
Leadin	g Scorer: Trevor Powell (15.	1 ppg)	
	g Rebounder: Trevor Powel		g)
N 25	Kent*	W	68-64
N 26	at Virginia*	L	63-80
D 2	Rice#	W	76-60
D 3	Wisconsin#	L	55-70
D 5	Austin Peay	L	72-82
D 8	St. Thomas (Fla.)	W	82-56
D 17	Minnesota	L	67-83
D 19	at Creighton	L	73-79
D 21	Morgan State	W	66-60
J 2	Furman	W	78-56
J 7	at Virginia Tech	W	93-90
J 9	Western Michigan	L	63-68
J 14	Dayton	W	90-86
J 17	DePaul	W	72-64
J 28	at Miami (Fla.)	L	90-106

1989-90 (15-14; 9-5 MCC) National Invitation Tournament Coach: Kevin O'Neill Captain: Tony Smith Leading Scorer: Tony Smith (23.8 ppg) Leading Rebounder: Trevor Powell (7.8 rpg)

N 24 at Oregon State 57-71 L. UNC Wilmington# 76-54 w D 1 ОТ Wisconsin# 58-63 D 2 L Lovola (III.)* OT w 75-69 D 5 D 9 Notre Dame W 80-68 D 16 #6 Michigan L 73-82 D 20 Chicago State w 77-45 D 23 at DePaul 62-71 L Morgan State w D 31 75-51 Baptist College W 83-57 J3 J 6 Xavier (Ohio)* 80-86 L J 11 at Dayton* w 95-84 J 18 at Detroit* w 84-70 DePaul J 20 W 77-55 J 22 Saint Louis* W 65-59 at Evansville* 66-70 J 27 L F 1 at Butler* W 75-73 Virginia 91-96 F 3 OT L F 8 at #21 Xavier (Ohio)* 78-83 L F 10 Dayton* 77-79 L F 14 at Notre Dame L 76-79 F 17 at Loyola (III.)* w 68-48 F 19 at Wisconsin L 65-82 F 24 at Saint Louis* L 55-65 F 26 Evansville* w 90-65 M 1 Detroit* OT W 70-69 M 3 Butler* W 90-70 Evansville% M 8 L 57-66 M 14 at Penn State& L 54-57 #First Bank Classic (Milwaukee, Wis.) *Midwestern Collegiate Conference game %MCC Tournament (Dayton, Ohio) & National Invitation Tournament (Univ. Park, Pa.) 1990-91 (11-18; 7-7 MCC) Coach: Kevin O'Neill Captains: Mark Anglavar, Rod Grosse, Trevor Powell Leading Scorer: Damon Key (13.2 ppg) Leading Rebounder: Trevor Powell (7.3 rpg) N 14 at #6 Duke# L D 1 at Kansas L w D 4 Wisconsin Mississippi Valley State% W D 7 D 8 Ark.-Little Rock% w D 19 Prairie View A&M W at Michigan D 22 L D 30

74-87 71-108 69-58 96-71 75-44 95-68 81-89 Oklahoma State 43-70 L #18 Virginia 88-94 L at Dayton* 81-103 L at DePaul I. 63-68 Xavier (Ohio)* OT L 93-98 at Notre Dame 73-80 L. Lovola (III.)* w 82-36 at North Carolina State L 76-89 at Evansville* w 68-57 at Saint Louis* L 69-73 DePaul L 56-84 Detroit* w 75-54 Butler* 65-76 L at Xavier (Ohio)* 66-71 L Dayton* W 67-65 Notre Dame 62-63 L at Loyola (III.)* w 75-70 OT Evansville* 55-59 L Saint Louis* w 72-69 at Detroit* W 74-68 at Butler* 74-84 L Saint Louis& 82-92 #Dodge Pre-season NIT (Durham, N.C.) %First Bank Classic (Milwaukee, Wis.) *Midwestern Collegiate Conference game

J 2

J 5

J 8

J 10

J 17

119

121

124

J 26

128

131

F 2

F 7

F 9

F 12

F 17

F 21

F 23

F 28

M 2

M 7

&MCC Tournament (Dayton, Ohio)

L 68-83

T. 67-70

w 84-65

L 73-76

w 91-83

w 69-68

L

w

w 76-74

L

L 63-67

50-61

88-75

83-91 L

79-91

77-102 L

N 28 Northern Illinois w 7 Columbia# D 6 W 7 Penn State# D 7 5 L Cal State-Sacramento D 15 W 7 Mississippi Valley State D 17 W 8 D 21 Bethune-Cookman W 8 D 23 Sam Houston State w 7 Md.-Baltimore Cty D 30 w 9 J 2 Chicago State 9 W J 4 at Wisconsin 6 L at Dayton J 8 L 5 J 11 UAB* w at #3 Oklahoma State J 14 L 5 J 18 at Saint Louis* W J 21 Notre Dame L 6 J 25 at Memphis State* L 5 #5 Kansas J 28 L 6 F 1 Cincinnati* Т 5 F 4 North Carolina State w 6 F 9 DePaul* L 5 F 15 at UAB* L 6 F 18 at Notre Dame L 5 F 22 Saint Louis* w 7 F 27 at 19 Cincinnati* 1 5 M 1 Memphis State* w 8 M 4 at #15 DePaul* W 7 M 12 Saint Louis% W 7 M 13 #12 Cincinnati% 4 L #First Bank Classic (Milwaukee, Wis.) *Great Midwest Conference game %GMC Tournament (Chicago, III.) 1992-93 (20-8; 6-4 GMC) NCAA Midwest Regional Coach: Kevin O'Neill Captains: Ron Curry, Damon Key, Tony Miller Leading Scorer: Ron Curry (14.4 ppg) Leading Rebounder: Ron Curry (8.1 rpg) North Carolina A&T# D 4 W 8 D 5 Manhattan# w 8 D 7 Charleston Southern W 7 D 9 Northeastern Illinois W 9 D 19 American 90 W Western Illinois D 21 8 w at #19 UNLV D 26 8 L at Illinois D 29 W 61-58 Wisconsin 67-77 J 2 L J 6 Dayton w 82-44 J 9 at UAB* w 80-66 J 13 Chicago State w 96-47 J 16 Saint Louis* W 65-53 J 18 at Fordham w 66-40 Delaware State W 105-65 J 20 J 23 Memphis State* w 78-66 at Saint Louis* 65-62 J 30 w F 2 at South Florida w 69-54 F 6 at DePaul* w 87-76 F 10 at #8 Cincinnati* 53-55 L F 13 UAB* 1 38-44 F 17 at Notre Dame w 69-61 Wis.-Green Bay F 20 w 63-46 F 25 #10 Cincinnati* 1 57-66 F 27 at Memphis State* L 63-68 M 6 DePaul* w 86-75 Saint Louis% M 11 L 57-63 M 19 vs #23 Oklahoma State& L 62-74 #First Bank Classic (Milwaukee, Wis.) *Great Midwest Conference game %GMC Tournament (Memphis, Tenn.)

&NCAA Tournament (Indianapolis, Ind.)

1991-92 (16-13; 5-5 GMC)

Leading Scorer: Damon Key (13.6 ppg)

Leading Rebounder: Ron Curry (7.2 rpg)

Prairie View A&M

W 9

Captains: Ron Curry, Damon Key

Coach: Kevin O'Neill

Jim McIlvaine

N 22

		: Kevin O'Neill ins: Damon Key, Robb Logte Miller	erma	ın,
		ng Scorer: Damon Key (15.6	nng)
98-55		g Rebounder: Jim McIlvaine (8		
78-71		8		6/
71-63	N 26	at AmerPuerto Rico#	w	86-72
56-60	N 27	vs East Tennessee State#	W	87-72
79-35	N 28	vs Washington State#	L	46-56
37-62	D 3	Texas Southern%	w	85-67
39-53	D 4	WisGreen Bay%	L	45-46
75-44	D 7	#16 Illinois	W	74-65
93-63	D 12	Ohio State	w	86-66
92-55	D 21	Louisiana Tech	W	84-48
53-81	D 28	at Northern Illinois	W	73-58
57-60	J 2	at #17 Wisconsin	L	52-71
66-54	J 5	Memphis State*	W	79-67
52-64	18	at #9 Arizona&	L	80-94
70-67	J 12	at DePaul*	W	71-52
53-69	J 19	at #18 UAB*	W	60-58
55-59	J 22	#23 Saint Louis*	W	62-52
51-85	J 26	at #23 Saint Louis*	L	66-76
57-71	J 29	at Memphis State*	W	51-46
56-42	J 31	South Florida	W	78-54
58-65	F 2	#17 UAB*	W	58-54
50-64	F 5	West Virginia	W	75-50
53-60	F 10	at Cincinnati*	W	61-60
71-48	F 13	Cincinnati* 2OT	L	82-89
59-70	F 15	at Virginia Tech	W	55-48
32-67	F 17	Notre Dame	L	58-68
73-65	F 20	Dayton*	W	84-62
74-63	F 23	at Dayton*	W	63-58
19-62	F 27	DePaul*	W	70-62
	F 28	San Francisco	W	86-65
	M 5	WisMilwaukee	W	73-51
	M 11	at Cincinnati%	L	63-72
	M 18	Southwestern Louisiana		81-59
	M 20	#7 Kentucky!	W	75-63
	M 24		L	49-59
		luan Shootout (San Juan, Pu		Rico)
		Bank Classic (Milwaukee, W		
		t Midwest Conference game	9	
		Shootout (Tucson, Ariz.)		
		C Tournament (Cincinnati, O		
		Tournament (St. Petersbur		э.)
34-43	+NCA	A Tournament (Knoxville, Te	nn.)	
35-62				
73-35	199	4-95 (21-12; 7-5 G	M	1
95-65		4-95 (21-12, 7-5 G unners-Up		-1
90-74		unners-Op I: Mike Deane		
33-59		in: Tony Miller		
38-94				-1
51-58		ng Scorer: Roney Eford (13.2		
57-77	Leadin	g Rebounder: Amal McCaskill	(ö.5 i	HR)

1993-94 (24-9; 10-2 GMC)

NCAA Southeast Regional

Great Midwest Regular-Season Champions

N 28 UNLV OT W 82-74 N 30 at Ohio State W 82-70 D 2 Wis.-Milwaukee# W 101-59 D 3 Northwestern# W 94-60 D 6 Fairleigh Dickinson w 96-74 D 10 at San Francisco W 79-72 D 20 Ill.-Chicago 65-67 L D 23 Creighton W 82-50 #19 Wisconsin D 31 W 80-65 J 5 J 7 Temple& L 57-69 Wis.-Green Bay L 48-50 Cincinnati* 112 L 64-91 UAB* J 15 W 77-54 Virginia Tech J 17 54-57 L at Dayton* J 20 W 70-58 J 22 at Saint Louis* 73-81 L at DePaul* J 28 48-63 L at #23 Cincinnati* 59-52 w F 5 F 9 Saint Louis* L 48-55 F 11 at West Virginia 76-78 F 16 at UAB* W 80-70 F 18 at Memphis* 71-77 20T L F 21 DePaul* w 81-71

ON	02		ŗυ	15
AI	T T	rUI		
		O	NE.	1
		è.	0	2

F 23 F 25 at M 4 M 9	Davton*		
F 25 at M 4		W	70-59
M 4		W	65-63
	Notre Dame		
	Memphis*	W	80-61
	UAB%	w	55-46
M 10	Saint Louis%	L	56-73
	Auburn!	W	68-61
M 20	St. Bonaventure@	W	70-51
M 22	South Florida@ OT		57-50
M 27	Penn State+	W	87-79
M 29	Virginia Tech+	L	64-65
OT			
#First Bar	nk Classic (Milwaukee, V	Vis.)	
&Busch A	Atlantic 10-Great Midwe	st Bat	tle
(St. Louis	, Mo.)		
*Great N	lidwest Conference gam	e	
%GMC To	ournament (Milwaukee,	Wis.)	
!National	Invitation Tournament	(Aubu	urn, Ala.)
@Nationa	I Invitation Tournament (N	/ilwau	ikee, Wis.)
	Invitation Tournament (Ne		
1005	00 /22 0. 10 4 0		
	96 (23-8; 10-4 0	03	DA)
	st Regional		
	like Deane		
-	Roney Eford		
Leading Se	corer: Aaron Hutchins (14.	0 ppg)
Leading R	ebounder: Amal McCaskil	l (8.9 r	rpg)
N 26	WisMilwaukee	W	91-74
D 1	Columbia#	W	72-45
D 2	WisGreen Bay#	W	64-44
D 6	Coppin State	w	95-69
D 9	La Salle&	L	65-68
	22 Santa Clara%	W	78-49
D 10 #2	Vermont%	W	78-49 89-58
		VV L	
	Wisconsin Morgan State		46-55
J 2	Morgan State	W	98-58
J 7	Saint Louis*	W	69-47
J 10	Iowa State	w	58-56
	#4 Cincinnati*	L	70-91
J 15	IllChicago	W	103-81
	DePaul*		
	DePaul	w	73-60
J 17 at	#9 Memphis*	W W	73-60 59-55
J 17 at J 20			
J 17 at J 20 J 25 at	#9 Memphis*	W	59-55
J 17 at J 20 J 25 at J 30	#9 Memphis* UNC Charlotte	W L	59-55 69-79
J 17 at J 20 J 25 at J 30 F 4 at	#9 Memphis* UNC Charlotte UAB* Tulane*	W L W	59-55 69-79 73-64 74-75
J 17 at J 20 J 25 at J 30 F 4 at F 7	#9 Memphis* UNC Charlotte UAB* Tulane* South Florida*	W L W L W	59-55 69-79 73-64 74-75 82-61
J 17 at J 20 J 25 at J 30 F 4 at F 7 F 11	#9 Memphis* UNC Charlotte UAB* Tulane* South Florida* DePaul*	W L W L W	59-55 69-79 73-64 74-75 82-61 75-65
J 17 at J 20 J 25 at J 30 F 4 at F 7 F 11 F 14 at	#9 Memphis* UNC Charlotte UAB* Tulane* South Florida* DePaul* Creighton	W L W W W	59-55 69-79 73-64 74-75 82-61 75-65 63-57
J 17 at J 20 J 25 at J 30 F 4 at F 7 F 11 F 14 at F 18 at	#9 Memphis* UNC Charlotte UAB* Tulane* South Florida* DePaul* Creighton Southern Miss*	W L W W W W	59-55 69-79 73-64 74-75 82-61 75-65 63-57 58-55
J 17 at J 20 J 25 at J 30 F 4 at F 7 F 11 F 14 at F 18 at F 22	#9 Memphis* UNC Charlotte UAB* Tulane* South Florida* DePaul* Creighton Southern Miss* UNC Charlotte*	W L W W W W	59-55 69-79 73-64 74-75 82-61 75-65 63-57 58-55 78-68
J 17 at J 20 J 25 at J 30 F 4 at F 7 F 11 F 14 at F 18 at F 22 F 25 at	#9 Memphis* UNC Charlotte UAB* Tulane* South Florida* DePaul* Creighton Southern Miss* UNC Charlotte* Saint Louis	W L W W W W W L	59-55 69-79 73-64 74-75 82-61 75-65 63-57 58-55 78-68 58-69
J 17 at J 20 J 25 at J 30 F 4 at F 7 F 11 F 14 at F 18 at F 22 F 25 at F 28 at	#9 Memphis* UNC Charlotte UAB* Tulane* South Florida* DePaul* Creighton Southern Miss* UNC Charlotte* Saint Louis #21 Louisville* 20T	W L W W W W L W	59-55 69-79 73-64 74-75 82-61 75-65 63-57 58-55 78-68 58-69 80-79
J 17 at J 20 J 25 at J 30 F 4 at F 7 F 11 F 14 at F 18 at F 22 F 25 at F 28 at M 2	#9 Memphis* UNC Charlotte UAB* Tulane* South Florida* DePaul* Creighton Southern Miss* UNC Charlotte* Saint Louis #21 Louisville* 20T #7 Cincinnati*	W L W W W W W L W W	59-55 69-79 73-64 74-75 82-61 75-65 63-57 58-55 78-68 58-69 80-79 74-72
J 17 at J 20 J 25 at J 30 F 4 at F 7 F 11 F 14 at F 18 at F 22 F 25 at F 28 at M 2 M 7	#9 Memphis* UNC Charlotte UAB* Tulane* South Florida* DePaul* Creighton Southern Miss* UNC Charlotte* Saint Louis #21 Louisville* South Florida!	W L W L W W W L W W W	59-55 69-79 73-64 74-75 82-61 75-65 63-57 78-68 58-69 80-79 74-72 65-56
J 17 at J 20 J 25 at J 30 F 4 at F 7 F 11 at F 18 at F 22 F 25 at F 28 at M 2 M 7 M 8 at	#9 Memphis* UNC Charlotte UAB* Tulane* South Florida* DePaul* Creighton Southern Miss* UNC Charlotte* Saint Louisville* #21 Louisville* #7 Cincinnati* South Florida! #14 Memphis!	W L W L W W W W L W W W W	59-55 69-79 73-64 74-75 82-61 75-65 63-57 78-68 58-69 80-79 74-72 65-56 72-60
J 17 at J 20 J 25 at J 30 F 4 at F 7 F 11 F 14 at F 18 at F 22 F 25 at F 28 at M 2 M 7 M 8 at M 9	#9 Memphis* UNC Charlotte UAB* Tulane* South Florida* DePaul* Creighton Southern Miss* UNC Charlotte* Saint Louis #21 Louisville* #21 Louisville* #17 Cincinnati* South Florida! #14 Memphis! #8 Cincinnati! OT	W L W L W W W L W W L L	59-55 69-79 73-64 74-75 82-61 75-65 63-57 78-68 58-69 80-79 74-72 65-56 72-60 84-85
J 17 at J 20 J 25 at J 30 F 4 at F 7 F 11 at F 18 at F 22 F 25 at F 28 at M 2 M 7 M 8 at	#9 Memphis* UNC Charlotte UAB* Tulane* South Florida* DePaul* Creighton Southern Miss* UNC Charlotte* Saint Louisville* #21 Louisville* #7 Cincinnati* South Florida! #14 Memphis!	W L W L W W W W L W W W W	59-55 69-79 73-64 74-75 82-61 75-65 63-57 78-68 58-69 80-79 74-72 65-56 72-60
J 17 at J 20 J 25 at J 30 F 4 at F 7 F 11 F 14 at F 18 at F 22 F 25 at F 28 at M 7 M 7 M 8 at M 9 M 14	#9 Memphis* UNC Charlotte UAB* Tulane* South Florida* DePaul* Creighton Southern Miss* UNC Charlotte* Saint Louis #21 Louisville* #21 Louisville* #17 Cincinnati* South Florida! #14 Memphis! #8 Cincinnati! OT	W L W L W W W L W W L L	59-55 69-79 73-64 74-75 82-61 75-65 63-57 78-68 58-69 80-79 74-72 65-56 72-60 84-85
J 17 at J 20 J 25 at J 30 F 4 at F 7 F 11 F 14 at F 18 at F 22 at M 7 M 2 M 7 M 8 at M 9 M 14 M 16	#9 Memphis* UNC Charlotte UAB* Tulane* South Florida* DePaul* Creighton Southern Miss* UNC Charlotte* Saint Louis #21 Louisville* 20T #7 Cincinnati* South Florida! #14 Memphis! #8 Cincinnati! OT Monmouth@	W L W L W W W W W V U W W V L W U L	59-55 69-79 73-64 74-75 82-61 75-65 63-57 78-68 58-69 80-79 74-72 65-56 84-85 68-44
J 17 at J 20 J 25 at J 30 F 4 at F 7 F 11 F 14 at F 12 at F 22 F 25 at F 25 at M 2 M 7 M 8 at M 9 M 14 M 16 #First Bai	#9 Memphis* UNC Charlotte UA8* Tulane* South Florida* DePaul* Creighton Southern Miss* UNC Charlotte* Saint Louis #21 Louisville* #21 Louisville* #21 Amemphis! #8 Cincinnati! #8 Cincinnati! OT Monmouth@ Arkansa@	W L W W W W W U U W U U U S.)	59-55 69-79 73-64 74-75 82-61 75-65 63-57 58-55 78-68 58-69 80-79 74-72 65-56 72-60 84-85 68-44 56-65
J 17 at J 20 J 25 at J 30 F 4 at F 7 F 11 at F 18 at F 18 at F 22 at F 25 at F 28 at M 7 M 7 M 8 at M 9 M 14 M 16 #First Baa	#9 Memphis* UNC Charlotte UAB* Tulane* South Florida* DePaul* Creighton Southern Miss* UNC Charlotte* Saint Louis #21 Louisville* 20T #7 Cincinnati* South Florida! #14 Memphis! #8 Cincinnati! Monmouth@ Arkansa@ Ak Classic (Milwaukee, V c City Shootout (Atlantic	W L W W W W W U U W U U U S.)	59-55 69-79 73-64 74-75 82-61 75-65 63-57 58-55 78-68 58-69 80-79 74-72 65-56 72-60 84-85 68-44 56-65
J 17 at J 20 J 25 at J 30 F 4 at F 7 F 11 F 14 at F 18 at F 22 F 25 at F 28 at M 7 M 7 M 8 at M 9 M 14 M 16 #First Bai &Atlantic %MECCA	#9 Memphis* UNC Charlotte UAB* Tulane* South Florida* DePaul* Creighton Southern Miss* UNC Charlotte* Saint Louis #21 Louisville* 20T #7 Cincinnati* South Florida! #14 Memphis! #8 Cincinnati! OT Monmouth@ Arkansas@ hk Classic (Milwaukee, V City Shootout (Atlantic Arena	W L W W W W W U U W U U U S.)	59-55 69-79 73-64 74-75 82-61 75-65 63-57 58-55 78-68 58-69 80-79 74-72 65-56 72-60 84-85 68-44 56-65
J 17 at J 20 J J 25 at J 30 F F 1 at F 7 F F 11 at F 18 at F 22 F F 25 at F 28 at M 2 M 7 M 8 at M 9 M 14 M 16 #First Baa &Atlantic &MECCA * Confere	#9 Memphis* UNC Charlotte UAB* Tulane* South Florida* DePaul* Creighton Southern Miss* UNC Charlotte* Saint Louis #21 Louisville* 20T #7 Cincinnati* South Florida! #14 Memphis! #8 Cincinnati! OT Monmouth@ Arkansas@ nk Classic (Milwaukee, V city Shootout (Atlantic Arena nce USA game	W L W W W W W W U U U S.) City, I	59-55 69-79 73-64 74-75 82-61 75-65 63-57 58-55 78-68 80-79 74-72 65-56 72-60 84-85 68-44 56-65
J 17 at J 20 J 25 at J 30 F 4 at F 7 F 11 at F 18 at F 18 at F 22 F 25 at F 28 at M 2 M 7 M 8 at M 7 M 14 M 16 #First Bai &Atlantic %MECCA	#9 Memphis* UNC Charlotte UAB* Tulane* South Florida* DePaul* Creighton Southern Miss* UNC Charlotte* Saint Louis #21 Louisville* 20T #7 Cincinnati* South Florida! #14 Memphis! #14 Memphis! #14 Memphis! #14 Gricinnati! Monmouth@ Arkansa@ nk Classic (Milwaukee, V City Shootout (Atlantic Arena nce USA game the USA Championship (W	W L W W W W W W U L Vis.) City, I	59-55 69-79 73-64 82-61 75-65 63-57 78-68 58-59 74-72 65-56 65-56 65-56 68-44 56-65
J 17 at J 20 J J 25 at J 30 F 4 at F 7 F 11 at F 18 at F 18 at F 22 F 25 at F 28 at M 2 M 7 M 8 at M 7 M 14 M 16 #First Bai &Atlantic %MECCA	#9 Memphis* UNC Charlotte UAB* Tulane* South Florida* DePaul* Creighton Southern Miss* UNC Charlotte* Saint Louis #21 Louisville* 20T #7 Cincinnati* South Florida! #14 Memphis! #8 Cincinnati! OT Monmouth@ Arkansas@ nk Classic (Milwaukee, V city Shootout (Atlantic Arena nce USA game	W L W W W W W W U L Vis.) City, I	59-55 69-79 73-64 82-61 75-65 63-57 78-68 58-59 74-72 65-56 65-56 65-56 68-44 56-65
J 17 at J 20 J J 25 at J 30 F 4 at F 7 F 11 F 14 at F 18 at F 22 F 25 at F 28 at M 2 M 7 M 8 at M 7 M 16 #First Baa &Atlantic %MECCA *	#9 Memphis* UNC Charlotte UAB* Tulane* South Florida* DePaul* Creighton Southern Miss* UNC Charlotte* Saint Louis #21 Louisville* 20T #7 Cincinnati* South Florida! #14 Memphis! #8 Cincinnati! Monmouth@ Arkansa@ Arkansa@ Arkansa@ Arkansa@ Arkansa@ Arkansa@ Arkansa@ Arkansa@ Arkansa@ Arkansa@ City Shootout (Atlantic Arena nce USA game nce USA championship (M Tournament (Providence	W L W W W W W W U U U S.) City, I I I I I I I I I I I I I I I I I I I	59-55 69-79 73-64 74-75 82-61 75-65 63-57 58-55 78-68 80-79 74-72 65-56 84-85 68-44 56-65 N.J.)
J 17 at J 20 J 25 at J 30 F 4 at F 7 F 11 at F 18 at F 18 at F 22 F 25 at F 28 at M 2 M 7 M 8 at M 7 M 16 #First Baa &Atlantic %MECCA *Confere !Confere !Confere !Confere	<pre>#9 Memphis* UNC Charlotte UAB* Tulane* South Florida* DePaul* Creighton Southern Miss* UNC Charlotte* Saint Louis #21 Louisville* 20T #7 Cincinnati* South Florida! #14 Memphis! #8 Cincinnati! Monmouth@ Arkansa@ Arkansa@ Arkansa@ Arkansa@ Arkansa@ Arkansa@ Arkansa@ City Shootout (Atlantic Arena nce USA game ace USA championship (M Tournament (Providence 97 (22-9; 9-5 C-</pre>	W L W W W W W W U U U S.) City, I I I I I I I I I I I I I I I I I I I	59-55 69-79 73-64 74-75 82-61 75-65 63-57 58-55 78-68 80-79 74-72 65-56 84-85 68-44 56-65 N.J.)
J 17 at J 20 J 25 at J 30 F 4 at F 7 F 11 F 14 at F 18 at F 22 F 25 at F 28 at M 7 M 8 at M 9 M 14 M 16 #First Bar &Atlantic %MECCA *Confere !Confere @NCAA =	#9 Memphis* UNC Charlotte UAB* Tulane* South Florida* DePaul* Creighton Southern Miss* UNC Charlotte* Saint Louis #21 Louisville* 20T #7 Cincinnati* South Florida! #14 Memphis! #8 Cincinnati! OT Monmouth@ Arkansa@ nk Classic (Milwaukee, V City Shootout (Atlantic Arena nce USA game nce USA game nce USA Championship (N Tournament (Providence OT (22-9; 9-5 C- st Regional	W L W W W W W W W U L Vis.) City, I I I I I I I I I I I I I I I I I I I	59-55 69-79 73-64 74-75 82-61 75-65 63-57 78-68 80-79 74-72 65-56 88-69 80-79 74-72 65-56 84-85 68-44 56-65 N.J.)
J 17 at J 20 J 25 at J 30 F 4 at F 7 F 11 F 14 at F 18 at F 22 F 25 at F 28 at M 7 M 8 at M 9 M 14 M 16 #First Bar &Atlantic %MECCA *Confere !Confere @NCAA =	<pre>#9 Memphis* UNC Charlotte UAB* Tulane* South Florida* DePaul* Creighton Southern Miss* UNC Charlotte* Saint Louis #21 Louisville* 20T #7 Cincinnati* South Florida! #14 Memphis! #8 Cincinnati! Monmouth@ Arkansa@ Arkansa@ Arkansa@ Arkansa@ Arkansa@ Arkansa@ Arkansa@ City Shootout (Atlantic Arena nce USA game ace USA championship (M Tournament (Providence 97 (22-9; 9-5 C-</pre>	W L W W W W W W W U L Vis.) City, I I I I I I I I I I I I I I I I I I I	59-55 69-79 73-64 74-75 82-61 75-65 63-57 78-68 80-79 74-72 65-56 88-69 80-79 74-72 65-56 84-85 68-44 56-65 N.J.)
J 17 at J 20 J 25 at J 30 F 4 at F 7 F 11 at F 18 at F 22 F 25 at F 28 at M 7 M 8 at M 7 M 8 at M 9 M 14 M 16 #First Baa &Atlantic &MCCAA *Conferen @NCAA 5 1996- NCAA 6 Conferen	#9 Memphis* UNC Charlotte UAB* Tulane* South Florida* DePaul* Creighton Southern Miss* UNC Charlotte* Saint Louis #21 Louisville* 20T #7 Cincinnati* South Florida! #14 Memphis! #8 Cincinnati! OT Monmouth@ Arkansa@ nk Classic (Milwaukee, V City Shootout (Atlantic Arena nce USA game nce USA game nce USA Championship (N Tournament (Providence OT (22-9; 9-5 C- st Regional	W L W W W W W W W U L Vis.) City, I I I I I I I I I I I I I I I I I I I	59-55 69-79 73-64 74-75 82-61 75-65 63-57 78-68 80-79 74-72 65-56 88-69 80-79 74-72 65-56 84-85 68-44 56-65 N.J.)
J 17 at J 20 J 25 at J 30 F 4 at F 7 F 11 at F 18 at F 18 at F 22 F 25 at F 28 at M 2 M 7 M 8 at M 7 M 14 M 16 #First Bai &Atlantic %MECCA *Conferen @NCAA Ea Conferen Conferen Conferen Conferen Conferen Conferen Conferen	#9 Memphis* UNC Charlotte UAB* Tulane* South Florida* DePaul* Creighton Southern Miss* UNC Charlotte* Saint Louis #21 Louisville* 20T #7 Cincinnati* South Florida! #14 Memphis! #8 Cincinnati! OT Monmouth@ Arkansas@ nk Classic (Milwaukee, V c City Shootout (Atlantic Arena nce USA game ice USA Championship (N Tournament (Providence 97 (22-9; 9-5 C- st Regional	W L W W W W W W W U L Vis.) City, I I I I I I I I I I I I I I I I I I I	59-55 69-79 73-64 74-75 82-61 75-65 63-57 78-68 80-79 74-72 65-56 88-69 80-79 74-72 65-56 84-85 68-44 56-65 N.J.)
J 17 at J 20 J 25 at J 30 F 4 at F 7 F 11 at F 18 at F 12 at F 22 at F 25 at F 25 at F 25 at M 2 M 7 M 8 at M 7 M 16 #First Bar &Atlantic %MECCA *Confere @NCAA = 1996- - NCAA Ea Conferent Coach: N Captain:	#9 Memphis* UNC Charlotte UAB* Tulane* South Florida* DePaul* Creighton Southern Miss* UNC Charlotte* Saint Louis WINC Charlotte* Saint Louisville* 20T #7 Cincinnati* South Florida! #14 Memphis! #8 Cincinnati! Monmouth@ Arkansa@ nk Classic (Milwaukee, V city Shootout (Atlantic Arena nce USA Championship (N Tournament (Providence 97 (22-9; 9-5 C- st Regional nce USA Tournament Ch tike Deane	W L W W W W W W W W U L W W U C ity, I I lemph C ity, I S A ampid	59-55 69-79 73-64 74-75 82-61 75-65 63-57 78-68 80-79 74-72 65-56 88-69 80-79 74-72 65-56 84-85 68-44 56-65 N.J.)
J 17 at J 20 J 25 at J 30 F 4 at F 7 F 11 at F 18 at F 18 at F 22 F 25 at F 28 at M 7 M 14 M 16 #First Baa &Atlantic %MECCA *Confere IConferen @NCAA Ea Conferen Coach: N Captain: Leading So	#9 Memphis* UNC Charlotte UAB* Tulane* South Florida* DePaul* Creighton Southern Miss* UNC Charlotte* Saint Louis #21 Louisville* 20T #7 Cincinnati* South Florida! #14 Memphis! #8 Cincinnati! Monmouth@ Arkansa Arkansa@ Arkansa	W L W W W W W W W W W W W W U U S.) City, I I I SA Pppg)	59-55 69-79 73-64 74-75 82-61 75-65 63-57 58-55 78-68 80-79 74-72 65-56 88-69 80-79 74-72 65-56 84-84 56-65 N.J.)
J 17 at J 20 J 25 at J 30 F 4 at F 7 F 11 F 14 at F 18 at F 22 F 25 at F 28 at M 7 M 8 at M 7 M 8 at M 7 M 8 at M 14 M 16 #First Baa &Atlantic %MECCA *Confere IConference @NCAA F a Conference Coach: N Captain: Leading So	#9 Memphis* UNC Charlotte UAB* Tulane* South Florida* DePaul* Creighton Southern Miss* UNC Charlotte* Saint Louis #21 Louisville* 20T #7 Cincinnati* South Florida! #14 Memphis! #8 Cincinnati! OT Monmouth@ Arkansa@ nk Classic (Milwaukee, V City Shootout (Atlantic Arena nce USA game nce USA Championship (M Tournament (Providence 97 (22-9; 9-5 C- st Regional Ice USA Tournament Ch tike Deane Anthony Pieper Corer: Chris Crawford (14.5	W L W W W W W W W W W W W W U U S.) City, I I I SA Pppg)	59-55 69-79 73-64 74-75 82-61 75-65 63-57 58-55 78-68 80-79 74-72 65-56 88-69 80-79 74-72 65-56 84-84 56-65 N.J.)
J 17 at J 20 J 25 at J 30 F 4 at F 7 F 11 at F 18 at F 18 at F 22 M 7 M 8 at M 7 M 8 at M 7 M 14 #First Bai &Atlantic %MECCA *Conferen @NCAA 1 1996- - NCAA 2 1996- - NCAA 2 Conferent Coach: M Captain: Leading S Leading R	#9 Memphis* UNC Charlotte UAB* Tulane* South Florida* DePaul* Creighton Southern Miss* UNC Charlotte* Saint Louis W21 Louisville* 20T #7 Cincinnati* 20T #7 Cincinnati! #14 Memphis! #8 Cincinnati! OT Monmouth@ Arkansa@ nk Classic (Milwaukee, V City Shootout (Atlantic Arena nce USA Championship (N Tournament (Providence 97 (22-9; 9-5 C- st Regional ice USA Tournament Ch tike Deane Anthony Pieper corer: Chris Crawford (14.5 ebounder: Faisal Abraham	W L W W W W W W W W W W W W U U S.) City, I I I SA Pppg)	59-55 69-79 73-64 82-61 75-65 63-57 58-55 78-68 80-79 74-72 65-56 (65-56 84-85 68-44 56-65 N.J.)
J 17 at J 20 J 25 at J 30 F 4 at F 7 F 11 at F 18 at F 22 F 25 at F 28 at M 7 M 8 at M 7 M 16 #First Bai &Atlantic %MECCA *Confere @NCAA Ea Conferen @NCAA Ea Conferen Conferen Conferen Conferen Conferen NCAA Ea Conferen WCAA Ea Conferen NCAA Ea NCAA	<pre>#9 Memphis* UNC Charlotte UAB* Tulane* South Florida* DePaul* Creighton Southern Miss* UNC Charlotte* Saint Louis W12 Louisville* 20T #7 Cincinnati* South Florida! #14 Memphis! #8 Cincinnati! OT Monmouth@ Arkansa@ nk Classic (Milwaukee, V city Shootout (Atlantic Arena nce USA game nce USA game ice USA Championship (N Tournament (Providence 97 (22-9; 9-5 C- st Regional ice USA Tournament Chi tike Deane Anthony Pieper corer: Chris Crawford (14.5 ebounder: Faisal Abraham</pre>	W L W W W W W W W W W U L W W U S A ampi (6.5 i W	59-55 69-79 73-64 74-75 82-61 75-65 63-57 78-68 58-69 80-79 74-72 65-56 65-56 65-56 68-44 56-65 N.J.) his, Tenn.)
J 17 at J 20 J 25 at J 30 F 4 at F 7 F 11 at F 18 at F 22 F 25 at F 28 at M 7 M 8 at M 7 M 16 #First Bai &Atlantic %MECCA *Confere @NCAA Ea Conferen @NCAA Ea Conferen Conferen Conferen Conferen Conferen NCAA Ea Conferen WCAA Ea Conferen NCAA Ea NCAA	#9 Memphis* UNC Charlotte UAB* Tulane* South Florida* DePaul* Creighton Southern Miss* UNC Charlotte* Saint Louis W21 Louisville* 20T #7 Cincinnati* 20T #7 Cincinnati! #14 Memphis! #8 Cincinnati! OT Monmouth@ Arkansa@ nk Classic (Milwaukee, V City Shootout (Atlantic Arena nce USA Championship (N Tournament (Providence 97 (22-9; 9-5 C- st Regional ice USA Tournament Ch tike Deane Anthony Pieper corer: Chris Crawford (14.5 ebounder: Faisal Abraham	W L W W W W W W W W W W W W W W W W W W	59-55 69-79 73-64 82-61 75-65 63-57 58-55 78-68 80-79 74-72 65-56 (65-56 84-85 68-44 56-65 N.J.)

N 29	at Santa Clara	L	72-79
D 6	Prairie View A&M#	W	104-49
D 7	Princeton#	L	62-66
D 14	WisGreen Bay	W	55-39
D 16	Coastal Carolina	W	66-42
D 19	Appalachian State	W	74-37

D 22	La Salle	w	86-53
		W	65-61
	at Dayton		59-52
D 31			
J 4	Southern Miss*		61-44
J7	at #4 Iowa State	W	
19	DePaul*	W	75-50
	at Memphis*	L	47-54
J 18	Saint Louis*	W	69-48
J 26	at DePaul*	W	61-49
J 30	at South Florida*	W	71-36
F 1	Tulane*	L	53-54
F 5	Maine	L	59-68
F 8	at #12 Cincinnati*	L	70-91
F 15	at UNC Charlotte*	L	46-66
F 17	at UAB*	w	68-52
F 20		w	79-71
F 25		w	56-54
F 27		L	74-80
M 2	Houston*	Ŵ	76-67
	vs DePaul&	Ŵ	
M 5		w	
M 6	vs Memphis&		
M 7	vs #10 Cincinnati&	W	91-79
M 8	vs UNC Charlotte&	W	
	vs Providence%	L	59-81
	Bank Classic (Milwaukee, V	Nis.)	
	ference USA game		
	ference USA Championship		ouis, Mo.)
%NC/	AA Tournament (Charlotte,	N.C.)	
199	7-98 (20-11; 8-8 (C- U	SA)
	nal Invitation Tournament		.,
	h: Mike Deane		
	ain: Abel Joseph		
	ng Scorer: Aaron Hutchins (15	2	`
			-
Leadi	ng Rebounder: Jarrod Lovette	(e.a.t	og)
N 14	at Wisconsin	W	65-60
N 21	Notre Dame	W	72-48
D 5	Montana State#	W	
D 6	St. Bonaventure#	W	68-61
D 6 D 14	St. Bonaventure# WisMilwaukee	W W	68-61 69-56
D 6 D 14 D 21	St. Bonaventure# WisMilwaukee Dayton	W W W	68-61 69-56 86-68
D 6 D 14 D 21 D 23	St. Bonaventure# WisMilwaukee Dayton Central Florida	W W W W	68-61 69-56 86-68 85-58
D 6 D 14 D 21 D 23 D 28	St. Bonaventure# WisMilwaukee Dayton Central Florida at IIIChicago	W W W W	68-61 69-56 86-68 85-58 73-67
D 6 D 14 D 21 D 23	St. Bonaventure# WisMilwaukee Dayton Central Florida	W W W W W W	68-61 69-56 86-68 85-58 73-67 71-55
D 6 D 14 D 21 D 23 D 28 D 31 J 3	St. Bonaventure# WisMilwaukee Dayton Central Florida at IIIChicago	W W W W	68-61 69-56 86-68 85-58 73-67
D 6 D 14 D 21 D 23 D 28 D 31	St. Bonaventure# WisMilwaukee Dayton Central Florida at IIIChicago Saint Peter's	W W W W W W	68-61 69-56 86-68 85-58 73-67 71-55
D 6 D 14 D 21 D 23 D 28 D 31 J 3 J 7	St. Bonaventure# WisMilwaukee Dayton Central Florida at IIIChicago Saint Peter's at Louisville*	* * * * * * * *	68-61 69-56 86-68 85-58 73-67 71-55 71-70
D 6 D 14 D 21 D 23 D 28 D 31 J 3 J 7	St. Bonaventure# WisMilwaukee Dayton Central Florida at IIIChicago Saint Peter's at Louisville* UAB* at Cincinnati*	W W W W W L	68-61 69-56 86-68 85-58 73-67 71-55 71-70 52-65
D 6 D 14 D 21 D 23 D 28 D 31 J 3 J 7 J 11	St. Bonaventure# WisMilwaukee Dayton Central Florida at IIIChicago Saint Peter's at Louisville* UAB* at Cincinnati*	W W W W U L L	68-61 69-56 86-68 85-58 73-67 71-55 71-70 52-65 51-68
D 6 D 14 D 21 D 23 D 28 D 31 J 3 J 7 J 11 J 13	St. Bonaventure# WisMilwaukee Dayton Central Florida at IIIChicago Saint Peter's at Louisville* UAB* at Cincinnati* at UNC Charlotte*	W W W W U L L	68-61 69-56 86-68 85-58 73-67 71-55 71-70 52-65 51-68 53-66
D 6 D 14 D 21 D 23 D 28 D 31 J 3 J 7 J 11 J 13 J 17	St. Bonaventure# WisMilwaukee Dayton Central Florida at IIIChicago Saint Peter's at Louisville* UAB* at Cincinnati* at UNC Charlotte* Boston College	W W W W U L L L	68-61 69-56 86-68 85-58 73-67 71-55 71-70 52-65 51-68 53-66 54-64
D 6 D 14 D 21 D 23 D 28 D 31 J 3 J 7 J 11 J 13 J 17 J 19	St. Bonaventure# WisMilwaukee Dayton Central Florida at IIIChicago Saint Peter's at Louisville* UAB* at Cincinnati* at UNC Charlotte* Boston College DePaul*	W W W W W L L L W	68-61 69-56 86-68 85-58 73-67 71-55 71-70 52-65 51-68 53-66 54-64 58-49
D 6 D 14 D 21 D 23 D 28 D 31 J 7 J 11 J 13 J 17 J 19 J 22 J 24	St. Bonaventure# Wis-Milwaukee Dayton Central Florida at IIIChicago Saint Peter's at Louisville* UAB* at Cincinnati* at UNC Charlotte* Boston College DePaul* #21 Cincinnati* OT Saint Louis*	W W W W W L L L W W L	68-61 69-56 86-68 85-58 73-67 71-55 71-70 52-65 51-68 53-66 54-64 58-49 66-63 62-71
D 6 D 14 D 21 D 23 D 28 D 31 J 7 J 11 J 13 J 17 J 19 J 22 J 24 J 29	St. Bonaventure# WisMilwaukee Dayton Central Florida at IIIChicago Saint Peter's at Louisville* UAB* at Cincinnati* at UNC Charlotte* Boston College DePaul* #21 Cincinnati* at Southern Miss*	W W W W W L L L L W W L W	68-61 69-56 86-68 85-58 73-67 71-55 71-70 52-65 51-68 53-66 54-64 58-49 66-63 62-71 46-43
D 6 D 14 D 21 D 23 D 28 D 31 J 7 J 11 J 13 J 17 J 19 J 22 J 24 J 29 F 1	St. Bonaventure# WisMilwaukee Dayton Central Florida at IIIChicago Saint Peter's at Louisville* UAB* at Cincinnati* at UNC Charlotte* Boston College DePaul* #21 Cincinnati* at Southern Miss* at Tulane*	<pre>W W W W W W W W W W W W W W W W W W W</pre>	68-61 69-56 86-68 85-58 73-67 71-55 71-70 52-65 51-68 53-66 53-66 54-64 58-49 66-63 62-71 46-43 66-40
D 6 D 14 D 21 D 23 D 28 D 31 J 7 J 11 J 13 J 17 J 19 J 22 J 24 J 29 F 1 F 7	St. Bonaventure# WisMilwaukee Dayton Central Florida at IllChicago Saint Peter's at Louisville* UAB* at Cincinnati* at UNC Charlotte* Boston College DePaul* #21 Cincinnati* at Southern Miss* at Southern Miss* at DePaul*	W W W W W U L L L W W L W W W	68-61 69-56 86-68 85-58 73-67 71-55 71-70 52-65 51-68 53-66 53-66 54-64 58-49 66-63 62-71 46-43 66-40 73-51
D 6 D 14 D 21 D 23 D 28 D 31 J 7 J 11 J 13 J 17 J 19 J 22 J 24 J 29 F 1 F 7 F 12	St. Bonaventure# Wis-Milwaukee Dayton Central Florida at IIIChicago Saint Peter's at Louisville* UAB* at Cincinnati* at UNC Charlotte* Boston College DePaul* #21 Cincinnati* at Southern Miss* at Tulane* at DePaul* UNC Charlotte*	W W W W W U L L L W W L W W U	68-61 69-56 86-68 85-58 73-67 71-55 71-70 52-65 53-66 53-66 53-66 53-64 58-49 66-63 62-71 46-43 66-40 73-51 56-58
D 6 D 14 D 21 D 23 D 28 D 31 J 3 J 7 J 11 J 13 J 17 J 19 J 22 J 24 J 29 F 1 F 7 F 72 F 12 F 14	St. Bonaventure# WisMilwaukee Dayton Central Florida at IIIChicago Saint Peter's at Louisville* UAB* at Cincinnati* at UNC Charlotte* Boston College DePaul* #21 Cincinnati* at Southern Miss* at Southern Miss* at DePaul* UNC Charlotte* Houston*	W W W W W U L L L W W L W W U W	68-61 69-56 86-68 85-58 73-67 71-55 71-70 52-65 51-68 53-66 53-64 53-66 53-64 58-49 66-63 66-63 66-71 46-43 66-40 73-51 73-51 70-52
D 6 D 14 D 21 D 23 D 28 D 31 J 7 J 11 J 13 J 17 J 19 J 22 J 24 J 29 F 1 F 7 F 72 F 12 F 14 F 19	St. Bonaventure# WisMilwaukee Dayton Central Florida at IIIChicago Saint Peter's at Louisville* UAB* at Cincinnati* at UNC Charlotte* Boston College DePaul* #21 Cincinnati* at Southern Miss* at Southern Miss* at Southern Miss* at Tulane* at DePaul* UNC Charlotte* Houston* Louisville*	W W W W W L L L W W L W W U W W	68-61 69-56 86-68 85-58 73-67 71-55 71-70 52-65 51-68 53-66 54-64 58-49 66-63 62-71 46-43 66-40 73-51 56-58 70-52 57-52
D 6 D 14 D 21 D 23 D 31 J 7 J 11 J 13 J 17 J 12 J 22 J 24 J 29 F 1 F 7 F 12 F 14 F 7 F 12 F 14 F 19 F 22	St. Bonaventure# WisMilwaukee Dayton Central Florida at IIIChicago Saint Peter's at Louisville* UAB* at Cincinnati* at UNC Charlotte* Boston College DePaul* #21 Cincinnati* at Southern Miss* at Tulane* at DePaul* UNC Charlotte* Houston* Louisville* at South Florida*	W W W W W L L L L W W L W W L W U L	68-61 69-56 86-68 85-58 73-67 71-55 71-70 52-65 51-68 53-66 54-64 58-49 66-63 62-71 46-43 66-40 73-51 56-58 70-52 53-52 53-57
D 6 D 14 D 21 D 28 D 31 J 3 J 7 J 11 J 13 J 17 J 19 J 22 J 24 J 24 F 1 F 7 F 12 F 14 F 19 F 22 F 25	St. Bonaventure# Wis-Milwaukee Dayton Central Florida at IIIChicago Saint Peter's at Louisville* UAB* at Cincinnati* at UNC Charlotte* Boston College DePaul* #21 Cincinnati* at Southern Miss* at Tulane* at Southern Miss* at DePaul* UNC Charlotte* Houston* Louisville* at South Florida* at Saint Louis*	W W W W W L L L L W W L W W L L L U W W L L U W W L L L U W W W L L U W W W L U W W L L U W W U L L U W W U L L	68-61 69-56 86-68 85-58 73-67 71-55 71-70 52-65 51-68 53-66 53-66 54-64 58-49 66-63 62-71 46-43 66-40 73-51 56-58 70-52 57-52 53-57 65-67
D 6 D 14 D 21 D 23 D 28 D 31 J 3 J 7 J 11 J 13 J 17 J 19 J 22 J 24 J 29 F 1 F 7 F 12 F 14 F 19 F 25 F 28	St. Bonaventure# Wis-Milwaukee Dayton Central Florida at IIIChicago Saint Peter's at Louisville* UAB* at Cincinnati* at UNC Charlotte* Boston College DePaul* dt Southern Miss* at Southern Miss* at DePaul* UNC Charlotte* Houston* Louisville* at South Florida* at South Florida* at South Florida* at South Florida* at South Florida*	W W W W W L L L L W W L W W W L U L L	68-61 69-56 86-68 85-58 73-67 71-55 71-70 52-65 51-68 53-66 53-66 53-64 53-66 53-64 62-71 46-43 66-43 66-43 66-63 62-71 46-43 66-51 73-51 57-52 53-57 65-67 65-67
D 6 D 14 D 21 D 28 D 28 D 31 J 7 J 11 J 13 J 17 J 19 J 22 F 1 F 7 F 12 F 25 F 28 K 4	St. Bonaventure# WisMilwaukee Dayton Central Florida at IIIChicago Saint Peter's at Louisville* UAB* at Cincinnati* at UNC Charlotte* Boston College DePaul* #21 Cincinnati* at Southern Miss* at Southern Miss* at Southern Miss* at DePaul* UNC Charlotte* Houston* Louisville* at South Florida* at Saint Louis*	W W W W W L L L L W W L W W W L L L W	68-61 69-56 86-68 85-58 73-67 71-55 71-70 52-65 51-68 53-66 53-66 53-66 53-66 66-63 66-63 66-63 66-40 73-51 66-63 70-52 57-52 53-57 65-67 65-77 52-50
D 6 D 14 D 21 D 23 D 28 D 31 J 3 J 7 J 11 J 13 J 17 J 19 J 22 J 24 J 29 F 1 F 7 F 12 F 25 F 28 M 4 M 5	St. Bonaventure# WisMilwaukee Dayton Central Florida at IIIChicago Saint Peter's at Louisville* UAB* at Cincinnati* at UNC Charlotte* Boston College DePaul* #21 Cincinnati* at Southern Miss* at Southern Miss* at Southern Miss* at Southern Miss* at Southern Miss* at Southern Miss* at Souther Miss* at Souther Miss* at Souther Miss* at South Florida* at South Charlotte&	W W W W W L L L L W W L W W W L L L W L	68-61 69-56 86-68 85-58 73-67 71-55 71-70 52-65 51-68 53-66 54-64 58-49 66-63 54-64 58-49 66-40 73-51 56-58 56-51 70-52 53-57 65-67 52-50 55-63
D 6 D 14 D 21 D 28 D 28 D 31 J 7 J 11 J 13 J 17 J 19 J 22 F 1 F 7 F 12 F 25 F 28 K 4	St. Bonaventure# WisMilwaukee Dayton Central Florida at IIIChicago Saint Peter's at Louisville* UAB* at Cincinnati* at UNC Charlotte* Boston College DePaul* #21 Cincinnati* at Southern Miss* at Southern Miss* at Southern Miss* at Southern Miss* at Southern Miss* at Southern Miss* at Souther Miss* at Souther Miss* at Souther Miss* at South Florida* at South Charlotte&	W W W W W L L L L W W L W W W L L L W	68-61 69-56 86-68 85-58 73-67 71-55 71-70 52-65 51-68 53-66 53-66 53-66 53-66 66-63 66-63 66-63 66-40 73-51 66-63 70-52 57-52 53-57 65-67 65-77 52-50
D 6 D 14 D 21 D 28 D 28 D 31 J 7 J 11 J 13 J 17 J 19 J 22 J 24 J 29 F 1 F 7 F 7 F 12 F 14 F 19 F 225 F 28 M 4 M 5 M 11 M 16	St. Bonaventure# Wis-Milwaukee Dayton Central Florida at IIIChicago Saint Peter's at Louisville* UAB* at Cincinnati* at UNC Charlotte* Boston College DePaul* uNC Charlotte* #21 Cincinnati* at Southern Miss* at Southern Miss* at DePaul* UNC Charlotte* Houston* Louisville* at South Florida* at South Florida* Houston* Louisville* at South Florida* Memphis* DePaul& UNC Charlotte& Memphis* DePaul& UNC Charlotte, Creighton1 Auburn! OT	W W W W W L L L L W W L W W W L L L W L	68-61 69-56 86-68 85-58 73-67 71-55 71-70 52-65 51-68 53-66 54-64 58-49 66-63 54-64 58-49 66-40 73-51 56-58 56-51 70-52 53-57 65-67 52-50 55-63
D 6 D 14 D 21 D 28 D 28 D 31 J 7 J 11 J 13 J 17 J 19 J 22 J 24 J 29 F 1 F 7 F 7 F 12 F 14 F 19 F 225 F 28 M 4 M 5 M 11 M 16	St. Bonaventure# WisMilwaukee Dayton Central Florida at IIIChicago Saint Peter's at Louisville* UAB* at Cincinnati* at UNC Charlotte* Boston College DePaul* #21 Cincinnati* at Southern Miss* at Tulane* at DePaul* UNC Charlotte* Houston* Louisville* at South Florida* at Saint Louis* Memphis* DePaul& UNC Charlotte& Creighton!	W W W W W L L L L W W L W W W L L L W L W W W W W W W W W L L L W W L W W W L L L W L W W W L L L W L W W W W L W	68-61 69-56 86-68 85-58 73-67 71-55 51-68 54-64 53-66 54-64 58-49 66-63 62-71 46-43 66-40 73-51 56-58 70-52 53-57 65-77 52-50 55-63 80-68
D 6 D 14 D 21 D 23 D 28 D 31 J 3 J 7 J 11 J 13 J 17 J 19 J 22 J 24 J 29 F 1 F 7 F 12 F 14 F 19 F 22 F 28 M 4 M 5 M 11 M 16 M 18	St. Bonaventure# Wis-Milwaukee Dayton Central Florida at IIIChicago Saint Peter's at Louisville* UAB* at Cincinnati* at UNC Charlotte* Boston College DePaul* uNC Charlotte* #21 Cincinnati* at Southern Miss* at Southern Miss* at DePaul* UNC Charlotte* Houston* Louisville* at South Florida* at South Florida* Houston* Louisville* at South Florida* Memphis* DePaul& UNC Charlotte& Memphis* DePaul& UNC Charlotte, Creighton1 Auburn! OT	W W W W W U L L L W W L W W W L U W U L W W W U L L W W U L W W U L U W W U L W W U L W W U L W W U L W W U U W W W U U W W U U W W W U U W W W U U W W W U U W W W U U W W U U W W W U W W W U W W W U U W W W U W W U W W W U W W W U W W W U W W W U W W W U W W W U W W W U W W W U W W W U W W W U W W W U W W W U W W W U W W W U W	68-61 69-56 86-68 85-58 71-70 52-65 51-68 53-66 53-64 53-66 53-64 62-71 46-43 66-43 66-63 62-71 46-43 66-43 66-63 62-71 55-58 70-52 53-57 65-67 65-67 55-63 80-68 75-60
D 6 D 14 D 21 D 23 D 28 D 31 J 3 J 7 J 11 J 13 J 17 J 19 J 22 J 24 J 29 F 1 F 7 F 12 F 25 F 28 K M 4 M 11 M 16 M 18 #First	St. Bonaventure# WisMilwaukee Dayton Central Florida at IIIChicago Saint Peter's at Louisville* UAB* at Cincinnati* at UNC Charlotte* Boston College DePaul* di Cincinnati* at UNC Charlotte* Houston* t Tulane* at Southern Miss* at Southern Miss* at Southern Miss* at Southern Miss* at Southern Miss* at Southern Miss* at South Florida* at South Florida* at Saint Louis* di South Florida* at Saint Louis* di South Florida* at Saint Louis* di South Florida* di South Florida* di South Florida* di South Charlotte& Creighton! Auburn! OT at Minnesota@	W W W W W U L L L W W L W W W L U W U L W W W U L L W W U L W W U L U W W U L W W U L W W U L W W U L W W U U W W W U U W W U U W W W U U W W W U U W W W U U W W W U W W U U W W W U W W W U W W W U U W W W U W W W U W W W U W W W U W W W U W W W U W W W U W W W U W W W U W W W U W W W U W W W U W W W U W W W U W W W U W W W W W U W W W U W W W U W W W U W W W U W W W U W W W U W W W U W W W U W W W U W W W U W W W U W W W U W W W U W W W W U W W W U W W W U W W W U W W W U W W W U W W W U W W W U W W W U W W W U W W W U W W W U W W W U W W W U W W W U W W W U W W U W W W U W W W U W W W U W W W U W W W W W U W W W U W W W U W	68-61 69-56 86-68 85-58 71-70 52-65 51-68 53-66 53-64 53-66 53-64 62-71 46-43 66-43 66-63 62-71 46-43 66-43 66-63 62-71 55-58 70-52 53-57 65-67 65-67 55-63 80-68 75-60
D 6 D 14 D 21 D 23 D 28 D 31 J 3 J 7 J 11 J 13 J 17 J 19 J 22 J 24 J 29 F 1 F 7 F 12 F 28 F 28 F 28 M 4 M 5 M 11 M 16 M 18 Kirst Con	St. Bonaventure# WisMilwaukee Dayton Central Florida at IIIChicago Saint Peter's at Louisville* UAB* at Cincinnati* at UNC Charlotte* Boston College DePaul* #21 Cincinnati* at Southern Miss* at South Florida* at South Florida*	W W W W W W U L L L W W U W W U L L L W W U W W U L L W W W L L W W W L L W W W L L W W W L L W W W L W W W L W W W L W W W L W W W U U W W W U L W W W U L W W W U L W W W U L W W W U L W W W U L W W W U L W W W U L W W W U L W W W U L W W W U L W W W U L W W W U L W W W U L W W W U L W W W U L W W W U L W W W U L W W W U L W W W U U W W W U U W W W U U W W W U U W W W U U W W W U U W W W U U W W W U U W W U U W W W U U W W W U U W W W U U W U W U U W W U U W W U U W W U U W W U U W W U U W W U U W W U U W W U U W W U U W W U U W W U U W W U U W W U U W W U W U W W U W U W W U U W W U W U W U W W U W W U W U W W U W U W W U W W U W W U W U W W W U W W U W W U W W U W W W U W W U W W U W W U W W U W W W U W W U W W U W W W U W W W W U W W W W W U W	68-61 69-56 86-68 85-58 73-67 71-55 71-70 52-65 51-68 53-66 54-64 58-49 66-63 62-71 46-43 66-40 73-51 56-58 70-52 53-57 65-67 65-77 65-77 65-67 65-77 52-50 55-63 80-68 75-60 71-73
D 6 D 14 D 21 D 23 D 28 D 31 J 7 J 11 J 13 J 17 J 19 J 22 J 24 J 29 F 1 F 7 F 12 F 14 F 17 F 22 F 25 F 28 M 4 M 5 F 22 F 25 F 28 M 4 M 5 F 22 F 25 F 28 K 14 K 16 K 16 K 16 K 16 K 16 K 16 K 16 K 16	St. Bonaventure# Wis-Milwaukee Dayton Central Florida at IIIChicago Saint Peter's at Louisville* UAB* at Cincinnati* at UNC Charlotte* Boston College DePaul* #21 Cincinnati* otr Saint Louis* at Southern Miss* at Tulane* at DePaul* UNC Charlotte* Houston* Louisville* at Saint Louis* Memphis* DePaul& UNC Charlotte& Creighton! Auburn! OT at Minnesota@ Bank Classic (Milwaukee, V ference USA game ference USA game	W W W W W W W W U L L L U W W U L U W W W U L U W W W U L U W W U L U W W U U W W W U U W W W U U W W W U U W W W U U W W W U W	68-61 69-56 86-68 85-58 71-70 52-65 51-68 53-66 53-64 53-66 62-71 46-43 66-40 62-71 46-43 66-40 73-51 56-58 70-52 53-57 65-67 65-67 65-67 55-63 80-68 75-60 71-73 nati, Ohio)
D 6 D 14 D 21 D 23 D 28 D 31 J 3 J 7 J 11 J 13 J 17 J 19 J 22 J 24 J 29 F 1 F 7 F 12 F 14 F 19 F 22 F 28 M 4 M 5 M 11 M 16 M 18 #First	St. Bonaventure# WisMilwaukee Dayton Central Florida at IIIChicago Saint Peter's at Louisville* UAB* at Cincinnati* at UNC Charlotte* Boston College DePaul* dt Cincinnati* at Southern Miss* at Southern Miss* at DePaul* UNC Charlotte* Houston* Louisville* at South Florida* at Saint Louis* Memphis* DePaul& UNC Charlotte& Creighton! Auburn! OT at Minnesota@ Bank Classic (Milwaukee, V ference USA game ference USA Championship (onal Invitation Tournament (N	W W W W W W W W W W U L L L U W W U L U U W W U L U W W U U W W U U W W U U W W U U W W U W U W U W U W W U W U W W U W U W W U W U W W U W W U W W U W W U W W U W W U W W U W W U W W U W W U W W U W W W U W W W U W W W U W W U W W U W W W U W W W U W W W U W	68-61 69-56 86-68 85-58 73-67 71-55 71-70 52-65 53-66 53-66 53-64 53-64 53-64 53-64 62-71 46-43 66-40 73-51 56-58 70-52 57-52 53-57 65-67 65-67 65-67 52-50 55-63 80-68 72-50 71-73 80-68 75-60 71-73
D 6 D 14 D 21 D 23 D 28 D 31 J 3 J 17 J 11 J 13 J 17 J 19 J 22 J 24 J 29 F 1 F 7 F 12 F 14 F 19 F 22 F 25 F 28 M 4 M 5 M 18 #First *Con & &Con	St. Bonaventure# WisMilwaukee Dayton Central Florida at IIIChicago Saint Peter's at Louisville* UAB* at Cincinnati* at UNC Charlotte* Boston College DePaul* UNC Charlotte* HOUSTAN at Southern Miss* at South Florida* at South Charlotte& Creighton J Auburn! OT at Minnesota@ Bank Classic (Milwaukee, M ference USA game ference USA Championship (i ional Invitation Tournament (h	W W W W W W W W W W U L L L U W W U L U U W W U L U W W U U W W U U W W U U W W U U W W U W U W U W U W W U W U W W U W U W W U W U W W U W W U W W U W W U W W U W W U W W U W W U W W U W W U W W U W W W U W W W U W W W U W W U W W U W W W U W W W U W W W U W	68-61 69-56 86-68 85-58 73-67 71-55 71-70 52-65 53-66 53-66 53-64 53-64 53-64 53-64 62-71 46-43 66-40 73-51 56-58 70-52 57-52 53-57 65-67 65-67 65-67 52-50 55-63 80-68 72-50 71-73 80-68 75-60 71-73
D 6 D 14 D 21 D 23 D 28 D 31 J 3 J 7 J 11 J 13 J 17 J 19 J 22 J 24 J 29 F 1 F 7 F 12 F 14 F 19 F 22 F 28 M 4 M 5 M 11 M 16 M 18 #First	St. Bonaventure# WisMilwaukee Dayton Central Florida at IIIChicago Saint Peter's at Louisville* UAB* at Cincinnati* at UNC Charlotte* Boston College DePaul* UNC Charlotte* HOUSTAN at Southern Miss* at South Florida* at South Charlotte& Creighton J Auburn! OT at Minnesota@ Bank Classic (Milwaukee, M ference USA game ference USA Championship (i ional Invitation Tournament (h	W W W W W W W W W W U L L L U W W U L U U W W U L U W W U U W W U U W W U U W W U U W W U W U W U W U W W U W U W W U W U W W U W U W W U W W U W W U W W U W W U W W U W W U W W U W W U W W U W W U W W W U W W W U W W W U W W U W W U W W W U W W W U W W W U W	68-61 69-56 86-68 85-58 73-67 71-55 71-70 52-65 53-66 53-66 53-64 53-64 53-64 53-64 62-71 46-43 66-40 73-51 56-58 70-52 57-52 53-57 65-67 65-67 65-67 52-50 55-63 80-68 72-50 71-73 80-68 75-60 71-73
D 6 D 14 D 21 D 23 D 28 D 31 J 3 J 17 J 11 J 13 J 17 J 19 J 22 J 24 J 29 F 1 F 7 F 12 F 14 F 19 F 22 F 25 F 28 M 4 M 5 M 18 #First *Con & &Con	St. Bonaventure# WisMilwaukee Dayton Central Florida at IIIChicago Saint Peter's at Louisville* UAB* at Cincinnati* at UNC Charlotte* Boston College DePaul* UNC Charlotte* HOUSTAN at Southern Miss* at South Florida* at South Charlotte& Creighton J Auburn! OT at Minnesota@ Bank Classic (Milwaukee, M ference USA game ference USA Championship (i ional Invitation Tournament (h	W W W W W W W W W W U L L L U W W U L U U W W U L U W W U U W W U U W W U U W W U U W W U W U W U W U W W U W U W W U W U W W U W U W W U W W U W W U W W U W W U W W U W W U W W U W W U W W U W W U W W W U W W W U W W W U W W U W W U W W W U W W W U W W W U W	68-61 69-56 86-68 85-58 73-67 71-55 71-70 52-65 53-66 53-66 53-64 53-64 53-64 53-64 62-71 46-43 66-40 73-51 56-58 70-52 57-52 53-57 65-67 65-67 65-67 52-50 55-63 80-68 72-50 71-73 80-68 75-60 71-73
D 6 D 14 D 21 D 23 D 28 D 31 J 3 J 17 J 11 J 13 J 17 J 19 J 22 J 24 J 29 F 1 F 7 F 12 F 14 F 19 F 22 F 25 F 28 M 4 M 5 M 18 #First *Con & &Con	St. Bonaventure# WisMilwaukee Dayton Central Florida at IIIChicago Saint Peter's at Louisville* UAB* at Cincinnati* at UNC Charlotte* Boston College DePaul* UNC Charlotte* HOUSTAN at Southern Miss* at South Florida* at South Charlotte& Creighton J Auburn! OT at Minnesota@ Bank Classic (Milwaukee, M ference USA game ference USA Championship (i ional Invitation Tournament (h	W W W W W W W W W W U L L L U W W U L U U W W U L U W W U U W W U U W W U U W W U U W W U W U W U W U W W U W U W W U W U W W U W U W W U W W U W W U W W U W W U W W U W W U W W U W W U W W U W W U W W W U W W W U W W W U W W U W W U W W W U W W W U W W W U W	68-61 69-56 86-68 85-58 73-67 71-55 71-70 52-65 53-66 53-66 53-64 53-64 53-64 53-64 62-71 46-43 66-40 73-51 56-58 70-52 57-52 53-57 65-67 65-67 65-67 52-50 55-63 80-68 72-50 71-73 80-68 75-60 71-73
D 6 D 14 D 21 D 23 D 28 D 31 J 3 J 17 J 11 J 13 J 17 J 19 J 22 J 24 J 29 F 1 F 7 F 12 F 14 F 19 F 22 F 25 F 28 M 4 M 5 M 18 #First *Con & &Con	St. Bonaventure# WisMilwaukee Dayton Central Florida at IIIChicago Saint Peter's at Louisville* UAB* at Cincinnati* at UNC Charlotte* Boston College DePaul* UNC Charlotte* HOUSTAN at Southern Miss* at South Florida* at South Charlotte& Creighton J Auburn! OT at Minnesota@ Bank Classic (Milwaukee, M ference USA game ference USA Championship (i ional Invitation Tournament (h	W W W W W W W W W W U L L L U W W U L U U W W U L U W W U U W W U U W W U U W W U U W W U W U W U W U W W U W U W W U W U W W U W U W W U W W U W W U W W U W W U W W U W W U W W U W W U W W U W W U W W W U W W W U W W W U W W U W W U W W W U W W W U W W W U W	68-61 69-56 86-68 85-58 73-67 71-55 71-70 52-65 53-66 53-66 53-64 53-64 53-64 53-64 62-71 46-43 66-40 73-51 56-58 70-52 57-52 53-57 65-67 65-67 65-67 52-50 55-63 80-68 72-50 71-73 80-68 75-60 71-73
D 6 D 14 D 21 D 23 D 28 D 31 J 3 J 17 J 11 J 13 J 17 J 19 J 22 J 24 J 29 F 1 F 7 F 12 F 14 F 19 F 22 F 25 F 28 M 4 M 5 M 18 #First *Con & &Con	St. Bonaventure# WisMilwaukee Dayton Central Florida at IIIChicago Saint Peter's at Louisville* UAB* at Cincinnati* at UNC Charlotte* Boston College DePaul* UNC Charlotte* HOUSTAN at Southern Miss* at South Florida* at South Charlotte& Creighton J Auburn! OT at Minnesota@ Bank Classic (Milwaukee, M ference USA game ference USA Championship (i ional Invitation Tournament (h	W W W W W W W W W W U L L L U W W U L U U W W U L U W W U U W W U U W W U U W W U U W W U W U W U W U W W U W U W W U W U W W U W U W W U W W U W W U W W U W W U W W U W W U W W U W W U W W U W W U W W W U W W W U W W W U W W U W W U W W W U W W W U W W W U W	68-61 69-56 86-68 85-58 73-67 71-55 71-70 52-65 53-66 53-66 53-64 53-64 53-64 53-64 62-71 46-43 66-40 73-51 56-58 70-52 57-52 53-57 65-67 65-67 65-67 52-50 55-63 80-68 72-50 71-73 80-68 75-60 71-73

	8-99 (14-15; 6-10 n: Mike Deane	C-L	ISA)
Capta	ins: Mike Bargen, Jarrod Lo	ovette	
	g Scorer: Brian Wardle (12.3 p		
Leadin	g Rebounder: Mike Bargen (5	6.4 rpg	;)
N 14	at Boston College	w	70-49
N 16	Morgan State	W	70-49 85-51
N 19	#13 Oklahoma State#	L	54-57
N 20	Nicholls State#	Ŵ	51-48
	at Dayton	L	49-81
D 1	Northeastern%	w	82-68
D 4	Cornell&	w	68-51
D 5	Tulsa&	L	51-67
D 8	WisMilwaukee	W	77-56
D 13	South Florida*	L	63-75
D 19	Baylor	W	74-64
D 23	#20 Wisconsin	L	45-61
D 31	IIIChicago	W	61-58
J 4	at #3 Cincinnati*	L	56-75
J 6	at UAB* OT	L	66-73
J 9	at DePaul*	L	60-75
J 13	Louisville*	L	63-78
J 16	Saint Louis*	W	60-51
J 21	at UNC Charlotte*	L	61-67
J 24	DePaul*	W	62-46
J 28	Tulane*	W	65-59
J 30	at Saint Louis* OT	L	46-48
F 6	at Louisville*	L	77-81
F 10	#4 Cincinnati*	W	62-58
F 13	UNC Charlotte*	W	69-59
F 21	at Memphis*	L	79-81
F 24	Southern Miss*	L	50-59
F 27	at Houston*	W	65-62
M 3	Saint Louis%	L	52-59
	Stream Wireless Challenge (H	onolu	lu, Hawaii)
	vaukee Arena		
	& Gold Coca-Cola Classic (N	1ilwau	ıkee, Wis.)
	erence USA game		
IConfr			
COME	erence USA Tournament (Bir	ming	fidifi, Ald.)
		-	
	9-2000 (15-14; 8-	-	
199		-	
199 Natio	9-2000 (15-14; 8-8	-	
199 Nation Coach Capta	9-2000 (15-14; 8-4 nal Invitation Tournament 1: Tom Crean ins: John Cliff and Brian Wa	8 C-	
199 Nation Coach Capta Leadin	9-2000 (15-14; 8-4 nal Invitation Tournament I: Tom Crean ins: John Cliff and Brian Wa g Scorer: Brian Wardle (16.6	ardle	USA)
199 Nation Coach Capta Leadin	9-2000 (15-14; 8-4 nal Invitation Tournament 1: Tom Crean ins: John Cliff and Brian Wa	ardle	USA)
199 Nation Coach Capta Leadin Leadin	9-2000 (15-14; 8-4 nal Invitation Tournament I: Tom Crean Ins: John Cliff and Brian Wa g Scorer: Brian Wardle (16.6 p g Rebounder: Oluoma Nnam	ardle opg) aka (6	USA)
199 Nation Coach Capta Leadin Leadin N 20	9-2000 (15-14; 8-4 nal Invitation Tournament : Tom Crean ins: John Cliff and Brian Wa g Scorer: Brian Wardle (16.6 g Rebounder: Oluoma Nnam Chicago State	ardle opg) aka (6 W	USA) .7 rpg) 62-43
199 Nation Coach Capta Leadin Leadin N 20 N 23	9-2000 (15-14; 8-4 nal Invitation Tournament : Tom Crean ins: John Cliff and Brian Wa g Scorer: Brian Wardle (16.6 g g Rebounder: Oluoma Nnam Chicago State at Minnesota	ardle opg) aka (6 W L	USA) .7 rpg) 62-43 57-66
199 Nation Coach Capta Leadin Leadin N 20 N 23 N 27	9-2000 (15-14; 8-4 nal Invitation Tournament i: Tom Crean ins: John Cliff and Brian Wa g Scorer: Brian Wardle (16.6 g g Rebounder: Oluoma Nnam Chicago State at Minnesota Wofford	ardle opg) aka (6 U L W	USA) .7 rpg) 62-43 57-66 74-59
199 Nation Coach Capta Leadin Leadin N 20 N 23 N 27 D 3	9-2000 (15-14; 8-4 nal Invitation Tournament ins: John Cliff and Brian Wa g Scorer: Brian Wardle (16.6 g Rebounder: Oluoma Nnam Chicago State at Minnesota Wofford Western Michigan&	ardle opg) aka (6 W L W W	USA) .7 rpg) 62-43 57-66 74-59 76-69
199 Nation Coach Capta Leadin Leadin N 20 N 23 N 27 D 3 D 4	9-2000 (15-14; 8-3 nal Invitation Tournament : Tom Crean ins: John Cliff and Brian Wa g Scorer: Brian Wardle (16.6 g ig Rebounder: Oluoma Nnam Chicago State at Minnesota Wofford Western Michigan& Appalachian State&	ardle opg) aka (6 W L W W	USA) .7 rpg) 62-43 57-66 74-59 76-69 57-51
199 Nation Coach Capta Leadin Leadin N 20 N 23 N 27 D 3 D 4 D 7	9-2000 (15-14; 8-4 nal Invitation Tournament : Tom Crean ins: John Cliff and Brian Wa g Scorer: Brian Wardle (16.6 g g Rebounder: Oluoma Nnam Chicago State at Minnesota Wofford Western Michigan& Appalachian State& Dayton%	B C- ardle ppg) aka (6 W L W W W U W	USA) .7 rpg) 62-43 57-66 57-51 60-63
199 Nation Coach Capta Leadin Leadin N 20 N 23 N 27 D 3 D 4 D 7 D 11	9-2000 (15-14; 8-3 nal Invitation Tournament : Tom Crean ins: John Cliff and Brian Wa g Scorer: Brian Wardle (16.6 g g Rebounder: Oluoma Nnam Chicago State at Minnesota Wofford Western Michigan& Appalachian State& Dayton% at Baylor OT	B C- ardle opg) aka (6 W L W W U L L	USA) 62-43 57-66 74-59 76-69 57-51 60-63 68-72
199 Nation Coach Capta Leadin Leadin N 20 N 23 N 27 D 3 D 4 D 7 D 11 D 20	9-2000 (15-14; 8-4 nal Invitation Tournament ir: Tom Crean ins: John Cliff and Brian Wa g Scorer: Brian Wardle (16.6 g g Rebounder: Oluoma Nnam Chicago State at Minnesota Wofford Western Michigan& Appalachian State& Dayton% at Baylor OT Hampton	B C- ardle ppg) aka (6 W U W W W U L U W	USA) 62-43 57-66 74-59 76-69 57-51 60-63 68-72 67-52
199 Nation Coach Capta Leadin Leadin N 20 N 23 N 27 D 3 D 4 D 7 D 11 D 20 D 23	9-2000 (15-14; 8-4 nal Invitation Tournament ir: Tom Crean ins: John Cliff and Brian Wa g Scorer: Brian Wardle (16.6 g g Rebounder: Oluoma Nnam Chicago State at Minnesota Wofford Western Michigan& Appalachian State& Dayton% at Baylor Hampton at Wisconsin	B C- ardle ppg) aka (6 W L W W L L W L U W	USA) 62-43 57-66 74-59 76-69 57-51 60-63 68-72 67-52 74-86
199 Nation Coach Leadin Leadin N 20 N 23 N 27 D 3 D 4 D 7 D 11 D 20 D 23 D 29	9-2000 (15-14; 8-3 nal Invitation Tournament : Tom Crean ins: John Cliff and Brian Warg g Scorer: Brian Wardle (16.6 g ig Rebounder: Oluoma Nnam Chicago State at Minnesota Wofford Western Michigan& Appalachian State& Dayton% at Baylor OT Hampton at Wisconsin Coppin State%	B C- ardle ppg) aka (6 W L W W L L W L W U U W	USA) 62-43 57-66 74-59 76-69 57-51 60-63 68-72 67-52 67-52 67-52 67-52 67-52 63-55
199 Nation Coach Leadin Leadin N 20 N 23 N 27 D 3 D 4 D 7 D 11 D 20 D 23 D 23 D 29 J 2	9-2000 (15-14; 8-3 nal Invitation Tournament : Tom Crean ins: John Cliff and Brian Wa g Scorer: Brian Wardle (16.6 g g Rebounder: Oluoma Nnam Chicago State at Minnesota Wofford Western Michigan& Appalachian State& Dayton% at Baylor OT Hampton at Wisconsin Coppin State% Xavier	BC- ardle oppg) aka (6 W W U U U U U U W U U W U U W U U W W	USA) 62-43 57-66 74-59 76-69 57-51 60-63 68-72 67-52 74-86 63-55 63-55 65-63
199 Nation Coach Leadin Leadin N 20 N 23 N 27 D 3 D 4 D 7 D 11 D 20 D 23 D 29 J 2 J 5	9-2000 (15-14; 8-4 nal Invitation Tournament ir. Tom Crean ins: John Cliff and Brian Wa g Scorer: Brian Wardle (16.6 g g Rebounder: Oluoma Nnam Chicago State at Minnesota Wofford Western Michigan& Appalachian State& Dayton% at Baylor OT Hampton at Wisconsin Coppin State% Xavier Saint Louis*	B C- ardle ppg) aka (6 W U W W L L W L W U U W W U W W W W W	USA) 62-43 57-66 74-59 57-51 60-63 68-72 67-52 74-86 63-55 65-63 56-38
199 Nation Coach Leadin N 20 N 23 N 27 D 3 D 4 D 7 D 11 D 20 D 23 D 29 J 2 J 5 J 8	9-2000 (15-14; 8-4 nal Invitation Tournament ir: Tom Crean ins: John Cliff and Brian Wa g Scorer: Brian Wardle (16.6 g g Rebounder: Oluoma Nnam Chicago State at Minnesota Wofford Western Michigan& Appalachian State& Dayton% at Baylor OT Hampton at Wisconsin Coppin State% Xavier Saint Louis* at #3 Cincinnati*	B C- ardle opg) aaka (6 W U W W U U W U U W W U U W W U U U W U	USA) 62-43 57-66 74-59 76-69 57-51 60-63 68-72 67-52 74-86 63-52 74-86 63-53 56-53 84-8-67
1999 Nation Coachta Leadin Leadin Leadin N 20 N 23 N 27 D 4 D 7 D 11 D 20 D 23 D 29 J 2 J 5 J 8 J 12	9-2000 (15-14; 8-3 nal Invitation Tournament : Tom Crean ins: John Cliff and Brian Wa g Scorer: Brian Wardle (16.6 j g Rebounder: Oluoma Nnam Chicago State at Minnesota Wofford Western Michigan& Appalachian State& Dayton% at Baylor OT Hampton at Wisconsin Coppin State% Xavier Saint Louis* at #3 Cincinnati* at #19 DePaul*	B C- ardle opg) aaka (6 W U W W U U W U U W U U W U U W U U W W U U W W	USA) 62-43 57-66 74-59 57-51 60-63 68-72 67-52 74-86 63-55 65-63 56-38 48-67 69-60
1999 Nation Coachta Leadin N 20 N 23 N 27 D 3 D 4 D 7 D 11 D 20 D 23 D 29 J 2 J 5 J 8 J 12 J 15	9-2000 (15-14; 8-4 nal Invitation Tournament : Tom Crean ins: John Cliff and Brian Wa g Scorer: Brian Wardle (16.6 g g Rebounder: Oluoma Nnam Chicago State at Minnesota Wofford Western Michigan& Appalachian State& Dayton% at Baylor OT Hampton at Wisconsin Coppin State% Xavier Saint Louis* at #19 DePaul* #25 Louisville* OT	B C- ardle oppg) aka (6 W U U W W U L U W W U L W W W U U W W W W	USA) 62-43 57-66 74-59 76-69 57-51 60-63 68-72 67-52 74-86 63-55 65-63 56-38 48-67 69-60 66-64
199 Nation Coacht Leadin Leadin N 20 N 23 N 27 D 3 D 4 D 7 D 11 D 20 D 23 D 29 J 2 J 5 J 8 J 12 J 15 J 19	9-2000 (15-14; 8-3 nal Invitation Tournament : Tom Crean ins: John Cliff and Brian Wa g Scorer: Brian Wardle (16.6 g g Rebounder: Oluoma Nnam Chicago State at Minnesota Wofford Western Michigan& Appalachian State& Dayton% at Baylor OT Hampton at Wisconsin Coppin State% Xavier Saint Louis* at #19 DePaul* #25 Louisville* OT UNC Charlotte*	B C- ardle oppg) aaka (6 W U U W W U L U W W U L W W W U U W W W W	USA) 62-43 57-66 74-59 76-69 57-51 60-63 68-72 67-52 74-86 63-55 65-63 56-38 48-67 69-60 66-64 65-55
199 Nation Coacha Leadin Leadin D 23 D 4 D 7 D 11 D 20 D 23 D 29 J 2 J 5 J 8 J 12 J 15 J 19 J 23	9-2000 (15-14; 8-4 nal Invitation Tournament : Tom Crean ins: John Cliff and Brian Wa g Scorer: Brian Wardle (16.6 g g Rebounder: Oluoma Nnam Chicago State at Minnesota Wofford Western Michigan& Appalachian State& Dayton% at Baylor OT Hampton at Wisconsin Coppin State% Xavier Saint Louis* at #19 DePaul* #25 Louisville* OT	B C- ardle oppg) aka (6 W U U W W U L U W W U L W W W U U W W W W	USA) 62-43 57-66 74-59 76-69 57-51 60-63 68-72 67-52 74-86 63-65 65-63 56-38 48-67 69-60 66-64 65-55 60-72
199 Nation Coach Leadin Leadin N 20 N 23 N 27 D 3 D 4 D 7 D 11 D 20 D 23 D 29 J 2 J 5 J 8 J 12 J 15 J 19 J 23 J 23 J 22 J 23 J 22	9-2000 (15-14; 8-3 nal Invitation Tournament : Tom Crean ins: John Cliff and Brian Wa g Scorer: Brian Wardle (16.6 g ig Rebounder: Oluoma Nnam Chicago State at Minnesota Wofford Western Michigan& Appalachian State& Dayton% at Baylor OT Hampton at Wisconsin Coppin State% Xavier Saint Louis* at #19 DePaul* #25 Louisville* OT UNC Charlotte* #1 Cincinnati* at Saint Louis*	B C- ardle ppg) aka (f W W W U U W W U U W W U U W W U U W W W U U W W W U U W W U U W W U U U W W U	USA) 62-43 57-66 74-59 76-69 57-51 60-63 68-72 67-52 74-86 63-55 65-63 848-67 69-60 66-64 65-55 60-72 52-67
199 Nation Coach Leadin Leadin N 20 N 23 N 27 D 3 D 4 D 7 D 111 D 20 D 23 D 29 J 2 J 5 J 8 J 12 J 15 J 19 J 23 J 26 J 29 J 22	9-2000 (15-14; 8-3 nal Invitation Tournament : Tom Crean ins: John Cliff and Brian Wa g Scorer: Brian Wardle (16.6 g g Rebounder: Oluoma Nnam Chicago State at Minnesota Wofford Western Michigan& Appalachian State& Dayton% at Baylor OT Hampton at Wisconsin Coppin State% Xavier Saint Louis* at #30 DePaul* #25 Louisville* UNC Charlotte* #1 Cincinnati* at Saint Louis* at UNC Charlotte*	8 C- ardle ppg) aka (6 W L W W U U W W U U W W U U W W W U L W W W U L U W W U L U U U L L L	USA) 62-43 57-66 74-59 76-69 75-51 60-63 68-72 67-52 67-52 63-55 63-63 56-38 48-67 69-60 66-64 65-55 60-72 52-67 54-60
1999 Nation Coach Leadin Leadin N 20 N 23 N 27 D 3 D 4 D 7 D 11 D 20 D 29 J 2 J 5 J 12 J 15 J 12 J 15 J 12 J 15 J 12 J 15 J 23 J 29 F 2	9-2000 (15-14; 8-3 nal Invitation Tournament : Tom Crean ins: John Cliff and Brian Wa g Scorer: Brian Wardle (16.6 g g Rebounder: Oluoma Nnam Chicago State at Minnesota Wofford Western Michigan& Appalachian State& Dayton% at Baylor OT Hampton at Wisconsin Coppin State% Xavier Saint Louis* at #19 DePaul* #25 Louisville* OT UNC Charlotte* #1 Cincinnati* at UNC Charlotte* at Saint Louis* at UNC Charlotte* at Southern Miss.*	B C- ardle ppg) aka (f W W W U U W W U U W W U U W W U U W W U U U W W U L U W W U L U W U U U U	USA) 62-43 57-66 74-59 76-69 57-51 60-63 68-72 67-52 74-86 63-55 65-63 56-38 48-67 69-60 66-64 65-55 60-72 52-67 54-60 79-67
199 Nation Coach Leadin Leadin N 20 N 23 N 27 D 3 D 4 D 7 D 111 D 20 D 23 D 29 J 2 J 5 J 8 J 12 J 15 J 19 J 23 J 26 J 29 J 22	9-2000 (15-14; 8-3 nal Invitation Tournament :: Tom Crean ins: John Cliff and Brian Wa g Scorer: Brian Wardle (16.6 g g Rebounder: Oluoma Nnam Chicago State at Minnesota Wofford Western Michigan& Appalachian State& Dayton% at Baylor OT Hampton at Wisconsin Coppin State% Xavier Saint Louis* at #19 DePaul* #25 Louisville* OT UNC Charlotte* #1 Cincinnati* at UNC Charlotte* at Southern Miss.* Houston*	8 C- ardle ppg) aaka (6 W U W W U U W W U U W W W U U W W W U U U W W W U U U W W W U U U W W W U U W W W W U U W W W W U U W W W W U U W	USA) 62-43 57-66 74-59 76-69 57-51 60-63 68-72 67-52 74-86 63-55 65-63 56-63 56-38 48-67 69-60 66-64 65-55 60-72 52-67 54-60 79-67 65-61
1999 Nation Coach Leadin N 20 N 23 D 4 D 7 D 10 D 20 D 23 D 29 J 2 J 5 J 8 J 12 J 15 J 19 J 23 J 23 J 23 J 26 J 29 F 2 F 5 F 13	9-2000 (15-14; 8-3 nal Invitation Tournament :: Tom Crean ins: John Cliff and Brian Wa g Scorer: Brian Wardle (16.6 g g Rebounder: Oluoma Nnam Chicago State at Minnesota Wofford Western Michigan& Appalachian State& Dayton% at Baylor OT Hampton at Wisconsin Coppin State% Xavier Saint Louis* at #3 Cincinnati* at #19 DePaul* #25 Louisville* OT UNC Charlotte* #1 Cincinnati* at Saint Louis* at Southern Miss.* Houston* at Louisville*	8 C- ardle opg) aka (6 W W W W U W W W U U W W W U U W W U U W W U U U W W U U W W U U W W U U W W U U W W U U W W U U W W U U W W U U W W U W W U U W W U U W U U W U U W U U W U	USA) 62-43 57-66 74-59 76-69 57-51 60-63 68-72 74-86 63-55 65-63 848-67 69-60 66-64 65-55 50-72 52-67 52-67 52-67 54-60 79-67 65-61 64-76
1999 Nation Coach Leadin N 20 N 23 N 27 D 3 D 4 D 7 D 11 D 20 D 23 D 29 J 2 J 5 J 10 J 20 J 20 J 2 J 5 J 12 J 12 J 12 J 12 J 23 J 26 J 29 F 5 F 5 F 13 F 16	9-2000 (15-14; 8-3 nal Invitation Tournament : Tom Crean ins: John Cliff and Brian Wa g Scorer: Brian Wardle (16.6 g ig Rebounder: Oluoma Nnam Chicago State at Minnesota Wofford Western Michigan& Appalachian State& Dayton% at Baylor OT Hampton at Wisconsin Coppin State% Xavier saint Louis* at #19 DePaul* #25 Louisville* OT UNC Charlotte* at UNC Charlotte* at UNC Charlotte* at Saint Louis* at UNC Charlotte* at Southern Miss.* Houston* at Louisville* DePaul*	8 C- ardle opg) aka (6 W W W W U U W W W U U W W W U U W W U U U W W U	USA) 62-43 57-66 74-59 57-51 60-63 68-72 67-52 74-86 63-55 65-63 56-38 56-38 48-67 69-60 66-64 65-55 60-72 52-67 54-60 79-67 54-60 79-67 54-60 79-67 55-61 64-76 35-55
1999 Nation Coach Leadin N 20 N 23 N 27 D 3 D 4 D 7 D 11 D 20 D 23 D 29 J 2 J 5 J 8 J 12 J 15 J 19 J 23 J 26 J 29 F 2 F 5 F 13 F 16 F 24	9-2000 (15-14; 8-3 nal Invitation Tournament : Tom Crean ins: John Cliff and Brian Warg g Scorer: Brian Wardle (16.6 g g Rebounder: Oluoma Nnam Chicago State at Minnesota Wofford Western Michigan& Appalachian State& Dayton% at Baylor OT Hampton at Wisconsin Coppin State% Xavier Saint Louis* at #30 Charlotte* at #30 Charlotte* #125 Louisville* OT UNC Charlotte* at Saint Louis* at UNC Charlotte* at Southern Miss.* Houston* at Louisville* DePaul* at South Florida*	BC- ardle popp) aka (f W W W W U U W W W U U W W W U L W W W U L U W W U L U W W U L U W W U L W W W U L W W W W	USA) 62-43 57-66 74-59 76-69 57-51 60-63 68-72 67-52 63-55 63-55 63-55 63-63 848-67 69-60 66-64 65-55 60-72 52-67 52-67 52-67 52-67 52-67 52-67 52-67 52-67 52-67 52-67 52-67 53-55 61-60
199 Nation Coach Leadin N 20 N 23 N 27 D 3 D 4 D 7 D 11 D 20 D 29 J 2 J 5 J 12 J 15 J 15 J 15 J 15 J 15 J 15 J 15 J 15	9-2000 (15-14; 8-3 nal Invitation Tournament : Tom Crean ins: John Cliff and Brian Wa g Scorer: Brian Wardle (16.6 g g Rebounder: Oluoma Nnam Chicago State at Minnesota Wofford Western Michigan& Appalachian State& Dayton% at Baylor OT Hampton at Wisconsin Coppin State% Xavier Saint Louis* at #19 DePaul* at Southern Miss.* Houston* at Louisville* or Louisville* at South Florida* Memphis*	8 C- ardle opp) aka (6 W L W W U L W W U L W W U L W W L L W W W L L	USA) 62-43 57-66 74-59 76-69 57-51 60-63 68-72 67-52 67-52 67-52 63-55 65-63 56-63 56-63 848-67 69-60 66-64 65-55 60-72 52-67 54-60 79-67 65-61 64-76 35-55 61-60 49-53
199 Nation Coach Leadin N 20 N 23 D 4 D 7 D 10 D 20 D 23 D 29 J 2 J 5 J 8 J 12 J 15 J 19 J 23 J 23 J 23 J 26 J 29 F 2 F 5 F 13 F 16 F 24 F 26 M 1	9-2000 (15-14; 8-3 nal Invitation Tournament :: Tom Crean ins: John Cliff and Brian Wa g Scorer: Brian Wardle (16.6 g g Rebounder: Oluoma Nnam Chicago State at Minnesota Wofford Western Michigan& Appalachian State& Dayton% at Baylor OT Hampton at Wisconsin Coppin State% Xavier Saint Louis* at #3 Cincinnati* at #19 DePaul* #25 Louisville* DEPaul* at Saint Louis* at UNC Charlotte* at Southern Miss.* Houston* at Louisville* DePaul* at South Florida* Memphis* UAB*	BC- ardle oppg) aka (f WUWWUUWWWUUWWUUWWWUUWWUUWWUUWWUUWWUUUWWUUUWWUUUWWUUUWWUUUWWUUUWWUUUU	USA) 62-43 57-66 74-59 76-69 57-51 60-63 68-72 74-86 63-55 65-63 84-76 56-38 48-67 69-60 66-64 65-55 56-38 48-67 69-60 66-61 65-55 65-61 64-76 35-55 61-60 49-53 68-58
199 Nation Coach Leadin N 20 N 23 D 3 D 4 D 7 D 11 D 20 D 23 D 29 J 2 J 5 J 12 J 12 J 12 J 12 J 12 J 23 J 26 J 29 F 2 F 13 F 16 F 24 F 26 F 13 F 16 F 24 F 24 F 24 M 1 M 4	9-2000 (15-14; 8-3 nal Invitation Tournament : Tom Crean ins: John Cliff and Brian Wa g Scorer: Brian Wardle (16.6 g ig Rebounder: Oluoma Nnam Chicago State at Minnesota Wofford Western Michigan& Appalachian State& Dayton% at Baylor OT Hampton at Wisconsin Coppin State% Xavier Saint Louis* at #3 Cincinnati* at #19 DePaul* #25 Louisville* OT UNC Charlotte* #1 Cincinnati* at Saint Louis* at Southern Miss.* Houston* at Louisville* DePaul* at South Florida* Memphis* UAB* at Tulane*	8 C- ardle opp) aka (6 W L W W U L W W U L W W U L W W L L W W W L L	USA) 62-43 57-66 74-59 57-51 60-63 68-72 67-52 74-86 63-55 65-63 848-67 69-60 66-64 65-55 60-72 52-67 54-60 79-67 52-67 54-60 79-67 53-55 61-60 49-53 68-58 68-58 68-73
1999 Nation Coach Leadin N 20 N 23 N 27 D 3 D 4 D 7 D 11 D 20 D 23 J 2 J 2 J 5 J 8 J 12 J 12 J 12 J 12 J 12 J 12 J 12 J 12	9-2000 (15-14; 8-3 nal Invitation Tournament : Tom Crean ins: John Cliff and Brian Wa g Scorer: Brian Wardle (16.6 g g Rebounder: Oluoma Nnam Chicago State at Minnesota Wofford Western Michigan& Appalachian State& Dayton% at Baylor OT Hampton at Wisconsin Coppin State% Xavier Saint Louis* at #30 DePaul* #25 Louisville* OT UNC Charlotte* at Saint Louis* at UNC Charlotte* at Southern Miss.* Houston* at Louisville* DePaul* at South Florida* Memphis* UAB* at Tulane* vs Houston!	8 C- ardle oppe) aka (f W L W W W L L W W W U L W W W U L W W U L W U L W U L W U L W U L W U L W U L W U L W U U W U U W U U W U U W U U W U U W U U W U U W U U W U U W U U W U U W U U W U U W U U W U	USA) 62-43 57-66 74-59 76-69 57-51 60-63 68-72 74-86 63-55 65-63 84-76 56-38 48-67 69-60 66-64 65-55 56-38 48-67 69-60 66-61 65-55 65-61 64-76 35-55 61-60 49-53 68-58
1999 Nation Coach Leadin N 20 N 23 N 27 D 3 D 4 D 7 D 11 D 20 D 29 J 2 J 5 J 12 J 12 J 12 J 15 J 12 J 12 J 12 J 12 J 23 F 5 F 13 F 16 F 24 F 26 M 1 M 4 M 8 M 15	9-2000 (15-14; 8-3 nal Invitation Tournament : Tom Crean ins: John Cliff and Brian Wa g Scorer: Brian Wardle (16.6 g ig Rebounder: Oluoma Nnam Chicago State at Minnesota Wofford Western Michigan& Appalachian State& Dayton% at Baylor OT Hampton at Wisconsin Coppin State% Xavier Saint Louis* at #3 Cincinnati* at #19 DePaul* #25 Louisville* OT UNC Charlotte* #1 Cincinnati* at Saint Louis* at Souther Miss.* Houston* at Louisville* DePaul* at South Florida* Memphis* UAB* at Tulane*	BC- ardle pppg) WLWWWLLWWWULWWWULWWWULWWWULWWWULWWWULLWWUU WWWLLWWWULLWWUUUWUUU	USA) 62-43 57-66 74-59 76-69 75-51 60-63 68-72 67-52 67-52 67-52 63-55 63-63 56-38 48-67 69-60 66-64 65-55 60-72 52-67 54-60 79-67 65-61 64-76 35-55 61-60 49-53 68-58 68-73 75-77
1999 Nation Coach Leadin N 20 N 23 N 27 D 3 D 4 D 7 D 11 D 20 D 29 J 2 J 5 J 12 J 15 J 19 J 23 J 20 F 5 F 13 F 16 F 24 F 26 M 1 M 4 M 8 M 15 &	9-2000 (15-14; 8-3 nal Invitation Tournament :: Tom Crean ins: John Cliff and Brian Wa g Scorer: Brian Wardle (16.6 g g Rebounder: Oluoma Nnam Chicago State at Minnesota Wofford Western Michigan& Appalachian State& Dayton% at Baylor OT Hampton at Wisconsin Coppin State% Xavier Saint Louis* at #19 DePaul* #25 Louisville* OT UNC Charlotte* #1 Cincinnati* at Southern Miss.* Houston* at Louisville* DePaul* at South Florida* Memphis* UAB* at Tulane* vs Houston! at Xavier\$	BC- ardle pppg) WLWWWLLWWWULWWWULWWWULWWWULWWWULWWWULLWWUU WWWLLWWWULLWWUUUWUUU	USA) 62-43 57-66 74-59 76-69 75-51 60-63 68-72 67-52 67-52 67-52 63-55 63-63 56-38 48-67 69-60 66-64 65-55 60-72 52-67 54-60 79-67 65-61 64-76 35-55 61-60 49-53 68-58 68-73 75-77

*- Conference USA game !- Conference USA Tournament \$-National Invitation Tournament

2000-01 (15-14; 9-7 C-USA) Coach: Tom Crean **Captains: Brian Wardle** Leading Scorer: Brian Wardle (18.8 ppg) Leading Rebounder: Odartey Blankson (5.5 rpg) N 14 South Alabama! L 54-67 W 68-64 N 20 Massachusetts D 1 Centenary& W 66-47 D 2 Cal State Northridge& w 69-66 D 7 Minnesota% OT L 59-61 D 9 Arkansas-Little Rock 48-46 w 59-75 D 16 at Xavier L W 78-66 D 20 Western Carolina D 23 #16 Wisconsin L 47-52 D 30 at Dayton 60-61 L J 6 , at DePaul* w 69-49 J 10 Cincinnati* W 47-44 J 13 at #9 North Carolina 54-84 L J 17 South Florida* w 72-68 J 20 Charlotte* L 71-74 J 24 at Saint Louis* W 73-64 J 27 Tulane* W 82-57 J 30 Southern Miss* L 65-78 F 2 at Memphis* W 71-65 F 8 at Louisville* L 65-75 F 11 Saint Louis* W 75-69 F 14 at UAB* L 66-72 F 18 at Cincinnati* OT W 66-63 F 22 DePaul* W 82-64 зот Louisville* F 24 L 74-77 F 28 at Houston* L 64-66 M 3 at Charlotte* 62-85 1 vs Tulane\$ W 72-67 M 7 M 8 vs Memphis\$ L 64-71 ! Preseason NIT

& Blue and Gold Coca-Cola Classic % U.S. Cellular Arena

\$ C-USA Tournament (Louisville, Ky.)

2001-02 (26-7; 13-3 C-USA)

NCAA East Regional Coach: Tom Crean Captains: Jon Harris, Olouma Nnamaka Leading Scorer: Dwyane Wade (17.8 ppg) Leading Rebounder: Dwyane Wade (6.6 rpg)

N17	Loyola (III.)	W	80-70
N18	Chicago State	W	102-49
N21	vs. Tennessee!	W	85-74
N23	vs. #20 Indiana!	W	50-49
N24	vs. Gonzaga	W	72-63
N30	Texas Southern&	W	76-40
D1	Sam Houston State&	W	77-58
D5	Dayton	W	73-51
D8	Fordham	W	79-55
D19	ArkPine Bluff	W	100-49
D22	at Wisconsin	L	73-86
D29	at #25 Wake Forest	L	59-64
J2	Morris Brown%	W	85-38
J5	at Charlotte*	L	68-76
J9	at Louisville*	W	75-71
J12	Saint Louis*	W	61-53
J15	UAB*	W	67-59
J19	at DePaul*	W	87-68
J23	TCU*	W	83-72
J26	at Saint Louis*	W	55-38
J29	at Tulane*	W	68-66
F2	#4 Cincinnati*	W	74-60
F6	East Carolina*	W	70-58
F9	at Southern Miss*	W	72-58
F16	Louisville*	W	75-63
F19	Charlotte*	W	66-52
F22	at #4 Cincinnati*	L	62-63
F26	at East Carolina*	L	46-51
M1	DePaul*	W	72-53



M 7	vs Louisville^	W	84-76
M8	vs Houston^	w	85-73
M9	vs #5 Cincinnati^	L	63-77
M4	vs Tulsa\$	L	69-71
	rs/Safeway Great Alaska Sho	-	
	norage, Alaska)		
	e and Gold Coca-Cola Classic	(Mila	
	5. Cellular Arena	(101110)	aukeej
	ISA Game		
	ISA Tournament (Cincinnati	Ohio	3
	AA Tournament (Saint Louis		
ŞINC		, 1010.	,
200	0 0 2 / 7 6. 14 7 /	~ 1 10	
	02-03 (27-6; 14-2 (-03	Ај
	A Final Four		
	A Regular-Season Champio	ns	
	h: Tom Crean		
	ains: Dwyane Wade		
	ng Scorer: Dwyane Wade (21.		
Leadi	ng Rebounder: Robert Jackson	n (7.5 i	rpg)
N15	vs Villanova@	w	73-61
N22	Coppin State&	Ŵ	64-46
N22	Texas-San Antonio&	Ŵ	80-68
N26	Eastern Illinois	W	97-74
D2	at Notre Dame	-	71-92
D7	Appalachian State	w	
D14	Wisconsin	w	63-54
D21	Elon	w	89-57
D28 D30	Grambling at East Carolina*	L	105-74 70-73
J4		L	
J4 J7	at Dayton OT at Saint Louis*	W	85-92 60-54
J7 J11	South Florida*	W	96-63
J11 J14	at Tulane*	w	96-63 85-73
J14 J18	at Charlotte*	w	67-64
J18 J25	DePaul*	Ŵ	67-64 72-51
J25 J29	East Carolina*	Ŵ	80-48
F1	at Cincinnati*	Ŵ	80-48 82-76
F5	Saint Louis*	Ŵ	68-64
F9	#14 Wake Forest	Ŵ	68-61
F12	at DePaul*	Ŵ	73-60
F12	#2 Louisville*	L	70-73
F20	Charlotte*	Ŵ	75-67
F20	at TCU*	Ŵ	79-68
F2Z F27	at #11 Louisville*	w	79-08
г27 M1	UAB*	w	98-87
M8	Cincinnati*	w	70-61
1410	Circiniau	v v	10-01

D7	Appalachian State	5	w	101-78
D14	Wisconsin		W	63-54
D21	Elon		W	89-57
D28	Grambling		W	105-74
D30	at East Carolina*		L	70-73
J4	at Dayton	OT	L	85-92
J7	at Saint Louis*		W	60-54
J11	South Florida*		W	96-63
J14	at Tulane*		W	85-73
J18	at Charlotte*		W	67-64
J25	DePaul*		W	72-51
J29	East Carolina*		W	80-48
F1	at Cincinnati*		W	82-76
F5	Saint Louis*		W	68-64
F9	#14 Wake Forest		W	68-61
F12	at DePaul*		W	73-60
F15	#2 Louisville*		L	70-73
F20	Charlotte*		W	75-67
F22	at TCU*		W	79-68
F27	at #11 Louisville*		W	78-73
M1	UAB*		W	98-87
M8	Cincinnati*		W	70-61
M13	vs. UAB^		L	76-83
M20	vs. Holy Cross%		W	72-68
M22	vs. #24 Missouri%	OT	W	101-92
M27	vs. #4 Pittsburgh#		W	77-74
M29	vs. #1 Kentucky#		W	83-69
A5	vs. #6 Kansas\$		L	61-94
@ Co	aches vs. Cancer Class	ic (Ne	w Yo	ork)
& Pep	si Blue and Gold Class	sic (Mi	lwau	ukee)
* C-U	SA Game			
^ C-U	SA Tournament (Louis	ville, k	(ent	.)
% NC	AA Tournament (India	napoli	s, In	d.)
# NC/	A Tournament (Minn	eapoli	s, M	inn.)
\$ NC/	A National Semifinals	(New	Orle	eans, La.)

2003-04 (19-12; 8-8 C-USA)

NIT Quarterfinals Coach: Tom Crean Captains: Travis Diener, Scott Merritt Leading Scorer: Travis Diener (18.8 ppg) Leading Rebounder: Scott Merritt (7.1 rpg)

N 13	St. John's!	W	52-45
N 21	Savannah State@	W	79-41
N 22	Valparaiso@	W	75-70
N 24	North Michigan	W	73-60
D 1	#23 Notre Dame	W	71-58
D 5	Grambling	W	71-55
D 13	at #9 Arizona	L	75-85
D 15	Canisius	W	68-65
D 20	at #22 Wisconsin	L	59-63
D 22	Florida A&M	W	83-63
D 29	Sacred Heart	W	77-72
J 7	at Houston*	W	65-52
J 10	Saint Louis*	W	61-59

	J 14	#10 Cincinnati*		L	73-85	200	5-06 (20-
	J 16	vs Southern Miss*#		L	61-83		Oakland Bra
	J 20	at Charlotte*		L	76-84		1: Tom Crean
ļ	J 24	DePaul*		W	70-62		ins: Steve No
	J 31	at #4 Louisville*		W	77-70		ng Scorer: Steve
ļ	F 3	TCU*		L	79-85		ng Rebounder:
	F 7	at DePaul*		L	78-84		
ļ	F 14	Memphis*		L	71-89	N18	Rice!
	F 18	at Saint Louis*		L	54-58	N19	Winthrop
ļ	F 21	T ulane*		W	81-69	N24	Eastern W
ļ	F 26	at South Florida*		W	70-63	N25	Oral Robe
	F 28	at UAB*		L	69-87	N26	South Car
	M 3 M 6	East Carolina* #25 Louisville*		W	77-73 81-80	N30	at Nebraska
		#25 Louisville* vs TCU\$		L	81-80 62-64	D3	South Dal
	M 10 M 15	Vs TCUŞ Toledo%		W	62-64 87-72	D7	Valparaiso
	M 23	Boise State%		W		D10	at Wisconsir
		at Iowa State%		L	69-77	D17	San Franc
		hes vs. Cancer Classsic	(Nev			D19	Oakland
		isi Blue and Gold Class				D22	Delaware
ļ		h Center (Green Bay, V			,	D28	Lewis #2 Conno
		A Tournament (Cincin		Ohio)	J3 J7	#2 Conne Cincinnat
ļ		ional Invitation Tourna				J7 J11	at Seton Hal
						J11 J14	at seton Hai at #16 West
ļ	200	4-05 (19-12, 7-	.9 C	-119	A)	J14 J17	at DePaul
ļ		rst Round	50	55		J20	Notre Dar
		: Tom Crean				J25	DePaul
		ins: Travis Diener, Ma	rcus I	acksr	on. Todd	J28	at #12 Pittsb
	Towns				,	F1	St. John's
ļ		ig Scorer: Travis Diene	r (19.7	7 ppg	;)	F4	at #4Villano
		g Rebounder: Marcus Ja				F12	at Rutgers
ļ		-				F16	#17 Georg
	N 14	Western Carolina [^]		W	75-64	F18	#9 Pittsbu
	N 15	Illinois State [^]		W	60-32	F25	at Notre Dar
	N 16	Air Force^		W	69-65	M1	at Louisville
ļ	N 19	Sam Houston State	e!	W		M4	Providenc
	N 20	Kent State!		W	66-61	M9	vs #23 Geor
	N 27	at Oakland		W	95-87	M16	
	D 1	Delaware State		W	66-60		si Blue & Gold
ļ	D 7	South Dakota State	e	W	76-60		at Alaska Shoo
	D 11	#22 Wisconsin		W	63-54		EAST Tourna
	D 18	#15 Arizona		L	43-48	% NC	AA Tourname
ļ	D 21	Nebraska		W	81-62		a a= /- ·
ļ	D 29	Coppin State		W	65-55		6-07 (24-
	J 2	IPFW at Tulano*		W	91-57		East Region
	J 8 J 13	at Tulane*		W	82-68		n: Tom Crean
ļ	J 13 J 15	at Memphis* USF*		L W	68-78 66-64		ins: Dan Fitzg
ļ	J 15 J 20	at DePaul*		L	72-85		ey Matthews,
	J 20 J 22	Charlotte*		L	66-76		ng Scorer: Do
	J 22	at #12 Louisville*		L	52-99	Leadi	ng Rebounde
ļ	J 29		от	Ŵ	55-51	NIAO	100.11
	F 2	UAB*		L	63-86	N10	Hillsdale
	F 5	Southern Miss*		Ŵ	81-72	N13	Idaho Sta
ļ	F 9	at TCU*		L	62-63	N14	Detroit^
ļ	F 12		ОТ	W	71-69	N18 N20	Eastern N vs Texas Tec
	F 17	#12 Louisville*		L	61-64	N20	vs Texas Tec vs #9 Duke^
	F 20	DePaul*		W	67-57	N21	at Valparaiso
ļ	F 24	at #24 Cincinnati*		L	68-80	D1	Northwes
ļ	M 2	Houston*		W	76-55	D2	North Dal
	M 5	Saint Louis*		L	39-51	D5	Delaware
ļ	M 9		ОТ	L	57-60	D9	#11 Wisco
ļ	M 14	Western Michigan	%	L	40-54	D16	MdBalti
		Classic (Milwaukee)				D19	Oakland
		i Blue & Gold Classic (I				D22	Morgan S
ļ		SA Tournament (Mem			.)	D30	Savannah
ļ	% Nat	ional Invitation Tourna	ament			J4	at Providence
						J7	Syracuse*
						J10	at #24 Conn
ļ						J13	#13 West
ļ						J15	at Louisville
						J21	at #6 Pittsbu
ļ						J24	Seton Hal
ļ						J28	at USF*
						F3	Providence
ļ						F7	Rutgers*
ļ						F10	at #23 Geor
						F14	at DePaul*
						F17	Louisville ³
						F19	Villanova

ing Scorer: Steve Novak (1 ng Rebounder: Marcus Jacks			M15 ! Pep ^ CB
Rice!	W	82-65	& BI0
Winthrop!	L	64-71	% NC
Eastern Washington^	W	83-73	
Oral Roberts [^]	W	73-70	
South Carolina [^] O	тw	92-89	
at Nebraska	L	74-84	
South Dakota State	W	87-52	
Valparaiso	W	64-59	
at Wisconsin	L	63-77	
San Francisco	W	61-48	
Oakland	W	90-69	
Delaware State	W	60-48	
Lewis	W	88-40	
#2 Connecticut	W	94-79	
Cincinnati	L	66-70	
at Seton Hall	W	67-63	
at #16 West Virginia	L	85-104	
at DePaul	W	82-79	
Notre Dame	W	67-65	
DePaul	W	62-47	
at #12 Pittsburgh	L	77-71	
St. John's	W	81-61	
at #4Villanova	L	67-72	
at Rutgers	L	84-91	
#17 Georgetown	W	57-51	
#9 Pittsburgh	W	84-82	
at Notre Dame	W	80-72	
at Louisville OT	L	60-67	
Providence	W	88-78	
vs #23 Georgetown&	L	62-59	
vs Alabama%	L	90-85	
si Blue & Gold Classic (Mil	waukee	e)	
eat Alaska Shootout (Ancho	orage, A	Alaska)	
G EAST Tournament (New '	York, N	.Y.)	

Pepsi Blue & Gold Classic (IVIIIWaukee)
Great Alaska Shootout (Anchorage, Alaska)
BIG EAST Tournament (New York, N.Y.)
6 NCAA Tournament (San Diego, Calif.)

-10, 10-6 BIG EAST)

gerald, Dominic James, Jerel McNeal ominic James (14.9 ppg) er: Ousmane Barro (6.9 rpg)

N10	Hillsdale	W	77-66
N13	Idaho State^ OT	W	59-56
N14	Detroit [^]	W	87-45
N18	Eastern Michigan	W	95-62
N20	vs Texas Tech^	W	87-72
N21	vs #9 Duke^	W	73-62
N27	at Valparaiso	W	65-62
D1	Northwestern State!	W	83-67
D2	North Dakota State!	L	60-64
D5	Delaware State	W	65-48
D9	#11 Wisconsin	L	66-70
D16	MdBaltimore County	W	68-46
D19	Oakland	W	80-62
D22	Morgan State	W	77-57
D30	Savannah State	W	69-51
4	at Providence*	L	59-74
7	Syracuse*	L	58-70
10	at #24 Connecticut*	W	73-69
13	#13 West Virginia*	W	81-63
15	at Louisville*	W	74-65
21	at #6 Pittsburgh* OT	W	77-74
24	Seton Hall*	W	89-76
28	at USF*	W	70-68
-3	Providence*	W	69-62
-7	Rutgers*	W	67-47
-10	at #23 Georgetown*	L	58-76
-14	at DePaul*	L	67-72
-17	Louisville*	L	59-61
-19	Villanova*	W	80-67

24	at Notre Dame*	L	73-85
V 13	#12 Pittsburgh*	W	75-71
v17	vs St. John's&	W	76-67
N8	vs #13 Pittsburgh&	L	79-89
V15	vs Michigan State%	L	49-61

Pepsi Blue & Gold Classic (Milwaukee)

CBE Classic (Kansas City, Mo.) BIG EAST Tournament (New York, N.Y.)

NCAA Tournament (San Diego, Calif.)

149

YEAR-BY-YEAR RECORDS

Season	Record	Pct.	Home	Away	Neutral	Season	Record	Pct.	Home	Away	Neutral
1916-17	8-3	82.7	3-1	5-2	0-0	1963-64	5-21	19.2	4-11	1-10	0-0
1917-18	4-6	40.0	3-2	1-4	0-0	1964-65	8-18	30.7	7-7	1-11	0-0
1918-19			ames			1965-66	14-12	53.8	11-4	2-8	1-0
1919-20	9-3	75.0	5-1	4-2	0-0	1966-67	21-9	70.0	13-2	5-6	3-1
1920-21	14-3	82.3	6-1	8-2	0-0	1967-68	23-6	79.3	14-1	5-3	4-2
1921-22	15-5	75.0	1-1	14-4	0-0	1968-69	24-5	82.7	15-0	7-4	2-1
1922-23	19-2	90.4	13-0	6-2	0-0	1969-70	26-3	89.6	16-0	6-3	4-0
1923-24	10-10	50.0	9-4	1-6	0-0	1970-71	28-1	96.5	15-0	11-0	2-1
1924-25	8-11	42.1	6-6	2-5	0-0	1971-72	25-4	86.2	16-0	8-2	1-2
1925-26	8-13	38.0	5-5	3-8	0-0	1972-73	25-4	86.2	14-1	9-2	2-1
1926-27	5-10	33.3	4-5	1-5	0-0	1973-74	26-5	83.8	14-1	8-3	4-1
1927-28	7-11	38.8	4-5 5-4	2-7	0-0	1974-75	23-4	85.1	13-2	10-1	4-1 0-1
1927-28	8-8	50.0	5-3	3-5	0-0	1975-76	23-4 27-2	93.1	15-0	10-1	2-1
					0-0 0-0					10-1 9-2	2-1 5-0
1929-30	11-12	47.8	8-4 7 5	3-8		1976-77	25-7	78.1	11-5 17 0		
1930-31	11-7	61.1	7-5	4-2	0-0	1977-78	24-4	85.7	17-0	7-3	0-1
1931-32	11-8	57.8	7-2	4-6	0-0	1978-79	22-7	75.8	14-2	7-4	1-1
1932-33	14-3	82.3	9-2	5-1	0-0	1979-80	18-9	66.6	12-4	6-4	1-1
1933-34	15-4	78.9	12-0	3-4	0-0	1980-81	20-11	64.5	12-4	6-5	2-2
1934-35	11-7	61.1	8-3	3-4	0-0	1981-82	23-9	71.8	12-4	8-3	3-2
1935-36	7-12	36.8	5-7	2-5	0-0	1982-83	19-10	63.3	14-2	5-7	0-1
1936-37	8-8	50.0	5-3	3-5	0-0	1983-84	17-13	56.6	13-3	3-10	1-0
1937-38	14-5	73.6	7-1	7-4	0-0	1984-85	20-11	64.5	14-3	6-7	0-1
1938-39	12-5	70.5	7-0	5-5	0-0	1985-86	19-11	63.3	13-4	6-7	0-0
1939-40	7-9	43.7	5-4	2-5	0-0	1986-87	16-13	55.1	12-4	4-9	0-0
1940-41	2-13	13.3	2-5	0-8	0-0	1987-88	10-18	35.7	9-7	1-11	0-0
1941-42	6-11	54.4	5-2	1-8	0-1	1988-89	13-15	46.4	10-7	2-8	1-0
1942-43	9-10	47.3	6-4	3-6	0-0	1989-90	15-14	51.7	11-5	4-8	0-1
1943-44	8-6	57.1	4-3	4-3	0-0	1990-91	11-18	37.9	8-7	3-10	0-1
1944-45	7-10	41.1	5-4	2-6	0-0	1991-92	16-13	55.2	13-5	2-7	1-1
1945-46	11-7	61.1	9-1	2-6	0-0	1992-93	20-8	71.4	13-3	7-3	0-2
1946-47	9-14	39.1	7-6	2-8	0-0	1993-94	24-9	72.7	13-3	8-4	3-2
1947-48	9-15	37.5	7-7	2-8	0-0	1994-95	21-12	63.6	13-6	7-4	1-2
1948-49	8-13	38.0	6-5	2-8	0-0	1995-96	23-8	74.2	16-0	5-5	2-3
1949-50	6-17	26.0	6-5	0-12	0-0	1996-97	22-9	71.0	12-4	6-4	4-1
1950-51	8-14	36.3	6-5	2-9	0-0	1997-98	20-11	64.5	13-5	6-5	1-1
1951-52	12-14	46.1	6-7	3-7	3-0	1998-99	14-15	48.3	11-5	2-8	1-2
1952-53	13-11	54.1	8-3	5-8	0-0	1999-00	15-14	48.5 51.7	12-4	2-8 3-9	0-1
1953-54	11-15	42.3	8-7	3-8	0-0	2000-01	15-14	51.7	10-6	3-5 4-7	1-1
1953-54	24-3	88.8	12-1	10-1	2-1	2000-01	13-14 26-7	78.8	16-0	4-7 5-5	5-2
		88.8 54.1	12-1	2-3	2-1 1-4	2001-02	26-7 27-6	78.8 81.8		5-5 7-3	5-2 5-2
1955-56	13-11								15-1		
1956-57	10-15	40.0	8-4	1-9	1-2	2003-04	19-12	61.3	15-3	3-8	1-1
1957-58	11-11	50.0	7-4	3-6	1-1	2004-05	19-12	61.3	15-6	4-5	0-1
1958-59	23-6	79.3	14-0	8-4	1-2	2005-06	20-11	64.5	14-2	3-7	3-2
1959-60	13-12	52.0	10-4	3-8	0-0	2006-07	24-10	70.6	16-4	6-4	2-2
1960-61	16-11	59.2	11-2	4-6	1-3	TOTALS	1372-858		891-299	400-497	81-62
1961-62	15-11	57.6	11-3	4-8	0-0		61.5		74.9	44.5	56.6
1962-63	20-9	68.9	13-2	5-6	2-1						

ALL FOR ONE.



YEAR-BY-YEAR STATISTICS (SINCE 1948-49)

Season	G	Pts.	Avg.	FG-FGA	FG%	3FG-3FGA	3FG%	FT-FTA	FT%	Reb.	Avg.	Asts.	Tos.	Blks.	Stls.
1948-49	21	1201	57.2	422				357-542	.659						
1949-50	23	1315	57.2	491-1691	.290			333-531	.627						
1950-51	22	1216	55.3	452-1565	.289			312-479	.651	821	37.3	192			
1951-52	26	1661	63.9	627	200			381-565	.674						
1952-53	24	1820	75.8	645-1673	.386			530-775	.684	1059	40.7				
1953-54 1954-55	26	1965 2273	75.6	688-1933 791-2094	.356 .378			589-847 691-983	.695 .703	1058 1396	40.7 51.7				
1954-55 1955-56	27 24	1808	84.2 75.3	662-1742	.378			484-732	.705	1223	51.7				
1955-50	24	1797	71.9	655-1816	.361			484-732	.656	1225	49.0				
1957-58	22	1614	73.4	615-1615	.381			384-572	.671	961	43.7				
1958-59	29	2126	73.3	839-2071	.405			448-702	.638	1651	56.9				
1959-60	25	1795	71.8	719-1775	.405			357-539	.662	1109	44.4				
1960-61	27	2098	77.7	836-2045	.409			426-649	.656	1238	45.9				
1961-62	26	1933	74.3	760-1782	.426			413-640	.645	1230	47.3				
1962-63	29	2167	74.7	875-2018	.433			417-628	.664	1416	48.8				
1963-64	26	1921	73.9	795-1961	.405			331-554	.597	1264	48.6				
1964-65	26	1706	65.6	614-1716	.358			478-710	.673	1274	49.0				
1965-66	26	2084	80.2	768-1863	.412			548-782	.701	1281	49.3				
1966-67	30	2307	76.9	853-1865	.457			601-850	.707	1287	42.9				
1967-68	29	2186	75.4	812-1734	.468			562-831	.676	1246	43.0	255			
1968-69	29	2168	74.8	830-1897	.438			508-821	.619	1374	47.4	320			
1969-70	29	2251	77.6	878-1835	.478			495-850	.582	1364	47.0	341			
1970-71	29	2369	81.7	941-2001	.470			487-773	.630	1470	50.7	447			
1971-72 1972-73	29 29	2179 2109	75.1 72.7	848-1892 859-1933	.448 .444			483-706 391-558	.684 .701	1312	45.2	416 507			
1972-75	29 31	2109	70.7	932-2088	.444			329-469	.701	1307 1268	45.1 40.9	481			
1973-74	27	1978	73.3	801-1734	.440			446-573	.778	1208	40.9	431			
1975-76	29	2154	74.3	908-1958	.464			338-458	.738	1138	39.2	450			
1976-77	32	2256	70.5	905-1916	.472			446-573	.778	1170	36.6	432			
1977-78	28	2054	73.4	846-1637	.517			362-490	.739	979	35.0	478			
1978-79	29	2065	71.2	840-1688	.498			385-534	.721	1068	36.8	495			
1979-80	27	2057	76.2	869-1798	.483			319-469	.680	977	36.2	427	396	70	245
1980-81	31	2321	74.9	953-1867	.510			416-581	.761	1042	33.6	525	495	114	275
1981-82	32	2236	69.9	914-1964	.465			408-623	.655	1176	36.8	530	461	140	282
1982-83	29	2010	69.3	821-1796	.457			368-539	.683	1038	35.8	470	407	114	304
1983-84	30	2018	67.3	806-1674	.481			406-612	.663	1034	34.5	487	490	127	267
1984-85	31	2056	66.3	831-1752	.474			394-593	.664	1008	32.5	473	414	122	243
1985-86 1986-87	30	2188	72.9	876-1913	.458	00.224	276	436-617	.707	1119	37.3	497	411	113	268
1986-87	29 28	2113 1894	72.9	805-1691 715-1565	.476	88-234 108-302	.376 .358	415-562 355-526	.738 .675	1003 916	34.6 32.7	474	440 471	70 108	248 226
1987-88	28	2076	67.6 74.1	809-1554	.457 .521	108-302	.453	351-538	.652	875	31.3	450 453	471	98	205
1989-90	29	2129	73.4	770-1626	.474	118-319	.370	471-626	.752	1011	34.9	411	400	124	158
1990-91		2120	73.1	776-1627	.477	172-433	.397	396-559	.708	1094	37.7	507	535	156	109
1991-92		2007	69.2	732-1512	.484	111-289	.384	432-636	.679	1021	35.2	474	414	120	173
1992-93	28	2067	73.8	730-1518	.481	131-328	.399	476-641	.743	1032	36.9	507	383	122	180
1993-94	33	2298	69.6	819-1818	.450	204-525	.389	456-674	.677	1312	39.8	580	433	198	164
1994-95	33	2339	70.9	796-1943	.410	246-703	.350	501-791	.633	1330	40.3	498	449	169	219
1995-96	31	2259	72.9	792-1820	.435	215-599	.359	460-644	.714	1223	39.5	461	420	166	166
1996-97	31	2109	68.0	750-1704	.440	191-564	.339	418-658	.635	1206	38.9	448	464	180	227
1997-98	31	2024	65.3	716-1746	.410	199-647	.308	393-579	.679	1214	39.2	399	482	123	211
1998-99	29	1823	62.9	631-1592	.396	188-519	.362	373-563	.663	1081	37.3	341	471	107	205
1999-00	29	1820	62.8	668-1590	.420	179-512	.350	305-472	.646	1070	36.9	360	452	44	166
2000-01	29	1902	65.6	651-1516	.429	140-409	.342	460-646	.712	989	34.1	325	396	67	144
2001-02	33	2413	73.1	871-1841	.473	173-456	.379	498-720	.692	1170	35.5	462	455	113	279
2002-03 2003-04	33 21	2589 2207	78.5	901-1871	.482	202-508	.398	585-759	.771	1208	36.6	533 397	438	117	198
2003-04 2004-05	31 31	2207	71.2	733-1714 694-1636	.428	231-574	.402	510-683 451-635	.747	1110	35.8		448 449	76 88	178 131
2004-05	31	2325	67.1 75.0	830-1823	.424 .455	241-656 263-663	.367 .397	402-549	.710 .732	1144 1112	36.9 35.9	424 482	449 458	88 94	235
2005-08		2323	71.9	851-1951	.435	203-003	.333	402-349 524-783	.669	1251	36.8	482	496	115	295
2000-07	5-	2445	11.5	031 1331	.430	217 051	.555	524705	.005	1231	50.0	475	450	115	255

ALL-TIME SERIES RECORDS

A__

TTFO

Α	
Abilene Christian	1-0
Air Force	16-5
Alabama	0-2
UAB	
American	1-0
American-Puerto Rico	1-0
Appalachian State	3-0
Aquinas	2-0
Arizona	1-3
Arizona State	2-0
Arkansas	0-1
Arkansas-Little Rock	2-0
Arkansas-Pine Bluff	1-0
Armour Tech	3-1
Army	1-0
Auburn	2-0
Augustana	3-0
Austin Peay	1-1

UR

B_

1-0
1-1
1-0
5-0
1-0
1-0
2-1
15-7
10-15
2-2
2-0
14-13

C_

C	
Cal State-Bakersfield	1-0
Cal State-Long Beach	4-2
Cal State-Northridge	1-0
Cal State-Sacramento .	1-0
Canisius	4-1
Carleton	2-0
Carroll	13-2
Case Western Reserve .	2-0
Centenary	2-0
Central Florida	1-0
Charleston	1-0
Charleston Southern	1-0
Charlotte	10-13
Chicago	15-4
Chicago State	5-0
Cincinnati	15-24
Clemson	2-1
Cleveland State	2-1
Coastal Carolina	1-0
Colorado	3-1

Concordia (Mo.)1-0
Concordia (Wis.)1-0
Connecticut2-0
Coppin State4-0
Cornell1-0
Creighton48-28

D___

Dartmouth	2-0
Davidson	1-1
Dayton	21-13
Delaware	1-0
Delaware State	4-0
Denver	3-1
DePaul	61-43
DePauw	2-3
Detroit	61-27
Drake	17-5
Duke	2-4
Duquesne	3-2

E____

East Carolina	4-2
East Tennessee State	3-0
Eastern Illinois	1-0
Eastern Kentucky	1-0
Eastern Michigan	2-0
Eastern Montana	1-0
Eastern Washington	1-0
Elon	1-0
Evansville	4-5

F

Fairleigh Dickinson	1-0
Florida	2-0
Florida A&M	2-0
Florida State	2-1
Fordham	11-1
Franklin	0-2
Fresno State	1-0
Furman	1-0

G

Georgetown	2-3
Georgia	1-0
Georgia Tech	3-3
Gonzaga	1-1
Grambling	2-0
Grinnell	5-3

Н	
Hamline	
Hampton	1-0
Hartford	3-0
Hillsdale	1-0
Holy Cross	4-0
Houston	8-4

Idaho State	1-0
Illinois	5-9
UIC	3-1
Illinois-State	1-0
Illinois Wesleyan	1-1
Indiana	2-7
Indiana State	1-0
IPFW	1-0
lona	5-1
lowa	.7-10
Iowa State	5-3

J____

Jacksonville	1-0
John Carroll	2-1

К____

Kansas1-6	
Kansas State3-7	
Kent State2-1	
Kentucky6-7	

L___

La Salle	1-1
Lawrence	22-7
Lehigh	3-0
Lewis	1-0
Long Island	0-1
Loras	3-0
LaLafayette	6-2
LSU	1-0
Louisiana Tech	2-0
Louisville	24-35
Loyola (III.)	46-35
Loyola (La.)	5-0
Loyola-Marymount	2-1

M_

Maine3-1
Manhattan5-0
Marshall3-1
Maryland-Baltimore County3-0
Massachusetts2-0
McNeese State2-0
Memphis12-14

Mercer	0-2
Miami (Fla.)	2-2
Miami (Ohio)	6-1
Michigan	5-13
Michigan State	
Millikin	
Milton	6-0
Minnesota	14-19
Missouri	4-4
Missouri State	0-1
Mississippi Valley State	2-0
Monmouth	
Montana State	1-1
Morgan State	5-0
Morris Brown	
Murray State	
,	•

N_

• •	
Navy	1-0
Nebraska	4-4
Nevada	2-0
UNLV	2-2
New Mexico State	2-1
New York	
Niagara	3-0
Nicholls State	1-0
North Carolina	
North Carolina A&T	1-0
UNC Wilmington	1-0
North Carolina State	
North Dakota	4-0
North Dakota State	
North Texas	3-0
Northeast Louisiana	
Northeastern	1-0
Northeastern Illinois .	1-0
Northern Illinois	5-2
Northern Michigan	9-0
Northwestern	14-15
Northwestern College	0-1
Northwestern State	1-0
Notre Dame	32-76

0_

Oakland3-0Ohio3-0Ohio State4-5Oklahoma City2-1Oklahoma State0-4Old Dominion2-0Oral Roberts2-1Oregon1-0Oregon State0-2



P

Pacific1-	0
Penn State3-	
Pittsburgh5-	4
Portland4-	0
Prairie View A&M4-	0
Princeton0-	-1
Providence4-	4
Purdue0-	8

R___

Regis	1-0
Rhode Island	0-1
Rice	3-1
Richmond	2-0
Ripon	14-3
Rutgers	1-1

S__

St. Ambrose	
St. Bonaventure	4-3
St. Francis (N.Y.)	1-0
St. John's (Minn.)	5-0
St. John's (N.Y.)	
St. Joseph's (Ind.)	1-0
St. Leo	
Saint Louis	
St. Mary's (Calif.)	
St. Mary's (Minn.)	3-0
St. Norbert	
Saint Peter's	1-0
St. Thomas (Fla.)	
St. Thomas (Minn.)	
St. Viator	
Sacred Heart	
Sam Houston State	3-0
San Diego State	
San Francisco	
San Jose State	
Santa Clara	
Savannah State	
Seton Hall	
South Alabama	
South Carolina	
South Dakota	
South Dakota State	
USF	
Southern Illinois	
Southern Miss	
Springfield	
Stanford	
Stetson	
Syracuse	

Т___

Tampa	1-0
Temple	0-2

Tennessee	4-2
Tennessee Tech	1-0
Texas	1-0
Texas A&M	1-1
Texas-San Antonio	1-0
TCU	2-4
UTEP	1-0
Texas-Pan American	0-1
Texas Southern	2-0
Texas Tech	1-0
Toledo	8-3
Tulane	16-3
Tulsa	1-2


U	
UCLA	
US International	1-0
Utah	1-1
Utica	1-0

V___

Valparaiso	21-5
Vanderbilt	3-1
Vermont	1-0
Villanova	4-6
Virginia	1-3
Virginia Commonwealth	0-2
Virginia Tech	5-4

W

•••	
Wake Forest	5-7
Washington	2-0
Washington (Mo.)	1-1
Washington State	0-1
Wayne State	6-1
West Virginia	3-2
Western Carolina	3-0
Western Illinois	1-0
Western Kentucky	1-0
Western Michigan	21-8
Wichita State	4-3
Winthrop	0-1
Wisconsin	
WisGreen Bay	
WisMilwaukee	34-0
WisOshkosh	8-0
WisStout	1-0
WisWhitewater	2-0
Wofford	1-0



153

MU VS. NATIONALLY RANKED OPPONENTS

Jan. 29, 1949	#13 Loyola (III.) 74, at Marquette 59	Jan. 28, 1961	at #3 Bradley 84, Marquette 68
Feb. 14, 1949	#14 Bowling Green 59, at Marquette 56	Jan. 31, 1961	#2 St. Bonaventure 92, at Marquette 63
Jan. 7, 1950	at #10 Minnesota 74, Marquette 38	Dec. 15, 1961	at #8 Kansas State 80, Marguette 64
Feb. 4, 1950	at #16 Notre Dame 79, Marquette 61	Jan. 8, 1963	#2 Loyola (III.) 87, at Marquette 68
Dec. 31, 1951	#2 Illinois 68, Marguette 57	Feb. 12, 1963	at #2 Loyola (III.) 92, Marquette 90 (OT)
March 1, 1952	at #5 Saint Louis 98, Marquette 63	Jan. 8, 1964	#3 Loyola 96, at Marquette 80
Dec. 31, 1952	at Marquette 70, #9 Minnesota 59	Feb. 1, 1964	at #7 Wichita State 100, Marquette 63
Jan. 10, 1953	at #1 Kansas State 88, Marquette 72	Feb. 12, 1964	#10 DePaul 72, at Marquette 69
Dec. 23, 1953	at #8 Minnesota 91, Marquette 73	Feb. 26, 1964	#8 Villanova 87, at Marquette 64
Feb. 25, 1954	at #6 Notre Dame 79, Marguette 66	Dec. 8, 1964	at #6 Minnesota 78, Marquette 59
March 6, 1954	#5 Notre Dame 79, at Marquette 68	Dec. 18, 1964	#5 UCLA 61, at Marquette 51
Dec. 31, 1954	at Marquette 66, #13 Louisville 62		(Milwaukee Classic - Milwaukee, Wis.)
Jan. 12, 1955	Marquette 82, at #20 Louisville 78	Jan. 30, 1965	at Marquette 78, #7 St. John's (N.Y.) 50
March 11, 1955	#8 Marquette 79, #2 Kentucky 71	March 6, 1965	#9 Villanova 73, at Marquette 69
	(NCAA Tournament - Evanston, III.)	Dec. 22, 1965	at Marquette 95, #8 Wichita State 76
March 12, 1955	#5 Iowa 86, #8 Marquette 81	Feb. 5, 1966	at #5 Loyola (III.) 85, Marquette 84
101011 22, 2000	(NCAA Tournament - Evanston, III.)	Dec. 29, 1967	#2 Houston 77, Marguette 65
Dec. 16, 1955	#1 San Francisco 65, Marquette 58	200.23, 230,	(Rainbow Classic - Honolulu, Hawaii)
200, 20, 2000	(DePaul Invitational, Chicago, III.)	March 15, 1968	#5 Kentucky 107, Marguette 89
Dec. 17, 1955	Marquette 83, #6 Duquesne 59		(NCAA Tournament - Lexington, Ky.)
2001 27, 2000	(DePaul Invitational - Chicago, Ill.)	Jan. 4, 1969	at Marquette 85, #7 Detroit 71
Dec. 29, 1955	#7 Utah 89, Marquette 84	March 13, 1969	#14 Marquette 81, #7 Kentucky 74
Dec. 25, 1555	(Sugar Bowl Invitational - New Orleans, La.)	1111111 20, 2000	(NCAA Tournament - Madison, Wis.)
Dec. 30, 1955	#19 Alabama 77, Marquette 75	March 15, 1969	#6 Purdue 75, #14 Marguette 73 (OT)
Dec. 30, 1999	(Sugar Bowl Invitational - New Orleans, La.)	1111111 20, 2000	(NCAA Tournament - Madison, Wis.)
Dec. 15, 1956	#4 Louisville 75, at Marquette 68	Jan. 12, 1971	at #2 Marquette 71, #9 Notre Dame 66
Dec. 28, 1956	at #11 Oklahoma City 63, Marquette 58	Feb. 25, 1971	#2 Marquette 85, at #11 Fordham 80 (OT)
500.20, 1550	(All-College Tournament - Oklahoma City, Okla.)	March 13, 1971	#2 Marquette 62, #20 Miami (Ohio) 47
Feb. 6, 1957	at Marquette 81, #14 Canisius 80	1111111120, 2072	(NCAA Tournament - South Bend, Ind.)
Feb. 9, 1957	at #8 Bradley 85, Marquette 65	March 18, 1971	#10 Ohio State 60, #2 Marquette 59
Feb. 13, 1957	at #8 Louisville 99, Marquette 79		(NCAA Tournament - Athens, Ga.)
Dec. 14, 1957	at Marquette 78, #15 Notre Dame 64	March 20, 1971	
Dec. 22, 1958	at Marquette 86, #9 Xavier (Ohio) 71	1111111 20, 2072	(NCAA Tournament - Athens, Ga.)
Jan. 31, 1959	at #12 Marquette 66, #17 Louisville 62	Dec. 11, 1971	at #2 Marquette 81, #9 Michigan 52
	#7 Michigan State 74, #20 Marquette 69	Dec. 28, 1971	at #2 Marquette 74, #17 Marshall 72
101011 20, 2000	(NCAA Tournament - Evanston, III.)	200, 20, 20, 2	(Milwaukee Classic - Milwaukee, Wis.)
March 14, 1959	#2 Kentucky 98, #20 Marquette 69	Jan. 9, 1972	#2 Marquette 72, at #11 South Carolina 71
10101114, 1999	(NCAA Tournament - Evanston, III.)		#18 Kentucky 85, #7 Marquette 69
Jan. 12, 1960	#20 Detroit 89, at Marquette 85	March 10, 1972	(NCAA Tournament - Dayton, Ohio)
Jan. 30, 1960	#2 Bradley 62, at Marquette 59 (OT)	March 18, 1972	#11 Minnesota 77, #7 Marquette 72
Feb. 3, 1960	at #14 Detroit 65, Marquette 58	March 10, 1972	(NCAA Tournament - Dayton, Ohio)
Feb. 20, 1960	at #14 St. Bonaventure 74, Marquette 70	Dec. 5, 1972	at #5 Marquette 56, #14 Tennessee 30
Dec. 13, 1960	at Marquette 83, #16 Wichita State 79	Dec. 9, 1972	at #5 Marquette 72, #11 Memphis State 69
Dec. 13, 1960 Dec. 17, 1960	at Marquette 96, #19 Wichita State 79 at Marquette 96, #19 Illinois 87	Jan. 16, 1972	at #6 Minnesota 64, #7 Marquette 53
Dec. 30, 1960	#6 Duke 86, at Marguette 73	March 3, 1973	at #4 Cal State-Long Beach 76, #5 Marquette 66
200, 1900	(Dixie Classic Tournament - Raleigh, N.C.)	March 15, 1973	#6 Indiana 75, #5 Marquette 69
Jan. 7, 1961	#4 Louisville 84, at Marquette 63	March 15, 1975	(NCAA Tournament - Nashville, Tenn.)
Juli, 7, 1301	THE LOUISVILLE 04, AL MAIQUELLE US		(New Fournament Nashville, Feilin)



March 17, 1973	#5 Marquette 88, #19 Austin Peay 73	Feb. 24, 1979	at #20 DePaul 61, #9 Marquette 60
	(NCAA Tournament - Nashville, Tenn.)	March 15, 1979	#6 DePaul 62, #10 Marquette 56
Dec. 28, 1973	at #6 Marquette 76, #12 Arizona 62		(NCAA Tournament - Provo, Utah)
Jan. 22, 1974	at #6 Marquette 54, #10 Cal State-Long Beach 52	Jan. 12, 1980	#2 DePaul 92, at Marquette 85
Jan. 29, 1974	at #3 Notre Dame 69, #5 Marquette 63	Jan. 22, 1980	at #7 Louisville 76, Marquette 63
March 14, 1974	#7 Marquette 69, #6 Vanderbilt 61	Feb. 10, 1980	Marquette 80, #10 Duke 77 (Madison, Wis.)
	(NCAA Tournament - Tuscaloosa, Ala.)	Feb. 24, 1980	Marquette 77, at #10 Notre Dame 74
March 16, 1974	#7 Marquette 72, #13 Michigan 70	Jan. 10, 1981	at Marquette 54, #5 Notre Dame 52
	(NCAA Tournament - Tuscaloosa, Ala.)	Jan. 31, 1981	at #6 Wake Forest 83, Marquette 60
March 23, 1974	#3 Marquette 64, #6 Kansas 51	Feb. 21, 1981	at #3 DePaul 78, Marquette 71
	(NCAA Tournament - Greensboro, N.C.)	Dec. 5, 1981	#6 Iowa 68, Marquette 65 (OT)
March 25, 1974	#1 North Carolina State 76, #3 Marquette 64	Dec. 19, 1981	#8 Minnesota 76, at Marquette 54
	(NCAA Tournament - Greensboro, N.C.)	Feb. 6, 1982	#4 DePaul 67, at Marquette 66
Dec. 21, 1974	#4 Louisville 80, at #6 Marquette 69	March 13, 1982	#5 Missouri 73, Marquette 69
Jan. 14, 1975	at #12 Marquette 69, #20 South Carolina 60		(NCAA Tournament - Tulsa, Okla.)
March 8, 1975	#5 Marquette 64, at #13 Creighton 60	Dec. 8, 1982	at #7 Iowa 87, #16 Marquette 66
March 15, 1975	#6 Kentucky 76, #5 Marquette 54	Jan. 23, 1983	Marquette 60, at #12 Missouri 59 (OT)
	(NCAA Tournament - Tuscaloosa, Ala.)	Feb. 12, 1983	#11 Louisville 81, at Marquette 73
Feb. 14, 1976	at #2 Marquette 68, #18 Virginia Tech 61	Dec. 21, 1983	#17 Wake Forest 71, at Marquette 65 (OT)
Feb. 21, 1976	#2 Marquette 72, at #19 Louisville 62	Jan. 28, 1984	Marquette 65, at #14 Louisville 60
Feb. 28, 1976	#2 Marquette 81, at #6 Notre Dame 75	March 10, 1984	at #4 DePaul 64, Marquette 49
March 18, 1976	#2 Marquette 62, #10 Western Michigan 57	Feb. 3, 1985	at #9 Syracuse 71, Marquette 53
	(NCAA Tournament - Baton Rouge, La.)	Jan. 19, 1986	#1 North Carolina 66, Marquette 64
March 20, 1976	#1 Indiana 65, #2 Marquette 56	Feb. 1, 1986	at #14 Notre Dame 72, Marquette 70 (OT)
	(NCAA Tournament - Baton Rouge, La.)	March 1, 1986	#12 Notre Dame 74, at Marquette 66
Dec. 18, 1976	#17 Louisville 78, at #2 Marquette 75 (OT)	Feb. 10, 1987	#5 DePaul 88, at Marquette 76
Dec. 21, 1976	#20 Minnesota 66, at #6 Marquette 59	Feb. 15, 1987	at #3 North Carolina 83, Marquette 74
Dec. 27, 1976	at #6 Marquette 67, #11 Clemson 49	March 7, 1987	at #5 DePaul 68, Marquette 59
	(Milwaukee Classic - Milwaukee, Wis.)	Dec. 16, 1989	#6 Michigan 82, at Marquette 73
Jan. 16, 1977	at #11 Marquette 78, #19 Notre Dame 69	Feb. 8, 1990	at #21 Xavier (Ohio) 83, Marquette 78
Feb. 6, 1977	at #12 Cincinnati 63, #6 Marquette 62	Nov. 14, 1990	at #6 Duke 87, Marquette 74
Feb. 16, 1977	#15 Detroit 64, at #9 Marquette 63		(Dodge Preseason NIT - Durham, N.C.)
March 6, 1977	at #3 Michigan 69, #19 Marquette 68	Jan. 2, 1991	#18 Virginia 94, Marquette 88
March 12, 1977	#16 Marquette 66, #11 Cincinnati 51	Jan. 14, 1992	at #3 Oklahoma State 64, Marquette 52
	(NCAA Tournament - Omaha, Neb.)	Jan. 28, 1992	#5 Kansas 85, Marquette 61
March 19, 1977	#7 Marquette 82, #9 Wake Forest 68	Feb. 27, 1992	at #19 Cincinnati 70, Marquette 59
	(NCAA Tournament - Oklahoma City, Okla.)	March 4, 1992	Marquette 73, at #15 DePaul 65
March 26, 1977	#7 Marquette 51, #17 UNC Charlotte 49	March 13, 1992	#12 Cincinnati 62, Marquette 49
	(NCAA Tournament - Atlanta, Ga.)		(Great Midwest Conference Tournament - Chicago, Ill.
March 28, 1977	#7 Marquette 67, #5 North Carolina 59	Dec. 26, 1992	at #19 UNLV 94, Marquette 88
	(NCAA Tournament - Atlanta, Ga.)	Feb. 10, 1993	at #8 Cincinnati 55, #15 Marquette 53
Dec. 22, 1977	at #8 Louisville 61, #2 Marquette 60	Feb. 25, 1993	#10 Cincinnati 66, at #20 Marquette 57
Jan. 15, 1978	at #4 Marquette 97, #11 UNLV 81	March 19, 1993	#23 Oklahoma State 74, Marquette 62
Jan. 18, 1978	at #2 Marquette 80, #18 DePaul 74		(NCAA Tournament - Indianapolis, Ind.)
Feb. 26, 1978	at #9 Notre Dame 65, #1 Marquette 59	Dec. 7, 1993	at Marquette 74, #16 Illinois 65
March 4, 1978	#3 Marquette 80, at #6 Detroit 77	Jan. 2, 1994	at #17 Wisconsin 71, #24 Marquette 52
Jan. 13, 1979	#2 Notre Dame 65, at #13 Marquette 60	Jan. 8, 1994	at #9 Arizona 94, #25 Marquette 80
Jan. 28, 1979	at #7 Duke 69, #13 Marquette 64		(7-Up Shootout - Tucson, Ariz.)
Feb. 10, 1979	at #9 Marquette 71, #5 Louisville 55	Jan. 19, 1994	Marquette 60, at #18 UAB 58



Jan. 22, 1994	Marquette 62, #23 Saint Louis 52	March 29, 2003	#9 Marquette 83, #1 Kentucky 69
Jan. 26, 1994	at #23 Saint Louis 76, #22 Marquette 66		(NCAA Tournament - Minneapolis, Minn.)
Feb. 2, 1994	Marquette 58, #17 UAB 54	Apr. 5, 2003	#6 Kansas 94, #9 Marquette 61
March 20, 1994	#21 Marquette 75, #7 Kentucky 63		(NCAA Tournament - New Orleans, La.)
and the second se	(NCAA Tournament - St. Petersburg, Fla.)	Dec. 1, 2003	#24 Marguette 71, #23 Notre Dame 58
March 24, 1994	#6 Duke 59, #21 Marquette 49	Dec. 13, 2003	at #9 Arizona 85, #22 Marquette 75
	(NCAA Tournament - Knoxville, Tenn.)	Dec. 20, 2003	at #22 Wisconsin 62, #23 Marquette 58
Dec. 31, 1994	at Marquette 80, #19 Wisconsin 65	Jan. 14, 2004	at #10 Cincinnati 85, #21 Marquette 73
Feb. 5, 1995	Marquette 59, at #23 Cincinnati 52	Jan. 31, 2004	Marquette 77, #4 Louisville 70
Dec. 16, 1995	at Marquette 78, #22 Santa Clara 49	March 6, 2004	Marquette 81, #25 Louisville 80
Jan. 13, 1996	at #4 Cincinnati 91, Marquette 70	Dec. 11, 2004	Marquette 63, #22 Wisconsin 54
Jan. 20, 1996	at Marquette 59, #9 Memphis 55	Dec. 18, 2004	#15 Arizona 48, Marquette 43
Feb. 28, 1996	Marquette 80, at #21 Louisville 79 (20T)	Jan. 26, 2005	at #12 Louisville 99, Marquette 52
March 2, 1996	Marquette 74, #7 Cincinnati 72	Feb. 17, 2005	#12 Louisville 64, Marquette 61
March 8, 1996	#21 Marquette 72, at #14 Memphis 60	Feb. 24, 2005	at #24 Cincinnati 80, Marquette 68
March 0, 1990	(Conference USA Tournament - Memphis, Tenn.)	Jan. 3, 2006	Maruqette, 94, #2 Connecticut 79
March 9, 1996	#8 Cincinnati 85, #21 Marquette 84 (OT)	Jan. 14, 2006	at #16 West Virginia 104, Marquette 85
March 3, 1990	(Conference USA Tournament - Memphis, Tenn.)	Jan. 28, 2006	at #12 Pittsburgh 77, Marquette 71
Jan. 7, 1997	Marquette 67, at #4 Iowa State 64	Feb. 4, 2006	at #4 Villanova 72, Marquette 67
Feb. 8, 1997	at #12 Cincinnati 91, Marquette 70	Feb. 16, 2006	Marquette 57, #17 Georgetown 51
Feb. 20, 1997	Marquette 79, #15 Louisville 71 (OT)	Feb. 18, 2006	Marquette 84, #9 Pittsburgh 82
Feb. 27, 1997	#9 Cincinnati 80, at Marquette 74	March 9, 2006	#23 Georgetown 62, Marquette 59
March 7, 1997	Marquette 91, #10 Cincinnati 79	Waren 5, 2000	(BIG EAST Tournament - New York, N.Y.)
Water 7, 1557	(Conference USA Tournament - St. Louis, Mo.)	Nov. 21, 2006	#13 Marquette 73, vs. #9 Duke 62
Jan. 22, 1998	at Marquette 66, #21 Cincinnati 63 (OT)	Dec. 9, 2006	#11 Wisconsin 70, at #20 Marquette 66
Nov. 19, 1998	#13 Oklahoma State 57, Marquette 54	Jan. 10, 2007	Marquette 73, #24 Connecticut 69
1404. 15, 1558	(Rainbow Classic - Honolulu, Hawaii)	Jan. 13, 2007	Marquette 81, #21 West Virginia 63
Dec. 23, 1998	#20 Wisconsin 61, at Marquette 45	Jan. 21, 2007	#24 Marquette, at #6 Pittsburgh 74
Jan. 4, 1999	at #3 Cincinnati 75, Marquette 56	Feb. 10, 2007	at #22 Georgetown 76, #11 Marquette 58
Feb. 10, 1999	at Marquette 62, #4 Cincinnati 58	March 3, 2007	#20 Marquette 75, #12 Pittsburgh 71
Jan. 8, 2000	at #3 Cincinnati 67, Marquette 48	March 8, 2007	#13 Pittsburgh 89, #18 Marquette 79
Jan. 12, 2000	Marquette 69,at #21 DePaul 60	Waren 0, 2007	(BIG EAST Tournament - New York, N.Y.)
Jan. 15, 2000	at Marquette 66, #25 Louisville 64 (OT)		Note: Rankings according to Associated Press
Jan. 23, 2000	#1 Cincinnati 72, at Marquette 60		Note: Narikings according to Associated Tress
Dec. 23, 2000	at #16 Wisconsin 52, at Marquette 47		
Jan. 13, 2001	at #9 North Carolina 84, Marquette 54		
Nov. 23, 2001	Marquette 50, vs. #20 Indiana 49		
1000. 23, 2001	(Great Alaska Shootout - Anchorage, AK)		
Dec. 29, 2001	at #25 Wake Forest 64, #19 Marquette 59		
Feb. 2, 2001	at Marquette 74, #4 Cincinnati 60		
Feb. 22, 2002	at #4 Cincinnati 63, #9 Marquette 62		
March 9, 2002	at #5 Cincinnati 77, #13 Marquette 63		
Waren <i>3</i> , 2002	(C-USA Tournament - Cincinnati, Ohio)		
Feb. 9, 2003	at #15 Marquette 68, #14 Wake Forest 61		
Feb. 15, 2003	#2 Louisville 73, at #11 Marquette 70		
Feb. 27, 2003	#10 Marquette 78, at #11 Louisville 73		
March 22, 2003	#9 Marquette 101, #24 Missouri 92 (ot)		
March 22, 2005	(NCAA Tournament - Indianapolis, Ind.)		
March 27, 2003	#9 Marquette 77, #4 Pittsburgh 74		
March 27, 2003	(NCAA Tournament - Minneapolis, Minn.)		
	(non rounament - winneapoils, winn.)		



Соасн Hank Raymonds

Hank Raymonds Hank Raymonds Hank Raymonds

Hank Raymonds **Rick Majerus**

Rick Majerus

Rick Majerus

Bob Dukiet Kevin O'Neill Kevin O'Neill Kevin O'Neill

Mike Deane

Mike Deane

Mike Deane Mike Deane

Tom Crean Tom Crean Tom Crean

Tom Crean

Tom Crean Tom Crean **Tom Crean**

> 3-0 32-26

21-14

56-40

MU ALL-TIME POSTSEASON RESULTS

	TOURNAMENT/RESULTS	Соасн	YEAR		Co
1952	National Catholic Tournament Champions	Tex Winter	1979	NCAA Tournament	Han
	Marquette 66, Iona 59 Marquette 76, St. Francis (N.Y.) 57			Marquette 73, Pacific 48 DePaul 62, Marquette 56	
	Marquette 76, St. Francis (Pa.) 64		1980	NCAA Tournament	Han
1955	NCAA Tournament	Jack Nagle		Villanova 77, Marquette 59	
	Marquette 90, Miami (Ohio) 79 (OT)		1981	National Invitation Tournament	Har
	Marquette 79, Kentucky 71			Syracuse 88, Marquette 81	
	lowa 86, Marquette 80		1982		Han
1956	National Invitation Tournament	Jack Nagle		Marquette 67, Evansville 62	
1959	Seton Hall 96, Marquette 78	Eddia Hickov	1983	Missouri 73, Marquette 69 NCAA Tournament	Har
1939	NCAA Tournament Marquette 89, Bowling Green 71	Eddie Hickey	1905	Tennessee 57, Marguette 56	Har
	Michigan State 74, Marquette 69		1984	National Invitation Tournament	Rick
	Kentucky 98, Marguette 69			Marquette 73, Iowa State 53	
1961	NCAA Tournament	Eddie Hickey		Michigan 83, Marquette 70	
	Houston 77, Marquette 66		1985	National Invitation Tournament	Rick
1963	National Invitation Tournament	Eddie Hickey		Marquette 77, Bradley 64	
	Marquette 84, Saint Louis 49			Marquette 56, Cincinnati 54	
	Providence 70, Marquette 64 Marquette 66, Villanova 58		1986	Indiana 94, Marquette 82 (20T)	Rick
1967	National Invitation Tournament Runners-Up	Al McGuire	1900	National Invitation Tournament Marquette 79, Drake 59	RICH
1507	Marquette 64, Tulsa 60	Aimeduire		Southwest Missouri 83, Marquette 6	9
	Marquette 81, Providence 80 (OT)		1987	National Invitation Tournament	Bob
	Marquette 83, Marshall 78			Nebraska 78, Marquette 76	
	Southern Illinois 71, Marquette 56		1990	National Invitation Tournament	Kev
1968	NCAA Tournament	Al McGuire		Penn State 57, Marquette 54	
	Marquette 72, Bowling Green 71		1993	NCAA Tournament	Kev
	Kentucky 107, Marquette 89			Oklahoma State 74, Marquette 62	
1000	Marquette 69, East Tennessee State 57	AL MaCulina	1994	NCAA Tournament	Kev
1969	NCAA Tournament Marquette 82, Murray State 62	Al McGuire		Marquette 81, Southwestern Louisian Marquette 75, Kentucky 63	18 29
	Marquette 81, Kentucky 74			Duke 59, Marquette 49	
	Purdue 75, Marquette 73 (OT)		1995	National Invitation Tournament Runne	ers-Up Mik
1970	National Invitation Tournament Champions	Al McGuire		Marquette 68, Auburn 61	
	Marquette 62, Massachusetts 55			Marquette 70, St. Bonaventure 61	
	Marquette 83, Utah 63			Marquette 70, South Florida 61 (OT)	
	Marquette 101, LSU 79			Marquette 57, Penn State 50	
	Marquette 65, St. John's (N.Y.) 53			Virginia Tech 65, Marquette 64 (OT)	
1971	NCAA Tournament	Al McGuire	1996	NCAA Tournament	Mik
	Marquette 62, Miami (Ohio) 47 Ohio State 60, Marquette 59			Marquette 68, Monmouth 44 Arkansas 65, Marquette 56	
	Marquette 91, Kentucky 74		1997	NCAA Tournament	Mik
1972	NCAA Tournament	Al McGuire	1007	Providence 81, Marquette 59	
	Marquette 73, Ohio 49		1998	National Invitation Tournament	Mik
	Kentucky 85, Marquette 69			Marquette 80, Creighton 68	
	Minnesota 77, Marquette 72			Marquette 75, Auburn 60 (OT)	
1973	NCAA Tournament	Al McGuire		Minnesota 73, Marquette 71	
	Marquette 77, Ohio 62		2000	National Invitation Tournament	Ton
	Indiana 75, Marquette 69		2002	Xavier 67, Marquette 63	Terr
1974	Marquette 88, Austin Peay 73 NCAA Tournament Runners-Up	Al McGuire	2002	NCAA Tournament Tulsa 71, Marguette 69	Ton
19/4	Marquette 85, Ohio 59	Aimcoulle	2003	NCAA Tournament	Ton
	Marquette 69, Vanderbilt 61		2005	Marquette 72, Holy Cross 68	1011
	Marquette 72, Michigan 70			Marquette 101, Missouri 92 (ot)	
	Marquette 64, Kansas 51			Marquette 77, Pittsburgh 74	
	North Carolina State 76, Marquette 64			Marquette 83, Kentucky 69	
1975	NCAA Tournament	Al McGuire		Kansas 94, Marquette 61	
	Kentucky 76, Marquette 54		2004	National Invitation Tournament	Ton
1976	NCAA Tournament	Al McGuire		Marquette 87, Toledo 72	
	Marquette 79, Western Kentucky 60 Marquette 62, Western Michigan 57			Marquette 66, Boise State 53 Iowa State 77, Marguette 69	
	Indiana 65, Marquette 56		2005	National Invitation Tournament	Ton
1977	NCAA Tournament Champions	Al McGuire	2005	W. Michigan 54, Marquette 40	1011
	Marguette 66, Cincinnati 51		2006	NCAA Tournament	Ton
	Marquette 67, Kansas State 66			Alabama 90, Marquette 85	
	Marquette 82, Wake Forest 68		2007	NCAA Tournament	Ton
	Marquette 51, UNC-Charlotte 49			Michigan State 61, Marquette 49	
	Marquette 67, North Carolina 59				
1978	NCAA Tournament	Hank Raymonds		TIME POSTSEASON RECORDS	
			onal Catholic Tournament	1 appearance	
				A Tournament	24 appearances
				onal Invitation Tournament	15 appearances
			TOT/		40 appearances
					-to appearances

					Best Record	Postseason Appearances
Соасн	PERIOD	SEASONS	W-L	Рст.	(SEASON)	(Record)
Ralph Risch	1916-17	1	8-3	72.7	8-3 (1916-17)	
Jack Ryan	1917-20	2	13-9	59.1	9-3 (1919-20)	
Frank Murray	1920-29	9	94-73	56.3	19-2 (1922-23)	
Cord Lipe	1929-30	1	11-12	47.8	11-12 (1929-30)	
Bill Chandler	1930-51	21	193-198	49.4	14-3 (1932-33)	
Tex Winter	1951-53	2	25-25	50.0	13-11 (1952-53)	1 (3-0)
Jack Nagle	1953-58	5	69-55	55.6	24-3 (1954-55)	2 (2-2)
Eddie Hickey	1958-64	6	92-70	56.8	23-6 (1958-59)	3 (3-4)
Al McGuire	1964-77	13	295-80	78.7	28-1 (1970-71)	11 (27-10)
Hank Raymonds	1977-83	6	126-50	71.6	24-4 (1977-78)	6 (2-6)
Rick Majerus	1983-86	3	56-35	61.5	20-11 (1984-85)	3 (4-3)
Bob Dukiet	1986-89	3	39-46	45.9	16-13 (1986-87)	1 (0-1)
Kevin O'Neill	1989-94	5	86-62	58.1	24-9 (1993-94)	3 (2-3)
Mike Deane	1994-99	5	100-55	64.5	23-8 (1995-96)	4 (7-4)
Tom Crean	1999-pres.	8	165-86	65.7	27-6 (2002-03)	7 (6-7)
TOTALS		90	1372-859	61.5		41 (56-40)



Ralph Risch



Jack Ryan



Frank Murray



Cord Lipe



Bill Chandler



Tex Winter

Rick Majerus



Jack Nagle



Bob Dukiet



Eddie Hickey



Kevin O'Neill



Al McGuire



Mike Deane




Hank Raymonds



Tom Crean




ALL-TIME COACHING HONORS





Year	Coach	Honor
1955	Jack Nagle	National Jesuit College Coach of the Year
1959	Eddie Hickey	United States Basketball Writers Association
		Coach of the Year
1971	Al McGuire	Associated Press, United Press International,
		Sporting News,
		United States Basketball Writers Association
		Coach of the Year
1974	Al McGuire	National Association of Basketball Coaches
		Coach of the Year
1979	Hank Raymonds	Medalist Sports Education Coach of the Year
1993	Kevin O'Neill	Great Midwest Conference Co-Coach of the Year
		Basketball Weekly Midwest Coach of the Year
		National Association of Basketball Coaches District
		11 Coach of the Year
		Finalist, Associated Press National Coach of the Year
1994	Kevin O'Neill	Great Midwest Conference Coach of the Year
		National Association of Basketball Coaches District
		11 Co-Coach of the Year
2002	Tom Crean	Ray Meyer Conference USA Coach of the Year
		United States Basketball Writers Association
		District V Coach of the Year
		National Association of Basketball Coaches
		District 11 Coach of the Year
		Basketball Times Mideast Coach of the Year
2003	Tom Crean	Ray Meyer Conference USA Coach of the Year
		United States Basketball Writers Association
		District V Coach of the Year
		National Association of Basketball Coaches
		District 11 Coach of the Year
		Coach Clair Bee Award Recipient
		Finalist Naismith Coach of the Year



MU IN THE WIRE SERVICE POLLS

11. Drake

12. Colorado

13. Louisville

14. MARQUETTE

<u>1955 AP</u>

North Carolina

Kentucky

Columbia

Davidson

Louisville

1969 AP

UCLA

LaSalle

Santa Clara

Davidson

Kentucky

Duquesne

Villanova

Purdue

18. Marshall

19. Missouri

20. Weber State

North Carolina

St. John's (N.Y.)

Duke

New Mexico

1955 UPI

	<u>5 01 1</u>	<u>1000 / 11</u>
1.	San Francisco	San Francisco
2.	Kentucky	Kentucky
3.	LaSalle	LaSalle
4.	Utah	North Carolina State
5.	lowa	lowa
6.	North Carolina State	Duquesne
7.	Duquesne	Utah
8.	Oregon State	MARQUETTE
9.	MARQUETTE	Dayton
10.	Dayton	Oregon State
11.	Colorado	Minnesota
12.	UCLA	Alabama
13.	Minnesota	UCLA
14.	Tulsa	George Washington
15.	George Washington	Colorado
16.	Illinois	Tulsa
17.	Niagara	Vanderbilt
18.	Saint Louis	Illinois
19.	Holy Cross	West Virginia
20.	Cincinnati	Saint Louis
195	<u>9 UPI</u>	<u>1959 AP</u>

4.

5.

6. 7. 8.

9.

12. 13.

15.

1969 UPI

1

2.

3.

4

5

6.

8

9

132	<u>9 UPI</u>	<u>1959 AP</u>
1.	Kansas State	Kansas State
2.	Kentucky	Kentucky
3.	Michigan State	Mississippi State
4.	Cincinnati	Bradley
5.	North Carolina State	Cincinnati
6.	North Carolina	North Carolina State
	Mississippi State	Michigan State
8.	Bradley	Auburn
9.	California	North Carolina
10.	Auburn	West Virginia
11.	West Virginia	California
12.	Texas Christian	Saint Louis
13.	Saint Louis	Seattle
	Utah	St. Joseph's
15.	MARQUETTE	St. Mary's (Calif.)
	Tennessee Tech	Texas Christian
17.	St. John's (N.Y.)	Oklahoma City
18.	Navy	Utah
19.	St. Mary's (Calif.)	St. Bonaventure
20.	St. Joseph's	MARQUETTE
19	<u>58 UPI</u>	<u>1968 AP</u>
1.	Houston	Houston
2.		UCLA
3.	St. Bonaventure	St. Bonaventure

3. St. Bonaventure North Carolina Kentucky Columbia New Mexico Louisville Davidson **10. MARQUETTE** 11. Duke New mexico State Vanderbilt 14. Kansas State Princeton 16. Army 17. Santa Clara 18. Utah 19. Bradley 20. Iowa UCLA North Carolina Davidson Santa Clara Kentucky LaSalle Purdue St. John's (N.Y.) New Mexico State 10. Duquesne

 Willanova Villanova Boston College Weber State Wyoming Colorado State South Carolina Kansas
 1970 UPI Kentucky UCLA St. Bonaventure New Mexico State Jacksonville South Carolina Iowa Notre Dame Drake MARQUETTE Houston Notre Dame Pennsylvania Florida State Villanova Long Beach State Western Kentucky Utah State Niagara Cincinnati UTEP
 1971 UPI UCLA MARQUETTE Pennsylvania Kansas USC South Carolina Western Kentucky Kentucky Fordham Ohio State Jacksonville BYU North Carolina Notre Dame Long Beach State Drake Villanova Duquesne Houston Weber State
 1972 UPI UCLA North Carolina Pennsylvania Louisville South Carolina Long Beach State MARQUETTE Southwestern Louisian BYU Florida State Maryland Villanova Kansas State Villanova Kansas State TUTEP Marshall

ina Kansas	Illinois
	<u>1970 AP</u>
	Kentucky
	UCLA
ture	St. Bonaventure
o State	Jacksonville
	New Mexico State
ina	South Carolina
	lowa
2	MARQUETTE
E	Notre Dame
E	North Carolina State Florida State
2	Houston
a	Pennsylvania
e	Drake
C	Davidson
Beach State	Utah State
ntucky	Niagara
State	Western Kentucky
ara	Long Beach State
ITEP	USC
	<u>1971 AP</u>
	UCLA
E	MARQUETTE
а	Pennsylvania
	Kansas
	USC
ina	South Carolina
ntucky	Western Kentucky
	Kentucky
	Fordham Ohio State
	Jacksonville
	Notre Dame
ina	North Carolina
2	Houston
State	Duquesne
	Long Beach State
	Tennessee
	Villanova
	Drake
e	BYU
	<u>1972 AP</u>
	UCLA
ina	North Carolina
а	Pennsylvania
ina	Louisville
ina State	Long Beach State
E State	South Carolina MARQUETTE
r n Louisiana	
	BYU
e	Florida State
	Minnesota
	Marshall

ew Mexico State	1.	UCLA
South Carolina	2.	North Carolina State
MARQUETTE	3.	Long Beach State
Louisville	4.	MARQUETTE
Boston College	5.	Providence
Notre Dame	6.	Indiana
Colorado	7.	Southwestern Louisia
Kansas	8.	Kansas State
Illinois	9.	Minnesota
	10.	Maryland
<u>1970 AP</u>	11.	Memphis State
Kentucky	12.	North Carolina
UCLÁ	13.	Arizona State
St. Bonaventure	14.	
Jacksonville	14.	Kentucky
ew Mexico State		
	16.	South Carolina
South Carolina	17.	Missouri
lowa	18.	Weber State
MARQUETTE	19.	Houston
Notre Dame	20.	Pennsylvania
h Carolina State		,
Florida State	197	<u>4 UPI</u>
Houston	1.	North Carolina State
Pennsylvania	2.	UCLA
Drake	3.	Notre Dame
Davidson	4.	Maryland
Utah State	5.	MARQUETTE
Niagara	6.	Providence
estern Kentucky	7.	Vanderbilt
ong Beach State	8.	North Carolina
USC	9.	Indiana
050	10.	Kansas
4074 40		
<u>1971 AP</u>	11.	Long Beach State
UCLA	12.	Michigan
MARQUETTE	13.	USC
Pennsylvania	14.	Pittsburgh
Kansas	15.	Louisville
USC	16.	South Carolina
South Carolina	17.	
estern Kentucky	18.	New Mexico
Kentucky	19.	Alabama
Fordham		
	20.	Dayton
Ohio State		
Jacksonville	<u>197</u>	<u>5 UPI</u>
Notre Dame	1.	Indiana
North Carolina	2.	UCLA
Houston	3.	Louisville
Duquesne	4.	Kentucky
ong Beach State	5.	Maryland
Tennessee	6.	MARQUETTE
Villanova	7.	Arizona State
Drake	8.	Alabama
BYU	9.	North Carolina State
	10.	
<u>1972 AP</u>	11.	Pennsylvania
UCLA	12.	USC
North Carolina	13.	Utah State
Pennsylvania	14.	UNLV
Louisville		
	15.	
ong Beach State		Creighton
South Carolina	17.	Arizona
MARQUETTE	18.	New Mexico State
estern Louisiana	19.	
BYU	20.	UTEP
Elevide Ctete	1	

<u>1973 UPI</u>

1. UCLA

Drake

New Mexico State

<u>1976 UPI</u>

Marshall

Maryland

Villanova

Indiana

Virginia

Kentucky

Ohio State

Oral Roberts

Memphis State

1.	Indiana	
2.	MAROUETTE	

- Rutgers
- 3. 4. UNLV
- 5. UCLA

6.

7.

- North Carolina
- Alabama
- Notre Dame
- 8. 9. Michigan
- 10. Washington

<u>1973 AP</u> UCLA North Carolina State Long Beach State Providence MARQUETTE Indiana n Louisiana Southwestern Louisiana Maryland Kansas State Minnesota North Carolina Memphis State Houston Syracuse Missouri Arizona State Kentucky Pennsylvania Austin Peay San Francisco

<u>1974 AP</u>

North Carolina State UCLA MARQUETTE Maryland Notre Dame Michigan Kansas Providence Indiana Long Beach State Purdue North Carolina Vanderbilt Alabama Utah Pittsburgh USC **Oral Roberts** South Carolina Dayton

<u>1975 UPI</u>

1975 AP UCLA Kentucky Indiana Louisville Maryland Syracuse North Carolina State Arizona State North Carolina Alabama MARQUETTE Princeton Cincinnati Notre Dame Kansas State Drake Oregon State Michigan Pennsylvania <u>1976 AP</u>

Indiana MARQUETTE UNLV Rutgers UCLA Alabama Notre Dame North Carolina Michigan Western Michigan



11. Missouri 12. Arizona 13. Maryland 14. Tennessee 15. Virginia 16. Cincinnati 17. Florida State 18. St. John's (N.Y.) 19. Western Michigan 20. Princeton <u>1977 UPI</u> Michigan 1. 2.

San Francisco 3. North Carolina UCLA 4. 5. Kentucky UNLV 6. 7. Arkansas 8. Tennessee 9. Syracuse Utah 10. Kansas State 11. 12. Cincinnati 13. Louisville 14. MARQUETTE 15. Providence 16. Indiana State 17. Minnesota 18. Alabama 19. Detroit Mercy 20. Purdue <u>1978 UPI</u> 1. 2. Kentucky UCLA MARQUETTE 3. 4. New Mexico 5. Michigan State Arkansas 6. 7. DePaul 8. Kansas 9 Duke North Carolina 10. 11. Notre Dame Florida State 12. San Francisco 13. 14. Louisville 15. Indiana

- 16. Houston
- 17. Utah State 18. Utah
- 19. Texas
- 20. Georgetown

<u>1979 UPI</u>

1. Indiana State 2. UCLA 3. North Carolina 4. Michigan State 5. Notre Dame 6. Arkansas 7. Duke 8. DePaul 9. LSU 10. Syracuse 11. Iowa 12. Georgetown 13. MARQUETTE Purdue 14. 15. Texas 16. Temple 17. San Francisco 18. Tennessee 19. Louisville 20. Detroit Mercy

Missouri Arizona Texas Tech DePaul Virginia Centenary Pepperdine	3 4 5 6 7 8 9
1977 AP Michigan UCLA Kentucky UNUV North Carolina Syracuse MARQUETTE San Francisco Wake Forest Notre Dame Alabama Detroit Mercy Minnesota Utah Tennessee Kansas State UNC-Charlotte Arkansas Louisville Virginia Military	1 1 1 1 1 1 1 1 1 1 1 1 1 1
1978 AP Kentucky UCLA DePaul Michigan State Arkansas Notre Dame Duke MARQUETTE Louisville Kansas San Francisco New Mexico Indiana Utah Florida State North Carolina Texas Detroit Mercy Miami (Ohio) Pennsylvania	5 6 7 7 8 5 9 1 1 1 1 1 1 1 1 1 1 1 1 1 1 1 1 1 1
1979 AP Indiana State UCLA Michigan State Notre Dame Arkansas DePaul LSU Syracuse North Carolina MARQUETTE Duke San Francisco Louisville Pennsylvania Purdue Oklahoma St. John's (N.Y.) Rutgers Toledo Iowa	20 1 1 2 3 3 4 4 5 5 6 6 7 7 7 7 7 7 7 7 7 7 7 7 7

Maryland

Cincinnati

Tennessee

199	4 CNN/USA Today
1.	Arkansas
2.	Duke Arizona
3. 4.	Florida
	Purdue
6.	Missouri
7.	Connecticut
8. 9.	Michigan North Carolina
10.	
	Boston College
12.	Kansas Kentucky
	Kentucky Syracuse
	Massachusetts
16.	Indiana
17.	
18. 19.	Temple Tulsa
20.	Maryland
21.	Oklahoma State
22.	
23. 24.	
25.	
<u>199</u> 1.	<u>6 CNN/USA Today</u> Kentucky
1. 2.	Massachusetts
3.	Syracuse
4.	Mississippi State
5. 6.	Kansas Cincinnati
0. 7.	Cincinnati Georgetown
8.	Connecticut
9.	Wake Forest
10. 11.	Texas Tech Arizona
11.	Utah
13.	
14.	
15. 16.	Purdue Georgia
17.	
18.	Arkansas
19.	
20. 21.	Iowa State Virginia Tech
22.	
	MARQUETTE
24.	
25.	New Mexico
<u>200</u>	<u>2 USA Today/ESPN</u>
1.	Maryland
2. 3.	Kansas Indiana
4.	Oklahoma
5.	Duke
6. 7.	Connecticut Oregon
7. 8.	Cincinnati
9.	Pittsburgh
10.	Arizona
11. 12.	Illinois Kent State
13.	Kentucky
14.	Alabama
15.	Missouri
16. 17.	Gonzaga Ohio State
18.	MARQUETTE
19.	Texas
20.	UCLA Mississippi State
21. 22.	Mississippi State Southern Illinois
23.	Florida
24.	Xavier
25.	North Carolina State

Connecticut
Missouri
Duke
Kentucky Massachusetts
Arizona
Louisville
Michigan
Temple
Kansas
Florida
Syracuse California
UCLA
Indiana
Oklahoma State
Texas
MARQUETTE
Nebraska
Minnesota Saint Louis
Cincinnati
entermati
<u>1996 AP</u>
Massachusetts
Kentucky
Connecticut
Georgetown Kansas
Purdue
Cincinnati
Texas Tech
Wake Forest
Villanova
Arizona Utah
Georgia Tech
UCLA
Syracuse
Memphis
Iowa State
Penn State Mississippi State
MARQUETTE
lowa
Virginia tech
New Mexico
Louisville
North Carolina
<u>2002 AP</u>
Duke
Kansas
Oklahoma
Maryland
Cincinnati
Gonzaga Arizona
Alabama
Pittsburgh
Connecticut
Oregon
MARQUETTE Illinois
Ohio State
Florida
Kentucky
Mississippi State
USC
Western Kentucky
Western Kentucky Oklahoma State
Western Kentucky
Western Kentucky Oklahoma State Miami (Fla.)

Stanford

Hawaii

<u>1994 AP</u>

Arkansas

Purdue

North Carolina

200	3 USA Today/ESPN	
1.	Syracuse	
2.	Kansas	
3.	Texas	
4.	Kentucky	
5.	Arizona	
6.	MARQUETTE	
7.	Oklahoma	
8.	Pittsburgh	
9.	Duke	
10.	Maryland	
11.	Connecticut	
12.	Wake Forest	
13.	Illinois	
14.	Wisconsin	
15.	Wisconsin Notre Dame Florida	
16.	Florida	
17.	Florida Xavier	
	Michigan State	
19.		
20.	Stanford	
21.	Butler	
22.	Missouri	
23.	Creighton	
24.	Oklahoma State	
25.	Dayton	
200	7 USA Today/ESPN	
1.	Florida	
2.	Ohio State	
3.	UCLA	
4.	Georgetown	
5.	Kansas	
6.	North Carolina	
7.	Memphis	
8.	Oregon	
9.	Texas A&M	
10.	Pittsburgh	
11.	Southern Illinois	
12.	Wisconsin	
	Butler	
14.		
	USC	
16.	Texas	
17.	Washington State	
18	Tennessee	
19.	Vanderbilt	
20.		

20. Louisville

22. Winthrop 23. Maryland

24. Virginia

25. Virginia Tech

21. Nevada

2003 AP Kentucky Arizona Oklahoma Pittsburgh Texas Kansas Duke Wake Forest MARQUETTE Florida Illinois Xavier Syracuse Louisville Creighton Dayton Maryland Stanford Memphis Mississippi State Wisconsin Notre Dame Connecticut Missouri Georgia

2007 AP Ohio State Kansas Florida North Carolina Memphis Wisconsin UCLA Georgetown Texas A&M Oregon Texas Pittsburgh Washington State Southern Illinois Nevada Louisville Notre Dame Maryland UNLV MARQUETTE Butler Wintrop usċ BYU Tennessee



Marquette has honored nine outstanding players by retiring their jersey numbers, the highest honor a player can receive from the university.

The university also retired the number 11, in honor of the Apollo 11 crew, and the number 38, in honor of the 38 years the late Robert Weingart served as Marquette's athletic trainer.

On November 21, 1997, the number 77 was retired in honor of legendary head coach Al McGuire, who led the 1977 team to the NCAA Championship.

The most recent honoree was former All-America performer Dwyane Wade, who saw his jersey raised to the rafters of the Bradley Center on Feb. 3, 2007.

A two-year letterwinner from 2001-03, Wade guided his teams to a Conference USA Regular Season Championship, two NCAA Tournaments, including the 2003 NCAA Final Four, and an overall record of 53-13.







ALL-AMERICA SELECTIONS




Ed Mullen • 1933-34 **Chuck Taylor Converse**



Dave Quabius • 1938-39 **Chuck Taylor Converse**



Gene Berce • 1947-48 Converse; Helms



Terry Rand • 1955-56 All-Catholic



Don Kojis • 1959-60 Catholic Digest • 1960-61 Chuck Taylor Converse; **Catholic Digest**



George Thompson 1968-69 **Chuck Taylor Converse**




Dean Meminger • 1969-70 Chuck Taylor Converse; NEA • 1970-71 AP; Converse; Helms; NABC; NEA; Sporting News; UPI; USBWA



Jim Chones • 1971-72 AP; Converse; UPI



Bob Lackey • 1971-72 Helms



Maurice Lucas • 1973-74 Converse (2nd team)




Bo Ellis • 1974-75 Converse (2nd team); Independent • 1976-77 AP (2nd team); Basketball Weekly; Converse



Lloyd Walton • 1974-75 Independent • 1975-76 Basketball Weekly (2nd team); Independent

163



Earl Tatum • 1975-76 AP; Basketball Weekly; Converse (2nd team); Helms; Independent; UPI; USBWA

Tony Miller • 1991-92

Basketball Weekly

All Freshmen (5th team)



AP (2nd team); Basketball Weekly; Converse • 1977-78: AP; Basketball Weekly; Citizen Savings; Converse; NABC; Sporting News; UPI; USBWA



1977-78 Converse; NABC



Roney Eford • 1992-93 Basketball Weekly All-Freshmen (5th team)



lim McIlvaine • 1993-94 AP (honorable mention)



Basketball Weekly (2nd team) 1979-80: Basketball Weekly (2nd team); Medalist; Playboy; Sport; UPI (3rd team); USBWA




Dwyane Wade • 2001-02 AP (Honorable Mention) 2002-03: AP; Sporting News; USBWA; ESPN.com Basketball Times; FOXSPORTS.com; CNNSI.com (1st team)



Glenn "Doc" Rivers 1981-82 Converse 1982-83 AP, UPI (honorable mention)



Travis Diener • 2004-05 AP (Honorable Mention)




Tony Smith • 1989-90 AP (honorable mention); Basketball Weekly; Sporting News; UPI



Dominic James • 2006-07 AP (Honorable Mention)

CHAMPIONSHIP HISTORY

1952 NATIONAL CATHOLIC TOURNAMENT CHAMPIONS



First row (left to right): Manager Erwin, Cliff DeCeault, Ralph Wilson, Bob Van Vooren, Erich Siverling, Doug Gill, Glenn Sievers, Bob Walczak. Second row: Head coach Tex Winter, Syl Bado, Charles Dunn, Dick Schwab, John Jansky, Ray Kotz, John Powers, Gene Schramka, Assistant coach Jack Nagle. Third row: Don Marek, Pete Basarich, Russ Wittberger, Rube Schulz, Grant Wittberger, Dale Sevcik, John Puk, Gerald O'Brien.


1967 NATIONAL INVITATIONAL TOURNAMENT RUNNERS-UP



First row (left to right): Manager Bob Neklewicz, Paul Carbins, Brian Brunkhorst, Bob Wolf, Jim Burke, Mike Curran, Brad Luchini, Manager Goran Raspudic. Second row: Head coach Al McGuire, Jim Langenkamp, Jim Ghermak, George Thompson, Blanton Simmons, Dan Anderson, Assistant coach Hank Raymonds. Third row: Jim Bailey, Jim Goodin, Gene Smith, Athletic trainer Bob Weingart.



1970 NATIONAL INVITATIONAL TOURNAMENT CHAMPIONS



First row (let to right): Bob Black, Gary Grzesk, Jackie Burke. Second row: Ron Rahn, Jeff Sewell, Joe Thomas, Dean Meminger, Bob Piercy, Ric Cobb. Third row: Athletic trainer Bob Weingart, Assistant coach Hank Raymonds, Manager Goran Raspudic, Terry McQuade, Guy Lam, Mike Mills, Gary Brell, Hugh McMahon, Manager Joe Kozar, Head coach Al McGuire

FROM HEAD COACH AL MCGUIRE:

"I thought we had won the game in the first half, but you have to give Lou (Carnesecca) credit. He keeps coming at you."

On the 1967 NIT championship loss to Southern Illinois: "The only time I thought of that game was at the start of the second half. I was afraid if St. John's scored first, that might be it."

(On Dean Meminger) "There is one way I say you can tell a pro in this game. When they put combination defenses on him - a triangle and two or something like that - he passes off. Unless the All-American passes off, his team is going to get beat."

"It's been a hard week. You get locked up with 12 boys for eight days and you get on each other's nerves. But I was very pleased to meet St. John's in the final and beat them. And frankly, I don't care what other people think about us being here."

"I was real pleased with my seniors. They were fortunate enough to go out champions and they won it themselves."

"Our balance helped a lot. We had four different high scorers in four games and Ric Cobb played a fine tournament. I thought it was a toss-up between him and Dean Meminger for the Most Valuable Player award. Ric has that certain type of thing in pressure situations. I guess it's a tremendous confidence in himself."

"Because of our aggressive defense, it's very difficult to play four games in a week. We played our defense though, and we didn't let everybody shoot right away. I think that was one of the hidden things that won the tournament. We ran Pete Maravich (of LSU) into the ground. We pressured him on offense and kept running on defense."

FROM ST. JOHN'S COACH LOU CARNESECCA:

(On Marquette) "The best defensive club I have ever played against. They're marvelous. I hate to lose, but my kids didn't quit. Their whole team deserved the MVP award."

FROM MARQUETTE PLAYER RIC COBB:

"All the time in practice, you hear that voice screaming at you 'get up, get up, play defense, play defense.' You'll do anything to silence that voice." "I just wanted to win it. I was coming back home and I wanted to win it for the people of New York."

ALL-TOURNAMENT TEAM

First team: Dean Meminger (Marquette); Danny Hester (LSU); Pete Maravich (LSU); Jim Oxley (Army); Mike Gyovai (Army). Second team: Joe DePre (St. John's); Joe Thomas (Marquette); Ric Cobb (Marquette);

Garfield Heard (Oklahoma); Rich Yunkas (Georgia Tech). Most Valuable Player: Dean Meminger

MARQUETTE 65, ST. JOHN'S (N.Y.) 53 • MARCH 21, 1970 MADISON SQUARE GARDEN • NEW YORK, N.Y.

St. John's	FG-FGA	FT-FTA	Reb	PF	А	TP
Ralph Abraham	1-6	2-4	10	3	0	4
Joe DePre	0-2	5-5	4	5	1	5
Billy Paultz	7-19	1-2	17	5	2	15
Jim Smyth	3-10	0-1	1	3	2	6
Richie Lyons	1-4	1-3	0	3	0	3
John DeVasto	3-3	2-2	0	3	4	8
Greg Cluess	2-4	4-5	4	3	1	8
Richie Gilkes	1-4	2-2	4	0	0	4
John Phillips	0-1	0-0	0	0	0	0
TOTALS	18-53	17-24	40	25	10	53
Marquette	FG-FGA	FT-FTA	Reb	PF	А	TP
Gary Brell	4-4	1-1	2	5	1	9
Joe Thomas	3-5	5-7	7	4	1	11
Ric Cobb	3-5	1-6	9	1	2	7
Jeff Sewell	8-16	6-7	3	4	4	22
Dean Meminger	4-14	8-13	3	1	4	16
Hugh McMahon	0-0	0-0	1	4	1	0
Jack Burke	0-0	0-0	0	1	0	0
Guy Lam	0-0	0-1	1	0	0	0
TOTALS	22-44	21-35	26	20	13	65

HALFTIME: MARQUETTE 35, ST. JOHN'S 25

The National Collegiate Athletic Association asked Marquette to dance Tuesday but the invitation was to the wrong ballroom and the Warriors, their feelings wounded, decided they would do their stepping with another partner at Madison Square Garden.

Marquette, expecting a bid in the NCAA Mideast Regional basketball tournament in Dayton, Ohio, was asked instead to leave its home area and play in the Midwest Regional at Fort Worth, Texas.

After five hours and 40 minutes of deliberation, Marquette's athletic board advised the NCAA to find some other independent school to fill the open berth in the Midwest and announced it would accept a bid to the National Invitational Tournament in New York. *Milwaukee Journal*

1974 NCAA RUNNERS-UP



First row (left to right): Assistant coach Hank Raymonds, Head coach Al McGuire, Assistant coach Rick Majerus. Second row: Manager Kevin Gleason, Dave Delsman, Lloyd Walton, Randy Buchmann, Paul Vollmer, Bill Neary, Greg Johnson, John Bryant, Bo Ellis, Craig Butrym, Maurice Lucas, Jerry Homan, Earl Tatum, Ed Daniels, Rick Campbell, Marcus Washington, Barry Brennan, Manager Bob Hyndman.

FROM MARQUETTE HEAD COACH AL MCGUIRE:

(On two technical fouls) "I would say that I lost the game there. I would say that I gave them two five-point plays and that was it. I had a bad day."

"I have no complaint with the way we played. We played just about as well as we could, but I didn't have a good coaching game."

"Officials never win or lose a game for anyone. North Carolina State is a better ball club than Marquette University."

"I think North Carolina State is a super ball club. We gave them an alley fight for a while. But they have no weak spots, plus that little guy can really run the show. They've got an aircraft carrier in (Tom) Burleson a battleship in (David) Thompson and destroyers all over the place."

FROM MARQUETTE PLAYER MARCUS WASHINGTON:

"This night, in this tournament, North Carolina State was the best. I think we could have played better, but they are the best."

"We stopped playing defense. I don't think we pressed as well as we should have. We weren't playing well right off the bat. I think we were a little tight. This is all new to us."

FROM MARQUETTE PLAYER BO ELLIS:

"We'll be back. Not here, but somewhere else in a championship game. This was the wrong place and the wrong time, but we'll be back."

FROM MARQUETTE PLAYER MAURICE LUCAS:

"The technicals? We never got back on our feet after that. That first one was five points. That got them back in the game and gave them their momentum. Mad at him? How can I be mad at him? He's the coach, and he's the coach of the year. They are a good ball club, you know. They've only lost once in the last two years."

ALL-TOURNAMENT TEAM

David Thompson (North Carolina State);Tom Burleson (North Carolina State); Monte Towe (North Carolina State); Maurice Lucas (Marquette); Bill Walton (UCLA). **Outstanding Player:** David Thompson

North Carolina State 76, Marquette 64 • March 25, 1974 GREENSBORO COLISEUM • GREENSBORO, N.C.

Marquette	FG-FGA	FT-FTA	Reb	PF	Α	В	S	Min	TP
Bo Ellis	6-16	0-0	11	5	1	0	3	39	12
Earl Tatum	2-7	0-0	3	4	1	1	0	20	4
Maurice Lucas	7-13	7-9	13	4	0	1	0	40	21
Lloyd Walton	4-10	0-0	2	2	2	0	0	24	8
Marcus Washington	3-13	5-8	4	3	0	0	5	35.5	11
Dave Delsman	0-0	0-0	0	2	0	0	0	5	0
Ed Daniels	1-3	1-2	0	3	2	0	0	17.5	3
Rick Campbell	2-3	0-0	1	3	0	0	1	12	4
Jerry Homan	0-4	1-2	6	2	1	1	0	6	1
Barry Brennan	0-0	0-0	0	1	0	0	0	1	0
TOTALS	25-69	14-21	43	29	7	3	9	200	64
North									
Carolina State	FG-FGA	FT-FTA	Reb	PF	Α	В	S	Min	TP
Tim Stoddard	3-4	2-2	7	5	2	0	3	25.5	8
David Thompson	7-12	7-8	7	3	2	1	3	40	21
Tom Burleson	6-9	2-6	11	4	0	7	1	36	14
Morris Rivers	4-9	6-9	2	2	5	0	3	40	14
Monte Towe	5-10	6-7	3	1	2	0	1	37.5	16
Phil Spence	1-2	1-2	3	2	3	0	1	18.5	3
Mark Moeller	0-0	0-0	0	0	0	0	0	2.5	0
TOTALS	26-46	24-34	34	17	14	8	12	200	76

HALFTME: NORTH CAROLINA STATE 39, MARQUETTE 30. TURNOVERS: NORTH CAROLINA STATE 23, MARQUETTE 18. TECHNICAL FOULS: COACH MCGUIRE - 2. OFFICIALS: JIM HOWELL, IRV BROWN. ATTENDANCE: 15,742



167

1977 NCAA CHAMPIONS



(left to right): Jim Boylan, Bill Neary, Ulice Payne, Butch Lee, Jim Dudley, Gary Rosenberger, Bernard Toone, Jerome Whitehead, Craig Butrym, Robert Byrd, Bo Ellis. Not pictured: Mark Lavin.

From Marquette Head Coach Al McGuire:

(Immediately following game) "I think they fell apart in the second half. We hung in there." (How do you feel?) "Emotionally drained. I'm pleased for the guys. It doesn't seem real. Ya know, you think about something like this, but ... I've always been an alley fighter. I don't usually get into the silk lace situations. It seems like it is preordained, but I don't like to use the words of TV announcers, the cliches."

(in the interview room) "We put in the four corners just yesterday in the hour allotted us for practice. We figured to run it and look for the good shot, keeping the big men underneath. For a while, both teams were playing a chess game."

"I was not emotional until a five-second count triggered me. I trigger easily. As a coach, you have to be constantly alert. Right now, I feel washed out.

"Once the avalanche came and we were tied, I tried to stop the avalanche by delays and I called timeouts. Usually we try to do it by contact lens timeouts or something like that. You have to stop the momentum no matter what."

"At the end of the game, I sat there and thought of all the locker rooms, the dirty jocks, the PALS, and the other things that a New Yorker street fighter knows when growing up."

From Marquette Player Bo Ellis:

(On McGuire's last game) "It's a super way to go, for him and for us. I'm glad for him, I'm glad for me, I'm glad for the team, I'm glad for the people of Milwaukee and even for those who said we wouldn't get this far."

From Marquette Player Butch Lee:

(On what it is like playing for McGuire) "It's not bad for the older guys. They know what to expect. For the freshmen, it gets rough. You have to get some good ear plugs."

From North Carolina Head Coach Dean Smith:

"We went into the four corners to get them out of a zone. That's a great zone with 6-9 players -Bo Ellis, Bernard Toone and Jerome Whitehead - in there. (Bruce) Buckley went in for a layup and either Bo or Whitehead blocked it. Then they went into their delay game. They hit all of their free throws down the stretch. Of course, that is what we did to get here.

From North Carolina Player Phil Ford:

"I don't want anybody to quote me as saying that my elbow affected my play out there or cost us the game. But, I feel that I have been useless to the team for the last two games. Anytime that you play for the national championship, that should give you enough to win."

From North Carolina Player Mike O'Koren:

"I knew that we were going to come back, but I didn't expect it to be that quick. And I knew that once we got the lead, we would go into the four corners and get them to chase us. But Marquette played the four corners smart. They laid back and didn't foul us."

All-Tournament Team

Mike O'Koren (North Carolina); Butch Lee (Marquette); Cedric Maxwell (UNC Charlotte); Bo Ellis (Marquette); Jerome Whitehead (Marquette); Walter Davis (North Carolina). Outstanding Player: Butch Lee

Marquette 67, North Carolina 59 • March 28, 1977 The Omni • Atlanta, Ga.

				, ,					
North Carolina	FG-FGA	FT-FTA	Reb	PF	А	В	S	Min	TP
Walter Davis	6-13	8-10	8	4	3	0	2	33	20
Mike O'Koren	6-10	2-4	11	5	0	1	1	30.5	14
Rich Yonakor	3-5	0-0	4	0	1	0	1	25.5	6
Phil Ford	3-10	0-0	2	3	5	0	0	38	6
John Kuester	2-6	1-2	0	5	6	0	0	31	5
Steve Krafcism	1-1	0-0	0	0	0	0	0	10	2
Tom Zaliagins	2-3	0-0	0	3	0	0	1	10	4
Dudley Bradley	1-1	0-0	0	2	0	0	0	5.5	2
Bruce Buckey	0-1	0-0	0	1	0	0	0	10.5	0
Jeff Wolf	0-1	0-0	1	0	0	0	0	3	0
Dave Colescott	0-0	0-0	0	0	0	0	0	1.5	0
Woody Coley	0-0	0-0	0	0	0	0	0	0.5	0
Ged Doughton	0-0	0-0	0	0	0	0	0	0.5	0
John Virgil	0-0	0-0	0	1	0	0	0	0.5	0
TOTALS	24-51	11-16	28	24	15	1	5	200	59
Marquette	FG-FGA	FT-FTA	Reb	PF	Α	В	S	Min	TP
Bo Ellis	5-9	4-5	9	4	3	1	1	39.5	14
Bill Neary	0-2	0-0	0	1	0	0	0	11.5	0
Jerome Whitehead	2-8	4-4	11	2	2	2	0	38.5	8
Butch Lee	6-14	7-7	3	1	2	0	3	40	19
Jim Boylan	5-7	4-4	4	3	0	0	1	33	14
Gary Rosenberger	1-1	4-4	1	1	1	0	0	8.5	6
Bernard Toone	3-6	0-1	0	1	0	0	0	29	6
TOTALS	22-47	23-25	29	13	8	3	5	200	67


HALFTIME: MARQUETTE 39, NORTH CAROLINA 27 TURNOVERS: NORTH CAROLINA 14, MARQUETTE 11 TECHNICAL FOULS: TOONE - 1 OFFICIALS: PAUL GALVAN, REGGIE COPELAND ATTENDANCE: 16,086.

1993-94 GREAT MIDWEST CONFERENCE REGULAR SEASON CHAMPIONS



Front Row (left to right): Roney Eford, Carl Hren, Shane Littles, Anthony Pieper, Tony Miller, Joel Pogodzinski, William Gates, Robb Logterman, Faisal Abraham. Second row (left to right): Manager Jordan Wells, Special assistant Mark Anglavar, Assistant coach Bo Ellis, Abel Joseph, Chris Crawford, Amal McCaskill, Head coach Kevin O'Neill, Jim McIlvaine, Damon Key, Dwaine Streater, Assistant coach Craig McMillan, Head trainer David Leigh, Team chaplain Rev. William Kelly, S.J., Assistant coach Dan Theiss.


1995 NATIONAL INVITATION TOURNAMENT RUNNERS-UP



First row (left to right): Manager Patrick Sturm, Manager Jon Hoff, Manager Jim Mews, Manager Peter Ranola. Second row: Roney Eford, Anthony Pieper, William Gates, Aaron Hutchins, Tony Miller, Mark Harris, Zack McCall, Shane Littles, Wade Harbin. Third row: Administrative assistant Darrin Kibel, Assistant coach Mike Rice, Faisal Abraham, Dwaine Streater, Abel Joseph, Richard Shaw, Head coach Mike Deane, Amal McCaskill, Chris Crawford, Assistant coach Bo Ellis, Trainer Dave Leigh, Assistant coach Dan Theiss.




1996-97 CONFERENCE USA TOURNAMENT CHAMPIONS



First row (left to right); Manager Jim Mews, Manager Mike McMahon, Manager Chris Roche, Manager Pat Sturm Second row (left to right): John Polonowski, John Cliff, Bart Miller, Marcus West, Anthony Pieper, Aaron Hutchins, Alton Mason, Mike Bargen, Zack McCall. Third row (left to right): Administrative assistant Sean Rivers, Assistant coach Mike Rice, Assistant coach Bo Ellis, Faisal Abraham, Abel Joseph, Richard Shaw, Head coach Mike Deane, Jarrod Lovette, Chris Crawford, Trainer David Leigh, Assistant athletic director Tom Ford, Assistant coach Dan Theiss, Team chaplain Rev. William Kelly, S.J.

2002-03 NCAA FINAL FOUR - C-USA REGULAR SEASON CHAMPIONS




Front row (left to right): Assistant coach Jeff Strohm, Jared Sichting, Karon Bradley, Travis Diener, Head coach Tom Crean, Dwyane Wade, Joe Chapman, Assistant coach Darrin Horn, Assistant coach Dwayne Stephens. Back row: Student manager Dean Manglona, Head athletic trainer Steve Condon, Special assistant Trey Schwab, Andy Freund, Terry Sanders, Scott Merritt, Chris Grimm, Robert Jackson, Steve Novak, Todd Townsend, Head strength and conditioning coach Scott Holsopple, Head student manager Dan Idstein, Father William Kelly.


NCAA TOURNAMENT RECORDS - MU


Теам	
Points 101 vs. Missouri (OT)	2003
Field Goals Made 40 vs. Ohio	1974
Field Goals Attempted 89 vs. Austin Peay	1973
Field Goal Percentage 58.1% (25-43)vs. Miami (Ohio)	1971
Three-Point Field Goals Made 12 vs. Missouri	2003
Three-Point Field Goals Attempted 30 vs. Arkansas	1996
Three-Point Field Goal Percentage 66.7% (12-18) vs. Missouri	2003
Free Throws Made	1955
Free Throws Attempted	1955
Free Throw Percentage 95.0% (19-20) vs. Missouri	2003
Rebounds	
58 vs. Michigan State58 vs. Bowling Green	1959 1959
Assists 21 vs. Kentucky	2003


ALLFOROR

INDIVIDUAL	
Points 37 Terry Rand vs. Miami (Ohio)	1955
Field Goals Made 16 Terry Rand vs. Miami (Ohio)	1955
 Field Goals Attempted Allie McGuire vs. Austin Peay Marcus Washington vs. Minnesota Marcus Washington vs. Kentucky 	1973 1972 1972
 Three-Point Field Goals Made 5 Steve Novak vs Alabama 5 Steve Novak vs. Kentucky 5 Travis Diener vs. Missouri 5 Travis Diener vs. Holy Cross 	2006 2003 2003 2003
Three-Point Field Goals Attempted14 Dominic James vs. Alabama14 Anthony Pieper vs. Arkansas	2006 1996
Free Throws Made 14 Dean Meminger vs. Kentucky	1971
Free Throws Attempted 18 Rube Schulz vs. Iowa	1955
Rebounds 21 Don Kojis vs. Michigan State	1959
Assists 11 Dwyane Wade vs. Kentucky	2003
Blocked Shots 5 Bo Ellis vs. Kentucky	1975
Steals 5 Marcus Washington vs. NC State	1974












NCAA TOURNAMENT RECORDS - OPPONENTS




Maurice Lucas was named to the 1974 NCAA Final Four All-Tournament Team. He is shown here shooting over Tim Stoddard in the NCAA Championship game.

TEAM Points	
107 Kentucky	1968
Field Goals Made	
43 Kentucky	1968
43 Kentucky	1959
Field Goals Attempted 90 Bowling Green	1959
Field Goal Percentage 62.1% (23-37) Missouri	1982
Three-Point Field Goals Made 15 Missouri	2003
Three-Point Field Goals Attem 38 Kentucky	1994
Three-Point Field Goal Percen 52.2% (12-23) Alabama	tage 2006
Free Throws Made 29 Villanova 29 Kentucky	1980 1972
Free Throws Attempted 41 lowa	1955
Free Throw Percentage 95.4% (21-22) Vanderbilt	1974
Rebounds 54 Arkansas	1996
Assists 22 Kansas	2003
Blocked Shots	
8 Duke	1994
8 North Carolina State	1974
Steals	
16 Kentucky	1994




|--|

Poi	ints							
39	Austin Croshere (Providence)199	97						
	Field Goals Made14Dan Issel (Kentucky)1968							
	ld Goals Attempted Brad Leaf (Evansville) Clyde Turner (Minnesota)	1982 1972						
Th i 9	ree-Point Field Goals Made Rickey Paulding (Missouri)	2003						
	ree-Point Field Goals Attempt Rickey Paulding (Missouri)	t ed 2003						
	e Throws Made Austin Croshere (Providence)199	97						
	e Throws Attempted Austin Croshere (Providence)199	97						
	bounds Jim Brewer (Minnesota)	1972						
	sists Brandin Knight (Pittsburgh) Jave Meade (Holy Cross)	2003 2003						
Blc 7	o cked Shots Tom Burleson (North Carolina State)	1974						
Ste	als							
4 4 4	Travis Walton (Michigan State) Tony Delk (Kentucky) Rodrick Rhodes (Kentucky)	2007 1994 1994						

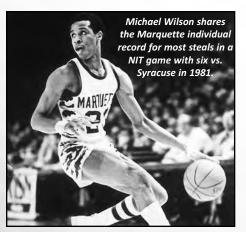


NIT RECORDS - MU

ALLFOROR



Теам	
Points	
101 vs. LSU	1970
Field Goals Made	
37 vs. Indiana 37 vs. LSU	1985 1970
	1970
Field Goals Attempted 74 vs. Indiana	1985
74 vs Providence	1963
Field Goal Percentage	
60.4% (29-48) vs. Nebraska	1987
Three-Point Field Goals Made	
15 vs. Penn State	1995
Three-Point Field Goals Attempte	d
27 vs. Iowa State (OT)	2004
Three-Point Field Goal Percentage	2
68.2% (15-22) vs. Penn State	1995
Free Throws Made	
27 vs. LSU	1970
Free Throws Attempted	
47 vs. LSU	1970
Free Throw Percentage	
90.9% (10-11) vs. Toledo	2004
Rebounds 51 vs. Villanova	1000
51 vs. villanova 51 vs. Providence	1963 1963
	1905
Assists 24 vs. Toledo	2004
	2004
Blocked Shots 5 vs. Iowa State	2004
5 vs. Creighton	1998
Steals	
16 vs. Drake	1986



Individual	
Points	
32 Anthony Pieper vs. Penn State	1995
Field Goals Made 12 George Thompson vs. Marshall	1967
Field Goals Attempted 28 Dick Nixon vs. Providence	1963
Three-Point Field Goals Made7Anthony Pieper vs. Penn State	1995
Three-Point Field Goals Attempte	d
9 Steve Novak vs. Toledo	2004
9 Anthony Pieper vs. Penn State	1995
Free Throws Made	
10 Anthony Pieper vs. St. Bonaventure	1995
10 Joe Thomas vs. LSU	1970
10 Dean Meminger vs. Utah	1970
10 Brian Brunkhorst vs. Marshall	1967
10 Bob Wolf vs. Providence	1967
Free Throws Attempted	
16 Anthony Pieper vs. St. Bonaventure	1995
Rebounds	
15 Amal McCaskill vs. Virginia Tech (OT)	1995
15 Ric Cobb vs. Massachusetts	1970
Assists	
12 Travis Diener vs. Toledo	2004
12 Tony Miller vs. South Florida (OT)	1995
	2000
Blocked Shots	1005
 Amal McCaskill vs. Penn State Amal McCaskill vs. USF (OT) 	1995 1995
3 Amal McCaskill vs. USF (OT) 3 Amal McCaskill vs. Auburn	1995
	1990
Steals	
6 Tony Miller vs. Penn State	1995
6 Michael Wilson vs. Syracuse	1981







NIT RECORDS - OPPONENTS


Теам	
Points	
96 Seton Hall 1	L956
Field Goals Made	
	1985
32 Providence 1	L967
Field Goals Attempted	
	1967
82 Providence 1	L963
Field Goal Percentage	
62.5% (30-48)Syracuse 1	L981
Three-Point Field Goals Made	
11 Penn State	L995
Three-Point Field Goals Attempte	d
25 Toledo 2	2004
Three-Point Field Goal Percentage	е
60.0% (3-5) Virginia Tech (OT)	1995
Free Throws Made	
30 Indiana 1	L985
Free Throws Attempted	
45 Indiana 1	L985
Free Throw Percentage	
84.2% (16-19) Tulsa	L967
Rebounds	
56 Providence 1	1963
Assists	
24 Indiana 1	L985
Blocked Shots	
6 Minnesota 1	1998
Steals	
13 Syracuse 1	L981

INDIVIDUAL	
Points 36 James Walker (Providence)	1967
Field Goals Made 12 James Walker (Providence) 12 Ray Flynn (Providence)	1967 1963
Field Goals Attempted 30 James Walker (Providence)	1963
Three-Point Field Goals Made 5 Dan Earl (Penn State)	1995
Three-Point Field Goals Attempt 11 Chuckie Atkins (South Florida) (OT) 11 Lance Weems (Auburn)	t ed 1995 1995
Free Throws Made 12 Pete Maravich (LSU) 12 James Walker (Providence)	1970 1967
Free Throws Attempted 16 Tony Ervin (Syracuse) 16 Pete Maravich (LSU)	1981 1970
Rebounds 17 Bill Paultz (St. John's, N.Y.)	1970
Assists 14 Stew Robinson (Indiana)	1985
Blocked Shots 5 Ricky Willis (W. Michigan)	2005
 Steals Jermaine Blackburn (Boise State) Shawn Good (Virginia Tech) (OT) Leo Rautins (Syracuse) 	2004 1995 1981










PEPSI BLUE & GOLD CLASSIC

In 2002, Marquette Athletics announced Pepsi as the title sponsor of the school's regular season men's basketball tournament, the Blue & Gold Classic. Pepsi's commitment has allowed the Department of Athletics to continue operating the nation's third-longest in-season men's basketball tournament.

As part of the multi-year sponsorship agreement, Pepsi makes an annual contribution to the University's Blue & Gold Fund. The Blue & Gold Fund provides scholarship support for student-athletes who compete on Marquette's 14 athletic programs.

Now in its 46th year, the Pepsi Blue & Gold Classic has been seen by over 800,000 basketball fans. In 1995, a single-night classic record 17,405 fans watched Marquette defeat Columbia, and UW-Green Bay upset Texas A&M. Overall, a two-night record crowd of 32,474 attended the 1995 Pepsi Blue & Gold Classic.

The Golden Eagles have won the classic 29 times, including the last six of eight. College basketball greats such as Florida State's Dave Cowens, LSU's Pete Maravich, and UCLA's Gail Goodrich have participated in the classic. Marquette players have dominated the tournament's Outstanding Player honor, with Bo Ellis, Travis Diener, Butch Lee, Dean Meminger, Glenn "Doc" Rivers, George Thompson and Dwyane Wade all having won the award.





ALL-TIME CLASSIC RESULTS

2006 PEPSI BLUE & GOLD CLASSIC

Championship:	North Dakota St. 64, Marquette 60	
Consolation:	Princeton 53, Northwestern St. 51	
First Round:	Marquette 83, Northwestern St. 67	
	North Dakota St. 57, Princeton 50	
Outstanding Player	Mike Nelson (North Dakota St.)	
Attendance:	28,367 (Fri. – 13,019; Sat. – 15,348)	
2005 PEPSI BLUE & GOLD CLASSIC		

2003 FEPSI DLUE & G	JED CLASSIC
Championship:	Winthrop 71, Marquette 64
Consolation:	IUPUI 58, Rice 56
First Round:	Marquette 82, Rice 65
	Winthrop 73, IUPUI 50
Outstanding Player:	Craigh Bradshaw (Winthrop)
Attendance:	22 337 (Fri – 11 218: Sat – 11 119)

2004 PEPSI BLUE & GOLD CLASSIC

Championship:	Marquette 66, Kent State 61	Cha
Consolation:	Binghamton 57, Sam Houston State 44	Cor
First Round:	Marquette 84, Sam Houston State 71	Firs
	Kent State 77, Binghamton 52	
Outstanding Player:	Travis Diener (Marquette)	Out
Attendance:	19,239 (Fri. – 9,119; Sat. – 10,120)	Atte

2003 PEPSI BLUE & GOLD CLASSIC

Championship:	Marquette 75, Valparaiso 70
Consolation:	ArkMonticello 86, Savannah State 67
First Round:	Marquette 79, Savannah State 41
	Valparaiso 72, ArkMonticello 53
Outstanding Player:	Travis Diener (Marquette)
Attendance:	32,240 (Fri15,659; Sat16,581)

2002 PEPSI BLUE & GOLD CLASSIC

Championship:	Marquette 80, Texas-San Antonio 68
Consolation:	Idaho State 63, Coppin State 55
First Round:	Texas-San Antonio 76, Idaho State 71
	Marquette 64, Coppin State 46
Outstanding Player:	Dwyane Wade (Marquette)
Attendance:	25.418 (Fri12.507: Sat12.911)

2001 BLUE & GOLD COCA-COLA CLASSIC

Championship:	Marquette 77, Sam Houston State 58	Ch
Consolation:	Northern Illinois 87, Texas Southern 65	Co
First Round:	Marquette 76, Texas Southern 40	Fin
	Sam Houston State 80, Northern Illinois 73	
Outstanding Player:	Cordell Henry (Marquette)	Ou
Attendance:	23,151 (Fri11,556; Sat11,595)	Att

2000 BLUE & GOLD COCA-COLA CLASSIC

Championship:	Marquette 69, Cal State Northridge 66
Consolation:	Kent State 61, Centenary 47
First Round:	Marquette 66, Centenary 47
	Cal State Northridge 89, Kent State 85
Outstanding Player:	Brian Wardle (Marquette)
Attendance:	18,043 (Fri8,941; Sat9,102)

1999 BLUE & GOLD COCA-COLA CLASSIC

Championship:	Marquette 57, Appalachian State 51
Consolation:	Toledo 71, Western Michigan 59
First Round:	Marquette 76, Western Michigan 69
	Appalachian State 68, Toledo 65
Outstanding Player:	Cordell Henry (Marquette)
Attendance:	19,639 (Fri9,655; Sat9,984)

1998 BLUE & GOLD COCA-COLA CLASSIC	
Championship:	Tulsa 67, Marquette 51
Consolation:	Vermont 67, Cornell 56
First Round:	Marquette 68, Cornell 51
	Tulsa 72, Vermont 61
Outstanding Player:	Michael Ruffin (Tulsa)
Attendance:	25,433 (Fri13,228; Sat12,205)

1997 FIRST BANK CLASSIC

Championship:	Marquette 68, St. Bonaventure 61
Consolation:	Montana State 82, Ohio 66
First Round:	Marquette 85, Montana State 60
	St. Bonaventure 59, Ohio 46
Outstanding Player:	Aaron Hutchins (Marquette)
Attendance:	26,516 (Fri14,304; Sat12,212)

1996 FIRST BANK CLASSIC

Championship:	Princeton 66, Marquette 62
Consolation:	Rice 82, Prairie View A&M 53
First Round:	Marquette 104, Prairie View A&M 49
	Princeton 59, Rice 54
Outstanding Player:	Brian Earl (Princeton)
Attendance:	28,386 (Fri13,376; Sat15,010

1995 First Bank Classic

Championship:	Marquette 64, WisGreen Bay 44
Consolation:	Texas A&M 65, Columbia 39
First Round:	Marquette 72, Columbia 45
	WisGreen Bay 60, Texas A&M 49
Outstanding Player:	Aaron Hutchins (Marquette)
Attendance:	32,474 (Fri17,405; Sat15,069)

1994 FIRST BANK CLASSIC

Championship:	Marquette 94, Northwestern 60
Consolation:	Siena 75, WisMilwaukee 58
First Round:	Marquette 101, WisMilwaukee 59
	Northwestern 79, Siena 70
Outstanding Player:	Roney Eford (Marquette)
Attendance:	31,825 (Fri17,377; Sat14,448)

1993 FIRST BANK CLASSIC

Championship:	WisGreen Bay 46, Marquette 45
Consolation:	Detroit Mercy 79, Texas Southern 73
First Round:	Marquette 85, Texas Southern 67
	WisGreen Bay 74, Detroit Mercy 63 (OT)
Outstanding Player:	Logan VanderVelden (WisGreen Bay)
Attendance:	29,612 (Fri15,772; Sat13,840)

1992 FIRST BANK CLASSIC

Championship:	Marquette 85, Manhattan 62	
Consolation:	North Carolina A&T 87, TCU 85 (OT)	
First Round:	Marquette 84, North Carolina A&T 43	
	Manhattan 67, TCU 42	
Outstanding Player:	Damon Key (Marquette)	
Attendance:	23,606 (Fri13,159; Sat10,447)	

1991 FIRST BANK CLASSIC

Championship:	Penn State 60, Marquette 56
Consolation:	St. Francis (N.Y.) 64, Columbia 59
First Round:	Marquette 71, Columbia 53
	Penn State 61, St. Francis (N.Y.) 51
Outstanding Player:	Freddie Barnes (Penn State)
Attendance:	24,150 (Fri11,403; Sat12,747)

1990 FIRST BANK CLASSIC

Championship:	Marquette 75, ArkLittle Rock 44
Consolation:	Cal State-Sacramento 79,
	Mississippi Valley State 71
First Round:	Marquette 96, Mississippi Valley St. 56
	ArkLittle Rock 67,
	Cal State-Sacramento 60
Outstanding Player:	Trevor Powell (Marquette)
Attendance:	26,323 (Fri12,726; Sat13,597)

1989 FIRST BANK CLASSIC

Championship:	Wisconsin 63, Marquette 58 (OT)
Consolation:	Gonzaga 55, UNC-Wilmington 48
First Round:	Marquette 76, UNC-Wilmington 54
	Wisconsin 63, Gonzaga 58
Outstanding Player:	Danny Jones (Wisconsin)
Attendance:	26,335 (Fri11,593; Sat14,742)

1988 FIRST BANK CLASSIC

Championship:	Wisconsin 70, Marquette 55
Consolation:	Rice 75, Maine 58
First Round:	Marquette 76, Rice 60
	Wisconsin 89, Maine 72
	Danny Jones (Wisconsin)
Attendance:	31,287 (Fri13,941; Sat17,346)

1987 FIRST BANK CLASSIC

Championship: Consolation:	Cleveland State 72, Marquette 70
	Air Force 57, Niagara 54
First Round:	Marquette 80, Air Force 52
	Cleveland State 86, Niagara 76
Outstanding Player	: Ken McFadden (Cleveland State)
Attendance:	19,114 (Mon9,096; Tues10,018)

1986 FIRST BANK CLASSIC

Championship:	Marquette 77, South Florida 61
Consolation:	Pepperdine 91, Columbia 67
First Round:	Marquette 79, Columbia 68 (2OT)
	South Florida 69, Pepperdine 65
Outstanding Player:	David Boone (Marquette)
Attendance:	19,420 (Fri9,570; Sat9,850)

1985 MILWAUKEE CLASSIC

Championship:	Marquette 60, Cal State-Long Beach 48
Consolation:	Penn State 54, Valparaiso 40
First Round:	Marquette 70, Valparaiso 57
	Cal State-Long Beach 47, Penn State 45
Outstanding Player:	Kerry Trotter (Marquette)
Attendance:	17,700 (Fri8,825; Sat8,875)

1984 MILWAUKEE CLASSIC

Championship:	Gonzaga 60, Marquette 54
Consolation:	Drake 81, Lehigh 59
First Round:	Marquette 85, Lehigh 56
	Gonzaga 56, Drake 38
Outstanding Player:	Bryce McPhee (Gonzaga)
Attendance:	17,896 (Fri8,844; Sat9,052)

ALL FOR ONE.

1983 MILWAUKEE CLASSIC

Championship:	Marquette 59, Miami (Ohio) 47
Consolation:	McNeese State 61, Davidson 57
First Round:	Marquette 69, McNeese State 55
	Miami (Ohio) 70, Davidson 52
Outstanding Player:	Dwayne Johnson (Marquette)
Attendance:	19,153 (Tues9,301; Wed9,852)

1982 MILWAUKEE CLASSIC

Championship:	Marquette 69, Cincinnati 52
Consolation:	LaSalle 62, WisGreen Bay 51
First Round:	Marquette 57, WisGreen Bay 47
	Cincinnati 76, LaSalle 73
Outstanding Player:	Steve Black (LaSalle)
Attendance:	20,797 (Mon10,225; Tues10.572)

1981 MILWAUKEE CLASSIC

Championship:	Marquette 74, Arizona State 68
Consolation:	UC-Irvine 77, East Tennessee State 75
First Round:	Marquette 96, East Tennessee State 84
	Arizona State 88, UC-Irvine 73
Outstanding Player:	Glenn "Doc" Rivers (Marquette)
Attendance:	20.866 (Mon10.214: Tues10.652)

1980 MILWAUKEE CLASSIC

Championship:	Marquette 68, Clemson 67
Consolation:	Cal State-Bakersfield 48, Illinois State 47
First Round:	Marquette 95, Cal State-Bakersfield 60
	Clemson 67, Illinois State 56
Outstanding Player:	Michael Wilson (Marquette)
Attendance:	20 633 (Fri -10 034: Sat -10 599)

1979 MILWAUKEE CLASSIC

Championship:	Rhode Island 64, Marquette 57	
Consolation:	St. Mary's (Calif.) 82, Fairfield 69	
First Round:	Marquette 100, St. Mary's (Calif.) 74	
	Rhode Island 74, Fairfield 57	
Outstanding Player:	Oliver Lee (Marquette)	
Attendance:	20,849 (Fri10,234; Sat10,615)	

1978 MILWAUKEE CLASSIC

Championship:	Marguette 61, UNC-Charlotte 57	þ
Consolation:	St. Bonaventure 83, North Texas State 67	1
First Round:	Marquette 84, North Texas State 69	p
	UNC-Charlotte 74, St. Bonaventure 61	ĺ.
Outstanding Player:	Bernard Toone (Marquette)	ľ
Attendance:	21,876 (10,938 each night, capacity)	4

1977 MILWAUKEE CLASSIC

Championship:	Marquette 65, Texas 56
Consolation:	Eastern Kentucky 79, Army 71
First Round:	Marquette 90, Eastern Kentucky 73
	Texas 74, Army 73
Outstanding Player:	Jerome Whitehead (Marquette)
Attendance:	21,876 (10,938 each night, capacity)

1976 MILWAUKEE CLASSIC

Marquette 64, Wisconsin 57
Clemson 128, Boston College 76
Marquette 67, Clemson 49
Wisconsin 74, Boston College 66
Butch Lee (Marquette)
21,876 (10,938 each night, capacity)

1975 MILWAUKEE CLASSIC

Championship:	Marquette 82, Wisconsin 66
Consolation:	Miami (Ohio) 90, Stanford 72
First Round:	Marquette 79, Miami (Ohio) 52
	Wisconsin 70, Stanford 64
Outstanding Player:	Bo Ellis (Marquette)
Attendance:	21,876 (10,938 each night, capacity)

1974 MILWAUKEE CLASSIC

Championship:	Marquette 73, Virginia 55
Consolation:	Georgia 91, Wisconsin 89 (OT)
First Round:	Marquette 100, Georgia 70
	Virginia 86, Wisconsin 78
Outstanding Player:	Bo Ellis (Marquette)
Attendance:	21,876 (10,938 each night, capacity)

1973 MILWAUKEE CLASSIC

Championship:	Marquette 49, Wisconsin 48 (OT)
Consolation:	Arizona 86, Southern Methodist 82
First Round:	Marquette 76, Arizona 62
	Wisconsin 74, Southern Methodist 73
Outstanding Player:	Maurice Lucas (Marquette)
Attendance:	21,876 (10,938 each night, capacity)

1972 MILWAUKEE CLASSIC

Championship:	Marquette 75, Wisconsin 73 (2OT)
Consolation:	Rice 72, Yale 70 (OT)
First Round:	Marquette 71, Rice 40
	Wisconsin 90, Yale 64
Outstanding Player:	Kerry Hughes (Wisconsin)
Attendance:	21,047 (Fri10,301; Sat10,746)

1971 MILWAUKEE CLASSIC

Championship:	Marquette 74, Marshall 72
Consolation:	Wisconsin 82, Georgetown 62
First Round:	Marquette 88, Georgetown 44
	Marshall 85, Wisconsin 83
Outstanding Player:	Bob Lackey (Marquette)
Attendance:	21,492 (10,746 each night, capacity)

1970 MILWAUKEE CLASSIC

Championship:	Marquette 72, Wisconsin 69
Consolation:	Texas 85, Dartmouth 76
irst Round:	Marquette 98, Dartmouth 55
	Wisconsin 89, Texas 73
Dutstanding Player:	Dean Meminger (Marquette)
Attendance:	21,492 (10,746 each night, capacity)

1969 MILWAUKEE CLASSIC

Championship:	Marquette 64, Wisconsin 43
Consolation:	Utah State 80, Delaware 66
First Round:	Marquette 99, Delaware 71
	Wisconsin 81, Utah State 74
Outstanding Player:	Dean Meminger (Marquette)
Attendance:	19,678 (Fri8,932; Sat10,746)

1968 MILWAUKEE CLASSIC

Championship:	Marquette 59, Wisconsin 56 (OT)
Consolation:	Ohio 68, Army 60
First Round:	Marquette 62, Army 42
	Wisconsin 74, Ohio 68
Outstanding Player:	George Thompson (Marquette)
Attendance:	20,881 (Fri10,135; Sat10,746)

1967 MILWAUKEE CLASSIC

Championship:	Wisconsin 70, Marquette 62
Consolation:	Florida State 130, LSU 100
First Round:	Marquette 78, Florida State 58
	Wisconsin 96, LSU 94
Outstanding Player:	George Thompson (Marquette)
Attendance:	21,156 (Fri10,410; Sat10,746)

1966 MILWAUKEE CLASSIC

Championship:	Wisconsin 88, South Carolina 84
Consolation:	Marquette 82, Fordham 58
First Round:	South Carolina 63, Marquette 61
	Wisconsin 67, Fordham 66
Outstanding Player:	Chuck Nagle (Wisconsin)
Attendance:	18,712 (Fri8,090; Sat10,622)

1965 MILWAUKEE CLASSIC

Championship:	Marquette 75, Washington 74
Consolation:	West Virginia 101, Wisconsin 93
First Round:	Marquette 100, West Virginia 87
	Washington 81, Wisconsin 67
Outstanding Player:	Ron Williams (West Virginia)
Attendance:	13,425 (Fri5,585; Sat7,840)

1964 MILWAUKEE CLASSIC

Championship:	UCLA 115, Boston College 93
Consolation:	Marquette 62, Wisconsin 61
First Round:	UCLA 61, Marquette 52
	Boston College 86, Wisconsin 85
Outstanding Player:	Gail Goodrich (UCLA)
Attendance:	15,820 (Fri6,930; Sat8,890)

1963 MILWAUKEE CLASSIC

Championship:	Wisconsin 104, Georgia Tech 84
Consolation:	Marquette 98, Dartmouth 69
First Round:	Georgia Tech 84, Marquette 83
	Wisconsin 94, Dartmouth 68
Outstanding Player:	Ken Gustafson (Wisconsin)
Attendance:	14,520 (Fri6,540; Sat7,980)

1962 MILWAUKEE CLASSIC

Wisconsin 70, Marquette 56
Navy 73, Utah 58
Marquette 76, Navy 56
Wisconsin 94, Utah 72
Ken Siebel (Wisconsin)
19,486 (Fri8,740; Sat10,746)



INDIVIDUAL AWARDS

Glenn "Doc" Rivers was presented the Olympia Award in 1983 following his selection as the Most Valuable Player of the U.S. team in international competition in Cali, Colombia. The Olympia Award recognizes and rewards excellence and achievements by amateur athletes.



National Awards

Basketball Weekly Player of the Year Award Butch Lee - 1977-78

> Henry Iba Corinthian Award (nation's top defensive player) Jim McIlvaine - 1993-94

Naismith Award (United Press International Player of the Year) Butch Lee - 1977-78

Rupp Award (Associated Press Player of the Year Award) Butch Lee - 1977-78



Robert L. and William P. McCahill Award

The Robert L. and William P. McCahill Award is presented annually to the Marquette senior athlete from the previous year who has demonstrated the highest performance in scholarship, leadership and athletics. It is awarded by the William J. McCahill, Sr., family in honor of Marine Captain Robert L. McCahill, a former standout Marquette football player who earned the bronze star and gave his life for his country on Iwo Jima during World War II and his brother, the late Marine Colonel William P McCahill., who starred on the MU track & field team, was a noted historian and author of three books, and served as the Executive Director of the President's Committee on Employment of the Handicapped for 27 years.

Year	Athlete	Sport(s)	Year	Athlete	Sport(s)
1946	William Chandler	Men's basketball	1982	Linda Raymonds	Women's tennis
1947	Raymond Kuffel	Men's basketball	1983	Steve Pribramsky	Men's track and field
1948	Charles Schuette	Football;	1984	Laurie Hottinger	Women's cross country;
		Men's track and field			Women's track and field
1949	Joseph Gagliardo	Football		Marc Marotta	Men's basketball
1950	Allan Molgaard	Football	1985	Patrick Sorrentino	Men's soccer
1951	Richard Schmandt	Men's track and field	1986	Keith Hanson	Men's cross country;
1952	Daniel Makowski	Football			Men's track and field
1953	James Tobias	Football	1987	Jim Schmitz	Wrestling
1954	John Bennett	Men's track and field	1988	Clare Look-Jaeger	Women's track and field;
1955	Russell Wittberger	Men's basketball			Women's tennis
1956	David Donarski	Football	1989	Peter Bandettini	Men's track and field
1957	Robert Walczak	Men's basketball	1990	Meg Mulcahy	Women's tennis
1958	Edward Hoyle	Men's track and field	1991	Sherri Goll	Volleyball
1959	Charles Mulcahy	Men's tennis	1992	Peppur Chambers	Women's track and field
1960	Frank Mestnik	Football	1993	Christine Spindler	Women's track and field
1961	Donald Kojis	Men's basketball	1994	Kristen Maskala	Women's basketball
1962	No award given			Jim McIlvaine	Men's basketball
1963	Ronald Glaser	Men's basketball	1995	Christine Kennedy	Women's basketball
1964	Robert Hornak	Men's basketball		Chago Navarro	Men's cross country;
1965	Richard Andrews	Wrestling			Men's track and field
1966	Thomas Flynn	Men's basketball;	1996	Jane Richards	Women's track and field
		Men's track and field	1997	Christy Rice	Women's cross country;
1967	Robert Wolf	Men's basketball			Women's track and field
1968	Philip Buerk	Wrestling		Scott Ziemba	Men's soccer
1969	George Thompson	Men's basketball	1998	Martha Meyer	Volleyball
1970	Ric Cobb	Men's basketball	1999	Joy Krekelberg	Women's track and field
1971	Dean Meminger	Men's basketball	2000	Kelly Roethe	Women's soccer
1972	Charles Besser	Golf		Lisa Oldenburg	Women's basketball
1973	Allie McGuire	Men's basketball	2001	Brian Wardle	Men's basketball
1974	David Lugert	Men's soccer		Rhegan Hyypio	Women's soccer
1975	Richard Rock	Men's soccer	2002	Joe Herington	Men's track and field;
1976	Peter Glaeser	Men's track and field			Men's cross country
1977	Michael Jarecki	Wrestling		Kristi Johnson	Women's basketball
1978	Butch Lee	Men's basketball	2003	Kate Gordon	Women's Soccer
1979	Michael Banaham	Men's soccer	2004	Susan Barth	Women's track and field
1980	Kathy Andrykowski	Women's basketball;	2005	Brianna Dahm	Women's track and field
		Volleyball	2006	Steve Novak	Men's basketball
1981	John Rydeski	Men's track and field			

177

M CLUB HALL OF FAME

Class of 1972

Joseph (Red) Dunn - Football; Conrad Jennings - Men's Track and Field Coach, Athletic Director; Donald Kojis - Men's Basketball; Donald McFayden - Hockey; Ralph Metcalfe - Men's Track and Field; Gene Ronzani - Men's Basketball, Football, Men's Track and Field

Class of 1974

Raymond Buivid - Football; J. Edward Mullen - Men's Basketball; Melvin "Bus" Shimek - Men's Track and Field, Men's Track and Field Coach; John Sisk - Football, Men's Track and Field; Kenneth Wiesner - Men's Basketball, Men's Track and Field

Class of 1980

Robert Allen - Men's Track and Field; John Bennett - Men's Track and Field; Eugene Berce - Men's Basketball; Al McGuire - Athletic Director, Men's Basketball Coach; George Thompson - Men's Basketball; Robert Weingart - Athletic Trainer

Class of 1985

Ronald Drzewiecki - Football; Barney Karpfinger - Wrestling, Wrestling Coach; Ernest Kukla - Football, Men's Basketball, Men's Track and Field; Alfred "Butch" Lee - Men's Basketball

Class of 1988

William Chandler - Men's Basketball Coach; Ward Cuff - Football, Men's Track and Field; Dr. Charles Eichenberger - Team Physician; Maurice "Bo" Ellis - Men's Basketball; Arthur Krueger - Football; Dean Meminger - Men's Basketball; Charles Mulcahy - Men's Tennis

Class of 1991

Men's Basketball 1977 National Championship Team; George Andrie - Football; Kathy Andrykowski - Women's Basketball, Volleyball; Frank Glaser - Men's Basketball; Men's Track and Field; Hayden Knight - Men's Soccer; Stan Lowe -Athletic Director; Maurice Lucas - Men's Basketball; Frank Murray - Football Coach, Men's Basketball Coach



All-America selection Tony Smith (above) is the most recent former men's basketball player to be added to the M Club Hall of Fame

Class of 1996

Women's Cross Country 1982 National Championship Team; Harlow Hellstrom - Wrestling, Wrestling Coach; Ray Kuffel - Men's Basketball, Football; Terry Rand - Men's Basketball; Hank Raymonds - Athletic Director, Men's Basketball Coach; John Rydeski - Men's Track and Field; Julie Sievers - Women's Basketball; Katie Webb - Women's Cross Country, Women's Track and Field

Class of 1999

Men's Basketball 1970 NIT Championship Team; Keith Hanson - Men's Cross Country, Men's Track and Field; Clare Look - Women's Track and Field, Women's Tennis; Fred McGaver - Wrestling; Milt Trost - Football, Men's Track and Field; Dave Uhrich - Men's Cross Country, Men's Track and Field; Barb Vanlieshout - Women's Tennis

Class of 2004

Phil Buerk - Wrestling; Jim Chones - Men's Basketball; Ed Hoyle - Track & Field; Kristen Maskala - Women's Basketball; Glenn "Doc" Rivers - Men's Basketball; Tat Shiely - Women's Basketball & Volleyball, Athletic Administration; Earl Tatum - Men's Basketball


Class of 2006

Men's Basketball 1974 NCAA Runner-up Team; Dan Fax - Track & Field; Ana Fernandez - Women's Tennis; William Kumprey - Wrestling; Elisa Penalvo - Women's Tennis; Kelly Roethe - Women's Soccer; Tony Smith - Men's Basketball; Abbie Willenborg - Women's Basketball

178



M CLUB HALL OF FAME - MEN'S BASKETBALL



Gene Berce was selected to the M Club Hall of Fame in 1980. He was among the nation's leading scorers in 1947-48 and broke his own school record with 35 points against Notre Dame, his final Marquette appearance. He led Marquette in scoring in 1945, 1947 and 1948 and established single-season scoring records each year.

Ray Kuffel lettered on Marquette's basketball team in 1941-42, 1942-43 and 1946-47. He was the team's leading scoring in 1941-42 and 1942-43. He also was a three-year letterwinner in football and was named an All-American and an All-Catholic All American in 1946. Kuffel was the second recipient of Marquette's McCahill Award. He was inducted into the M Club Hall of Fame in 1996.

Gene Ronzani was Marquette's first nine-time letterwinner and was a member of the M Club Hall of Fame's inaugural class. He captained the 1933 basketball team and led the cagers to a 40-15 record during his three seasons. He was a member of Marquette's undefeated football team in 1930 and held the school records in the javelin and shot put.


ANNUAL CAPTAINS, TOP SCORERS & REBOUNDERS



ALL FOR

OR





		Loading	Loading
Season	Captain(s)	Leading Scorer	Leading Rebounder
1916-17	John Fay	Al Delmore (7.3 ppg)	*
1917-18	J.C. Long	Al Delmore (5.1 ppg)	*
1918-19	No games	(*******	
1919-20	Mark O'Malley	Mark O'Malley (*)	*
1920-21	Mark O'Malley	Red Dunn (*)	*
1921-22	Dukes Deford	Dick Quinn (7.0 ppg)	*
1922-23	Red Dunn	Dick Quinn (*)	*
1923-24	Dick Quinn	Dick Quinn (*)	*
1924-25	John Fahay	Robert Demoling (3.6 ppg)	*
1925-26	Robert Demoling	Robert Demoling (*)	*
1926-27	Ed Herte	Floyd Razner (4.5 ppg)	*
1927-28	Floyd Razner	Jim O'Donnell (6.3 ppg)	*
1928-29	Walter Gerbert	Roy Andrew (5.3 ppg)	*
1929-30	Jim O'Donnell	Roy Andrew (6.7 ppg)	*
	Joe King	, , , , , , , , , , , , , , , , , , , ,	*
1930-31	•	Whitey Budrunas (8.9 ppg)	*
1931-32	Whitey Budrunas	Whitey Budrunas (8.9 ppg)	
1022.22	Frank Zummach		*
1932-33	Gene Ronzani	Ray Morstadt (9.6 ppg)	
4000 0 0	Al Shipley		*
1933-34	Adolph Gorychka	Ray Morstadt (8.5 ppg)	Ŧ
	Ed Mullen		
1934-35	Ray Morstadt	Ray Morstadt (10.9 ppg)	*
1935-36	Cy Rubado	Charles Eirich (5.7 ppg)	*
1936-37	Bob O'Keefe	Glenn Adams (5.0 ppg)	*
1937-38	Al Cofone	Paul Sokody (6.7 ppg)	*
	George Hesik		
	Paul Sokody		
1938-39	Erwin Graf	Bob Deneen (11.4 ppg)	*
	Dave Quabius		
1939-40	Bob Deneen	Bob Deneen (9.7 ppg)	*
	Bill McDonald		
1940-41	Bill Komenich	Bill Komenich (7.2 ppg)	*
1941-42	Bernol Ketchum	Ray Kuffel (8.4 ppg)	*
	Matt Reichl		
1942-43	Bill Chandler, Jr.	Ray Kuffel (8.9 ppg)	*
	Jerry Schudrowitz		
1943-44	Bill Chandler, Jr.	Howie Kallenberger (12.1 ppg)	*
1944-45	Bill Chandler, Jr.	Gene Berce (13.4 ppg)	*
1945-46	Orlando Palesse	Howie Kallenberger (9.3 ppg)	*
	Bob Rosendahl		
1946-47	Chuck Polzin	Gene Berce (14.7 ppg)	*
1947-48	Gene Berce	Gene Berce (17.7 ppg)	*
1948-49	Frank McCabe	Frank McCabe (12.7 ppg)	*
1949-50	Joe Faupl	Mel Peterson (10.1 ppg)	*
1950-51	Russ Geldmacher	Grant Wittberger (12.8 ppg)	Grant Wittberger (10.5 rpg)
1951-52	Gene Schramka	Russ Wittberger (12.0 ppg)	Grant Wittberger (9.1 rpg)
1952-53	Dick Schwab	Russ Wittberger (19.4 ppg)	Russ Wittberger (8.5 rpg)
	Glenn Sievers	0FFB/	G (F8/
1953-54	Ralph Wilson	Terry Rand (15.2 ppg)	Terry Rand (10.3 rpg)
1954-55	Rube Schulz	Terry Rand (15.9 ppg)	Terry Rand (14.7 rpg)
	Russ Wittberger	···· , ····· (10:0 PPB)	· -·· , ····· (± ··· · PB)
1955-56	Don Bugalski	Terry Rand (20.3 ppg)	Terry Rand (13.1 rpg)
1956-57	Dennis Carroll	Mike Moran (20.4 ppg)	John Glaser (14.0 rpg)
1957-58	John Glaser	Mike Moran (17.1 ppg)	Walt Mangham (10.2 rpg)
1958-59	Gene Suppelsa	Mike Moran (18.1 ppg)	Don Kojis (13.0 rpg)
1959-60	Jim Kollar	Don Kojis (20.9 ppg)	Don Kojis (15.4 rpg)
1960-61	Ed Carter	Don Kojis (20.3 ppg)	Don Kojis (17.1 rpg)
1961-62	Dick Nixon	Ron Glaser (16.4 ppg)	Dave Erickson (8.4 rpg)
1961-62	Dick Nixon	Ron Glaser (17.6 ppg)	Dave Erickson (8.8 rpg)
1963-64	John Stone	Tom Flynn (17.3 ppg)	Tom Flynn (10.2 rpg)
1964-65	Tom Flynn	Tom Flynn (16.5 ppg)	Paul Carbins (11.7 rpg)
1965-66	Tom Flynn	Bob Wolf (22.0 ppg)	Paul Carbins (11.4 rpg)
1966-67	Bob Wolf	Bob Wolf (18.4 ppg)	Brian Brunkhorst (7.8 rpg)



Looding	Loading		
Leading Season	Leading Captain(s)	Scorer	Rebounder
1967-68	Brian Brunkhorst	George Thompson (22.9 ppg)	George Thompson (8.6 rpg)
1968-69		George Thompson (20.2 ppg)	Ric Cobb (9.7 rpg)
1969-70	Joe Thomas	Dean Meminger (18.8 ppg)	Ric Cobb (9.1 rpg)
1970-71	Dean Meminger	Dean Meminger (21.2 ppg)	Jim Chones (11.5 rpg)
1971-72	Bob Lackey	Bob Lackey (15.2 ppg)	Larry McNeill (9.2 rpg)
1972-73	Allie McGuire	Larry McNeill (17.6 ppg)	Maurice Lucas (10.9 rpg)
1973-74		Maurice Lucas (15.8 ppg)	Maurice Lucas (10.6 rpg)
1974-75	Rick Campbell	Bo Ellis (16.3 ppg)	Bo Ellis (10.5 rpg)
1975-76	Earl Tatum	Earl Tatum (18.3 ppg)	Bo Ellis (9.3 rpg)
15/5/0	Lloyd Walton		Do Ellis (5.5 (96)
1976-77	Bo Ellis	Butch Lee (19.6 ppg)	Bo Ellis (8.3 rpg)
1977-78	Butch Lee	Butch Lee (17.7 ppg)	Jerome Whitehead (8.3
rpg)	Dutch Lee	butch Lee (17.7 ppg)	Jerome Winterlead (0.5
1978-79	Bernard Toone	Bernard Toone (18.7 ppg)	Bernard Toone (6.7 rpg)
1979-80	Robert Byrd	Sam Worthern (16.9 ppg)	Robert Byrd (10.0 rpg)
1979-80	Michael Wilson	Oliver Lee (17.7 ppg)	Oliver Lee (6.5 rpg)
		(III)	, , , , ,
1981-82	Michael Wilson	Michael Wilson (16.1 ppg)	Dean Marquardt (6.6 rpg)
1982-83	Glenn Rivers	Glenn Rivers (13.2 ppg)	Marc Marotta (6.0 rpg)
1002.04	Terrell Schlundt		
1983-84	Marc Marotta	Dwayne Johnson (14.0 ppg)	Marc Marotta (7.1 rpg)
	Terry Reason		
	Don Smolinski		
1984-85	Robert Hall	Kerry Trotter (12.4 ppg)	Kerry Trotter (6.2 rpg)
4007 65	Mandy Johnson		
1985-86	Walter Downing	David Boone (15.3 ppg)	David Boone (10.6 rpg)
	Kerry Trotter		
1986-87	David Boone	David Boone (15.9 ppg)	David Boone (8.8 rpg)
1987-88	Pat Foley	Tony Smith (13.1 ppg)	Trevor Powell (6.0 rpg)
1988-89	Mike Flory	Trevor Powell (15.1 ppg)	Trevor Powell (6.3 rpg)
1989-90	Tony Smith	Tony Smith (23.8 ppg)	Trevor Powell (7.8 rpg)
1990-91	Mark Anglavar	Damon Key (13.2 ppg)	Trevor Powell (7.3 rpg)
	Rod Grosse		
	Trevor Powell		
1991-92	Ron Curry	Damon Key (13.6 ppg)	Ron Curry (7.2 rpg)
	Damon Key		
	Jim McIlvaine		
1992-93	Ron Curry	Ron Curry (14.4 ppg)	Ron Curry (8.1 rpg)
	Damon Key		
	Tony Miller		
1993-94	Damon Key	Damon Key (15.6 ppg)	Jim McIlvaine (8.3 rpg)
	Robb Logterman		
	Tony Miller		
1994-95	Tony Miller	Roney Eford (13.2 ppg)	Amal McCaskill (8.5 rpg)
1995-96	Roney Eford	Aaron Hutchins (14.0 ppg)	Amal McCaskill (8.9 rpg)
1996-97	Anthony Pieper	Chris Crawford (14.9 ppg)	Faisal Abraham (6.5 rpg)
1997-98	Abel Joseph	Aaron Hutchins (15.2 ppg)	Jarrod Lovette (6.9 rpg)
1998-99	Mike Bargen	Brian Wardle (12.3 ppg)	Mike Bargen (5.4 rpg)
	Jarrod Lovette		6 (1970)
1999-00	John Cliff	Brian Wardle (16.6 ppg)	Oluoma Nnamaka (6.7 rpg)
	Brian Wardle		(
2000-01	Brian Wardle	Brian Wardle (18.8 ppg)	Odartey Blankson (5.5 rpg)
2001-02	Jon Harris	(FF6)	,
	Oluoma Nnamaka	Dwyane Wade (17.8 ppg)	Dwyane Wade (6.6 rpg)
2002-03	Dwyane Wade	Dwyane Wade (21.5 ppg)	Robert Jackson (7.5 rpg)
2002-05	Travis Diener	Travis Diener (18.8 ppg)	Scott Merritt (7.1 rpg)
	Terry Sanders	1010 PPB/	
2004-05	Travis Diener	Travis Diener (19.7 ppg)	Marcus Jackson (8.5 rpg)
2004-03	Marcus Jackson	114113 Dictici (13.7 PP6)	marcus succisin (0.5 rpg)
	Todd Townsend		
2005-06		Stave Novak (17 5 ppg)	Stove Novak (5 Orna)
2003-00	Joe Chapman	Steve Novak (17.5 ppg)	Steve Novak (5.9rpg)
2006 07	Steve Novak		Oversene Perme (C.O
2006-07	Dan Fitzgerald	Dominic James (14.9 ppg)	Ousmane Barro (6.9 rpg)
	Dominic James		
	Wesley Matthews		
.	Jerel McNeal		

*not available

Chris Crawford

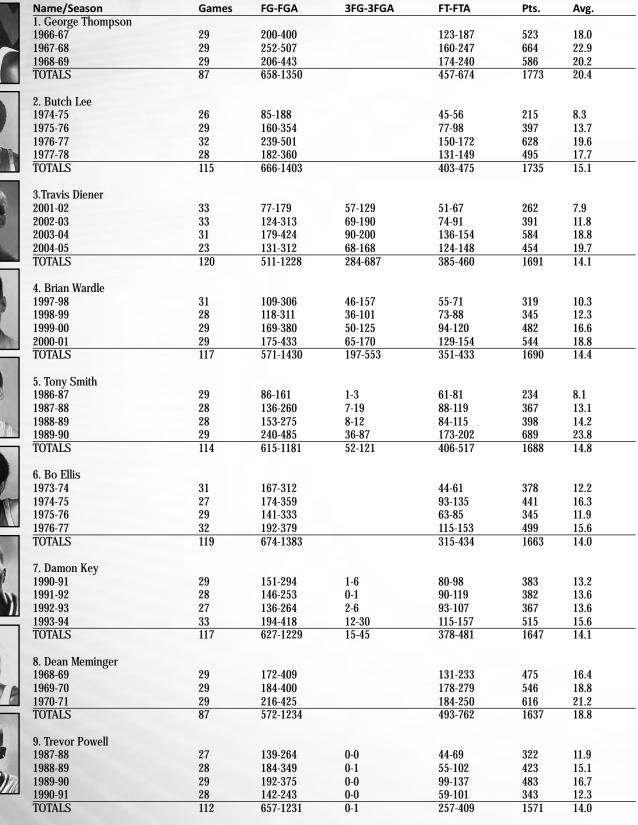
Oluoma Nnamaka



ALL-TIME LEADING SCORERS

Games





FT-FTA

Pts.











10. Steve Novak						
2002-03	33	67-133	55-109	31-33	220	6.7
2002-03	31	118-290	89-207	62-68	387	12.5
2003-04	31	127-278	89-193	76-84	419	13.5
2004-05	31	173-363	121-259	76-84 74-76	419 541	17.5
TOTALS	126	485-1,065	354-768	243-261	1567	12.4
IUIALS	120	403-1,005	334-700	243-201	1307	12.4
11. Don Kojis						
1958-59	29	152-383		99-174	403	13.9
1959-60	25	219-481		85-142	523	20.9
1960-61	27	232-536		114-174	578	21.4
TOTALS	81	603-1400		298-490	1504	18.6
12. Bob Wolf						
1964-65	26	123-312		126-179	372	14.3
1965-66	26	215-457		143-198	573	22.0
1966-67	29	205-427		124-172	534	18.4
TOTALS	81	543-1196		393-549	1479	18.3
19 Donou Efand						
13. Roney Eford	28	100 997	20 69	69 70	207	11.0
1992-93		108-237	29-68	62-78	307	11.0
1993-94	33 33	126-302	39-96	48-70	339	10.3
1994-95		154-367	49-132	79-119	436	13.2
1995-96	31	146-346	33-94	64-85	389	12.5
TOTALS	125	524-1252	150-390	253-352	1471	11.8
14. Aaron Hutchins						
1994-95	33	55-134	26-72	44-61	180	5.5
1995-96	31	136-363	71-192	90-106	433	14.0
1996-97	31	145-347	65-184	60-86	415	13.4
1997-98	27	137-310	59-144	78-94	411	15.2
TOTALS	122	473-1154	221-592	272-347	1439	11.8
15. Mike Moran						
1956-57	23	170-400		130-192	470	20.4
1957-58	21	134-295		91-127	359	17.1
1958-59	29	195-413		136-206	526	18.1
TOTALS	73	499-1108		357-525	1355	18.6
40 D 100-1						
16. Russ Wittberger						
1951-52	25	122-*		55-88	299	12.0
1952-53	24	161-360		143-199	465	19.4
1953-54	25	118-275		91-127	327	13.1
1954-55	26	95-217		72-115	262	10.1
TOTALS	100	496-*		361-529	1353	13.5
17 Cordoll Honry						
17. Cordell Henry	90	66 100	97 01	50.65	200	79
1998-99	29 20	66-199 01 255	27-84	50-65	209	7.2
1999-00	29	91-255	34-109	48-60	264	9.1 12.0
2000-01	29	134-305	30-95	76-105	374	12.9
2001-02	<u>33</u> 120	181-396	50-133	88-106	500	15.2
TOTALS	120	472-1155	141-421	262-336	1347	11.2
17. Ron Glaser						
1960-61	27	150-371		94-124	394	14.6
1961-62	26	162-380		102-127	426	16.4
1962-63	20	203-417		102-127	420 510	10.4 17.6
	20			300-390	1330	16.2
	82	212-1108				
	82	515-1168			1000	1012
TOTALS 18. Terry Rand						
TOTALS 18. Terry Rand 1953-54	26	152-232		91-146	395	15.2
TOTALS 18. Terry Rand 1953-54	26 27					
1902-05 TOTALS 18. Terry Rand 1953-54 1954-55 1955-56	26	152-232		91-146	395	15.2























ALL FOR

DR E.

















19. Michael Wilson	90	70.170		00.44	100	r 0
1978-79	29	70-170		28-44	168	5.8
979-80	27	97-216		36-49	230	8.5
.980-81	31	158-289		69-89	385	12.4
1981-82	32	201-395		114-159	516	16.1
TOTALS	119	526-1070		247-341	1299	10.9
20. Tom Flynn						
1963-64	26	189-457		72-112	450	17.3
964-65	26	162-430		106-149	430	16.5
1965-66	26	153-385		96-137	402	15.5
TOTALS	78	504-1272		274-398	1282	16.4
21 Dugana Wada						
21. Dwyane Wade	0.0	000 450	10 50	107 155	571	17.0
2001-02	33	223-458	18-52	107-155	571	17.8
2002-03	33	251-501	14-44	194-249	710	21.5
TOTALS	66	474-959	32-96	301-404	1281	19.7
22. Jim McIlvaine						
1990-91	28	84-145	0-0	55-92	223	8.0
1991-92	29	102-187	0-0	95-126	299	10.3
1992-93	28	111-192	0-0	85-119	307	11.0
1993-94	33	170-322	0-0	109-164	449	13.6
TOTALS	118	467-846	0-0	344-501	1278	10.8
23. Anthony Pieper						
1993-94	33	52-139	20.02	90.90	100	4.0
			30-93	29-39	163	4.9
1994-95	33	129-339	73-195	100-135	431	13.1
1995-96	30	111-268	62-162	64-77	348	11.6
1996-97	26	100-230	46-114	46-60	292	11.2
TOTALS	122	392-986	211-564	239-311	1234	10.1
Glenn "Doc" Rivers						
1980-81	31	182-329		70-119	434	14.0
1981-82	29	173-382		70-108	416	14.3
1982-83	29	163-373		58-95	384	13.2
TOTALS	89	518-1084		198-322	1234	13.9
Earl Tatum						
	16	10.96		4.5	94	15
1972-73	16 21	10-26		4-5	24	1.5
1973-74	31	136-293		40-67	312	10.1
1974-75	27	156-325		55-76	367	13.6
1975-76	29	241-493		49-64	531	18.3
TOTALS	103	543-1137		148-212	1234	12.0
26. Oliver Lee						
1977-78	26	36-75		18-25	90	3.5
1978-79	26	70-124		36-41	176	6.8
1979-80	26	181-363		51-64	413	15.9
1980-81	31	232-458		84-99	548	17.7
TOTALS	109	519-1020		189-229	1227	11.3
27. Kerry Trotter						
	90	E7 100		97 90	1.4.1	4.0
1982-83	29	57-120		27-39	141	4.9
1983-84	30	127-279		57-79	311	10.4
1984-85	29	142-286		76-94	360	12.4
1985-86	30	152-331		105-131	409	13.6
TOTALS	118	478-1016		265-343	1221	10.3



28. Robb Logterman							
1990-91	29	103-267	54-148	51-61	311	10.7	
1991-92	29	124-257	69-155	39-55	356	12.3	1000
1992-93	28	61-164	46-124	32-39	200	7.1	
<u>1993-94</u>	33	109-244	75-168	41-49	334	10.1	
TOTALS	119	397-932	244-595	163-204	1201	10.1	
29. Bernard Toone							
1975-76	29	63-110		33-39	159	5.5	
1976-77	32	57-139		27-38	141	4.4	00
1977-78	28	119-235		22-32	260	9.3	
1978-79	29	236-483		71-83	543	18.7	1er
TOTALS	118	478-1016		265-343	1103	9.3	
30. Scott Merritt							
2000-01	29	61-142	3-10	48-67	434	14.0	60
2001-02	33	65-142	0-3	65-89	416	14.3	
2002-03	33	119-253	1-10	94-121	333	10.1	(
2003-04	31	122-271	2-6	102-144	348	11.2	N N
TOTALS	126	367-808	6-29	309-421	1049	8.3	
31. Chris Crawford							
1993-94	18	9-25	6-13	9-13	33	1.8	12.5
1994-95	33	72-163	17-45	43-67	204	6.2	
1995-96	31	118-280	29-84	83-116	348	11.2	4 - 1
1996-97	31	165-352	33-86	100-130	463	14.9	
TOTALS	113	360-820	85-228	235-326	1048	9.3	
	110		00 440	200 020	1010	010	(CARED)
32. Rube Schulz							
1951-52	23	34-*		27-41	95	4.1	6 - 0
1952-53	24	75-199		103-140	253	10.5	
1953-54	26	96-273		110-148	302	11.6	
1954-55	27	121-296		150-203	392	14.5	
TOTALS	100	326-*		390-532	1042	10.4	
33. Ron Curry							6.01
1990-91	27	119-257	17-46	57-86	312	11.6	
1991-92	29	138-233	1-2	47-76	324	11.2	
1992-93	28	164-303	2-9	74-100	404	14.4	
TOTALS	84	421-793	20-57	178-262	1040	12.4	
34. Dwayne Johnson		101 000		17	0.10	0.0	
1981-82	30	101-200		47-77	249	8.3	600
1982-83	29	146-294		66-95	358	12.3	25
1983-84	30	177-345		66-107	420	14.0	
TOTALS	89	424-839		179-279	1027	11.6	
Tony Miller							
1991-92	29	59-167	28-77	39-76	185	6.4	
1992-93	28	73-176	46-98	55-82	247	8.8	10164
1993-94	33	76-221	41-120	46-86	239	7.2	
1994-95	33	113-340	63-187	67-118	356	10.8	EA
TOTALS	123	321-904	178-482	207-362	1027	8.3	
97 Iland Walt							
37. Lloyd Walton	0.1	110 000		54.00	000	0.4	
1973-74	31	119-282		54-69	292	9.4	
1974-75	27	168-369		71-90	407	15.1	CEP
1975-76 TOTALS	29	131-308		45-57	307	10.6	
TOTALS	87	418-959		170-216	1006	11.5	
*not available							

	G	REB.	AVG.
1. Don Kojis	U	NLD.	AVG.
1958-59	29	376	13.0
1959-60	25	384	15.0
1960-61 TOTALS	27 81	462 1222	17.1 15.1
TUTALS	91	1222	15.1
2. Bo Ellis			
1973-74	31	264	8.5
1974-75	27	284	10.5
1975-76	29	271	9.3
1976-77	32	266	8.3
TOTALS	119	1085	9.1
3. Terry Rand			
1953-54	26	268	10.3
1954-55	27	396	14.7
1955-56	24	314	13.1
TOTALS	77	978	12.7
A Walt Mangham			
4. Walt Mangham 1957-58	22	225	10.2
1958-59	22	372	10.2
1959-60	25	372	12.8
TOTALS	76	938	13.0
TUTALS	70	330	12.5
5. Tom Flynn			
1963-64	26	264	10.2
1964-65	26	273	10.5
1965-66	26	234	9.0
TOTALS	78	771	9.9
6. Paul Carbins			
1963-64	8	35	4.4
1964-65	26	305	11.7
1965-66	26	297	11.4
1966-67	19	131	6.9
TOTALS	79	768	9.7
7 Traver Devuell			
7. Trevor Powell	27	161	6.0
1987-88 1988-89	27 28	161 175	6.0 6.3
1989-90	28	225	7.8
1990-91	29	223	7.8
TOTALS	112	765	6.8
TOTALS	112	705	0.0
8. John Glaser			
1955-56	24	182	7.6
1956-57	25	349	14.0
1957-58	22	222	10.1
TOTALS	71	753	10.6
9. Damon Key			
1990-91	29	165	5.7
1991-92	28	159	5.7
1992-93	27	155	5.7
1993-94	33	260	7.9
TOTALS	117	739	6.39

	~		
	G	REB.	AVG.
10. Amal McCaskill			
1991-92	15	47	3.1
1993-94	33	108	3.3
1994-95	33	279	8.5
1995-96	30	266	8.9
TOTALS	111	700	6.3
11. Roney Eford			
1992-93	28	117	4.2
1993-94	33	206	6.2
1994-95	33	213	6.5
1995-96	31	160	5.2
TOTALS	125	697	5.6
12. George Thompson			
1966-67	29	209	7.2
1967-68	29	205	8.6
1968-69	29	230	7.9
TOTALS	<u>2</u> 3 87	688	7.9
TUTALS	8/	000	7.9
13. Scott Merritt			
2000-01	29	104	3.6
2001-02	33	145	4.4
2002-03	33	218	6.6
2003-04	31	220	7.1
TOTALS	126	687	5.5
14. Jerome Whitehead			
1975-76	29	186	6.4
1976-77	32	262	8.2
1977-78	28	232	8.3
TOTALS	89	680	7.6
15. Jim McIlvaine	20	122	4 7
1990-91	28	132	4.7
1991-92	29	134	4.6
1992-93	28	134	4.8
1993-94	33	273	8.3
TOTALS	118	673	5.7
16. Mike Moran			
1956-57	23	256	11.1
1957-58	21	185	8.8
1958-59	29	229	7.9
TOTALS	73	670	9.2
17. Dave Erickson			
1960-61	27	190	7.0
1961-62	26	211	8.1
1962-63	28	247	8.8
TOTALS	81	648	8.0
18. Maurice Lucas			
1972-73	29	315	10.9
1973-74	31	328	10.9
TOTALS	60	643	10.0 10.7
	00	U 4J	10.7

ALL FOR OR ONE.



	G	REB.	AVG.
19. Marc Marotta			
	20	00	2.0
1980-81	30	89	3.0
1981-82	31	136	4.4
1982-83	29	175	6.0
1983-84	30	212	7.1
TOTALS	120	612	5.1
			•
20. Joe Thomas			
	20	105	2.0
1967-68	29	105	3.6
1968-69	29	256	8.8
1969-70	29	246	8.5
TOTALS	87	607	7.0
21. Rube Schulz			
1951-52	23	*	*
1952-53	24	168	7.0
1953-54	24	216	8.3
1954-55	27	214	7.9
TOTALS	100	598	*
22. Ron Curry			
1990-91	27	163	6.0
1991-92	29	208	7.2
1992-93	28	226	8.1
TOTALS	84	597	7.1
TOTALS	04	557	<i>/.</i>
23. Jim Chones			
	20	222	44 F
1970-71	29	333	11.5
1971-72	21	250	11.9
TOTALS	50	583	11.7
24. Oluoma Nnamaka			
1998-99	25	123	4.9
1999-00	24	161	6.7
2000-01	29	152	5.2
2001-02	33	142	4.3
TOTALS	111	578	
TUTALS	111	5/8	5.2
25. Russ Wittberger			
1951-52	26	*	*
1952-53	24	205	8.5
1953-54	25	206	8.2
1954-55	26	166	6.4
TOTALS	101	577	*
	-		
26. David Boone			
1985-86	30	319	10.6
1986-87	29	256	8.8
TOTALS	59	575	9.7
 // -			
27. Kerry Trotter			
1982-83	29	78	2.7
1983-84	30	119	4.0
1984-85	29	179	6.2
1985-86	30	193	6.4
TOTALS	118	569	4.8
		505	
28. Bob Hornak			
	27	151	FC
1960-61	27	151	5.6
1961-62	26	204	7.8
1962-63	27	208	7.7
TOTALS	80	563	7.0

	G	REB.	AVG.
29. Earl Tatum	9	NLD.	
1972-73	16	19	1.2
1973-74	31	158	5.1
1974-75	27	182	6.7
1975-76	29	204	7.0
TOTALS	103	563	5.5
10 11 120	100		0.0
30. Tony Miller			
1991-92	29	128	4.4
1992-93	28	116	4.1
1993-94	33	162	4.9
1994-95	33	155	4.7
TOTALS	123	561	3.5
31. Faisal Abraham			
1993-94	28	41	1.5
1994-95	33	166	5.0
1995-96	31	156	5.0
1996-97	30	195	6.5
TOTALS	122	558	4.6
32. Tom Copa			
52. TOTT COPa 1983-84	20	124	4 5
1983-84 1984-85	30 31	134 171	4.5 5.5
1985-86	30	171	5.5 4.0
1986-87 TOTALS	29 120	132 558	4.6
TUTALS	120	550	4./
33. Brian Brunkhorst			
1965-66	26	166	6.4
1966-67	29	226	7.8
1967-68	26	162	6.2
TOTALS	81	554	6.8
34. Larry McNeill			
1971-72	29	266	9.2
1972-73	29	288	9.9
TOTALS	58	554	9.6
25 Die Cala			
35. Ric Cobb	20	204	0.7
1968-69	29	281	9.7
1969-70 TOTALS	29 58	264 545	9.1 9.4
TUTALS	30	545	9.4
36. Steve Novak			
2002-03	33	71	2.2
2003-04	31	143	4.6
2004-05	31	127	4.1
2005-06	31	183	5.9
TOTALS	76	524	4.2
37. Gerry Hopfensperg	-		
1954-55	27	176	6.5
1955-56	24	137	5.7
1956-57	25	194	7.8
TOTALS	76	508	6.7
29 Corp Broll			
38. Gary Brell	20	242	0.4
1969-70 1970-71	29 29	243 259	8.4 8.9
TOTALS	29 58	502	8.9 8.7
*not available	30	302	0.7

ALL-TIME CAREER LEADERS

G	mes Played		
	-	C1 11 1	2002.05
1.	126	Steve Novak	2002-06
	126	Joe Chapman	2002-06
	126	Scott Merritt	2000-04
4.	125	Roney Elford	1992-96
5.	123	Tony Miller	1991-95
6.	122	Aaron Hutchins	1994-98
	122	Faisal Abraham	1993-97
	122	Anthony Pieper	1993-97
	122	Mandy Johnson	1981-85
10		Travis Diener	
10			2001-05
	120	Cordell Henry	1998-02
	120	Tom Copa	1983-87
	120	Marc Marotta	1980-84
14	. 119	Robb Logterman	1990-94
	119	Michael Wilson	1978-82
	119	Bo Ellis	1973-77
Po	ints		
1.	1773	George Thompson	1966-69
2.	1735	Butch Lee	1974-78
3.	1691	Travis Diener	2001-05
4.	1690	Brian Wardle	1997-01
5.	1688	Tony Smith	1986-90
6.	1663	Bo Ellis	1973-77
7.	1647	Damon Key	1990-94
8.	1637	Dean Meminger	1968-71
9.	1571	Trevor Powell	1987-91
10	. 1567	Steve Novak	2002-06
Sc	oring Average		
	• •		1966-69
1.	20.4	George Thompson	
2.	19.7	Dwyane Wade	2001-03
3.	19.0	Jim Chones	1970-72
4.	18.8	Dean Meminger	1968-71
5.	18.6	Don Kojis	1958-61
6.	18.6	Mike Mogan	1956-59
7.	18.3	Bob Wolf	1964-67
8.	17.0	Terry Rand	1953-56
9.	16.4	Tom Flynn	1963-66
		Daw Classes	1960-63
10	. 16.2	Ron Glaser	1900-03
10	. 16.2	Kon Glaser	1900-05
	. 16.2 eld Goals Mad		1900-03
Fie 1.	eld Goals Mad 674	e Bo Ellis	1973-77
Fie 1. 2.	eld Goals Mad 674 666	e Bo Ellis Butch Lee	1973-77 1974-78
Fie 1. 2. 3.	eld Goals Mad 674 666 656	e Bo Ellis Butch Lee George Thompson	1973-77 1974-78 1966-69
Fie 1. 2. 3. 4.	eld Goals Mad 674 666 656 627	e Bo Ellis Butch Lee George Thompson Damon Key	1973-77 1974-78 1966-69 1990-94
Fie 1. 2. 3.	eld Goals Mad 674 666 656	e Bo Ellis Butch Lee George Thompson	1973-77 1974-78 1966-69
Fie 1. 2. 3. 4. 5.	eld Goals Mad 674 666 656 627	e Bo Ellis Butch Lee George Thompson Damon Key	1973-77 1974-78 1966-69 1990-94
Fie 1. 2. 3. 4. 5.	eld Goals Mad 674 666 656 627 615	e Bo Ellis Butch Lee George Thompson Damon Key Tony Smith Don Kojis	1973-77 1974-78 1966-69 1990-94 1987-90
Fie 1. 2. 3. 4. 5. 6. 7.	eld Goals Mad 674 666 656 627 615 603 572	e Bo Ellis Butch Lee George Thompson Damon Key Tony Smith Don Kojis Dean Meminger	1973-77 1974-78 1966-69 1990-94 1987-90 1958-61 1958-71
Fie 1. 2. 3. 4. 5. 6. 7. 8.	eld Goals Mad 674 666 656 627 615 603 572 571	e Bo Ellis Butch Lee George Thompson Damon Key Tony Smith Don Kojis Dean Meminger Brian Wardle	1973-77 1974-78 1966-69 1990-94 1987-90 1958-61 1968-71 1968-71
Fie 1. 2. 3. 4. 5. 6. 7.	eld Goals Mad 674 666 656 627 615 603 572 571 543	e Bo Ellis Butch Lee George Thompson Damon Key Tony Smith Don Kojis Dean Meminger Brian Wardle Earl Tatum	1973-77 1974-78 1966-69 1990-94 1987-90 1958-61 1968-71 1997-01 19972-76
Fie 1. 2. 3. 4. 5. 6. 7. 8.	eld Goals Mad 674 666 656 627 615 603 572 571	e Bo Ellis Butch Lee George Thompson Damon Key Tony Smith Don Kojis Dean Meminger Brian Wardle	1973-77 1974-78 1966-69 1990-94 1987-90 1958-61 1968-71 1968-71
Fie 1. 2. 3. 4. 5. 6. 7. 8. 9.	eld Goals Mad 674 666 656 627 615 603 572 571 543 543	e Bo Ellis Butch Lee George Thompson Damon Key Tony Smith Don Kojis Dean Meminger Brian Wardle Earl Tatum Bob Wolf	1973-77 1974-78 1966-69 1990-94 1987-90 1958-61 1968-71 1997-01 19972-76
Fie 1. 2. 3. 4. 5. 6. 7. 8. 9.	eld Goals Mad 674 666 656 627 615 603 572 571 543	e Bo Ellis Butch Lee George Thompson Damon Key Tony Smith Don Kojis Dean Meminger Brian Wardle Earl Tatum Bob Wolf	1973-77 1974-78 1966-69 1990-94 1987-90 1958-61 1968-71 1997-01 19972-76
Fie 1. 2. 3. 4. 5. 6. 7. 8. 9.	eld Goals Mad 674 666 656 627 615 603 572 571 543 543	e Bo Ellis Butch Lee George Thompson Damon Key Tony Smith Don Kojis Dean Meminger Brian Wardle Earl Tatum Bob Wolf	1973-77 1974-78 1966-69 1990-94 1987-90 1958-61 1968-71 1997-01 19972-76
Fie 1. 2. 3. 4. 5. 6. 7. 8. 9. Fie 1.	eld Goals Mad 674 666 656 627 615 603 572 571 543 543 543 543	e Bo Ellis Butch Lee George Thompson Damon Key Tony Smith Don Kojis Dean Meminger Brian Wardle Earl Tatum Bob Wolf mpted Brian Wardle	1973-77 1974-78 1966-69 1990-94 1987-90 1958-61 1968-71 1997-01 1972-76 1964-67
Fie 1. 2. 3. 4. 5. 6. 7. 8. 9. Fie 1. 2.	eld Goals Mad 674 666 656 627 615 603 572 571 543 543 543 543 244 600 Atte 1430 1403	e Bo Ellis Butch Lee George Thompson Damon Key Tony Smith Don Kojis Dean Meminger Brian Wardle Earl Tatum Bob Wolf mpted Brian Wardle Brian Wardle	1973-77 1974-78 1966-69 1990-94 1987-90 1958-61 1968-71 1997-01 1972-76 1964-67
Fie 1. 2. 3. 4. 5. 6. 7. 8. 9. Fie 1. 2. 3.	eld Goals Mad 674 666 656 627 615 603 572 571 543 543 543 543 eld Goals Atte 1430 1403	e Bo Ellis Butch Lee George Thompson Damon Key Tony Smith Don Kojis Dean Meminger Brian Wardle Earl Tatum Bob Wolf Mathe Brian Wardle Butch Lee Don Kojis	1973-77 1974-78 1966-69 1990-94 1987-90 1958-61 1968-71 1997-01 1972-76 1964-67
Fie 1. 2. 3. 4. 5. 6. 7. 8. 9. 9. Fie 1. 2. 3. 4.	eld Goals Mad 674 666 656 627 615 603 572 571 543 543 543 eld Goals Atte 1430 1400 1383	e Bo Ellis Butch Lee George Thompson Damon Key Tony Smith Don Kojis Dean Meminger Brian Wardle Earl Tatum Bob Wolf Brian Wardle Brian Wardle Butch Lee Don Kojis Bo Ellis	1973-77 1974-78 1966-69 1990-94 1987-90 1958-61 1997-01 1972-76 1964-67 1997-01 1974-78 1958-61 1958-61
Fie 1. 2. 3. 4. 5. 6. 7. 8. 9. Fie 1. 2. 3. 4. 5.	eld Goals Mad 674 666 656 627 615 603 572 571 543 543 543 eld Goals Atte 1430 1403 1403 1383 1350	e Bo Ellis Butch Lee George Thompson Damon Key Tony Smith Don Kojis Dean Meminger Brian Wardle Earl Tatum Bob Wolf mpted Brian Wardle Butch Lee Don Kojis Bo Ellis George Thompson	1973-77 1974-78 1966-69 1990-94 1987-90 1958-61 1968-71 1997-01 1972-76 1964-67 1997-01 1974-78 1958-61 1973-77 1966-69
Fie 1. 2. 3. 4. 5. 6. 7. 8. 9. 9. Fie 1. 2. 3. 4.	eld Goals Mad 674 666 656 627 615 603 572 571 543 543 543 eld Goals Atte 1430 1400 1383	e Bo Ellis Butch Lee George Thompson Damon Key Tony Smith Don Kojis Dean Meminger Brian Wardle Earl Tatum Bob Wolf Brian Wardle Brian Wardle Butch Lee Don Kojis Bo Ellis	1973-77 1974-78 1966-69 1990-94 1987-90 1958-61 1997-01 1972-76 1964-67 1997-01 1974-78 1958-61 1958-61
Fie 1. 2. 3. 4. 5. 6. 7. 8. 9. Fie 1. 2. 3. 4. 5.	eld Goals Mad 674 666 656 627 615 603 572 571 543 543 543 eld Goals Atte 1430 1403 1403 1383 1350	e Bo Ellis Butch Lee George Thompson Damon Key Tony Smith Don Kojis Dean Meminger Brian Wardle Earl Tatum Bob Wolf mpted Brian Wardle Butch Lee Don Kojis Bo Ellis George Thompson Tom Flynn	1973-77 1974-78 1966-69 1990-94 1987-90 1958-61 1968-71 1997-01 1972-76 1964-67 1997-01 1974-78 1958-61 1973-77 1966-69
Fie 1. 2. 3. 4. 5. 6. 7. 8. 9. Fie 1. 2. 3. 4. 5. 6. 7.	eld Goals Mad 674 666 656 627 615 603 572 571 543 543 543 eld Goals Atte 1430 1403 1400 1383 1350 1272 1252	e Bo Ellis Butch Lee George Thompson Damon Key Tony Smith Don Kojis Dean Meminger Brian Wardle Earl Tatum Bob Wolf mpted Brian Wardle Butch Lee Don Kojis Bo Ellis George Thompson Tom Flynn Roney Eford	1973-77 1974-78 1966-69 1990-94 1987-90 1958-61 19968-71 1997-01 1972-76 1964-67 1997-01 1974-78 1958-61 1973-77 1966-69 1963-66 1992-96
Fie 1. 2. 3. 4. 5. 6. 7. 8. 9. Fie 1. 2. 3. 4. 5. 6. 7. 8. 9. Fie 1. 2. 8. 9. 5. 5. 6. 7. 8. 9. 5. 6. 7. 8. 9. 5. 6. 7. 8. 9. 5. 6. 7. 8. 8. 7. 8. 8. 7. 8. 8. 7. 8. 8. 8. 8. 8. 8. 8. 8. 7. 8. 8. 8. 8. 8. 8. 8. 8. 8. 8	eld Goals Mad 674 666 656 627 615 603 572 571 543 543 543 eld Goals Atte 1430 1403 1400 1383 1350 1272 1252 1234	e Bo Ellis Butch Lee George Thompson Damon Key Tony Smith Don Kojis Dean Meminger Brian Wardle Earl Tatum Bob Wolf Mathematic Brian Wardle Butch Lee Don Kojis Bo Ellis George Thompson Tom Flynn Roney Eford Dean Meminger	1973-77 1974-78 1966-69 1990-94 1987-90 1958-61 1968-71 1997-01 1972-76 1964-67 1997-01 1974-78 1958-61 1973-77 1966-69 1963-66 1992-96 1992-96
Fig. 1. 2. 3. 4. 5. 6. 7. 8. 9. Fig. 1. 2. 3. 4. 5. 6. 7. 8. 9. Fig. 1. 2. 3. 4. 5. 6. 7. 8. 9. 5. 6. 7. 8. 9. 5. 6. 7. 8. 9. 5. 6. 7. 8. 9. 5. 6. 7. 8. 9. 5. 6. 7. 8. 9. 7. 8. 7. 8. 9. 7. 8. 9. 7. 8. 9. 7. 8. 9. 7. 8. 9. 7. 8. 9. 7. 8. 9. 9. 9. 9. 9. 9. 9. 9. 9. 9	eld Goals Mad 674 666 656 627 615 603 572 571 543 543 eld Goals Atte 1430 1403 1400 1383 1350 1272 1252 1234 1231	e Bo Ellis Butch Lee George Thompson Damon Key Tony Smith Don Kojis Dean Meminger Brian Wardle Earl Tatum Bob Wolf mpted Brian Wardle Butch Lee Don Kojis Bo Ellis George Thompson Tom Flynn Roney Eford Dean Meminger Trevor Powell	1973-77 1974-78 1966-69 1990-94 1987-90 1958-61 1968-71 1997-01 1972-76 1964-67 1974-78 1958-61 1973-77 1966-69 1963-66 1992-96 1968-71 1987-91
Fie 1. 2. 3. 4. 5. 6. 7. 8. 9. Fie 1. 2. 3. 4. 5. 6. 7. 8. 9. Fie 1. 2. 8. 9. 5. 5. 6. 7. 8. 9. 5. 6. 7. 8. 9. 5. 6. 7. 8. 9. 5. 6. 7. 8. 8. 7. 8. 8. 7. 8. 8. 7. 8. 8. 8. 8. 8. 8. 8. 8. 7. 8. 8. 8. 8. 8. 8. 8. 8. 8. 8	eld Goals Mad 674 666 656 627 615 603 572 571 543 543 eld Goals Atte 1430 1403 1400 1383 1350 1272 1252 1234 1231	e Bo Ellis Butch Lee George Thompson Damon Key Tony Smith Don Kojis Dean Meminger Brian Wardle Earl Tatum Bob Wolf Mathematic Brian Wardle Butch Lee Don Kojis Bo Ellis George Thompson Tom Flynn Roney Eford Dean Meminger	1973-77 1974-78 1966-69 1990-94 1987-90 1958-61 1968-71 1997-01 1972-76 1964-67 1997-01 1974-78 1958-61 1973-77 1966-69 1963-66 1992-96 1992-96
Fie 1. 2. 3. 4. 5. 6. 7. 8. 9. Fie 1. 2. 3. 4. 5. 6. 7. 8. 9. 10	eld Goals Mad 674 666 656 627 615 603 572 571 543 543 543 1400 1403 1400 1383 1350 1272 1252 1254 1252 1254 1231 1229	e Bo Ellis Butch Lee George Thompson Damon Key Tony Smith Don Kojis Dean Meminger Brian Wardle Earl Tatum Bob Wolf mpted Brian Wardle Butch Lee Don Kojis Bo Ellis George Thompson Tom Flynn Roney Eford Dean Meminger Trevor Powell Damon Key	1973-77 1974-78 1966-69 1990-94 1987-90 1958-61 1968-71 1997-01 1972-76 1964-67 1974-78 1958-61 1973-77 1966-69 1963-66 1992-96 1968-71 1987-91
Fie 1. 2. 3. 4. 5. 6. 7. 8. 9. Fie 1. 2. 3. 4. 5. 6. 7. 8. 9. 10	eld Goals Mad 674 666 656 627 615 603 572 571 543 543 543 1400 1403 1400 1383 1350 1272 1252 1254 1252 1254 1231 1229	e Bo Ellis Butch Lee George Thompson Damon Key Tony Smith Don Kojis Dean Meminger Brian Wardle Earl Tatum Bob Wolf mpted Brian Wardle Butch Lee Don Kojis Bo Ellis George Thompson Tom Flynn Roney Eford Dean Meminger Trevor Powell Damon Key mtage (min. 450 FGA)	1973-77 1974-78 1966-69 1990-94 1987-90 1958-61 1968-71 1997-01 1972-76 1964-67 1974-78 1958-61 1973-77 1966-69 1963-66 1992-96 1968-71 1987-91
Fie 1. 2. 3. 4. 5. 6. 7. 8. 9. Fie 1. 2. 3. 4. 5. 6. 7. 8. 9. 10	eld Goals Mad 674 666 656 627 615 603 572 571 543 543 543 1400 1403 1400 1383 1350 1272 1252 1254 1252 1254 1231 1229	e Bo Ellis Butch Lee George Thompson Damon Key Tony Smith Don Kojis Dean Meminger Brian Wardle Earl Tatum Bob Wolf mpted Brian Wardle Butch Lee Don Kojis Bo Ellis George Thompson Tom Flynn Roney Eford Dean Meminger Trevor Powell Damon Key	1973-77 1974-78 1966-69 1990-94 1987-90 1958-61 1968-71 1997-01 1972-76 1964-67 1974-78 1958-61 1973-77 1966-69 1963-66 1992-96 1968-71 1987-91
Fig 1. 2. 3. 4. 5. 6. 7. 8. 9. Fig 1. 2. 3. 4. 5. 6. 7. 8. 9. 10 Fig 10 Fig	eld Goals Mad 674 666 656 627 615 603 572 571 543 543 24d Goals Atte 1430 1403 1400 1383 1350 1272 1252 1234 1231 . 1229 24d Goal Perce	e Bo Ellis Butch Lee George Thompson Damon Key Tony Smith Don Kojis Dean Meminger Brian Wardle Earl Tatum Bob Wolf mpted Brian Wardle Butch Lee Don Kojis Bo Ellis George Thompson Tom Flynn Roney Eford Dean Meminger Trevor Powell Damon Key mtage (min. 450 FGA)	1973-77 1974-78 1966-69 1990-94 1987-90 1958-61 1997-01 1972-76 1964-67 1997-01 1974-78 1958-61 1973-77 1966-69 1963-66 1992-96 1968-71 1987-91 1990-94
Fid 1. 2. 3. 4. 5. 6. 7. 8. 9. 9. 7. 8. 9. 10 10 Fid 1. 2. 8. 9. 10 Fid 1. 2. 3. 4. 5. 6. 7. 8. 9. 9. 9. 9. 9. 9. 9. 9. 9. 9. 9. 9. 9.	eld Goals Mad 674 666 655 627 615 603 572 571 543 543 eld Goals Atte 1430 1403 1403 1400 1383 1350 1272 1252 1234 1231 1229 eld Goal Perce 58.8% 55.2%	e Bo Ellis Butch Lee George Thompson Damon Key Tony Smith Don Kojis Dean Meminger Brian Wardle Earl Tatum Bob Wolf mpted Brian Wardle Butch Lee Don Kojis Bo Ellis George Thompson Tom Flynn Roney Eford Dean Meminger Trevor Powell Deam Meminger Trevor Powell Damon Key mtage (min. 450 FGA) Ric Cobb Jim Mcllvaine	1973-77 1974-78 1966-69 1990-94 1987-90 1958-61 1997-01 1972-76 1964-67 1997-01 1974-78 1958-61 1973-77 1966-69 1963-66 1992-96 1968-71 1987-91 19890-94
Fig 1. 2. 3. 4. 5. 6. 7. 8. 9. 10 Fig 1. 2. 3. 4. 5. 6. 7. 8. 9. 10 Fig 10 10 10 10 10 10 10 10 10 10	eld Goals Mad 674 666 655 627 615 603 572 571 543 543 543 603 572 571 543 543 603 572 571 543 543 603 804 1400 1403 1400 1383 1350 1272 1252 1254 1252 1254 1252 1254 1252 1254 1252 1254 58.8% 55.2% 54.8%	e Bo Ellis Butch Lee George Thompson Damon Key Tony Smith Don Kojis Dean Meminger Brian Wardle Earl Tatum Bob Wolf mpted Brian Wardle Butch Lee Don Kojis Bo Ellis George Thompson Tom Flynn Roney Eford Dean Meminger Trevor Powell Damon Key mtage (min. 450 FGA) Ric Cobb Jim McIlvaine Jerome Whitehead	1973-77 1974-78 1966-69 1990-94 1987-90 1958-61 1968-71 1997-01 1972-76 1964-67 1997-01 1974-78 1958-61 1973-77 1966-69 1963-66 1992-96 1968-71 1987-91 1987-91 1987-91
Fid 1. 2. 3. 4. 5. 6. 7. 8. 9. 10 Fid 1. 2. 3. 4. 5. 6. 7. 8. 9. 10 Fid 1. 2. 3. 4. 5. 6. 7. 8. 9. 10 7. 10 7. 8. 9. 9. 9. 10 9. 10 9. 10 9. 10 9. 10 9. 10 9. 10 10 10 10 10 10 10 10 10 10 10 10 10	eld Goals Mad 674 666 656 627 615 603 572 571 543 543 543 1400 1403 1400 1383 1350 1272 1252 1252 1254 1252 1252 1254 1252 1252 1254 1252 1257 15	e Bo Ellis Butch Lee George Thompson Damon Key Tony Smith Don Kojis Dean Meminger Brian Wardle Earl Tatum Bob Wolf mpted Brian Wardle Butch Lee Don Kojis Bo Ellis George Thompson Tom Flynn Roney Eford Dean Meminger Trevor Powell Damon Key mtage (min. 450 FGA) Ric Cobb Jim McIlvaine Jerome Whitehead Jim Chones	1973-77 1974-78 1966-69 1990-94 1987-90 1958-61 1968-71 1997-01 1972-76 1964-67 1997-01 1974-78 1958-61 1973-77 1966-69 1963-66 1992-96 1968-70 1990-94 1975-78 1970-72
Field 1. 2. 3. 4. 5. 6. 7. 8. 9. 1. 2. 3. 4. 5. 6. 7. 8. 9. 10 Field 1. 2. 3. 4. 5. 6. 7. 8. 9. 9. 1. 2. 3. 4. 5. 6. 7. 8. 9. 9. 1. 2. 3. 4. 5. 6. 7. 8. 9. 9. 1. 2. 3. 4. 5. 6. 7. 8. 9. 1. 2. 3. 4. 5. 6. 7. 8. 9. 1. 2. 3. 4. 5. 6. 7. 8. 9. 1. 2. 3. 4. 5. 6. 7. 8. 9. 10 1. 2. 5. 7. 8. 9. 10 1. 2. 5. 8. 9. 10 1. 2. 5. 7. 8. 9. 10 1. 2. 5. 7. 8. 9. 10 1. 2. 5. 8. 9. 10 1. 2. 5. 8. 9. 1. 2. 5. 8. 9. 1. 2. 3. 4. 5. 5. 8. 9. 1. 2. 3. 4. 5. 5. 8. 9. 1. 2. 3. 4. 5. 5. 5. 5. 5. 5. 5. 5. 5. 5	eld Goals Mad 674 666 656 627 615 603 572 571 543 543 1430 1403 1403 1403 1403 1400 1383 1350 1272 1252 1234 1252 1234 1252 1234 1252 1234 1252 1234 1252 1254 1255 1	e Bo Ellis Butch Lee George Thompson Damon Key Tony Smith Don Kojis Dean Meminger Brian Wardle Earl Tatum Bob Wolf mpted Brian Wardle Butch Lee Don Kojis Bo Ellis George Thompson Tom Flynn Roney Eford Dean Meminger Trevor Powell Dean Meminger Trevor Powell Deam Meminger Trevor Powell Damon Key mtage (min. 450 FGA) Ric Cobb Jim Mcllvaine Jerome Whitehead Jim Chones Amal McCaskill	1973-77 1974-78 1966-69 1990-94 1987-90 1958-61 1968-71 1997-01 1972-76 1964-67 1997-01 1974-78 1958-61 1973-77 1966-69 1963-76 1992-96 1996-71 1987-91 1990-94
Fid 1. 2. 3. 4. 5. 6. 7. 8. 9. 10 Fid 1. 2. 3. 4. 5. 6. 7. 8. 9. 10 Fid 1. 2. 3. 4. 5. 6. 7. 8. 9. 10 7. 8. 10 7. 8. 10 7. 8. 9. 10 7. 8. 9. 10 7. 8. 9. 10 7. 8. 9. 10 7. 8. 9. 10 7. 8. 9. 10 7. 8. 9. 10 7. 8. 9. 10 7. 8. 9. 10 7. 8. 9. 10 7. 8. 9. 10 7. 8. 9. 10 7. 8. 9. 10 7. 8. 9. 10 7. 8. 9. 10 7. 8. 9. 10 7. 8. 9. 10 7. 8. 9. 10 7. 8. 9. 9. 10 7. 9. 10 7. 8. 9. 9. 10 7. 9. 9. 10 7. 9. 10 7. 10 10 10 10 10 10 10 10 10 10 10 10 10	eld Goals Mad 674 666 656 627 615 603 572 571 543 543 543 1400 1403 1400 1383 1350 1272 1252 1252 1254 1252 1252 1254 1252 1252 1254 1252 1257 15	e Bo Ellis Butch Lee George Thompson Damon Key Tony Smith Don Kojis Dean Meminger Brian Wardle Earl Tatum Bob Wolf mpted Brian Wardle Butch Lee Don Kojis Bo Ellis George Thompson Tom Flynn Roney Eford Dean Meminger Trevor Powell Damon Key mtage (min. 450 FGA) Ric Cobb Jim McIlvaine Jerome Whitehead Jim Chones	1973-77 1974-78 1966-69 1990-94 1987-90 1958-61 1968-71 1997-01 1972-76 1964-67 1997-01 1974-78 1958-61 1973-77 1966-69 1963-66 1992-96 1968-70 1990-94 1975-78 1970-72
Field 1. 2. 3. 4. 5. 6. 7. 8. 9. 1. 2. 3. 4. 5. 6. 7. 8. 9. 10 Field 1. 2. 3. 4. 5. 6. 7. 8. 9. 9. 1. 2. 3. 4. 5. 6. 7. 8. 9. 9. 1. 2. 3. 4. 5. 6. 7. 8. 9. 9. 1. 2. 3. 4. 5. 6. 7. 8. 9. 1. 2. 3. 4. 5. 6. 7. 8. 9. 1. 2. 3. 4. 5. 6. 7. 8. 9. 1. 2. 3. 4. 5. 6. 7. 8. 9. 10 1. 2. 5. 7. 8. 9. 10 1. 2. 5. 8. 9. 10 1. 2. 5. 8. 9. 10 1. 2. 5. 8. 9. 10 1. 2. 5. 8. 9. 10 1. 2. 5. 8. 9. 10 1. 2. 5. 8. 9. 10 1. 2. 3. 8. 9. 1. 2. 3. 8. 9. 1. 2. 5. 5. 5. 5. 5. 5. 5. 5. 5. 5	eld Goals Mad 674 666 656 627 615 603 572 571 543 543 1430 1403 1403 1403 1403 1400 1383 1350 1272 1252 1234 1252 1234 1252 1234 1252 1234 1252 1234 1252 1254 1255 1	e Bo Ellis Butch Lee George Thompson Damon Key Tony Smith Don Kojis Dean Meminger Brian Wardle Earl Tatum Bob Wolf mpted Brian Wardle Butch Lee Don Kojis Bo Ellis George Thompson Tom Flynn Roney Eford Dean Meminger Trevor Powell Dean Meminger Trevor Powell Deam Meminger Trevor Powell Damon Key mtage (min. 450 FGA) Ric Cobb Jim Mcllvaine Jerome Whitehead Jim Chones Amal McCaskill	1973-77 1974-78 1966-69 1990-94 1987-90 1958-61 1968-71 1997-01 1972-76 1964-67 1997-01 1974-78 1958-61 1973-77 1966-69 1963-76 1992-96 1996-71 1987-91 1990-94
Fid 1. 2. 3. 4. 5. 6. 7. 8. 9. Fid 1. 2. 3. 4. 5. 6. 7. 8. 9. 10 Fid 1. 2. 3. 4. 5. 6. 7. 8. 9. 9. Fid 1. 2. 3. 4. 5. 6. 7. 8. 9. 9. 7. 8. 9. 9. 7. 8. 9. 9. 7. 8. 9. 9. 7. 8. 9. 9. 9. 9. 9. 9. 9. 9. 9. 9. 9. 9. 9.	eld Goals Mad 674 666 655 627 615 603 572 571 543 543 543 543 603 1400 1403 1400 1383 1350 1272 1252 1254 1252 1234 1252 1234 1252 1234 1252 1234 1252 1254 58.8% 55.2% 54.8% 54.7% 54.5% 53.4% 53.1%	e Bo Ellis Butch Lee George Thompson Damon Key Tony Smith Don Kojis Dean Meminger Brian Wardle Earl Tatum Bob Wolf mpted Brian Wardle Butch Lee Don Kojis Bo Ellis George Thompson Tom Flynn Roney Eford Dean Meminger Trevor Powell Dean Meminger Trevor Powell Deam Meminger Trevor Powell Deam Meminger Trevor Powell Damon Key mtage (min. 450 FGA) Ric Cobb Jim Mclivaine Jerome Whitehead Jim Chones Amal McCaskill Tyrone Baldwin	1973-77 1974-78 1966-69 1990-94 1987-90 1958-61 1968-71 1997-01 1972-76 1964-67 1997-01 1974-78 1958-61 1973-77 1966-69 1963-66 1992-96 1968-70 1987-91 1987-91 1990-94
Fid 1. 2. 3. 4. 5. 6. 7. 8. 9. Fid 1. 2. 3. 4. 5. 6. 7. 8. 9. Fid 1. 2. 3. 4. 5. 6. 7. 8. 9. Fid 1. 2. 3. 4. 5. 6. 7. 8. 9. Fid 1. 2. 3. 4. 5. 6. 7. 8. 9. Fid 1. 2. 5. 6. 7. 8. 9. Fid 1. 2. 5. 6. 7. 8. 9. Fid 1. 2. 5. 6. 7. 8. 9. Fid 1. 2. 5. 6. 7. 7. 8. 9. Fid 1. 5. 7. 8. 9. Fid 1. 5. 7. 8. 9. Fid 1. 7. 8. 9. 9. 7. 8. 9. 7. 8. 9. 9. 9. 7. 8. 9. 9. 9. 9. 9. 9. 9. 9. 9. 9. 9. 9. 9.	eld Goals Mad 674 666 656 627 615 603 572 571 543 543 543 eld Goals Atte 1430 1403 1400 1383 1350 1272 1252 1254 1252 1254 1252 1254 1259 eld Goal Perce 58.8% 55.2% 54.3% 54.3% 53.1% 52.1%	e Bo Ellis Butch Lee George Thompson Damon Key Tony Smith Don Kojis Dean Meminger Brian Wardle Earl Tatum Bob Wolf mpted Brian Wardle Butch Lee Don Kojis Bo Ellis George Thompson Tom Flynn Roney Eford Dean Meminger Trevor Powell Damon Key Im Aclovaine Jerome Whitehead Jim Chones Amal McCaskill Tyrone Baldwinn Ron Curry Trevor Powell	1973-77 1966-69 1990-94 1987-90 1958-61 1968-71 1997-01 1972-76 1964-67 1997-01 1974-78 1958-61 1974-78 1958-61 1963-66 1992-96 1968-70 1968-71 1987-91 1987-91 1990-94 1975-78 19970-72 19970-72 1998-90 1998-90 1998-90 1998-91
Fid 1. 2. 3. 4. 5. 6. 7. 8. 9. Fit 1. 2. 3. 4. 5. 6. 7. 8. 9. Fit 1. 2. 3. 4. 5. 6. 7. 8. 9. Fit 1. 2. 3. 4. 5. 6. 7. 8. 9. Fit 1. 2. 3. 4. 5. 6. 7. 8. 9. Fit 1. 2. 5. 6. 7. 8. 9. Fit 1. 2. 5. 6. 7. 8. 9. 7. 8. 9. 7. 8. 9. 7. 8. 9. 7. 8. 9. 7. 8. 9. 7. 8. 9. 7. 8. 9. 7. 8. 9. 7. 8. 9. 7. 8. 9. 7. 8. 9. 7. 8. 9. 7. 8. 9. 7. 8. 9. 7. 8. 9. 7. 8. 9. 9. 7. 8. 9. 9. 7. 8. 9. 9. 7. 8. 9. 9. 7. 8. 9. 9. 7. 8. 9. 9. 7. 8. 9. 9. 7. 8. 9. 9. 7. 8. 9. 9. 7. 8. 9. 9. 7. 8. 9. 9. 7. 8. 9. 9. 7. 8. 9. 9. 7. 8. 9. 9. 7. 8. 9. 9. 7. 8. 9. 9. 7. 8. 9. 9. 7. 8. 9. 9. 9. 9. 9. 9. 9. 9. 9. 9. 9. 9. 9.	eld Goals Mad 674 666 656 627 615 603 572 571 543 543 543 1400 1403 1403 1403 1400 1383 1350 1272 1252 1234 1252 1234 1252 1234 1252 1254 55.2% 54.8% 55.2% 54.5% 54.5% 53.1% 52.1% 52.0%	e Bo Ellis Butch Lee George Thompson Damon Key Tony Smith Don Kojis Dean Meminger Brian Wardle Earl Tatum Bob Wolf mpted Brian Wardle Butch Lee Don Kojis Bo Ellis George Thompson Tom Flynn Roney Eford Dean Meminger Trevor Powell Damon Key mtage (min. 450 FGA) Ric Cobb Jim McIvaine Jerome Whitehead Jim Chones Amal McCaskill Tyrone Baldwin Ron Curry Trevor Powell Tony Smith	1973-77 1974-78 1996-69 1990-94 1987-90 1958-61 1968-71 1997-01 1972-76 1964-67 1997-01 1974-78 1958-61 1973-77 1966-69 1963-66 1992-96 1968-70 1968-70 1990-94 1997-78 1970-72 1991-92, 93-96 1988-90 1990-93 1988-91 1988-71
Fid 1. 2. 3. 4. 5. 6. 7. 8. 9. Fit 1. 2. 3. 4. 5. 6. 7. 8. 9. Fit 1. 2. 3. 4. 5. 6. 7. 8. 9. Fit 1. 2. 3. 4. 5. 6. 7. 8. 9. Fit 1. 2. 3. 4. 5. 6. 7. 8. 9. Fit 1. 2. 5. 6. 7. 8. 9. Fit 1. 2. 5. 6. 7. 8. 9. 7. 8. 9. 7. 8. 9. 7. 8. 9. 7. 8. 9. 7. 8. 9. 7. 8. 9. 7. 8. 9. 7. 8. 9. 7. 8. 9. 7. 8. 9. 7. 8. 9. 7. 8. 9. 7. 8. 9. 7. 8. 9. 7. 8. 9. 7. 8. 9. 9. 7. 8. 9. 9. 7. 8. 9. 9. 7. 8. 9. 9. 7. 8. 9. 9. 7. 8. 9. 9. 7. 8. 9. 9. 7. 8. 9. 9. 7. 8. 9. 9. 7. 8. 9. 9. 7. 8. 9. 9. 7. 8. 9. 9. 7. 8. 9. 9. 7. 8. 9. 9. 7. 8. 9. 9. 7. 8. 9. 9. 7. 8. 9. 9. 7. 8. 9. 9. 9. 9. 9. 9. 9. 9. 9. 9. 9. 9. 9.	eld Goals Mad 674 666 656 627 615 603 572 571 543 543 543 eld Goals Atte 1430 1403 1400 1383 1350 1272 1252 1254 1252 1254 1252 1254 1259 eld Goal Perce 58.8% 55.2% 54.3% 54.3% 53.1% 52.1%	e Bo Ellis Butch Lee George Thompson Damon Key Tony Smith Don Kojis Dean Meminger Brian Wardle Earl Tatum Bob Wolf mpted Brian Wardle Butch Lee Don Kojis Bo Ellis George Thompson Tom Flynn Roney Eford Dean Meminger Trevor Powell Damon Key Im Aclovaine Jerome Whitehead Jim Chones Amal McCaskill Tyrone Baldwinn Ron Curry Trevor Powell	1973-77 1966-69 1990-94 1987-90 1958-61 1968-71 1997-01 1972-76 1964-67 1997-01 1974-78 1958-61 1974-78 1958-61 1963-66 1992-96 1968-70 1968-71 1987-91 1987-91 1990-94 1975-78 19970-72 19970-72 1998-90 1998-90 1998-90 1998-91

OR

LL FO

The	e-Point Field	Goals Made	
1.	354	Steve Novak	2002-06
2.	284	Travis Diener	2001-05
3.	244	Robb Logterman	1990-94
	221	Aaron Hutchins	1994-98
5.	216	Mark Anglavar	1987-91
6.	211	Anthony Pieper	1993-97
7.	197	Brian Wardle	1997-01
8.	178	Tony Miller	1991-95
9.	169	John Cliff	1996-00
10.	150	Roney Eford	1992-96
_			
		Goals Attempted	
1.	768	Steve Novak	2002-06
2.	687	Travis Diener	2001-05
3.	595	Robb Logterman	1990-94
4.	592	Aaron Hutchins	1994-98
5.	564	Anthony Pieper	1993-97
6.	553	Brian Wardle	1997-01
7.	501	Mark Anglavar	1987-91
8.	486	John Cliff	1996-00
9.	482	Tony Miller	1991-95
10.	421	Cordell Henry	1998-02
Thre	e-Point Field	Goal Percentage (min. 100	3FGA)
1.	46.1%	Steve Novak	2002-06
2.	43.1%	Mark Anglavar	1987-91
3.	42.9%	Tony Smith	1986-90
4.	41.5%	Mike Flory	1986-87, 88-89
5.	41.3%	Travis Diener	2001-05
6.	41.0%	Robb Logterman	1990-94
7.	38.5%	Roney Eford	1992-96
8.	38.3%	David Diggs	1998-02
9.	37.4%	Anthony Pieper	1993-97
10.	37.3%	Aaron Hutchins	1994-98
Free	Throws Mac	le	
1.	493	Dean Meminger	1968-71
2.	457	George Thompson	1966-69
3.	406	Tony Smith	1986-90
4.	403	Butch Lee	1974-78
5.	393	Bob Wolf	1964-67
6.	390	Rube Schulz	1951-55
7.	385	Travis Diener	2001-05
8.	378	Damon Key	1990-94
9.	361	Russ Wittberger	1952-55
10.	357	Mike Moran	1957-59
Free	Throws Atte	mpted	
1.	762	Dean Meminger	1968-71
2.	674	George Thompson	1966-79
3.	549	Bob Wolf	1964-67
4.	532	Rube Schulz	1951-55
5.	531	Terry Rand	1953-56
6.	529	Russ Wittberger	1951-55
7.	525	Mike Moran	1956-59
8.	517	Tony Smith	1986-90
9.	501	Jim McIlvaine	1990-94
10.	490	Don Kojis	1958-61
Free	Throw Perce	entage (min. 200 FTA)	
1.	93.1%	Steve Novak	2002-06
2.	84.8%	Butch Lee	1974-78
3.	83.7%	Travis Diener	2001-05
4.	82.6%	Brian Brunkhorst	1964-68
5.	82.5%	Oliver Lee	1977-81
6.	81.3%	Bob Walczak	1951-52, 54-57
7.	81.1%	Brad Luchini	1965-68
	81.1%	Brian Wardle	1997-01
9.	79.9%	Robb Logterman	1990-94
	78.7%	Lloyd Walton	1973-76

Reb	ounds		
1.	1222	Don Kojis	1958-61
2.	1085	Bo Ellis	1973-77
3.	978	Terry Rand	1953-56
4.	938	Walt Mangham	1957-60
5.	771	Tom Flynn	1963-66
6.	768	Paul Carbins	1964-67
0. 7.	765	Trevor Powell	1987-91
7. 8.	753	John Glaser	1955-58
9.	739	Damon Key	1990-94
10.	700	Amal McCaskill	1991-92, 93-96
	oounding Ave		
1.	15.1	Don Kojis	1958-61
2.	12.7	Terry Rand	1953-56
3.	12.3	Walt Mangham	1957-60
4.	11.7	Jim Chones	1970-72
5.	10.7	Maurice Lucas	1972-74
6.	10.6	John Glaser	1955-58
7.	10.3	Paul Carbins	1964-67
8.	9.9	Tom Flynn	1963-66
9.	9.7	David Boone	1985-87
	9.6	Larry McNeill	1971-73
10.	5.0	Larry Weiveni	15/1-/5
٨٠٠	ists		
		Taura Mallan	1001 05
1.	956	Tony Miller	1991-95
	617	Travis Diener	2001-05
3.	550	Aaron Hutchins	1994-98
	480	Lloyd Walton	1973-76
	469	Tony Smith	1986-90
6.	430	Cordell Henry	1998-02
7.	409	Glenn Rivers	1980-83
8.	408	Michael Sims	1984-88
9.	394	Michael Wilson	1978-82
10.	384	Sam Worthen	1978-80
Blo	cked Shots		
1.	399	Jim McIlvaine	1990-94
2.	175	Amal McCaskill	1991-92, 93-96
3.	172	Faisal Abraham	1993-97
4.	119	Michael Wilson	1978-82
 5.	113	Scott Merritt	2000-04
5. 6.	103	Walter Downing	1984-86
	93	Trevor Powell	
			1987-91
8.	89	Mike Bargen	1995-99
9.	84	Tom Copa	1983-87
10.	79	Dwyane Wade	2001-03
Ste			
1.	272	Michael Wilson	1978-82
2.	253	Mandy Johnson	1981-85
3.	203	Glenn Rivers	1980-83
4.	190	Tony Smith	1986-90
5.	188	Michael Sims	1984-88
6.	185	Tony Miller	1991-95
7.	165	Aaron Hutchins	1994-98
8.	158	Travis Diener	2001-05
	158	Kerry Trotter	1982-86
10	150	Dwyane Wade	2001-03
-0.		june uue	



ALL-TIME SEASON LEADERS

Poin			
1.	710	Dwyane Wade	2002-03
2.	689	Tony Smith	1989-90
3.	664	George Thompson	1967-68
4.	628	Butch Lee	1976-77
5.	616	Dean Meminger	1970-71
6.	586	George Thompson	1968-69
7.	584	Travis Diener	2003-04
8.	578		1960-61
		Don Kojis	
9.	573	Bob Wolf	1965-66
10.	571	Dwyane Wade	2001-02
	ing Average		
1.	23.8	Tony Smith	1989-90
2.	22.9	George Thompson	1967-68
3.	22.0	Bob Wolf	1965-66
4.	21.5	Dwyane Wade	2002-03
5.	21.4	Don Kojis	1960-61
6.	21.2	Dean Meminger	1970-71
7.	20.9	Don Kojis	1959-60
8.	20.5	Jim Chones	1971-72
9.	20.4	Mike Moran	1956-57
10.	20.3	Terry Rand	1955-56
	Goals Made		
1.	252	George Thompson	1967-68
2.	251	Dwyane Wade	2002-03
3.	241	Earl Tatum	1975-76
4.	240	Tony Smith	1989-90
5.	239	Butch Lee	1976-77
6.	236	Bernard Toone	1978-79
7.	232	Don Kojis	1960-61
7. 8.		Jim Chones	
	230		1970-71
9.	223	Dwyane Wade	2001-02
10.	219	Don Kojis	1959-60
Field	Goals Attempted		
1.	536	Don Kojis	1960-61
1. 2.	536 507	Don Kojis George Thompson	1960-61 1967-68
		•	
2.	507	George Thompson	1967-68
2. 3. 4.	507 501 501	George Thompson Dwyane Wade Butch Lee	1967-68 2002-03 1976-77
2. 3. 4. 5.	507 501 501 493	George Thompson Dwyane Wade Butch Lee Earl Tatum	1967-68 2002-03 1976-77 1975-76
2. 3. 4. 5. 6.	507 501 501 493 485	George Thompson Dwyane Wade Butch Lee Earl Tatum Tony Smith	1967-68 2002-03 1976-77 1975-76 1989-90
2. 3. 4. 5. 6. 7.	507 501 501 493 485 483	George Thompson Dwyane Wade Butch Lee Earl Tatum Tony Smith Bernard Toone	1967-68 2002-03 1976-77 1975-76 1989-90 1978-79
2. 3. 4. 5. 6. 7. 8.	507 501 501 493 485 483 481	George Thompson Dwyane Wade Butch Lee Earl Tatum Tony Smith Bernard Toone Don Kojis	1967-68 2002-03 1976-77 1975-76 1989-90 1978-79 1959-60
2. 3. 4. 5. 6. 7. 8. 9.	507 501 501 493 485 483 481 458	George Thompson Dwyane Wade Butch Lee Earl Tatum Tony Smith Bernard Toone Don Kojis Dwyane Wade	1967-68 2002-03 1976-77 1975-76 1989-90 1978-79 1959-60 2001-02
2. 3. 4. 5. 6. 7. 8.	507 501 501 493 485 483 481	George Thompson Dwyane Wade Butch Lee Earl Tatum Tony Smith Bernard Toone Don Kojis	1967-68 2002-03 1976-77 1975-76 1989-90 1978-79 1959-60
2. 3. 4. 5. 6. 7. 8. 9. 10.	507 501 493 485 483 481 458 458	George Thompson Dwyane Wade Butch Lee Earl Tatum Tony Smith Bernard Toone Don Kojis Dwyane Wade Oliver Lee	1967-68 2002-03 1976-77 1975-76 1989-90 1978-79 1959-60 2001-02
2. 3. 4. 5. 6. 7. 8. 9. 10. Field	507 501 501 493 485 483 481 458 458 458 458	George Thompson Dwyane Wade Butch Lee Earl Tatum Tony Smith Bernard Toone Don Kojis Dwyane Wade Oliver Lee (min. 230 FGA)	1967-68 2002-03 1976-77 1975-76 1989-90 1978-79 1959-60 2001-02 1980-81
2. 3. 4. 5. 6. 7. 8. 9. 10. Field 1.	507 501 501 493 485 483 481 458 458 458 458 458 458 458	George Thompson Dwyane Wade Butch Lee Earl Tatum Tony Smith Bernard Toone Don Kojis Dwyane Wade Oliver Lee (min. 230 FGA) Terry Rand	1967-68 2002-03 1976-77 1975-76 1989-90 1978-79 1959-60 2001-02 1980-81
2. 3. 4. 5. 6. 7. 8. 9. 10. Fielc 1. 2.	507 501 501 493 485 483 483 483 483 481 458 458 6 Goal Percentage 65.5% (152-232) 59.2% (138-233)	George Thompson Dwyane Wade Butch Lee Earl Tatum Tony Smith Bernard Toone Don Kojis Dwyane Wade Oliver Lee (min. 230 FGA) Terry Rand Ron Curry	1967-68 2002-03 1976-77 1975-76 1989-90 1978-79 1959-60 2001-02 1980-81 1953-54 1991-92
2. 3. 4. 5. 6. 7. 8. 9. 10. Field 1. 2. 3.	507 501 501 493 485 483 481 458 458 458 458 65.5% (152-232) 59.2% (138-233) 57.7% (146-253)	George Thompson Dwyane Wade Butch Lee Earl Tatum Tony Smith Bernard Toone Don Kojis Dwyane Wade Oliver Lee (min. 230 FGA) Terry Rand Ron Curry Damon Key	1967-68 2002-03 1976-77 1975-76 1989-90 1978-79 1959-60 2001-02 1980-81 1953-54 1991-92 1991-92
2. 3. 4. 5. 6. 7. 8. 9. 10. Field 1. 2. 3. 4.	507 501 501 493 485 483 481 458 458 458 458 458 458 458 57.% (152-232) 59.2% (138-233) 57.7% (146-253) 57.7% (146-254)	George Thompson Dwyane Wade Butch Lee Earl Tatum Tony Smith Bernard Toone Don Kojis Dwyane Wade Oliver Lee (min. 230 FGA) Terry Rand Ron Curry Damon Key Jim Chones	1967-68 2002-03 1976-77 1975-76 1989-90 1958-60 2001-02 1980-81 1953-54 1991-92 1991-92 1991-92
2. 3. 4. 5. 6. 7. 8. 9. 10. Field 1. 2. 3. 4. 5.	507 501 501 493 485 483 481 458 458 c Goal Percentage 65.5% (152-232) 59.2% (138-233) 57.7% (146-253) 57.4% (230-401) 55.7% (191-343)	George Thompson Dwyane Wade Butch Lee Earl Tatum Tony Smith Bernard Toone Don Kojis Dwyane Wade Oliver Lee (min. 230 FGA) Terry Rand Ron Curry Damon Key Jim Chones Robert Jackson	1967-68 2002-03 1976-77 1975-76 1989-90 1978-79 1959-60 2001-02 1980-81 1953-54 1991-92 1991-92 1970-71 2002-03
2. 3. 4. 5. 6. 7. 8. 9. 10. Field 1. 2. 3. 4.	507 501 501 493 485 483 481 458 458 458 458 458 458 458 57.% (152-232) 59.2% (138-233) 57.7% (146-253) 57.7% (146-254)	George Thompson Dwyane Wade Butch Lee Earl Tatum Tony Smith Bernard Toone Don Kojis Dwyane Wade Oliver Lee (min. 230 FGA) Terry Rand Ron Curry Damon Key Jim Chones Robert Jackson	1967-68 2002-03 1976-77 1975-76 1989-90 1958-60 2001-02 1980-81 1953-54 1991-92 1991-92 1991-92
2. 3. 4. 5. 6. 7. 8. 9. 10. Field 1. 2. 3. 4. 5.	507 501 501 493 485 483 481 458 458 Coal Percentage 65.5% (152-232) 59.2% (138-233) 57.7% (146-253) 57.4% (230-401) 55.7% (191-343) 55.3% (182-329)	George Thompson Dwyane Wade Butch Lee Earl Tatum Tony Smith Bernard Toone Don Kojis Dwyane Wade Oliver Lee (min. 230 FGA) Terry Rand Ron Curry Damon Key Jim Chones Robert Jackson Glenn Rivers	1967-68 2002-03 1976-77 1975-76 1989-90 1978-79 1959-60 2001-02 1980-81 1953-54 1991-92 1991-92 1970-71 2002-03
2. 3. 4. 5. 6. 7. 8. 9. 10. Field 1. 2. 3. 4. 5. 6. 7.	507 501 501 493 485 483 481 458 458 65.5% (152-232) 59.2% (138-233) 57.7% (146-253) 57.7% (130-401) 55.7% (181-343) 55.3% (182-329) 54.1% (164-303)	George Thompson Dwyane Wade Butch Lee Earl Tatum Tony Smith Bernard Toone Don Kojis Dwyane Wade Oliver Lee (min. 230 FGA) Terry Rand Ron Curry Damon Key Jim Chones Robert Jackson Gienn Rivers Ron Curry	1967-68 2002-03 1976-77 1975-76 1989-90 2001-02 1980-81 1953-54 1991-92 1991-92 1991-92 1970-71 2002-03 1980-81 1992-93
2. 3. 4. 5. 6. 7. 8. 9. 10. Field 1. 2. 3. 4. 5. 6. 7. 8.	507 501 501 493 485 483 481 458 6 Goal Percentage 65.5% (152-232) 59.2% (138-233) 57.7% (146-253) 57.7% (146-253) 55.3% (146-233) 55.3% (146-303) 55.3% (164-303) 52.8% (170-322)	George Thompson Dwyane Wade Butch Lee Earl Tatum Tony Smith Bernard Toone Don Kojis Dwyane Wade Oliver Lee (min. 230 FGA) Terry Rand Ron Curry Damon Key Jim Chones Robert Jackson Glenn Rivers Ron Curry Jim McIlvaine	1967-68 2002-03 1976-77 1975-76 1989-90 1978-79 1959-60 2001-02 1980-81 1991-92 1991-92 1991-92 19970-71 2002-03 1992-93 1992-93
2. 3. 4. 5. 6. 7. 8. 9. 10. Field 1. 2. 3. 4. 5. 6. 7. 8. 9.	507 501 501 493 485 485 483 481 458 Coal Percentage 65.5% (152-232) 59.2% (138-233) 57.7% (146-253) 57.7% (146-253) 57.7% (146-253) 57.7% (146-253) 57.7% (146-253) 55.7% (191-343) 55.3% (182-329) 54.1% (164-303) 52.8% (170-322) 52.2% (170-322)	George Thompson Dwyane Wade Butch Lee Earl Tatum Tony Smith Bernard Toone Don Kojis Dwyane Wade Oliver Lee (min. 230 FGA) Terry Rand Ron Curry Damon Key Jim Chones Robert Jackson Glenn Rivers Ron Curry Jim McIlvaine Trevor Powell	1967-68 2002-03 1976-77 1985-90 1989-90 2001-02 1980-81 1953-54 1991-92 1991-92 1991-92 1991-92 19970-71 2002-03 1982-81 1993-94 1993-94 1993-94
2. 3. 4. 5. 6. 7. 8. 9. 10. Field 1. 2. 3. 4. 5. 6. 7. 8.	507 501 501 493 485 483 481 458 6 Goal Percentage 65.5% (152-232) 59.2% (138-233) 57.7% (146-253) 57.7% (146-253) 55.3% (146-233) 55.3% (146-303) 55.3% (164-303) 52.8% (170-322)	George Thompson Dwyane Wade Butch Lee Earl Tatum Tony Smith Bernard Toone Don Kojis Dwyane Wade Oliver Lee (min. 230 FGA) Terry Rand Ron Curry Damon Key Jim Chones Robert Jackson Glenn Rivers Ron Curry Jim McIlvaine Trevor Powell	1967-68 2002-03 1976-77 1975-76 1989-90 1978-79 1959-60 2001-02 1980-81 1991-92 1991-92 1991-92 19970-71 2002-03 1992-93 1992-93
2. 3. 4. 5. 6. 7. 8. 9. 10. Field 1. 2. 3. 4. 5. 6. 7. 8. 9. 10.	507 501 501 493 485 485 483 481 458 Coal Percentage 65.5% (152-232) 59.2% (138-233) 57.7% (146-253) 57.7% (146-253) 57.7% (146-253) 57.7% (146-253) 57.7% (146-253) 55.7% (146-303) 55.3% (182-329) 54.1% (164-303) 52.8% (170-322) 52.2% (184-349)	George Thompson Dwyane Wade Butch Lee Earl Tatum Tony Smith Bernard Toone Don Kojis Dwyane Wade Oliver Lee (min. 230 FGA) Terry Rand Ron Curry Damon Key Jim Chones Robert Jackson Glenn Rivers Ron Curry Jim McIlvaine Trevor Powell David Boone	1967-68 2002-03 1976-77 1985-90 1989-90 2001-02 1980-81 1953-54 1991-92 1991-92 1991-92 1991-92 19970-71 2002-03 1982-81 1993-94 1993-94 1993-94
2. 3. 4. 5. 6. 7. 8. 9. 10. Field 1. 2. 3. 4. 5. 6. 7. 8. 9. 10.	507 501 501 493 485 483 481 458 458 65.5% (152-232) 59.2% (138-233) 57.7% (146-253) 57.4% (230-401) 55.7% (191-343) 55.3% (182-329) 54.1% (164-303) 52.8% (170-322) 52.7% (184-349) 52.0% (180-346)	George Thompson Dwyane Wade Butch Lee Earl Tatum Tony Smith Bernard Toone Don Kojis Dwyane Wade Oliver Lee (min. 230 FGA) Terry Rand Ron Curry Damon Key Jim Chones Robert Jackson Glenn Rivers Robert Jackson Glenn Rivers Ron Curry Jim McIlvaine Trevor Powell David Boone	1967-68 2002-03 1976-77 1985-90 1989-90 2001-02 1980-81 1953-54 1991-92 1991-92 1991-92 1991-92 19970-71 2002-03 1982-81 1993-94 1993-94 1993-94
2. 3. 4. 5. 6. 7. 8. 9. 10. Field 1. 2. 3. 4. 5. 6. 7. 8. 9. 10. Three	507 501 501 493 485 483 481 458 458 458 4 Goal Percentage 65.5% (152-232) 59.2% (138-233) 57.7% (146-253) 57.4% (230-401) 55.3% (182-329) 54.1% (164-303) 52.8% (170-322) 52.7% (184-349) 52.0% (180-346) e-Point Field Goal	George Thompson Dwyane Wade Butch Lee Earl Tatum Tony Smith Bernard Toone Don Kojis Dwyane Wade Oliver Lee (min. 230 FGA) Terry Rand Ron Curry Damon Key Jim Chones Robert Jackson Glenn Rivers Ron Curry Jim McIlvaine Trevor Powell David Boone	1967-68 2002-03 1976-77 1975-76 1989-90 1978-79 1959-60 2001-02 1980-81 1953-54 1991-92 1991-92 1991-92 1991-92 1990-71 2002-03 1992-93 1992-93 1993-94 1988-87
2. 3. 4. 5. 6. 7. 8. 9. 10. Field 1. 2. 3. 4. 5. 6. 7. 8. 9. 10. Three 1.	507 501 501 493 485 483 481 458 Coll Percentage 65.5% (152-232) 59.2% (138-233) 57.7% (146-253) 57.7% (146-253) 57.7% (146-253) 57.7% (146-303) 55.7% (146-303) 55.3% (170-322) 52.8% (170-322) 52.2% (184-349) 52.2% (180-346) e-Point Field Goal 121	George Thompson Dwyane Wade Butch Lee Earl Tatum Tony Smith Bernard Toone Don Kojis Dwyane Wade Oliver Lee (min. 230 FGA) Terry Rand Ron Curry Damon Key Jim Chones Robert Jackson Glenn Rivers Robert Jackson Glenn Rivers Ron Curry Jim McIlvaine Trevor Powell David Boone	1967-68 2002-03 1976-77 1975-76 1989-90 1978-79 1959-60 2001-02 1980-81 1991-92 1991-92 19970-71 2002-03 1980-81 1992-93 1993-94 1993-94 1993-94 1993-94
2. 3. 4. 5. 6. 7. 8. 9. 10. Field 1. 2. 3. 4. 5. 6. 7. 8. 9. 10. Three 1. 2.	507 501 501 493 485 485 483 481 458 558 6 Goal Percentage 65.5% (152-232) 59.2% (138-233) 57.7% (146-253) 57.7% (191-343) 55.7% (191-343) 55.3% (182-329) 54.1% (164-303) 52.8% (170-322) 52.7% (184-349) 52.0% (180-346) e-Point Field Goal 121 90 89	George Thompson Dwyane Wade Butch Lee Earl Tatum Tony Smith Bernard Toone Don Kojis Dwyane Wade Oliver Lee (min. 230 FGA) Terry Rand Ron Curry Damon Key Jim Chones Robert Jackson Glenn Rivers Ron Curry Jim Kollvaine Trevor Powell David Boone Is Made Steve Novak	1967-68 2002-03 1976-77 1975-76 1989-90 1978-79 1959-60 2001-02 1980-81 1991-92 1991-92 1991-92 1970-71 2002-03 1980-81 1992-93 1993-94 1998-87
2. 3. 4. 5. 6. 7. 8. 9. 10. Field 1. 2. 3. 4. 5. 6. 7. 8. 9. 10. Three 1. 2. 3. 3. 4. 5. 3. 4. 5. 6. 7. 8. 9. 10. Theodotesistaneses 10. Theodotesistaneses 10. Theodotesistaneses 10. Theodotesistaneses 10. Theodotesistaneses 10. Theodotesistaneses 10. Theodotesistaneses 10. Theodotesistaneses 10. Theodotesistaneses 10. Theodotesistaneses 10. Theodotesistaneses 10. Theodotesistaneses 10. Theodotesistaneses 10. Theodotesistaneses 10. Theodotesistaneses 10. Theodotesistaneses 10. Theodotesistaneses 10. Theodotesistaneses 10. Theodotesistaneses 10. Theodotesistaneses 10. Theodotesistaneses 10. Theodotesistaneses 10. Theodotesistaneses 10. Theodotesistaneses 10. Theodotesistaneses 10. Theodotesistaneses 10. Theodotesistaneses 10. Theodotesistaneses 10. Theodotesistaneses 10. Theodotesistaneses 10. Theodotesistaneses 10. Theodotesistaneses 10. Theodotesistaneses 10. Theodotesistaneses 10. Theodotesistaneses 10. Theodotesistaneses 10. Theodotesistaneses 10. Theodotesistaneses 10. Theodotesistaneses 10. Theodotesistaneses 10. Theodotesistaneses 10. Theodotesistaneses 10. Theodotesistaneses 10. Theodotesistaneses 10. Theodotesistaneses 10. Theodotesistaneses 10. Theodotesistaneses 10. Theodotesistaneses 10. Theodotesistaneses 10. Theodotesistaneses 10. Theodotesistaneses 10. Theodotesistaneses 10. Theodotesistaneses 10. Theodotesistaneses 10. Theodotesistaneses 10. Theodotesistaneses 10. Theodotesistaneses 10. Theodotesistaneses 10. Theodotesistaneses 10. Theodotesistaneses 10. Theodotesistaneses 10. Theodotesistaneses 10. Theodotesistaneses 10. Theodotesistaneses 10. Theodotesistaneses 10. Theodotesistaneses 10. Theodotesistaneses 10. Theodotesistaneses 10. Theodotesistaneses 10. Theodotesistaneses 10. Theodotesistaneses 10. Theodotesistaneses 10. Theodotesistaneses 10. Theodotesistaneses 10. Theodotesistaneses 10. Theodotesistaneses 10. Theodotesistaneses 10. Th	507 501 501 493 485 483 481 458 458 458 458 458 458 55.5% (152-232) 59.2% (138-233) 57.7% (146-253) 57.7% (123-243) 55.3% (123-243) 55.3% (123-243) 55.3% (124-324) 55.3% (124-324) 55.3% (124-324) 52.3% (124	George Thompson Dwyane Wade Butch Lee Earl Tatum Tony Smith Bernard Toone Don Kojis Dwyane Wade Oliver Lee (min. 230 FGA) Terry Rand Ron Curry Damon Key Jim Chones Robert Jackson Glenn Rivers Ron Curry Jim McIlvaine Trevor Powell David Boone Steve Novak Steve Novak	1967-68 2002-03 1976-76 1975-76 1989-90 1975-76 2001-02 1980-81 1980-81 1991-92 1991-92 1991-92 1991-92 1990-71 2002-03 1980-81 1988-89 1986-87 2005-06 2003-04 2004-05 2004-05
2. 3. 4. 5. 6. 7. 8. 9. 10. Field 1. 2. 3. 4. 5. 6. 7. 8. 9. 10. Three 1. 2. 3. 4. 5. 5. 5. 5. 5. 5. 5. 5. 5. 5. 5. 5. 5.	507 501 501 493 485 483 481 458 458 458 46000 Percentage 65.5% (152-232) 59.2% (138-233) 57.7% (146-253) 57.7% (146-253) 57.7% (146-233) 55.3% (146-233) 55.3% (146-303) 52.8% (170-322) 52.7% (184-349) 52.0% (180-346) 75.7% (180-346) 40.7% (180-346) 75.7%	George Thompson Dwyane Wade Butch Lee Earl Tatum Tony Smith Bernard Toone Don Kojis Dwyane Wade Oliver Lee (min. 230 FGA) Terry Rand Ron Curry Damon Key Jim Chones Robert Jackson Glenn Rivers Ron Curry Jim McIlvaine Trevor Powell David Boone Stave Novak Travis Diener Steve Novak Robb Logterman	1967-68 2002-03 1976-77 1975-76 1989-90 1978-79 1959-60 2001-02 1980-81 1991-92 1991-92 19970-71 2002-03 1992-93 1993-94 1992-93 1993-94 1993-94 2005-06 2003-04 2003-04 2003-04 2003-04 2003-04
2. 3. 4. 5. 6. 7. 8. 9. 10. Field 1. 2. 3. 4. 5. 6. 7. 8. 9. 10. Three 1. 2. 3. 4. 5. 6. 7. 8. 9. 10. Theodota 5. 5. 6. 7. 8. 9. 10. Theodota 5. 8. 9. 10. Theodota 5. 8. 9. 10. Theodota 5. 8. 9. 10. Theodota 5. 8. 9. 10. Theodota 5. 8. 9. 10. Theodota 5. 8. 9. 10. Theodota 5. 8. 9. 10. Theodota 5. 8. 9. 10. Theodota 5. 8. 9. 10. Theodota 5. 8. 9. 10. Theodota 5. 8. 9. 10. 10. 10. 10. 10. 10. 10. 10. 10. 10	507 501 501 493 485 483 485 483 481 458 Coal Percentage 65.5% (152-232) 59.2% (138-233) 57.7% (146-233) 57.7% (146-233) 57.7% (164-333) 55.7% (191-343) 55.7% (191-343) 55.3% (170-322) 52.8% (170-322) 52.2% (184-349) 52.0% (180-346) E-Point Field Goal 121 90 89 89 75 73	George Thompson Dwyane Wade Butch Lee Earl Tatum Tony Smith Bernard Toone Don Kojis Dwyane Wade Oliver Lee (min. 230 FGA) Terry Rand Ron Curry Damon Key Jim Chones Robert Jackson Glenn Rivers Robert Jackson Steve Novak Travis Diener Steve Novak Steve Novak Steve Novak Steve Novak Steve Novak Robb Logterman Anthony Pieper	1967-68 2002-03 1976-77 1975-76 1989-90 1978-79 1959-60 2001-02 1980-81 1991-92 1991-92 1991-92 1990-93 1992-93 1993-94 1993-94 1998-87 2005-06 2003-04 2003-04 2003-04 2003-04 1993-94 1993-94 1993-94
2. 3. 4. 5. 6. 7. 8. 9. 10. Field 1. 2. 3. 4. 5. 6. 7. 8. 9. 10. Three 1. 2. 3. 4. 5. 6. 7. 8. 9. 9. 10. Field 5. 5. 6. 7. 8. 9. 10. 7. 8. 9. 10. 7. 8. 9. 10. 7. 8. 9. 10. 7. 8. 9. 10. 7. 8. 9. 10. 7. 8. 9. 10. 7. 8. 9. 10. 7. 8. 9. 10. 7. 8. 9. 10. 7. 8. 9. 10. 7. 8. 9. 10. 7. 8. 9. 10. 7. 8. 9. 10. 7. 8. 9. 10. 7. 8. 9. 10. 7. 8. 9. 10. 7. 8. 9. 10. 7. 10. 7. 7. 8. 9. 10. 7. 7. 8. 9. 7. 7. 7. 7. 7. 8. 9. 7. 7. 7. 7. 7. 7. 7. 7. 7. 7. 7. 7. 7.	507 501 501 493 485 485 485 481 458 458 458 46 65.5% (152-232) 59.2% (138-233) 57.7% (146-253) 57.4% (230-401) 55.7% (191-343) 55.3% (182-329) 54.1% (164-303) 52.8% (170-322) 52.7% (184-349) 52.0% (180-346) 42.0% (180-346) 55.7% (180-346)	George Thompson Dwyane Wade Butch Lee Earl Tatum Tony Smith Bernard Toone Don Kojis Dwyane Wade Oliver Lee (min. 230 FGA) Terry Rand Ron Curry Damon Key Jim Chones Robert Jackson Glenn Rivers Robert Jackson Glenn Rivers Robert Jackson Glenn Rivers Rob Curry Jim McIlvaine Trevor Powell David Boone (s Made Steve Novak Travis Diener Steve Novak Steve Novak Robb Logterman Anthony Pieper Aaron Hutchins	1967-68 2002-03 1976-77 1975-76 1989-90 1978-79 1959-60 2001-02 1980-81 1991-92 1970-71 2002-03 1980-81 1992-93 1993-94 1988-89 1988-89 1988-87 2005-06 2003-04 2004-05 2003-04 1993-94 1994-95
2. 3. 4. 5. 6. 7. 8. 9. 10. Field 1. 2. 3. 4. 5. 6. 7. 8. 9. 10. Three 1. 2. 3. 4. 5. 6. 7. 8. 9. 10. Theodota 5. 5. 6. 7. 8. 9. 10. Theodota 5. 8. 9. 10. Theodota 5. 8. 9. 10. Theodota 5. 8. 9. 10. Theodota 5. 8. 9. 10. Theodota 5. 8. 9. 10. Theodota 5. 8. 9. 10. Theodota 5. 8. 9. 10. Theodota 5. 8. 9. 10. Theodota 5. 8. 9. 10. Theodota 5. 8. 9. 10. Theodota 5. 8. 9. 10. 10. 10. 10. 10. 10. 10. 10. 10. 10	507 501 501 493 485 483 481 458 458 458 458 458 458 458 57.00 (152-232) 59.20 (138-233) 57.70 (146-253) 57.40 (230-401) 55.30 (182-329) 55.30 (182-329) 55.30 (182-329) 55.30 (182-329) 55.30 (182-329) 52.70 (184-349) 52.00 (180-346) 42.80 (164-303) 52.80 (164-303) 52.80 (164-303) 52.80 (164-303) 52.80 (164-303) 52.80 (180-346) 42.80 (180-346) 42.80 (180-346) 42.80 (180-346) 42.80 (180-346) 43.80 (180-346) 53.80	George Thompson Dwyane Wade Butch Lee Earl Tatum Tony Smith Bernard Toone Don Kojis Dwyane Wade Oliver Lee (min. 230 FGA) Terry Rand Ron Curry Damon Key Jim Chones Robert Jackson Glenn Rivers Ron Curry Jim McIlvaine Trevor Powell David Boone Steve Novak Travis Diener Steve Novak Steve Novak Steve Novak Steve Novak Steve Novak Steve Novak Steve Novak Steve Novak Steve Novak Steve Novak	1967-68 2002-03 1976-76 1989-90 1975-76 2001-02 1980-81 1980-81 1991-92 1991-92 1991-92 1991-92 1990-91 1980-81 1980-81 1980-81 1980-83 1993-94 1988-89 1986-87 2005-06 2003-04 1993-94 1995-96 2002-03
2. 3. 4. 5. 6. 7. 8. 9. 10. Field 1. 2. 3. 4. 5. 6. 7. 8. 9. 10. Three 1. 2. 3. 4. 5. 6. 7. 8. 9. 10. Theodotesine 5. 6. 7. 8. 9. 10. Theodotesine 5. 6. 7. 8. 9. 10. Theodotesine 5. 6. 7. 8. 9. 10. Theodotesine 5. 6. 7. 8. 9. 10. Theodotesine 5. 6. 7. 8. 9. 10. Theodotesine 5. 8. 9. 10. Theodotesine 5. 8. 9. 10. Theodotesine 5. 8. 9. 10. Theodotesine 5. 8. 9. 10. Theodotesine 5. 7. 8. 9. 10. Theodotesine 5. 7. 8. 8. 9. 10. Theodotesine 5. 8. 7. 8. 7. 8. 9. 10. Theodotesine 5. 7. 8. 7. 8. 7. 8. 7. 8. 7. 8. 7. 8. 7. 8. 8. 7. 8. 7. 8. 7. 8. 7. 8. 7. 8. 7. 8. 7. 8. 7. 8. 7. 8. 7. 8. 7. 8. 8. 7. 8. 8. 7. 8. 7. 8. 7. 8. 7. 8. 7. 8. 7. 7. 8. 7. 8. 7. 8. 7. 8. 7. 8. 7. 8. 7. 8. 7. 8. 7. 8. 7. 8. 7. 8. 7. 8. 7. 8. 7. 8. 7. 8. 7. 8. 7. 8. 8. 7. 8. 7. 7. 8. 7. 8. 7. 7. 8. 7. 7. 8. 7. 8. 7. 8. 7. 8. 7. 8. 7. 8. 7. 8. 7. 8. 7. 8. 7. 8. 7. 8. 7. 8. 7. 8. 7. 8. 7. 8. 7. 8. 7. 8. 7. 8. 7. 8. 7. 7. 8. 7. 8. 7. 8. 7. 7. 8. 7. 8. 7. 7. 7. 8. 7. 8. 7. 7. 7. 7. 7. 7. 7. 7. 7. 7. 7. 7. 7.	507 501 501 493 485 483 485 483 458 458 458 4 Goal Percentage 65.5% (152-232) 59.2% (138-233) 57.7% (146-253) 57.7% (146-253) 57.7% (146-253) 55.3% (146-303) 55.3% (146-303) 52.8% (170-322) 52.7% (184-349) 52.0% (180-346) 40.000 52.7% (184-349) 52.0% (180-346) 52.7% (184-349) 52.0% (180-346) 52.7% (184-349) 52.0% (180-346) 52.7% (184-349) 52.0% (180-346) 52.7% (184-349) 52.7% (1	George Thompson Dwyane Wade Butch Lee Earl Tatum Tony Smith Bernard Toone Don Kojis Dwyane Wade Oliver Lee (min. 230 FGA) Terry Rand Ron Curry Damon Key Jim Chones Robert Jackson Glenn Rivers Ron Curry Jim McIlvaine Trevor Powell David Boone Steve Novak Travis Diener Steve Novak Steve Novak Robb Logterman Anthony Pieper Aaron Hutchins Travis Diener Robb Logterman	1967-68 2002-03 1975-76 1989-90 1975-76 2001-02 1980-81 1991-92 1991-92 1991-92 19970-71 2002-03 1992-93 1993-94 1992-93 1993-94 1992-93 1993-94 1992-93 1993-94 2005-06 2003-04 2004-05 2003-04 1993-94 1993-94 1993-94 1993-94 1995-96 2002-03 1991-92
2. 3. 4. 5. 6. 7. 8. 9. 10. Field 1. 2. 3. 4. 5. 6. 7. 8. 9. 10. Three 1. 2. 3. 4. 5. 6. 7. 8. 9. 9. 10. Field 5. 5. 6. 7. 8. 9. 10. 7. 8. 9. 10. 7. 8. 9. 10. 7. 8. 9. 10. 7. 8. 9. 10. 7. 8. 9. 10. 7. 8. 9. 10. 7. 8. 9. 10. 7. 8. 9. 10. 7. 8. 9. 10. 7. 8. 9. 10. 7. 8. 9. 10. 7. 8. 9. 10. 7. 8. 9. 10. 7. 8. 9. 10. 7. 8. 9. 10. 7. 8. 9. 10. 7. 8. 9. 10. 7. 10. 7. 7. 8. 9. 10. 7. 7. 8. 9. 7. 7. 7. 7. 7. 8. 9. 7. 7. 7. 7. 7. 7. 7. 7. 7. 7. 7. 7. 7.	507 501 501 493 485 483 481 458 458 458 458 458 458 458 57.00 (152-232) 59.20 (138-233) 57.70 (146-253) 57.70 (138-233) 57.70 (146-253) 57.70 (138-239) 55.30 (182-329) 55.30 (182-329) 55.30 (182-329) 52.70 (184-349) 52.70 (184-349) 52.70 (184-349) 52.70 (180-346) 40.70 52.70 (180-346) 40.70 52.70 (180-346) 40.70 52.70 (180-346) 40.70 52.70 (180-346) 52.70 (180-366) 52.70 (180-366) 52.70 (180-366	George Thompson Dwyane Wade Butch Lee Earl Tatum Tony Smith Bernard Toone Don Kojis Dwyane Wade Oliver Lee (min. 230 FGA) Terry Rand Ron Curry Damon Key Jim Chones Robert Jackson Glenn Rivers Ron Curry Jim McIlvaine Trevor Powell David Boone Steve Novak Travis Diener Steve Novak Steve Novak Steve Novak Steve Novak Steve Novak Steve Novak Steve Novak Steve Novak Steve Novak Steve Novak	1967-68 2002-03 1976-76 1989-90 1975-76 2001-02 1980-81 1980-81 1991-92 1991-92 1991-92 1991-92 1990-91 1980-81 1980-81 1980-81 1980-83 1993-94 1988-89 1986-87 2005-06 2003-04 1993-94 1995-96 2002-03

Thre	ee-Point Field Goa	s Attempted	
1.	259	Steve Novak	2005-06
1. 2.	207	Steve Novak	2003-00
3.	200	Travis Diener	2003-04
4.	195	Anthony Pieper	1994-95
5.	193	Steve Novak	2004-05
6.	192	Aaron Hutchins	1995-96
7.	190	Travis Diener	2002-03
8.	187	Tony Miller	1994-95
9.	185	Mark Anglavar	1989-90
10.	184	Dominic James	2006-07
10.	184	Aaron Hutchins	1996-97
Thre	e-Point Field Goa	Percentage (min. 75	3FGA)
1.	53.5% (53-99)	Mark Anglavar	1988-89
2.	50.5% (55-109)	Steve Novak	2002-03
3.	47.4% (55-116)	Mark Anglavar	1990-91
4.	46.9% (46-98)	Tony Miller	1992-93
. 5.	46.7% (121-259)		2005-06
6.	46.1% (89-193)	Steve Novak	2004-05
7.	45.0% (90-200)	Travis Diener	2003-04
8.	44.6% (75-168)	Robb Logterman	1993-94
9.	44.5% (69-155)	Robb Logterman	1991-92
10.	44.2% (57-129)	Travis Diener	2001-02
	Throws Made		
1.	194	Dwyane Wade	2002-03
2.	184	Dean Meminger	1970-71
3.	178	Dean Meminger	1969-70
4.	174	George Thompson	1968-69
5.	173	Tony Smith	1989-90
5. 6.	160	George Thompson	1967-68
	150	Butch Lee	
7. °			1976-77
8.	150	Rube Schulz	1954-55
9.	143	Bob Wolf	1965-66
10.	143	Russ Wittberger	1952-53
Ere -	Throws Attomat	.h.	
	Throws Attempte		1060 70
1.	279	Dean Meminger	1969-70
2.	250	Dean Meminger	1970-71
3.	249	Dwyane Wade	2002-03
4.	247	George Thompson	1967-68
5.	240	George Thompson	1968-69
6.	233	Dean Meminger	1968-69
7.	206	Mike Moran	1958-59
8.	205	Terry Rand	1955-56
9.	203	Rube Schulz	1954-55
9. 10.		Tony Smith	1954-55
10.	202	Tony Smith	1003-20
Free	Throw Percentag	e (min. 100 FTA)	
1.	88.3% (136-154)	• •	2003-04
2.	88.1% (104-118)		1954-55
3.	87.2% (150-172)		1976-77
4.	86.9% (93-107)	Damon Key	1992-93
5.	86.3% (107-124)		1967-68
6.	86.0% (86-100)	Brian Brunkhorst	1965-66
7.		Tony Smith	1989-90
8.	84.9% (90-106)	Aaron Hutchins	1995-96
9.	83.8% (129-154)	Brian Wardle	2000-01
	83.8% (124-148)		2004-05
	ounds		
1.	462	Don Kojis	1960-61
2.	396	Terry Rand	1954-55
2.	384	Don Kojis	1959-60
3.	376	Don Kojis	1958-59
3.			1958-59
3. 4.		Walt Mangham	
3. 4. 5.	372	Walt Mangham	
3. 4. 5. 6.	372 349	John Glaser	1956-57
3. 4. 5. 6. 7.	372 349 341	John Glaser Walt Mangham	1956-57 1959-60
3. 4. 5. 6. 7. 8.	372 349 341 333	John Glaser Walt Mangham Jim Chones	1956-57 1959-60 1970-71
3. 4. 5. 6. 7. 8. 9.	372 349 341 333 328	John Glaser Walt Mangham Jim Chones Maurice Lucas	1956-57 1959-60 1970-71 1973-74
3. 4. 5. 6. 7. 8.	372 349 341 333	John Glaser Walt Mangham Jim Chones	1956-57 1959-60 1970-71
3. 4. 5. 6. 7. 8. 9.	372 349 341 333 328	John Glaser Walt Mangham Jim Chones Maurice Lucas	1956-57 1959-60 1970-71 1973-74

D.1.			
	ounding Average		1000 01
1.	17.1	Don Kojis	1960-61
2.	15.4	Don Kojis	1959-60
3.	14.7	Terry Rand	1954-55
4.	14.0	John Glaser	1956-57
5.	13.6	Walt Mangham	1959-60
6.	13.1	Terry Rand	1955-56
7.	13.0	Don Kojis	1958-59
8.	12.8	Walt Mangham	1958-59
9.	11.9	Jim Chones	1971-72
10.	11.7	Paul Carbins	1964-65
Assis	its		
1.	274	Tony Miller	1993-94
2.	248	Tony Miller	1994-95
3.	221	Tony Miller	1991-92
4.	215	Aaron Hutchins	1995-96
5.	213	Tony Miller	1992-93
6.	209	Sam Worthen	1978-79
7.	187	Travis Diener	2003-04
8.	184	Travis Diener	2002-03
9.	183	Llovd Walton	1975-76
10.	175	Sam Worthen	1979-80
10.	1/5	Sum Worthen	1575 00
	ked Shots		
1.	142	Jim McIlvaine	1993-94
2.	92	Jim McIlvaine	1990-91
3.	86	Jim McIlvaine	1991-92
4.	84	Faisal Abraham	1996-97
5.	79	Jim McIlvaine	1992-93
6.	76	Amal McCaskill	1994-95
7.	63	Walter Downing	1984-85
8.	58	Faisal Abraham	1995-96
9.	55	Amal McCaskill	1995-96
10.	47	Dwayne Johnson	1983-84
Stea	ls		
1.	89	Michael Wilson	1980-81
2.	87	Mandy Johnson	1984-85
3.	79	Dwyane Wade	2001-02
4.	77	Glenn Rivers	1982-83
5.	76	Jerel McNeal	2006-07
6.	75	Mandy Johnson	1983-84
7.	71	Dwyane Wade	2002-03
8.	65	Glenn Rivers	1981-82
9.	65	Michael Wilson	1981-82
9. 10.	64	Dominic James	2006-07
10.	64	Jerel McNeal	2005-06
		Jerer Wienear	2003-00

ALL-TIME SINGLE GAME TEAM RECORDS

Points 118 vs. Wis.-Milwaukee Jan. 14, 1969 113 vs. Ripon Dec. 4, 1954 **Field Goals Made** 48 vs. Wis.-Milwaukee Jan. 14, 1969 **Field Goals Attempted** 110 vs. Nevada Dec. 12, 1970 **Field Goal Percentage** 67.4% (29-43) vs. Notre Dame Jan. 30, 1982 **Three-Point Field Goals Made** 15 vs. Penn State Mar. 27, 1995 15 vs. Farleigh Dickinson Dec. 6, 1994 **Three-Point Field Goals Attempted** Feb. 18, 1995 38 vs. Memphis **Three-Point Field Goal Percentage** 80.0% (12-15) vs. Tulane Jan. 27, 2001 68.2% (15-22) vs. Penn State Mar. 27, 1995 Free Throws Made 40 vs. Creighton Feb. 7, 1955 **Free Throws Attempted** 50 vs. Savannah State Dec. 3, 1966 **Free Throw Percentage** 100.0% (15-15) vs. Loyola Jan. 26, 1973 100.0% (12-12) vs. East Carolina Dec. 30, 2002 100.0% (12-12) vs. Wisconsin Feb. 16, 1984 vs. Pan American Dec. 27, 1980 100.0% (12-12) 100.0% (12-12) vs. Drake Jan. 18, 1977 Rebounds vs. Nevada Dec. 12, 1970 80 Assists 33 vs. Cal State-Bakersfield Dec. 29, 1980 **Blocked Shots** 16 vs. Butler Feb. 2, 1991 Steals vs. Texas A&M 23 Dec. 4, 1982 Largest Margin of Victory 67 pts. 94-27 vs. Ripon Dec. 4, 1951 58 pts. 118-60 vs. Wis.-Milwaukee Jan. 14, 1969 57 pts. 113-56 vs. Ripon Dec. 4, 1954 vs. Prairie View A&M Dec. 6, 1996 55 pts. 104-49 53 pts. 102-49 vs. Chicago State Nov. 18, 2001 51 pts. 100-49 vs. Ark.-Pine Bluff Dec. 19, 2001 49 pts. 96-47 vs. Chicago State Jan. 13, 1993 49 pts. 106-57 vs. Northern Michigan Jan. 26, 1971 48 pts. 106-58 vs. Charleston Dec. 1, 1980 47 pts. 85-83 vs. Morris Brown Jan. 2, 2002 47 pts. 74-27 vs. U.S. International Dec. 1, 1984

vs. Wis.-Milwaukee

Feb. 9, 1963


Opponents-Team Points 108 Dec. 1, 1990 Kansas **Field Goals Made** 42 Loyola Marymount Jan. 6, 1988 **Field Goals Attempted** Dec. 12, 1970 88 Nevada **Field Goal Percentage** 74.3% (26-35) DePaul Mar. 9, 1985 **Three-Point Field Goals Made** Louisville Jan. 26, 2005 17 **Three-Point Field Goals Attempted** East Tennessee State 41 Nov. 27, 1993 **Three-Point Field Goal Percentage** 88.9% (8-9) Memphis Jan. 5, 1994 **Free Throws Made** 37 Memphis Jan. 27, 1982 37 Florida State Mar. 1, 1981 **Free Throws Attempted** 47 Texas A&M Jan. 9, 1985 **Free Throw Percentage** 100.0% (14-14) **Belmont Abbey** Nov. 29, 1978 Rebounds 66 Nevada Dec. 12, 1970 Assists 28 Dayton Jan. 5, 1991 **Blocked Shots** North Carolina 12 Feb. 15, 1987 12 Wake Forest Feb. 6, 1983 Steals 22 Kansas Dec. 1, 1990 **Opponent Largest Margin of Victory** 47 pts. 52-99 at Louisville Jan. 26, 2005 45 pts. 12-57 at Creighton Dec. 16, 1940 43 pts. 24-67 at Great Lakes Feb. 2, 1944 39 pts. 55-94 at Notre Dame Mar. 6, 1957 38 pts. 15-53 at Butler Feb. 27, 1928 37 pts. 63-100 at Wichita State Feb. 1, 1964 37 pts. 71-108 at Kansas Dec. 1, 1990 36 pts. 38-74 at Minnesota Jan. 7, 1950 34 pts. 66-100 at Minnesota Dec. 20, 1982

47 pts. 101-54

Marquette-Team



ALL-TIME SINGLE GAME INDIVIDUAL RECORDS



Tony Smith (above) netted 44 points against Wisconsin in 1990, a MU single-game record he shares with Mike Moran.

Individual Records – Marquette

POINTS	5	
44	Tony Smith vs. Wisconsin	Feb. 19, 1990
44	Mike Moran vs. Creighton	Feb. 5, 1958
43	Tony Smith vs. Butler	Mar. 3, 1990
43	Terry Rand vs. Duquesne	Dec. 17, 1955
41	Steve Novak vs. Connecticut	Jan. 3, 2006
41	George Thompson vs. Xavier	Feb. 26, 1968
FIELD G	GOALS MADE	
16	George Thompson vs. Xavier	Feb. 26, 1968
16	Tom Flynn vs. Xavier	Mar. 7, 1964
16	Mike Moran vs. Notre Dame	Feb. 24, 1959
16	Mike Moran vs. Creighton	Feb. 5, 1958
16	Terry Rand vs. Miami (Ohio)	Mar. 8, 1955
FIELD G	GOALS ATTEMPTED	
30	Tom Flynn vs. Villanova	Mar. 16, 1965
30	Don Kojis vs. UW-Milwaukee	Dec. 31, 1959
30	Mike Moran vs. Loyola (III.)	Feb. 23, 1957
FIELD G	GOAL PERCENTAGE (min. 10 att.)	
90.9%	(10-11) Trevor Powell vs. Chicago State	Dec. 20, 1989
90.9%	(10-11) Benny Moore vs. SW Louisiana	Jan. 13, 1986
90.9%	(10-11) Tom Flynn vs. Loyola (III.)	Jan. 9, 1965
THREE-	POINT FIELD GOALS MADE	
9	Mark Anglavar vs. Butler	Feb. 1, 1990
8	Steve Novak vs. Louisville	Jan. 31, 2004
THREE-	POINT FIELD GOALS ATTEMPTED	
16	Mark Anglavar vs. Butler	Feb. 1, 1990
15	Anthony Pieper vs. Memphis (2ot)	Feb. 18, 1995
14	Dominic James vs. Nebraska	Nov. 30, 2005

-5) David Diggs vs. Gonzaga -5) Brian Wardle vs. Charlotte -5) Anthony Pieper vs. Cincinnati -5) Anthony Pieper vs. Cincinnati -5) Antony Pieper vs. Cincinnati -5) Antony Pieper vs. Cincinnati -5) Antony Pieper vs. Sint Louis Rows AMDE Brian Wardle vs. Charlotte Dean Meminger vs. Saint Louis Rows ATTEMPTED Terry Rand vs. Duquesne ROWS ATTEMPTED Dean Meminger vs. Saint Louis Mike Moran vs. Loyola (III.) ROM PERCENTAGE (min. 10 FTA) 16-16) Brian Wardle vs. Charlotte 15-15) Tony Smith vs. Dayton 12-12) Steve Novak vs. Houston 12-12) Damon Key vs. Mississippi Valley S 12-12) Ron Glaser vs. Louisville	Feb. 13, 1999 Feb. 12, 1970 Feb. 7, 1959 Feb. 27, 1994 Jan. 11, 1990 Jan. 16, 1995 Feb. 28, 1970 Feb. 24, 1980 Feb. 24, 1980 Feb. 23, 1957 Feb. 13, 1999 Jan. 11, 1990 Jan. 11, 1990 Mar. 2, 2005
-5) Anthony Pieper vs. Cincinnati -5) Aaron Hutchins vs. Prairie View A&M COWS MADE Brian Wardle vs. Charlotte Dean Meminger vs. Saint Louis Xube Schulz vs. Creighton im McIlvaine vs. DePaul Fory Rand vs. Duquesne COWS ATTEMPTED Ferry Rand vs. Duquesne Dean Meminger vs. Creighton Sam Worthen vs. Notre Dame Dean Meminger vs. Saint Louis Wike Moran vs. Loyola (III.) COW PERCENTAGE (min. 10 FTA) 16-16) Brian Wardle vs. Charlotte 15-15) Tony Smith vs. Dayton 13-13) Jarrod Lovette vs. Louisville (OT) 12-12) Steve Novak vs. Houston 12-12) Damon Key vs. Missisippi Valley S 12-12) Rom Glaser vs. Louisville	Feb. 27, 1997 Dec. 6, 1996 Feb. 13, 1999 Feb. 12, 1970 Feb. 27, 1959 Feb. 27, 1994 Jan. 11, 1990 Dec. 16, 1955 Feb. 28, 1970 Feb. 24, 1980 Feb. 24, 1980 Feb. 23, 1957 Feb. 13, 1999 Jan. 11, 1990 Feb. 20, 1997 Mar. 2, 2005
COWS MADE Grian Wardle vs. Charlotte Dean Meminger vs. Saint Louis Jube Schulz vs. Creighton im McIlvaine vs. DePaul Tony Smith vs. Dayton Terry Rand vs. Duquesne COWS ATTEMPTED Terry Rand vs. Duquesne Dean Meminger vs. Creighton Sam Worthen vs. Notre Dame Dean Meminger vs. Saint Louis Wike Moran vs. Loyola (III.) COM PERCENTAGE (min. 10 FTA) 16-16) Brian Wardle vs. Charlotte 15-15) Tony Smith vs. Dayton 13-13) Jarrod Lovette vs. Louisville (OT) 12-12) Steve Novak vs. Houston 12-12) Damon Key vs. Mississippi Valley S 12-12) Ron Glaser vs. Louisville	Feb. 13, 1999 Feb. 12, 1970 Feb. 7, 1959 Feb. 27, 1994 Jan. 11, 1990 Jan. 16, 1995 Feb. 28, 1970 Feb. 24, 1980 Feb. 24, 1980 Feb. 23, 1957 Feb. 13, 1999 Jan. 11, 1990 Jan. 11, 1990 Mar. 2, 2005
Brian Wardle vs. Charlotte Dean Meminger vs. Saint Louis Rube Schulz vs. Creighton im McIlvaine vs. DePaul Forny Smith vs. Dayton Ferry Rand vs. Duquesne Dean Meminger vs. Creighton Dean Meminger vs. Creighton Dean Meminger vs. Saint Louis Vilke Moran vs. Loyola (III.) ROW PERCENTAGE (min. 10 FTA) 16-16) Brian Wardle vs. Charlotte 15-15) Tony Smith vs. Dayton 13-13) Jarrod Lovette vs. Louisville (OT) 12-12) Steve Novak vs. Houston 12-12) Damon Key vs. Mississippi Valley S 12-12) Ron Glaser vs. Louisville	Feb. 12, 1970 Feb. 7, 1959 Feb. 27, 1994 Jan. 11, 1990 Jan. 16, 1995 Feb. 28, 1970 Feb. 24, 1980 Feb. 24, 1980 Feb. 24, 1980 Feb. 23, 1957 Feb. 13, 1999 Jan. 11, 1990 Feb. 20, 1997 Mar. 2, 2005
Brian Wardle vs. Charlotte Dean Meminger vs. Saint Louis Rube Schulz vs. Creighton im McIlvaine vs. DePaul Forny Smith vs. Dayton Ferry Rand vs. Duquesne Dean Meminger vs. Creighton Dean Meminger vs. Creighton Dean Meminger vs. Saint Louis Vilke Moran vs. Loyola (III.) ROW PERCENTAGE (min. 10 FTA) 16-16) Brian Wardle vs. Charlotte 15-15) Tony Smith vs. Dayton 13-13) Jarrod Lovette vs. Louisville (OT) 12-12) Steve Novak vs. Houston 12-12) Damon Key vs. Mississippi Valley S 12-12) Ron Glaser vs. Louisville	Feb. 12, 1970 Feb. 7, 1959 Feb. 27, 1994 Jan. 11, 1990 Jan. 16, 1995 Feb. 28, 1970 Feb. 24, 1980 Feb. 24, 1980 Feb. 24, 1980 Feb. 23, 1957 Feb. 13, 1999 Jan. 11, 1990 Feb. 20, 1997 Mar. 2, 2005
Dean Meminger vs. Saint Louis Yube Schulz vs. Creighton im Mclivaine vs. DePaul Fony Smith vs. Dayton Ferry Rand vs. Duquesne XOWS ATTEMPTED Ferry Rand vs. Duquesne Dean Meminger vs. Creighton Sam Worthen vs. Notre Dame Dean Meminger vs. Saint Louis Wike Moran vs. Loyola (III.) XOW PERCENTAGE (min. 10 FTA) 16-16) Brian Wardle vs. Charlotte 15-15) Tony Smith vs. Dayton 13-13) Jarrod Lovette vs. Louisville (OT) 12-12) Steve Novak vs. Houston 12-12) Damon Key vs. Mississippi Valley S 12-12) Rom Glaser vs. Louisville	Feb. 12, 1970 Feb. 7, 1959 Feb. 27, 1994 Jan. 11, 1990 Jan. 16, 1995 Feb. 28, 1970 Feb. 24, 1980 Feb. 24, 1980 Feb. 24, 1980 Feb. 23, 1957 Feb. 13, 1999 Jan. 11, 1990 Feb. 20, 1997 Mar. 2, 2005
Rube Schulz vs. Creighton im McIlvaine vs. DePaul Fony Smith vs. Dayton Ferry Rand vs. Duquesne ROWS ATTEMPTED Ferry Rand vs. Duquesne Dean Meminger vs. Creighton Sam Worthen vs. Notre Dame Dean Meminger vs. Saint Louis Wike Moran vs. Loyola (III.) ROW PERCENTAGE (min. 10 FTA) 16-16) Brian Wardle vs. Charlotte 15-15) Tony Smith vs. Dayton 13-13) Jarrod Lovette vs. Louisville (OT) 12-12) Steve Novak vs. Houston 12-12) Damon Key vs. Missispipi Valley S 12-12) Ron Glaser vs. Louisville	Feb. 7, 1959 Feb. 27, 1994 Jan. 11, 1990 Jan. 16, 1995 Feb. 28, 1970 Feb. 24, 1980 Feb. 24, 1980 Feb. 23, 1957 Feb. 13, 1999 Jan. 11, 1990 Feb. 20, 1997 Mar. 2, 2005
im McIlvaine vs. DePaul Fory Smith vs. Dayton Ferry Rand vs. Duquesne COWS ATTEMPTED Ferry Rand vs. Duquesne Dean Meminger vs. Creighton Sam Worthen vs. Notre Dame Dean Meminger vs. Saint Louis Wike Moran vs. Loyola (III.) COW PERCENTAGE (min. 10 FTA) 16-16) Brian Wardle vs. Charlotte 15-15) Tony Smith vs. Dayton 13-13) Jarrod Lovette vs. Louisville (OT) 12-12) Steve Novak vs. Houston 12-12) Damon Key vs. Missispipi Valley S 12-12) Ron Glaser vs. Louisville	Feb. 27, 1994 Jan. 11, 1990 Jan. 16, 1995 Feb. 28, 1970 Feb. 24, 1980 Feb. 12, 1970 Feb. 23, 1957 Feb. 13, 1999 Jan. 11, 1990 Feb. 20, 1997 Mar. 2, 2005
Fony Smith vs. Dayton Ferry Rand vs. Duquesne ROWS ATTEMPTED Ferry Rand vs. Duquesne Dean Meminger vs. Creighton Sam Worthen vs. Notre Dame Dean Meminger vs. Saint Louis Vike Moran vs. Loyola (III.) ROW PERCENTAGE (min. 10 FTA) 16-16) Brian Wardle vs. Charlotte 15-15) Tony Smith vs. Dayton 13-13) Jarrod Lovette vs. Louisville (OT) 12-12) Steve Novak vs. Houston 12-12) Damon Key vs. Missispipi Valley S 12-12) Ron Glaser vs. Louisville	Jan. 11, 1990 Jan. 16, 1995 Dec. 16, 1955 Feb. 28, 1970 Feb. 24, 1980 Feb. 12, 1970 Feb. 23, 1957 Feb. 13, 1999 Jan. 11, 1990 Feb. 20, 1997 Mar. 2, 2005
Ferry Rand vs. Duquesne ROWS ATTEMPTED Ferry Rand vs. Duquesne Dean Meminger vs. Creighton Sam Worthen vs. Notre Dame Dean Meminger vs. Saint Louis Wike Moran vs. Loyola (III.) ROW PERCENTAGE (min. 10 FTA) I6-16) Brian Wardle vs. Charlotte 15-15) Tony Smith vs. Dayton 13-13) Jarrod Lovette vs. Louisville (OT) 12-12) Steve Novak vs. Houston 12-12) Damon Key vs. Missispipi Valley S 12-12) Ron Glaser vs. Louisville	Jan. 16, 1995 Dec. 16, 1955 Feb. 28, 1970 Feb. 24, 1980 Feb. 23, 1957 Feb. 13, 1999 Jan. 11, 1990 Feb. 20, 1997 Mar. 2, 2005
COWS ATTEMPTED Ferry Rand vs. Duquesne Dean Meminger vs. Creighton Sam Worthen vs. Notre Dame Dean Meminger vs. Saint Louis Wike Moran vs. Loyola (III.) COW PERCENTAGE (min. 10 FTA) 16-16) Brian Wardle vs. Charlotte 15-15) Tony Smith vs. Dayton 13-13) Jarrod Lovette vs. Louisville (OT) 12-12) Steve Novak vs. Houston 12-12) Damon Key vs. Missispipi Valley S 12-12) Ron Glaser vs. Louisville	Dec. 16, 1955 Feb. 28, 1970 Feb. 24, 1980 Feb. 12, 1970 Feb. 23, 1957 Feb. 13, 1999 Jan. 11, 1990 Feb. 20, 1997 Mar. 2, 2005
Ferry Rand vs. Duquesne Dean Meminger vs. Creighton Sam Worthen vs. Notre Dame Dean Meminger vs. Saint Louis Vike Moran vs. Loyola (III.) ROW PERCENTAGE (min. 10 FTA) 16-16) Brian Wardle vs. Charlotte 15-15) Tony Smith vs. Dayton 13-13) Jarrod Lovette vs. Louisville (OT) 12-12) Steve Novak vs. Houston 12-12) Damon Key vs. Mississippi Valley S 12-12) Ron Glaser vs. Louisville	Feb. 28, 1970 Feb. 24, 1980 Feb. 12, 1970 Feb. 23, 1957 Feb. 13, 1999 Jan. 11, 1990 Feb. 20, 1997 Mar. 2, 2005
Dean Meminger vs. Creighton Sam Worthen vs. Notre Dame Dean Meminger vs. Saint Louis Wike Moran vs. Loyola (III.) ROW PERCENTAGE (min. 10 FTA) 165-16) Brian Wardle vs. Charlotte 15-15) Tony Smith vs. Dayton 13-13) Jarrod Lovette vs. Louisville (OT) 12-12) Steve Novak vs. Houston 12-12) Damon Key vs. Mississippi Valley S 12-12) Ron Glaser vs. Louisville	Feb. 28, 1970 Feb. 24, 1980 Feb. 12, 1970 Feb. 23, 1957 Feb. 13, 1999 Jan. 11, 1990 Feb. 20, 1997 Mar. 2, 2005
Sam Worthen vs. Notre Dame Dean Meminger vs. Saint Louis Wike Moran vs. Loyola (III.) ROW PERCENTAGE (min. 10 FTA) 16-16) Brian Wardle vs. Charlotte 15-15) Tony Smith vs. Dayton 13-13) Jarrod Lovette vs. Louisville (OT) 12-12) Steve Novak vs. Houston 12-12) Damon Key vs. Mississippi Valley S 12-12) Ron Glaser vs. Louisville	Feb. 24, 1980 Feb. 12, 1970 Feb. 23, 1957 Feb. 13, 1999 Jan. 11, 1990 Feb. 20, 1997 Mar. 2, 2005
Dean Meminger vs. Saint Louis Vike Moran vs. Loyola (III.) KOW PERCENTAGE (min. 10 FTA) 16-16) Brian Wardle vs. Charlotte 15-15) Tony Smith vs. Dayton 13-13) Jarrod Lovette vs. Louisville (OT) 12-12) Steve Novak vs. Houston 12-12) Damon Key vs. Mississippi Valley S 12-12) Ron Glaser vs. Louisville	Feb. 12, 1970 Feb. 23, 1957 Feb. 13, 1999 Jan. 11, 1990 Feb. 20, 1997 Mar. 2, 2005
Vike Moran vs. Loyola (III.) ROW PERCENTAGE (min. 10 FTA) 16-16) Brian Wardle vs. Charlotte 15-15) Tony Smith vs. Dayton 13-13) Jarrod Lovette vs. Louisville (OT) 12-12) Steve Novak vs. Houston 12-12) Damon Key vs. Mississippi Valley S 12-12) Rom Glaser vs. Louisville	Feb. 23, 1957 Feb. 13, 1999 Jan. 11, 1990 Feb. 20, 1997 Mar. 2, 2005
COW PERCENTAGE (min. 10 FTA) 16-16) Brian Wardle vs. Charlotte 15-15) Tony Smith vs. Dayton 13-13) Jarrod Lovette vs. Louisville (OT) 12-12) Steve Novak vs. Houston 12-12) Damon Key vs. Missispipi Valley S 12-12) Ron Glaser vs. Louisville	Feb. 13, 1999 Jan. 11, 1990 Feb. 20, 1997 Mar. 2, 2005
16-16) Brian Wardle vs. Charlotte 15-15) Tony Smith vs. Dayton 13-13) Jarrod Lovette vs. Louisville (OT) 12-12) Steve Novak vs. Houston 12-12) Damon Key vs. Mississippi Valley S 12-12) Ron Glaser vs. Louisville	Jan. 11, 1990 Feb. 20, 1997 Mar. 2, 2005
15-15) Tony Smith vs. Dayton 13-13) Jarrod Lovette vs. Louisville (OT) 12-12) Steve Novak vs. Houston 12-12) Damon Key vs. Mississippi Valley S 12-12) Ron Glaser vs. Louisville	Jan. 11, 1990 Feb. 20, 1997 Mar. 2, 2005
13-13) Jarrod Lovette vs. Louisville (OT) 12-12) Steve Novak vs. Houston 12-12) Damon Key vs. Mississippi Valley S 12-12) Ron Glaser vs. Louisville	Feb. 20, 1997 Mar. 2, 2005
12-12) Steve Novak vs. Houston 12-12) Damon Key vs. Mississippi Valley S 12-12) Ron Glaser vs. Louisville	Mar. 2, 2005
12-12) Damon Key vs. Mississippi Valley S 12-12) Ron Glaser vs. Louisville	
12-12) Ron Glaser vs. Louisville	
12-12) Ron Glaser vs. Louisville	
	Jan. 6, 1962
	Jan. 3, 2006
11-11) Anthony Pieper vs. UAB	Feb. 17, 1997
11-11) Tom Copa vs. Dayton	Feb. 22, 1986
11-11) Butch Lee vs. DePaul	
11-11) Butch Lee vs. DePaul 10-10) Mike Flory vs. Evansville	Jan. 18, 1978
	Mar. 3, 1987
	Mar. 16, 1987
LU-LU) BOD WOIT VS. Providence	Mar. 14, 1987
DS	
Pat Smith vs. Loyola (III.)	Feb. 8, 1967
Vike Moran vs. Loyola (III.)	Feb. 23, 1957
	Feb. 8, 1961
	Jan. 14, 1961
Conv Miller vs. Memphic	Mar. 4, 1995
	Feb. 6, 1982
	Feb. 18, 1995 Dec. 12, 1993
	-,
	Dec. 9, 1992
	Jan. 17, 1995
	Mar. 5, 1994
im McIlvaine vs. Cincinnati	Feb. 10, 1994
im McIlvaine vs. Texas Southern	Dec. 3, 1993
	Jan. 18, 1992
	Jan. 3, 1991
	Jan. 19, 1986
Michael Wilson vs. Xavier	Jan. 16, 1981
	Dec. 7, 1974
dual Records – Opponer	nts
	Dec. 29, 1967
	Dec. 23, 1960
Гom Stith (St. Bonaventure)	Feb. 20, 1960
ALS MADE	
	Dec. 29, 1967
	Jan. 31, 1961
	Feb. 20, 1960
	Dee 10 1055
	Dec. 10, 1956
	Dec. 29, 1967
Dave DeBusschere (Detroit)	Feb. 13, 1962
AL PERCENTAGE (min. 10 att)	
(2-12) Derek Smith (Louisville)	Feb. 14, 1981
11-12) Lancaster Gordon (Louisville)	Feb. 12, 1983
	10-10) Brian Brunkhorst vs. Marshall 10-10) Bob Wolf vs. Providence DS Pat Smith vs. Loyola (III.) Mike Moran vs. Loyola (III.) Don Kojis vs. DePaul Don Kojis vs. Creighton Tony Miller vs. Memphis Glenn Rivers vs. DePaul Tony Miller vs. Ohio State D SHOTS Jim McIlvaine vs. Ohio State D SHOTS Jim McIlvaine vs. Virginia Tech Jim McIlvaine vs. Uv-Milwaukee Jim McIlvaine vs. Cincinnati Jim McIlvaine vs. Cincinnati Jim McIlvaine vs. Cincinnati Jim McIlvaine vs. Cincinnati Jim McIlvaine vs. State D SHOTS Jim McIlvaine vs. Cincinnati Jim McIlvaine vs. Cincinnati Jim McIlvaine vs. Cincinnati Jim McIlvaine vs. Deroit Walter Downing vs. North Carolina Michael Wilson vs. Xavier Earl Tatum vs. St. Mary's (Calif.) idual Records – Opponer Elvin Hayes (Houston) Howie Carl (DePaul) Tom Stith (St. Bonaventure) DALS ATTEMPTED John Haaven (North Dakota) Elvin Hayes (Houston) Dave DeBusschere (Detroit) DAL PERCENTAGE (min. 10 att.) L2-12) Derek Smith (Jouisville)

THREE-	POINT FIELD GOALS MADE	
9	Rickey Paulding (Missouri)	Mar. 22, 2003
8	Jean Felix (Alabama)	Mar. 16, 2006
8	Mike Gansey (West Virginia)	Jan. 14, 2006
8	Andre Owens (Houston)	Mar. 2, 2005
7	Salim Stoudamire (Arizona)	Dec. 13, 2003
6	Larry O'Bannon (Louisville)	Jan. 26, 2005
6		
	Jordan Kardos (Illinois-Chicago) Brian Earl (Princeton)	Dec. 31, 1998 Dec. 7, 1996
6		Jan 30, 1996
6	Cedric Dixon (UAB)	
6	Ben Berlowski (UW- Green Bay)	Jan 7, 1995
6 6	Erwin Claggett (Saint Louis)	Jan. 26, 2004
	Scott Shreffler (Evansville)	Jan. 27, 1990
6	Negele Knight (Dayton)	Jan. 11, 1990
6	Eric Knox (Oregon State)	Feb. 11, 1989
6	Bimbo Coles (Virginia Tech)	Jan. 7, 1988
6	Wally Lancaster (Virginia Tech)	Feb. 20, 1988
	POINT FIELD GOALS ATTEMPTED	5-b 20 1000
20	Wally Lancaster (Virginia Tech)	Feb. 20, 1988
17	Damon Brown (Charlotte)	Feb. 20, 2003
17	Chris Funschess (Loyola, III.)	Feb. 28, 1989
17	Damon Brown (Charlotte)	Jan. 18, 2003
16	Ronnie McCollum (Centenary)	Dec. 1, 2000
16	Damon Brown (Charlotte)	Jan. 20, 2004
16	Terrance Woods (Florida A&M)	Dec. 22, 2003
	POINT FIELD GOAL PERCENTAGE (min. 5 3F	
	(5-5) Matt McCraw (Air Force)	Nov. 16, 2004
	5-7) Brian Earl (Princeton)	Dec. 7, 1996
85.7% (5-7) Scott Shreffler (Evansville)	Jan. 27, 1990
FREE TH	IROWS MADE	
23	Howie Carl (DePaul)	Dec. 23, 1960
22	Bob Quick (Xavier)	Feb. 26, 1980
FREE TH	IROW S ATTEMPTED	
26	Howie Carl (DePaul)	Dec. 23, 1960
22	Bob Quick (Xavier)	Feb. 26, 1980
FREE TH	IROW PERCENTAGE (min. 10 FTA)	
	(15-15) Austin Croshere (Providence)	Mar. 14, 1997
	(14-14) Terry Cummings (DePaul)	Feb. 6, 1982
	(14-14) Emmette Bryant (DePaul)	Dec. 22, 1962
	(13-13) Bob Lyne (Loyola, Il)	Jan. 15, 1955
	(10-10) Weyinmi Efejuku (Providence)	Jan. 4, 2007
100.0%		
100.0%	(10-10) Gabriel Mikulas (East Carolina)	
100.0%	(10-10) Gabriel Mikulas (East Carolina) (10-10) Morris Einley (UAB)	Dec. 30, 2002
100.0% 100.0%	(10-10) Morris Finley (UAB)	Dec. 30, 2002 Mar.13, 2003
100.0% 100.0%		Dec. 30, 2002
100.0% 100.0% 100.0%	(10-10) Morris Finley (UAB) (10-10) Jeff Parris (Cal State Northridge)	Dec. 30, 2002 Mar.13, 2003
100.0% 100.0% 100.0% REBOUI	(10-10) Morris Finley (UAB) (10-10) Jeff Parris (Cal State Northridge) NDS	Dec. 30, 2002 Mar.13, 2003 Dec. 2, 2000
100.0% 100.0% 100.0% REBOUI 36	(10-10) Morris Finley (UAB) (10-10) Jeff Parris (Cal State Northridge) NDS Paul Silas (Creighton)	Dec. 30, 2002 Mar.13, 2003 Dec. 2, 2000 Jan. 23, 1964
100.0% 100.0% 100.0% REBOUI 36 29	(10-10) Morris Finley (UAB) (10-10) Jeff Parris (Cal State Northridge) NDS Paul Silas (Creighton) Jerry DuPont (Louisville)	Dec. 30, 2002 Mar.13, 2003 Dec. 2, 2000 Jan. 23, 1964 Dec. 18, 1957
100.0% 100.0% 100.0% REBOUI 36 29	(10-10) Morris Finley (UAB) (10-10) Jeff Parris (Cal State Northridge) NDS Paul Silas (Creighton)	Dec. 30, 2002 Mar.13, 2003 Dec. 2, 2000 Jan. 23, 1964
100.0% 100.0% 100.0% REBOUI 36 29 28	(10-10) Morris Finley (UAB) (10-10) Jeff Parris (Cal State Northridge) VDS Paul Silas (Creighton) Jerry DuPont (Louisville) Dick Dzik (Detroit)	Dec. 30, 2002 Mar.13, 2003 Dec. 2, 2000 Jan. 23, 1964 Dec. 18, 1957
100.0% 100.0% 100.0% REBOUI 36 29 28 ASSISTS	(10-10) Morris Finley (UAB) (10-10) Jeff Parris (Cal State Northridge) NDS Paul Silas (Creighton) Jerry DuPont (Louisville) Dick Dzik (Detroit)	Dec. 30, 2002 Mar.13, 2003 Dec. 2, 2000 Jan. 23, 1964 Dec. 18, 1957 Mar. 4, 1964
100.0% 100.0% 100.0% REBOUI 36 29 28 ASSISTS 14	(10-10) Morris Finley (UAB) (10-10) Jeff Parris (Cal State Northridge) NDS Paul Silas (Creighton) Jerry DuPont (Louisville) Dick Dzik (Detroit) Brad Weston (Stetson)	Dec. 30, 2002 Mar.13, 2003 Dec. 2, 2000 Jan. 23, 1964 Dec. 18, 1957 Mar. 4, 1964 Feb. 29, 1990
100.0% 100.0% 100.0% REBOUI 36 29 28 ASSISTS 14 13	(10-10) Morris Finley (UAB) (10-10) Jeff Parris (Cal State Northridge) NDS Paul Silas (Creighton) Jerry DuPont (Louisville) Dick Dzik (Detroit) Brad Weston (Stetson) Negele Knight (Dayton)	Dec. 30, 2002 Mar.13, 2003 Dec. 2, 2000 Jan. 23, 1964 Dec. 18, 1957 Mar. 4, 1964 Feb. 29, 1990 Jan. 14, 1989
100.0% 100.0% 100.0% REBOUI 36 29 28 ASSISTS 14	(10-10) Morris Finley (UAB) (10-10) Jeff Parris (Cal State Northridge) NDS Paul Silas (Creighton) Jerry DuPont (Louisville) Dick Dzik (Detroit) Brad Weston (Stetson)	Dec. 30, 2002 Mar.13, 2003 Dec. 2, 2000 Jan. 23, 1964 Dec. 18, 1957 Mar. 4, 1964 Feb. 29, 1990
100.0% 100.0% 100.0% REBOUI 36 29 28 ASSISTS 14 13 13	(10-10) Morris Finley (UAB) (10-10) Jeff Parris (Cal State Northridge) NDS Paul Silas (Creighton) Jerry DuPont (Louisville) Dick Dzik (Detroit) Brad Weston (Stetson) Negele Knight (Dayton) Dan Davis (Loyola-Marymount)	Dec. 30, 2002 Mar.13, 2003 Dec. 2, 2000 Jan. 23, 1964 Dec. 18, 1957 Mar. 4, 1964 Feb. 29, 1990 Jan. 14, 1989
100.0% 100.0% 100.0% REBOUI 36 29 28 ASSISTS 14 13 13 BLOCKE	(10-10) Morris Finley (UAB) (10-10) Jeff Parris (Cal State Northridge) NDS Paul Silas (Creighton) Jerry DuPont (Louisville) Dick Dzik (Detroit) Brad Weston (Stetson) Negele Knight (Dayton) Dan Davis (Loyola-Marymount) D SHOTS	Dec. 30, 2002 Mar.13, 2003 Dec. 2, 2000 Jan. 23, 1964 Dec. 18, 1957 Mar. 4, 1964 Feb. 29, 1990 Jan. 14, 1989 Dec. 30, 1987
100.0% 100.0% 100.0% REBOUI 36 29 28 ASSISTS 14 13 13 BLOCKE 10	(10-10) Morris Finley (UAB) (10-10) Jeff Parris (Cal State Northridge) VDS Paul Silas (Creighton) Jerry DuPont (Louisville) Dick Dzik (Detroit) Brad Weston (Stetson) Negele Knight (Dayton) Dan Davis (Loyola-Marymount) D SHOTS Eric Hicks (Cincinnati)	Dec. 30, 2002 Mar.13, 2003 Dec. 2, 2000 Jan. 23, 1964 Dec. 18, 1957 Mar. 4, 1964 Feb. 29, 1990 Jan. 14, 1989 Dec. 30, 1987 Jan. 7, 2006
100.0% 100.0% 100.0% REBOUI 36 29 28 ASSISTS 14 13 13 BLOCKE 10 7	(10-10) Morris Finley (UAB) (10-10) Jeff Parris (Cal State Northridge) VDS Paul Silas (Creighton) Jerry DuPont (Louisville) Dick Dzik (Detroit) Brad Weston (Stetson) Negele Knight (Dayton) Dan Davis (Loyola-Marymount) D SHOTS Eric Hicks (Cincinnati) Kelly Wise (Memphis)	Dec. 30, 2002 Mar.13, 2003 Dec. 2, 2000 Jan. 23, 1964 Dec. 18, 1957 Mar. 4, 1964 Feb. 29, 1990 Jan. 14, 1989 Dec. 30, 1987 Jan. 7, 2006 Feb. 21, 1999
100.0% 100.0% 100.0% REBOUN 36 29 28 ASSISTS 14 13 13 BLOCKE 10 7 7	(10-10) Morris Finley (UAB) (10-10) Jeff Parris (Cal State Northridge) Paul Silas (Creighton) Jerry DuPont (Louisville) Dick Dzik (Detroit) Brad Weston (Stetson) Negele Knight (Dayton) Dan Davis (Loyola-Marymount) D SHOTS Eric Hicks (Cincinnati) Kelly Wise (Memphis) Michael Ruffin (Tulsa)	Dec. 30, 2002 Mar.13, 2003 Dec. 2, 2000 Jan. 23, 1964 Dec. 18, 1957 Mar. 4, 1964 Feb. 29, 1990 Jan. 14, 1989 Dec. 30, 1987 Jan. 7, 2006 Feb. 21, 1999 Dec. 5, 1998
100.0% 100.0% 100.0% REBOUI 36 29 28 ASSISTS 14 13 13 BLOCKE 10 7 7	(10-10) Morris Finley (UAB) (10-10) Jeff Parris (Cal State Northridge) NDS Paul Silas (Creighton) Jerry DuPont (Louisville) Dick Dzik (Detroit) Brad Weston (Stetson) Negele Knight (Dayton) Dan Davis (Loyola-Marymount) D SHOTS Eric Hicks (Cincinnati) Kelly Wise (Memphis) Michael Ruffin (Tulsa) Kelvin Cato (Jowa State)	Dec. 30, 2002 Mar.13, 2003 Dec. 2, 2000 Jan. 23, 1964 Dec. 18, 1957 Mar. 4, 1964 Feb. 29, 1990 Jan. 14, 1989 Dec. 30, 1987 Jan. 7, 2006 Feb. 21, 1999 Dec. 5, 1998 Jan. 7, 1997
100.0% 100.0% REBOUI 36 29 28 ASSISTS 14 13 13 BLOCKE 10 7 7 7 7	(10-10) Morris Finley (UAB) (10-10) Jeff Parris (Cal State Northridge) VDS Paul Silas (Creighton) Jerry DuPont (Louisville) Dick Dzik (Detroit) Brad Weston (Stetson) Negele Knight (Dayton) Dan Davis (Loyola-Marymount) D SHOTS Eric Hicks (Cincinnati) Kelly Wise (Memphis) Michael Ruffin (Tulsa) Kelvin Cato (Jowa State) David Vaughn (Memphis)	Dec. 30, 2002 Mar.13, 2003 Dec. 2, 2000 Jan. 23, 1964 Dec. 18, 1957 Mar. 4, 1964 Feb. 29, 1990 Jan. 14, 1989 Dec. 30, 1987 Jan. 7, 2006 Feb. 21, 1999 Dec. 5, 1998
100.0% 100.0% REBOUI 36 29 28 ASSISTS 14 13 13 BLOCKE 10 7 7 7 7	(10-10) Morris Finley (UAB) (10-10) Jeff Parris (Cal State Northridge) Paul Silas (Creighton) Jerry DuPont (Louisville) Dick Dzik (Detroit) Brad Weston (Stetson) Negele Knight (Dayton) Dan Davis (Loyola-Marymount) DSHOTS Eric Hicks (Cincinnati) Kelly Wise (Memphis) Michael Ruffin (Tulsa) Kelvin Cato (Iowa State) David Yaughn (Memphis) Benoit Benjamin (Creighton)	Dec. 30, 2002 Mar.13, 2003 Dec. 2, 2000 Jan. 23, 1964 Dec. 18, 1957 Mar. 4, 1964 Feb. 29, 1990 Jan. 14, 1989 Dec. 30, 1987 Jan. 7, 2006 Feb. 21, 1999 Dec. 5, 1998 Jan. 29, 1994 Jan. 29, 1994
100.0% 100.0% 100.0% REBOUI 36 29 28 ASSISTS 14 13 13 BLOCKE 10 7 7 7 7 7 7	(10-10) Morris Finley (UAB) (10-10) Jeff Parris (Cal State Northridge) Paul Silas (Creighton) Jerry DuPont (Louisville) Dick Dzik (Detroit) Brad Weston (Stetson) Negele Knight (Dayton) Dan Davis (Loyola-Marymount) D SHOTS Eric Hicks (Cincinnati) Kelly Wise (Memphis) Michael Ruffin (Tulsa) Kelvin Cato (Iowa State) David Vaughn (Memphis) Benoit Benjamin (Creighton) Anthony Teachey (Wake Forest)	Dec. 30, 2002 Mar.13, 2003 Dec. 2, 2000 Jan. 23, 1964 Dec. 18, 1957 Mar. 4, 1964 Feb. 29, 1990 Jan. 14, 1989 Dec. 30, 1987 Jan. 7, 2006 Feb. 21, 1999 Dec. 5, 1998 Jan. 7, 1997 Jan. 29, 1994 Jan. 7, 1984 Feb. 6, 1983
100.0% 100.0% REBOUI 36 29 28 ASSISTS 14 13 13 BLOCKE 10 7 7 7 7 7 7 7	(10-10) Morris Finley (UAB) (10-10) Jeff Parris (Cal State Northridge) Paul Silas (Creighton) Jerry DuPont (Louisville) Dick Dzik (Detroit) Brad Weston (Stetson) Negele Knight (Dayton) Dan Davis (Loyola-Marymount) D SHOTS Eric Hicks (Cincinnati) Kelly Wise (Memphis) Michael Ruffin (Tulsa) Kelvin Cato (Iowa State) David Vaughn (Memphis) Benoit Benjamin (Creighton) Anthony Teachey (Wake Forest) Benoit Benjamin (Creighton)	Dec. 30, 2002 Mar.13, 2003 Dec. 2, 2000 Jan. 23, 1964 Dec. 18, 1957 Mar. 4, 1964 Feb. 29, 1990 Dec. 30, 1987 Jan. 7, 2006 Feb. 21, 1999 Dec. 3, 1997 Jan. 29, 1994 Jan. 17, 1984 Feb. 6, 1983 Jan. 2, 1983
100.0% 100.0% 100.0% REBOUI 36 29 28 ASSISTS 14 13 13 BLOCKE 10 7 7 7 7 7 7	(10-10) Morris Finley (UAB) (10-10) Jeff Parris (Cal State Northridge) Paul Silas (Creighton) Jerry DuPont (Louisville) Dick Dzik (Detroit) Brad Weston (Stetson) Negele Knight (Dayton) Dan Davis (Loyola-Marymount) D SHOTS Eric Hicks (Cincinnati) Kelly Wise (Memphis) Michael Ruffin (Tulsa) Kelvin Cato (Iowa State) David Vaughn (Memphis) Benoit Benjamin (Creighton) Anthony Teachey (Wake Forest)	Dec. 30, 2002 Mar.13, 2003 Dec. 2, 2000 Jan. 23, 1964 Dec. 18, 1957 Mar. 4, 1964 Feb. 29, 1990 Jan. 14, 1989 Dec. 30, 1987 Jan. 7, 2006 Feb. 21, 1999 Dec. 5, 1998 Jan. 7, 1997 Jan. 29, 1994 Jan. 7, 1984 Feb. 6, 1983
100.0% 100.0% 100.0% REBOUI 36 29 28 ASSISTS 14 13 13 BLOCKE 10 7 7 7 7 7 7 7 7 7	(10-10) Morris Finley (UAB) (10-10) Jeff Parris (Cal State Northridge) Paul Silas (Creighton) Jerry DuPont (Louisville) Dick Dzik (Detroit) Brad Weston (Stetson) Negele Knight (Dayton) Dan Davis (Loyola-Marymount) D SHOTS Eric Hicks (Cincinnati) Kelly Wise (Memphis) Michael Ruffin (Tulsa) Kelvin Cato (Iowa State) David Vaughn (Memphis) Benoit Benjamin (Creighton) Anthony Teachey (Wake Forest) Benoit Benjamin (Creighton)	Dec. 30, 2002 Mar.13, 2003 Dec. 2, 2000 Jan. 23, 1964 Dec. 18, 1957 Mar. 4, 1964 Feb. 29, 1990 Dec. 30, 1987 Jan. 7, 2006 Feb. 21, 1999 Dec. 3, 1997 Jan. 29, 1994 Jan. 17, 1984 Feb. 6, 1983 Jan. 2, 1983
100.0% 100.0% REBOUI 36 29 28 ASSISTS 14 13 13 BLOCKE 10 7 7 7 7 7 7 7 7 7 STEALS	 (10-10) Morris Finley (UAB) (10-10) Jeff Parris (Cal State Northridge) NDS Paul Silas (Creighton) Jerry DuPont (Louisville) Dick Dzik (Detroit) Brad Weston (Stetson) Negele Knight (Dayton) Dan Davis (Loyola-Marymount) D SHOTS Eric Hicks (Cincinnati) Kelly Wise (Memphis) Michael Ruffin (Tulsa) Kelvin Cato (Iowa State) David Yaughn (Memphis) Benoit Benjamin (Creighton) Anthony Teachey (Wake Forest) Benoit Benjamin (Creighton) Tom Burleson (North Carolina State) 	Dec. 30, 2002 Mar.13, 2003 Dec. 2, 2000 Jan. 23, 1964 Dec. 18, 1957 Mar. 4, 1964 Feb. 29, 1990 Jan. 14, 1989 Dec. 30, 1987 Jan. 7, 2006 Feb. 21, 1999 Jan. 29, 1994 Jan. 29, 1994 Jan. 17, 1984 Feb. 6, 1983 Jan. 2, 1983 Mar, 25, 1974
100.0% 100.0% 100.0% REBOUI 36 29 28 ASSISTS 14 13 13 BLOCKE 10 7 7 7 7 7 7 7 7 7	(10-10) Morris Finley (UAB) (10-10) Jeff Parris (Cal State Northridge) Paul Silas (Creighton) Jerry DuPont (Louisville) Dick Dzik (Detroit) Brad Weston (Stetson) Negele Knight (Dayton) Dan Davis (Loyola-Marymount) D SHOTS Eric Hicks (Cincinnati) Kelly Wise (Memphis) Michael Ruffin (Tulsa) Kelvin Cato (Iowa State) David Vaughn (Memphis) Benoit Benjamin (Creighton) Anthony Teachey (Wake Forest) Benoit Benjamin (Creighton)	Dec. 30, 2002 Mar.13, 2003 Dec. 2, 2000 Jan. 23, 1964 Dec. 18, 1957 Mar. 4, 1964 Feb. 29, 1990 Dec. 30, 1987 Jan. 7, 2006 Feb. 21, 1999 Dec. 3, 1997 Jan. 29, 1994 Jan. 17, 1984 Feb. 6, 1983 Jan. 2, 1983
100.0% 100.0% REBOUI 36 29 28 ASSISTS 14 13 13 BLOCKE 10 7 7 7 7 7 7 7 7 7 STEALS	 (10-10) Morris Finley (UAB) (10-10) Jeff Parris (Cal State Northridge) NDS Paul Silas (Creighton) Jerry DuPont (Louisville) Dick Dzik (Detroit) Brad Weston (Stetson) Negele Knight (Dayton) Dan Davis (Loyola-Marymount) D SHOTS Eric Hicks (Cincinnati) Kelly Wise (Memphis) Michael Ruffin (Tulsa) Kelvin Cato (Iowa State) David Yaughn (Memphis) Benoit Benjamin (Creighton) Anthony Teachey (Wake Forest) Benoit Benjamin (Creighton) Tom Burleson (North Carolina State) 	Dec. 30, 2002 Mar.13, 2003 Dec. 2, 2000 Jan. 23, 1964 Dec. 18, 1957 Mar. 4, 1964 Feb. 29, 1990 Jan. 14, 1989 Dec. 30, 1987 Jan. 7, 2006 Feb. 21, 1999 Jan. 29, 1994 Jan. 29, 1994 Jan. 17, 1984 Feb. 6, 1983 Jan. 2, 1983 Mar, 25, 1974
100.0% 100.0% REBOUI 36 29 28 ASSISTS 14 13 13 BLOCKE 10 7 7 7 7 7 7 7 7 7 STEALS	 (10-10) Morris Finley (UAB) (10-10) Jeff Parris (Cal State Northridge) NDS Paul Silas (Creighton) Jerry DuPont (Louisville) Dick Dzik (Detroit) Brad Weston (Stetson) Negele Knight (Dayton) Dan Davis (Loyola-Marymount) D SHOTS Eric Hicks (Cincinnati) Kelly Wise (Memphis) Michael Ruffin (Tulsa) Kelvin Cato (Iowa State) David Yaughn (Memphis) Benoit Benjamin (Creighton) Anthony Teachey (Wake Forest) Benoit Benjamin (Creighton) Tom Burleson (North Carolina State) 	Dec. 30, 2002 Mar.13, 2003 Dec. 2, 2000 Jan. 23, 1964 Dec. 18, 1957 Mar. 4, 1964 Feb. 29, 1990 Jan. 14, 1989 Dec. 30, 1987 Jan. 7, 2006 Feb. 21, 1999 Jan. 29, 1994 Jan. 29, 1994 Jan. 17, 1984 Feb. 6, 1983 Jan. 2, 1983 Mar, 25, 1974
100.0% 100.0% REBOUI 36 29 28 ASSISTS 14 13 13 BLOCKE 10 7 7 7 7 7 7 7 7 7 STEALS	 (10-10) Morris Finley (UAB) (10-10) Jeff Parris (Cal State Northridge) NDS Paul Silas (Creighton) Jerry DuPont (Louisville) Dick Dzik (Detroit) Brad Weston (Stetson) Negele Knight (Dayton) Dan Davis (Loyola-Marymount) D SHOTS Eric Hicks (Cincinnati) Kelly Wise (Memphis) Michael Ruffin (Tulsa) Kelvin Cato (Iowa State) David Yaughn (Memphis) Benoit Benjamin (Creighton) Anthony Teachey (Wake Forest) Benoit Benjamin (Creighton) Tom Burleson (North Carolina State) 	Dec. 30, 2002 Mar.13, 2003 Dec. 2, 2000 Jan. 23, 1964 Dec. 18, 1957 Mar. 4, 1964 Feb. 29, 1990 Jan. 14, 1989 Dec. 30, 1987 Jan. 7, 2006 Feb. 21, 1999 Jan. 29, 1994 Jan. 29, 1994 Jan. 17, 1984 Feb. 6, 1983 Jan. 2, 1983 Mar, 25, 1974
100.0% 100.0% REBOUI 36 29 28 ASSISTS 14 13 13 BLOCKE 10 7 7 7 7 7 7 7 7 7 STEALS	 (10-10) Morris Finley (UAB) (10-10) Jeff Parris (Cal State Northridge) NDS Paul Silas (Creighton) Jerry DuPont (Louisville) Dick Dzik (Detroit) Brad Weston (Stetson) Negele Knight (Dayton) Dan Davis (Loyola-Marymount) D SHOTS Eric Hicks (Cincinnati) Kelly Wise (Memphis) Michael Ruffin (Tulsa) Kelvin Cato (Iowa State) David Yaughn (Memphis) Benoit Benjamin (Creighton) Anthony Teachey (Wake Forest) Benoit Benjamin (Creighton) Tom Burleson (North Carolina State) 	Dec. 30, 2002 Mar.13, 2003 Dec. 2, 2000 Jan. 23, 1964 Dec. 18, 1957 Mar. 4, 1964 Feb. 29, 1990 Jan. 14, 1989 Dec. 30, 1987 Jan. 7, 2006 Feb. 21, 1999 Jan. 29, 1994 Jan. 29, 1994 Jan. 17, 1984 Feb. 6, 1983 Jan. 2, 1983 Mar, 25, 1974
100.0% 100.0% REBOUI 36 29 28 ASSISTS 14 13 13 BLOCKE 10 7 7 7 7 7 7 7 7 7 STEALS	 (10-10) Morris Finley (UAB) (10-10) Jeff Parris (Cal State Northridge) NDS Paul Silas (Creighton) Jerry DuPont (Louisville) Dick Dzik (Detroit) Brad Weston (Stetson) Negele Knight (Dayton) Dan Davis (Loyola-Marymount) D SHOTS Eric Hicks (Cincinnati) Kelly Wise (Memphis) Michael Ruffin (Tulsa) Kelvin Cato (Iowa State) David Yaughn (Memphis) Benoit Benjamin (Creighton) Anthony Teachey (Wake Forest) Benoit Benjamin (Creighton) Tom Burleson (North Carolina State) 	Dec. 30, 2002 Mar.13, 2003 Dec. 2, 2000 Jan. 23, 1964 Dec. 18, 1957 Mar. 4, 1964 Feb. 29, 1990 Jan. 14, 1989 Dec. 30, 1987 Jan. 7, 2006 Feb. 21, 1999 Jan. 29, 1994 Jan. 29, 1994 Jan. 17, 1984 Feb. 6, 1983 Jan. 2, 1983 Mar, 25, 1974
100.0% 100.0% REBOUI 36 29 28 ASSISTS 14 13 13 BLOCKE 10 7 7 7 7 7 7 7 7 7 STEALS	 (10-10) Morris Finley (UAB) (10-10) Jeff Parris (Cal State Northridge) NDS Paul Silas (Creighton) Jerry DuPont (Louisville) Dick Dzik (Detroit) Brad Weston (Stetson) Negele Knight (Dayton) Dan Davis (Loyola-Marymount) D SHOTS Eric Hicks (Cincinnati) Kelly Wise (Memphis) Michael Ruffin (Tulsa) Kelvin Cato (Iowa State) David Yaughn (Memphis) Benoit Benjamin (Creighton) Anthony Teachey (Wake Forest) Benoit Benjamin (Creighton) Tom Burleson (North Carolina State) 	Dec. 30, 2002 Mar.13, 2003 Dec. 2, 2000 Jan. 23, 1964 Dec. 18, 1957 Mar. 4, 1964 Feb. 29, 1990 Jan. 14, 1989 Dec. 30, 1987 Jan. 7, 2006 Feb. 21, 1999 Jan. 29, 1994 Jan. 29, 1994 Jan. 17, 1984 Feb. 6, 1983 Jan. 2, 1983 Mar, 25, 1974
100.0% 100.0% REBOUI 36 29 28 ASSISTS 14 13 13 BLOCKE 10 7 7 7 7 7 7 7 7 7 STEALS	 (10-10) Morris Finley (UAB) (10-10) Jeff Parris (Cal State Northridge) NDS Paul Silas (Creighton) Jerry DuPont (Louisville) Dick Dzik (Detroit) Brad Weston (Stetson) Negele Knight (Dayton) Dan Davis (Loyola-Marymount) D SHOTS Eric Hicks (Cincinnati) Kelly Wise (Memphis) Michael Ruffin (Tulsa) Kelvin Cato (Iowa State) David Yaughn (Memphis) Benoit Benjamin (Creighton) Anthony Teachey (Wake Forest) Benoit Benjamin (Creighton) Tom Burleson (North Carolina State) 	Dec. 30, 2002 Mar.13, 2003 Dec. 2, 2000 Jan. 23, 1964 Dec. 18, 1957 Mar. 4, 1964 Feb. 29, 1990 Jan. 14, 1989 Dec. 30, 1987 Jan. 7, 2006 Feb. 21, 1999 Jan. 29, 1994 Jan. 29, 1994 Jan. 17, 1984 Feb. 6, 1983 Jan. 2, 1983 Mar, 25, 1974
100.0% 100.0% REBOUI 36 29 28 ASSISTS 14 13 13 BLOCKE 10 7 7 7 7 7 7 7 7 7 STEALS	 (10-10) Morris Finley (UAB) (10-10) Jeff Parris (Cal State Northridge) NDS Paul Silas (Creighton) Jerry DuPont (Louisville) Dick Dzik (Detroit) Brad Weston (Stetson) Negele Knight (Dayton) Dan Davis (Loyola-Marymount) D SHOTS Eric Hicks (Cincinnati) Kelly Wise (Memphis) Michael Ruffin (Tulsa) Kelvin Cato (Iowa State) David Yaughn (Memphis) Benoit Benjamin (Creighton) Anthony Teachey (Wake Forest) Benoit Benjamin (Creighton) Tom Burleson (North Carolina State) 	Dec. 30, 2002 Mar.13, 2003 Dec. 2, 2000 Jan. 23, 1964 Dec. 18, 1957 Mar. 4, 1964 Feb. 29, 1990 Jan. 14, 1989 Dec. 30, 1987 Jan. 7, 2006 Feb. 21, 1999 Jan. 29, 1994 Jan. 29, 1994 Jan. 17, 1984 Feb. 6, 1983 Jan. 2, 1983 Mar, 25, 1974

FRESHMAN SEASON RECORDS

Points			Three-Pe	oint Field G	oals Made		Reb	ounds		
1. 473	Dominic James	2005-06	1 57		Travis Diener	2001-02	1.	264	Bo Ellis	1973-74
2. 434	Glenn Rivers	1980-81	2. 55		Steve Novak	2002-03	2.	165	Damon Key	1990-91
3. 383	Damon Key	1990-91	3. 54		Robb Logterman	1990-91	3.	161	Trevor Powell	1987-88
4. 378	Bo Ellis	1973-74	4. 48		David Cubillan	2006-07	4.	160	Odartey Blankson	2000-01
5. 343 6. 322	Jerel McNeal	2005-06 1987-88	5. 46 6. 43		Brian Wardle	1997-98 1987-88	5.	140 140	Dominic James	2005-06 2005-06
7. 319	Trevor Powell Brian Wardle	1987-88	7. 41		Mark Anglavar Dominic James	2005-06	7.	138	Jerel McNeal Dameon Mason	2003-06
8. 311	Robb Logterman	1990-91	8. 30		Anthony Pieper	1993-94	7. 8.	134	Tom Copa	1983-84
9. 307	Roney Eford	1992-93	9. 29		Roney Eford	1992-93	9.	132	Jim McIlvaine	1990-91
10. 299	Russ Wittberger	1951-52	10. 28		Tony Miller	1991-92	10.	128	Tony Miller	1991-92
Convine Augure			Thurse D	int Field C			Dah			
Scoring Average	Dominic James	2005-06	1. 157	bint Field G	Brian Wardle	1997-98	1.	ounding Averag	Bo Ellis	1973-74
2. 14.0	Glenn Rivers	1980-81	2. 148		Robb Logterman	1990-91	2.	6.0	Trevor Powell	1987-88
3. 13.2	Damon Key	1990-91	3. 136		Dominic James	2005-06	3.	5.7	Damon Key	1990-91
4. 12.2	Bo Ellis	1973-74	4. 129		Travis Diener	2001-02	4.	5.5	Odartey Blankson	2000-01
5. 12.0	Russ Wittberger	1951-52	5. 113		David Cubillan	2006-07	5.	4.9	Oluoma Nnamaka	1998-99
6. 11.9	Trevor Powell	1987-88	6. 109		Steve Novak	2002-03	6.	4.7	Jim McIlvaine	1990-91
7. 11.1	Jerel McNeal	2005-06	7. 101		Mark Anglavar	1987-88	7.	4.5	Tom Copa	1983-84
8. 11.0	Roney Eford	1992-93	8. 93		Anthony Pieper	1993-94		4.5	Dameon Mason	2003-04
9. 10.7 10. 10.3	Robb Logterman Brian Wardle	1990-91 1997-98	9. 84 10. 77		Cordell Henry Tony Miller	1998-99 1991-92		4.5 4.5	Dominic James Jerel McNeal	2005-06 2005-06
				int Field C			A			
Field Goals Made	cl p:	1000.01			pal Pct. (min. 40		Assi		T 1411	4004.02
1. 182 2. 174	Glenn Rivers Dominic James	1980-81 2005-06		% (55-109) % (57-129)	Steve Novak Travis Diener	2002-03 2001-02	1. 2	221 167	Tony Miller Dominic James	1991-92 2005-06
2. 174 3. 167	Bo Ellis	1973-74		% (37-129) % (43-101)		1987-88	2 3.	167	Glenn Rivers	2005-06 1980-81
4. 151	Damon Key	1975-74		% (43-101) % (29-68)	Mark Anglavar Roney Eford	1987-88	э. 4.	93	Cordell Henry	1980-81
5. 139	Trevor Powell	1987-88		% (48-113)	David Cubillan	2006-07	5.	89	Robb Logterman	1990-91
6. 138	Jerel McNeal	2005-06		% (22-54)	Charles Brakes	1990-91	6.	86	Travis Diener	2001-02
7. 122	Russ Wittberger	1951-52		% (54-148)	Robb Logterman	1990-91	7.	85	Jerel McNeal	2005-06
8. 115	Terrell Schlundt	1979-80		% (28-77)	Tony Miller	1991-92	8.	79	Mark Anglavar	1987-88
9. 109	Brian Wardle	1997-98	9. 36.1	% (26-72)	Aaron Hutchins	1994-95	9.	69	Michael Wilson	1978-79
10. 108	Roney Eford	1992-93	10. 35.6	% (16-45)	Odartey Blankson	2000-01	10.	64	Mandy Johnson	1981-82
Field Goals Attemp	ted		Free Thr	ows Made			Blog	cked Shots		
1. 404	Dominic James	2005-06	1. 84		Dominic James	2005-06	1.	92	Jim McIlvaine	1990-91
2. 329	Glenn Rivers	1980-81	2. 80		Damon Key	1990-91	2.	29	Trevor Powell	1987-88
3. 312	Bo Ellis	1973-74	3. 76		Dameon Mason	2003-04		29	Tom Copa	1983-84
312	Jerel McNeal	2005-06	4. 70		Glenn Rivers	1980-81	4.	25	Scott Merritt	2000-01
5. 306 6. 294	Brian Wardle	1997-98 1990-91	5. 63 6. 62		Wesley Matthews		5. 6.	19 15	Charles Luter	1987-88 1998-99
7. 268	Damon Key Terrell Schlundt	1979-80	7. 61		Roney Eford Tony Smith	1992-93 1986-87	0.	15	Oluoma Nnamaka Tony Reeder	1998-99
8. 267	Robb Logterman	1990-91	8. 56		Shannon Smith	1991-92	8.	14	Rod Grosse	1987-88
9. 264	Trevor Powell	1987-88	9. 55		Brian Wardle	1997-98	0.	14	Jerel McNeal	2005-06
10. 237	Roney Eford	1992-93	55		Jim McIlvaine	1990-91	10.	13	Brian Wardle	1997-98
			55		Russ Wittberger	1951-52	.			
Field Goal Pct. (mir 1. 55.3% (182-329)	n. 200 att.) Glenn Rivers	1980-81	Free Thr	ows Attem	oted		Stea 1.	als 64	Jerel McNeal	2005-06
2. 53.5% (167-312)	Bo Ellis	1973-74	1. 131		Dominic James	2005-06	2.	61	Glenn Rivers	1980-81
3. 52.7% (139-264)	Trevor Powell	1987-88	1. 119		Glenn Rivers	1980-81	3.	50	Dominic James	2005-06
4. 51.4% (151-294)	Damon Key	1990-91	2. 107		Dameon Mason	2003-04	4.	40	Tony Miller	1991-92
5. 50.5% (101-200)	Dwayne Johnson	1981-82	3. 98		Damon Key	1990-91		40	Tony Smith	1986-87
6. 50.2% (101-201)	Tom Copa	1983-84	4. 92		Jim McIlvaine	1990-91	6.	39	Travis Diener	2001-02
7. 45.6% (108-237)	Roney Eford	1992-93	5. 88		Russ Wittberger	1951-52	7.	37	Mark Anglavar	1987-88
8. 44.2% (138-312)	Jerel McNeal	2005-06	6. 83		Tom Copa	1983-84	8.	33	Kerry Trotter	1982-83
9. 44.0% (96-218)	Dameon Mason	2003-04	83		Grant Wittberger	1950-51	9.	32	Michael Sims	1984-85
10. 43.1 (174-404)	Dominic James	2005-06	8. 81		Tony Smith	1986-87	10.	29	Cordell Henry	1998-99
			9. 80 80		Oluoma Nnamaka Shannon Smith	1998-99 1991-92		29	Wesley Matthews	2005-06
				Det 1						
				ow Pct. (mi % (80-98)	n. 70 att.) Damon Key	1990-91				
				% (80-98) % (62-78)	Roney Eford	1990-91 1992-93				
				% (63-80)	Wesley Matthews					
				% (55-71)	Brian Wardle	1997-98				
				% (61-81)	Tony Smith	1986-87				
				%(54-72)	Jerel McNeal	2005-06				
				% (76-107)	Dameon Mason	2003-04				
			8. 70.0	% (56-80)	Shannon Smith	1991-92				
				% (54-83)	Tom Copa	1983-84				
			10. 64.19	% (84-13)	Dominic James	2005-06				

LL FOR ONE.



SOPHOMORE SEASON RECORDS

Poir			
1.	571	Dwyane Wade	2001-02
2.	523	George Thompson	1966-67
3.	520	Jim Chones	1970-71
4.	506	Dominic James	2006-07
5.	475	Dean Meminger	1968-69
6.	470	Mike Moran	1956-57
7.	465	Russ Wittberger	1952-53
8.	450	Tom Flynn	1963-64
9.	448	Maurice Lucas	1972-73
10.	441	Bo Ellis	1974-75
Sco	ring Average		
1.	20.4	Mike Moran	1956-57
2.	19.4	Russ Wittberger	1952-53
3.	18.0	George Thompson	1966-67
4.	17.9	Jim Chones	1970-71
5.	17.8	Dwyane Wade	2001-02
6.	17.3	Tom Flynn	1963-64
7.	16.4	Dean Meminger	1968-69
8.	16.3	Bo Ellis	1974-75
9.	15.4	Maurice Lucas	1972-73
10.	15.2	Terry Rand	1953-54
	d Goals Made		
1.	230	Jim Chones	1970-71
2.	223	Dwyane Wade	2001-02
3.	200	George Thompson	1966-67
4.	189	Tom Flynn	1963-64
5.	186	Maurice Lucas	1972-73
6.	184	Trevor Powell	1988-89
7.	174	Bo Ellis	1974-75
8.	173	Glenn Rivers	1981-82
9.	172	Dean Meminger	1968-69
10.	171	Dominic James	2006-07
Fiel	d Goals Attempt	ed	
1.	458	Dwyane Wade	2001-02
2.	457	Tom Flynn	1963-64
3.	445	Dominic James	2006-07
4.	409	Dean Meminger	1968-69
5.	401	Jim Chones	1970-71
6.	400	George Thompson	1966-67
	400	Mike Moran	1956-57
8.	383	Don Kojis	1958-59
9.	382	Glenn Rivers	1981-82
10.	374	Maurice Lucas	1972-73
	d Goal Pct. (min. 2	200 att.)	
1.	57.7% (146-253)	Damon Key	1991-92
2.	57.4% (230-401)	Jim Chones	1970-71
3.	52.7% (184-349)	Trevor Powell	1988-89
4.	52.3% (136-260)	Tony Smith	1987-88
5.	50.0% (200-400)	George Thompson	1966-67
6.	49.8% (186-374)	Maurice Lucas	1972-73
7.	49.7% (146-294)	Dwayne Johnson	1982-83
8.	48.7% (223-458)	Dwyane Wade	2001-02
9.	48.5% (174-359)	Bo Ellis	1974-75
10.	48.2% (124-257)	Robb Logterman	1991-92

	ee-Point Field Go		
1.	89	Steve Novak	2003-04
2.	73	Anthony Pieper	1994-95
3.	71	Aaron Hutchins	1995-96
4.	69	Travis Diener	2002-03
	69	Robb Logterman	1991-92
6.	53	Mark Anglavar	1988-89
7.	50	Dominic James	2006-07
8.	46	Tony Miller	1992-93
9.	39	Roney Eford	1993-94
10.	37	Todd Townsend	2002-03
Thr	ee Point Field Go	als Attempted	
1.	207	Steve Novak	2003-04
2.	195	Anthony Pieper	1994-95
3.	192	Aaron Hutchins	1995-96
4.	190	Travis Diener	2002-03
5.	184	Dominic James	2006-07
6.	155	Robb Logterman	1991-92
7.	110	John Cliff	1997-98
8.	109	Cordell Henry	1999-00
9.	101	Brian Wardle	1998-99
10.	99	Mark Anglavar	1988-89
10.	55	indik, inglatar	1500 05
Thr	ee Point Field Go	al Pct. (min. 40 at	t.)
1.	53.5% (53-99)	Mark Anglavar	1988-89
2.	46.9% (46-98)	Tony Miller	1992-93
3.	44.5% (69-155)	Robb Logterman	1991-92
4.	43.0% (89-207)	Steve Novak	2003-04
5.	40.6% (39-96)	Roney Eford	1993-94
6.	40.5% (30-74)	Dan Fitzgerald	2005-06
7.	38.1% (37-97)	Todd Townsend	2002-03
8.	37.8% (17-45)	Chris Crawford	1994-95
9.	37.4% (73-195)	Anthony Pieper	1994-95
10.	37.0% (71-192)	Aaron Hutchins	1995-96
Ero	e Throws Made		
FIE			
1.	143	Russ Wittberger	1952-53
1.	143	Russ Wittberger Wesley Matthews	1952-53 2006-07
	143 141	Wesley Matthews	2006-07
1. 2.	143	-	
1. 2. 3.	143 141 131	Wesley Matthews Dean Meminger	2006-07 1968-69
1. 2. 3. 4.	143 141 131 130	Wesley Matthews Dean Meminger Mike Moran Bob Wolf	2006-07 1968-69 1956-57 1964-65
1. 2. 3. 4. 5.	143 141 131 130 126	Wesley Matthews Dean Meminger Mike Moran	2006-07 1968-69 1956-57
1. 2. 3. 4. 5. 6.	143 141 131 130 126 123	Wesley Matthews Dean Meminger Mike Moran Bob Wolf George Thompson Dominic James	2006-07 1968-69 1956-57 1964-65 1966-67 2006-07
1. 2. 3. 4. 5. 6. 7.	143 141 131 130 126 123 114	Wesley Matthews Dean Meminger Mike Moran Bob Wolf George Thompson	2006-07 1968-69 1956-57 1964-65 1966-67
1. 2. 3. 4. 5. 6. 7. 8.	143 141 131 130 126 123 114 107	Wesley Matthews Dean Meminger Mike Moran Bob Wolf George Thompson Dominic James Dwyane Wade	2006-07 1968-69 1956-57 1964-65 1966-67 2006-07 2001-02
1. 2. 3. 4. 5. 6. 7. 8. 9. 10.	143 141 131 130 126 123 114 107 104 103	Wesley Matthews Dean Meminger Mike Moran Bob Wolf George Thompson Dominic James Dwyane Wade Bob Walczak Rube Schulz	2006-07 1968-69 1956-57 1964-65 1966-67 2006-07 2001-02 1954-55
1. 2. 3. 4. 5. 6. 7. 8. 9. 10. Fre	143 141 131 130 126 123 114 107 104 103 e Throws Attemp	Wesley Matthews Dean Meminger Mike Moran Bob Wolf George Thompson Dominic James Dwyane Wade Bob Walczak Rube Schulz	2006-07 1968-69 1956-57 1964-65 1966-67 2006-07 2001-02 1954-55 1952-53
1. 2. 3. 4. 5. 6. 7. 8. 9. 10. Fre (1.	143 141 131 130 126 123 114 107 104 103 e Throws Attemp 233	Wesley Matthews Dean Meminger Mike Moran Bob Wolf George Thompson Dominic James Dwyane Wade Bob Walczak Rube Schulz Dean Meminger	2006-07 1968-69 1956-57 1964-65 1966-67 2006-07 2001-02 1954-55 1952-53
1. 2. 3. 4. 5. 6. 7. 8. 9. 10. Fre 1. 2.	143 141 131 130 126 123 114 107 104 103 e Throws Attemp 233 199	Wesley Matthews Dean Meminger Mike Moran Bob Wolf George Thompson Dominic James Dwyane Wade Bob Walczak Rube Schulz hted Dean Meminger Russ Wittberger	2006-07 1968-69 1956-57 1964-65 1966-67 2006-07 2001-02 1954-55 1952-53
1. 2. 3. 4. 5. 6. 7. 8. 9. 10. Fre 1. 2. 3.	143 141 131 126 123 114 107 104 103 e Throws Attemp 233 199 192	Wesley Matthews Dean Meminger Mike Moran Bob Wolf George Thompson Dominic James Dwyane Wade Bob Walczak Rube Schulz Dean Meminger Russ Wittberger Mike Moran	2006-07 1968-69 1956-57 1964-65 1966-67 2006-07 2001-02 1954-55 1952-53 1952-53 1956-57
1. 2. 3. 4. 5. 6. 7. 8. 9. 10. Fre (1. 2. 3. 4.	143 141 131 130 126 123 114 107 104 103 e Throws Attemp 233 199 192 187	Wesley Matthews Dean Meminger Mike Moran Bob Wolf George Thompson Dominic James Dwyane Wade Bob Walczak Rube Schulz Pted Dean Meminger Russ Wittberger Mike Moran George Thompson	2006-07 1968-69 1956-57 1964-65 1966-67 2006-07 2001-02 1954-55 1952-53 1952-53 1956-57 1966-67
1. 2. 3. 4. 5. 6. 7. 8. 9. 10. Fre 1. 2. 3. 4. 5.	143 141 131 130 126 123 114 107 104 103 e Throws Attemp 233 199 192 187 184	Wesley Matthews Dean Meminger Mike Moran Bob Wolf George Thompson Dominic James Dwyane Wade Bob Walczak Rube Schulz Dean Meminger Russ Wittberger Mike Moran George Thompson Dominic James	2006-07 1968-69 1956-57 1964-65 1966-67 2006-07 2001-02 1954-55 1952-53 1956-57 1966-67 2006-07
1. 2. 3. 4. 5. 6. 7. 8. 9. 10. Fre 1. 2. 3. 4. 5. 6.	143 141 131 130 126 123 114 107 104 103 e Throws Attemp 233 199 192 187 184 179	Wesley Matthews Dean Meminger Mike Moran Bob Wolf George Thompson Dominic James Dwyane Wade Bob Walczak Rube Schulz Dean Meminger Russ Wittberger Mike Moran George Thompson Dominic James Bob Wolf	2006-07 1968-69 1956-57 1964-65 1966-67 2001-02 1954-55 1952-53 1956-57 1966-67 2006-07 1964-65
1. 2. 3. 4. 5. 6. 7. 8. 9. 10. Fre 1. 2. 3. 4. 5. 6. 7.	143 141 131 130 126 123 114 107 104 103 e Throws Attemp 233 199 192 187 184 179 171	Wesley Matthews Dean Meminger Mike Moran Bob Wolf George Thompson Dominic James Dwyane Wade Bob Walczak Rube Schulz Dean Meminger Russ Wittberger Mike Moran George Thompson Dominic James Bob Wolf Don Kojis	2006-07 1968-69 1956-57 1964-65 1966-67 2001-02 1954-55 1952-53 1956-57 1956-67 2006-07 1964-65 1958-59
1. 2. 3. 4. 5. 6. 7. 8. 9. 10. Fre 1. 2. 3. 4. 5. 6.	143 141 131 130 126 123 114 107 104 103 e Throws Attemp 233 199 192 187 184 179	Wesley Matthews Dean Meminger Mike Moran Bob Wolf George Thompson Dominic James Dwyane Wade Bob Walczak Rube Schulz Nted Dean Meminger Russ Wittberger Mike Moran George Thompson Dominic James Bob Wolf Don Kojis Dwyane Wade	2006-07 1968-69 1956-57 1964-65 1966-67 2006-07 2001-02 1954-55 1952-53 1952-53 1956-57 1966-67 2006-07 1964-65 1958-59 2001-02
1. 2. 3. 4. 5. 6. 7. 8. 9. 10. Free 7. 3. 4. 5. 6. 7. 8.	143 141 131 130 126 123 114 107 104 103 e Throws Attemp 233 199 192 187 184 179 171 155	Wesley Matthews Dean Meminger Mike Moran Bob Wolf George Thompson Dominic James Dwyane Wade Bob Walczak Rube Schulz Dean Meminger Russ Wittberger Mike Moran George Thompson Dominic James Bob Wolf Don Kojis	2006-07 1968-69 1956-57 1964-65 1966-67 2001-02 1954-55 1952-53 1956-57 1956-67 2006-07 1964-65 1958-59
1. 2. 3. 4. 5. 6. 7. 8. 9. 10. Fre 3. 4. 5. 6. 7. 8. 9. 10. 10.	143 141 131 130 126 123 114 107 104 103 e Throws Attemp 233 199 192 187 184 179 171 155 146 140	Wesley Matthews Dean Meminger Mike Moran Bob Wolf George Thompson Dominic James Dwyane Wade Bob Walczak Rube Schulz Dean Meminger Russ Wittberger Mike Moran George Thompson Dominic James Bob Wolf Don Kojis Dwyane Wade Terry Rand Rube Schulz	2006-07 1968-69 1956-57 1964-65 1966-67 2006-07 2001-02 1954-55 1952-53 1952-53 1956-57 1966-67 2006-07 1964-65 1958-59 2001-02 1953-54
1. 2. 3. 4. 5. 6. 7. 8. 9. 10. Fre 3. 4. 5. 6. 7. 8. 9. 10. Fre 10. Fre	143 141 131 130 126 123 114 107 104 103 e Throws Attemp 233 199 192 187 184 179 171 155 146 140 e Throw Pct. (min	Wesley Matthews Dean Meminger Mike Moran Bob Wolf George Thompson Dominic James Dwyane Wade Bob Walczak Rube Schulz Dean Meminger Russ Wittberger Mike Moran George Thompson Dominic James Bob Wolf Don Kojis Dwyane Wade Terry Rand Rube Schulz . 70 att.)	2006-07 1968-69 1956-57 1964-65 1966-67 2006-07 2001-02 1954-55 1952-53 1952-53 1956-57 1966-67 2006-07 1964-65 1958-59 2001-02 1953-54 1952-53
1. 2. 3. 4. 5. 6. 7. 8. 9. 10. Free 1. 2. 3. 4. 5. 6. 7. 8. 9. 10. Free 1. Ere	143 141 131 130 126 123 114 107 104 103 e Throws Attemp 233 199 192 187 184 179 171 155 146 140 e Throw Pct. (min 88.1% (104-118)	Wesley Matthews Dean Meminger Mike Moran Bob Wolf George Thompson Dominic James Dwyane Wade Bob Walczak Rube Schulz bted Dean Meminger Russ Wittberger Mike Moran George Thompson Dominic James Bob Wolf Don Kojis Dwyane Wade Terry Rand Rube Schulz .70 att.) Bob Walczak	2006-07 1968-69 1956-57 1964-65 1966-67 2006-07 2001-02 1954-55 1952-53 1952-53 1956-57 1966-67 2006-07 1964-65 1958-59 2001-02 1953-54 1952-53
1. 2. 3. 4. 5. 6. 7. 8. 9. 10. Fre 1. 2. 3. 4. 5. 6. 7. 8. 9. 10. Fre 1. 2. 3. 4. 5. 6. 7. 8. 9. 10. Fre 10. 7. 8. 9. 10. 7. 10. 7. 8. 9. 10. 7. 8. 9. 10. 7. 8. 9. 10. 7. 8. 9. 10. 7. 8. 9. 10. 7. 8. 9. 10. 7. 8. 9. 10. 7. 8. 9. 10. 8. 9. 10. 7. 8. 9. 10. 7. 8. 8. 9. 10. 10. 10. 10. 10. 10. 10. 10. 10. 10	143 141 131 130 126 123 114 107 104 103 e Throws Attemp 233 199 192 187 184 179 171 155 146 140 e Throw Pct. (min 88.1% (104-118) 86.0% (86-100)	Wesley Matthews Dean Meminger Mike Moran Bob Wolf George Thompson Dominic James Dwyane Wade Bob Walczak Rube Schulz bted Dean Meminger Russ Wittberger Mike Moran George Thompson Dominic James Bob Wolf Don Kojis Dwyane Wade Terry Rand Rube Schulz . 70 att.) Bob Walczak Brian Brunkhorst	2006-07 1968-69 1956-57 1964-65 1966-67 2006-07 2001-02 1952-53 1952-53 1952-53 1956-57 1966-67 2006-07 1964-65 1958-59 2001-02 1953-54 1952-53
1. 2. 3. 4. 5. 6. 7. 8. 9. 10. Free 1. 2. 3. 4. 5. 6. 7. 8. 9. 10. Free 1. 2. 3.	143 141 131 130 126 123 114 107 104 103 e Throws Attemp 233 199 192 187 184 179 171 155 146 140 e Throw Pct. (min 88.1% (104-118) 86.0% (86-100) 84.9% (90-106)	Wesley Matthews Dean Meminger Mike Moran Bob Wolf George Thompson Dominic James Dwyane Wade Bob Walczak Rube Schulz bted Dean Meminger Russ Wittberger Mike Moran George Thompson Dominic James Bob Wolf Don Kojis Dwyane Wade Terry Rand Rube Schulz .70 att.) Bob Walczak Brian Brunkhorst Aaron Hutchins	2006-07 1968-69 1956-57 1964-65 1966-67 2001-02 1954-55 1952-53 1956-57 1968-69 1952-53 1956-57 1964-65 1958-59 2001-02 1953-54 1952-53
I. 2. 3. 4. 5. 6. 7. 8. 9. 10. Free 1. 2. 3. 4. 5. 6. 7. 8. 9. 10. Free 1. 2. 3. 4.	143 141 131 130 126 123 114 107 104 103 e Throws Attemp 233 199 192 187 184 179 171 155 146 140 e Throw Pct. (min 88.1% (104-118) 86.0% (86-100) 84.9% (90-106) 81.3% (74-91)	Wesley Matthews Dean Meminger Mike Moran Bob Wolf George Thompson Dominic James Dwyane Wade Bob Walczak Rube Schulz Dean Meminger Russ Wittberger Mike Moran George Thompson Dominic James Bob Wolf Don Kojis Dwyane Wade Terry Rand Rube Schulz .70 att.) Bob Walczak Brian Brunkhorst Aaron Hutchins Travis Diener	2006-07 1968-69 1956-57 1964-65 1966-67 2001-02 1954-55 1952-53 1952-53 1956-57 1966-67 2006-07 1964-65 1958-59 2001-02 1953-54 1952-53 1952-53
1. 2. 3. 4. 5. 6. 7. 8. 9. 10. Free 1. 2. 3. 4. 5. 6. 7. 8. 9. 10. Free 1. 2. 3. 4. 5.	143 141 131 130 126 123 114 107 104 103 e Throws Attemp 233 199 192 187 184 179 171 155 146 140 e Throw Pct. (min 88.1% (104-118) 86.0% (86-100) 84.9% (90-106) 81.3% (74-91) 77.0% (141-183)	Wesley Matthews Dean Meminger Mike Moran Bob Wolf George Thompson Dominic James Dwyane Wade Bob Walczak Rube Schulz Nted Dean Meminger Russ Wittberger Mike Moran George Thompson Dominic James Bob Wolf Don Kojis Dwyane Wade Terry Rand Rube Schulz .70 att.) Bob Walczak Brian Brunkhorst Aaron Hutchins Travis Diener Wesley Matthews	2006-07 1968-69 1956-57 1964-65 1966-67 2006-07 2001-02 1954-55 1952-53 1952-53 1956-57 1966-67 2006-07 1964-65 1958-59 2001-02 1953-54 1952-53 1955-65 1965-66 1995-96 2002-03 2006-07
1. 2. 3. 4. 5. 6. 7. 8. 9. 10. Free 1. 2. 3. 4. 5. 6. 7. 8. 9. 10. Free 1. 2. 3. 4. 5. 6.	143 141 131 130 126 123 114 107 104 103 e Throws Attemp 233 199 192 187 184 179 171 155 146 140 e Throw Pct. (min 88.1% (104-118) 86.0% (86-100) 84.9% (90-106) 81.3% (74-91) 77.0% (141-183) 75.8% (94-124)	Wesley Matthews Dean Meminger Mike Moran Bob Wolf George Thompson Dominic James Dwyane Wade Bob Walczak Rube Schulz bted Dean Meminger Russ Wittberger Mike Moran George Thompson Dominic James Bob Wolf Don Kojis Dwyane Wade Terry Rand Rube Schulz . 70 att.) Bob Walczak Brian Brunkhorst Aaron Hutchins Travis Diener Wesley Matthews Ron Glaser	2006-07 1968-69 1956-57 1964-65 1966-67 2006-07 2001-02 1954-55 1952-53 1952-53 1956-57 1966-67 2006-07 1964-65 1958-59 2001-02 1953-54 1952-53 1955-66 1995-96 2002-03 2006-07 1960-61
1. 2. 3. 4. 5. 6. 7. 8. 9. 10. Free 1. 2. 3. 4. 5. 6. 7. 8. 9. 10. Free 1. 2. 3. 4. 5. 6. 7.	143 141 131 130 126 123 114 107 104 103 e Throws Attemp 233 199 192 187 184 179 171 155 146 140 e Throw Pct. (min 88.1% (104-118) 86.0% (86-100) 84.9% (90-106) 81.3% (74-91) 77.0% (141-183) 77.5% (94-124) 75.6% (90-119)	Wesley Matthews Dean Meminger Mike Moran Bob Wolf George Thompson Dominic James Dwyane Wade Bob Walczak Rube Schulz bted Dean Meminger Russ Wittberger Mike Moran George Thompson Dominic James Bob Wolf Don Kojis Dwyane Wade Terry Rand Rube Schulz . 70 att.) Bob Walczak Brian Brunkhorst Aaron Hutchins Travis Diener Wesley Matthews Ron Glaser Damon Key	2006-07 1968-69 1956-57 1964-65 1966-67 2001-02 1954-55 1952-53 1952-53 1952-53 1956-67 2006-07 1964-65 1958-59 2001-02 1953-54 1952-53 1955-56 1955-66 1995-96 2002-03 2006-07 1960-61 1991-92
1. 2. 3. 4. 5. 6. 7. 8. 9. 10. Free 1. 2. 3. 5. 6. 7. 8. 9. 10. Free 1. 2. 3. 4. 5. 6. 7. 8.	143 141 131 130 126 123 114 107 104 103 e Throws Attemp 233 199 192 187 184 179 171 155 146 140 e Throw Pct. (min 88.1% (104-118) 86.0% (86-100) 84.9% (90-106) 81.3% (74-91) 77.6% (90-119) 75.6% (90-119) 75.4% (95-126)	Wesley Matthews Dean Meminger Mike Moran Bob Wolf George Thompson Dominic James Dwyane Wade Bob Walczak Rube Schulz Nted Dean Meminger Russ Wittberger Mike Moran George Thompson Dominic James Bob Wolf Don Kojis Dwyane Wade Terry Rand Rube Schulz .70 att.) Bob Walczak Brian Brunkhorst Aaron Hutchins Travis Diener Wesley Matthews Ron Glaser Damon Key Jim McIlvaine	2006-07 1968-69 1956-57 1964-65 1966-67 2001-02 1954-55 1952-53 1952-53 1956-57 1966-67 2006-07 1964-65 1958-59 2001-02 1953-54 1952-53 1955-56 1995-96 2002-03 2006-07 1960-61 1991-92 1991-92
1. 2. 3. 4. 5. 6. 7. 8. 9. 10. Free 1. 2. 3. 4. 5. 6. 7. 8. 9. 10. Free 1. 2. 3. 4. 5. 6. 7. 8. 9. 10. Free 1. 3. 4. 5. 6. 7. 8. 9.	143 141 131 130 126 123 114 107 104 103 e Throws Attemp 233 199 192 187 184 179 171 155 146 140 e Throw Pct. (min 88.1% (104-118) 86.0% (86-100) 84.9% (90-106) 81.3% (74-91) 77.0% (141-183) 75.6% (90-119) 75.4% (95-126) 74.4% (96-129)	Wesley Matthews Dean Meminger Mike Moran Bob Wolf George Thompson Dominic James Dwyane Wade Bob Walczak Rube Schulz Nted Dean Meminger Russ Wittberger Mike Moran George Thompson Dominic James Bob Wolf Don Kojis Dwyane Wade Terry Rand Rube Schulz . 70 att.) Bob Walczak Brian Brunkhorst Aaron Hutchins Travis Diener Wesley Matthews Ron Glaser Damon Key Jim McIlvaine Larry McNeill	2006-07 1968-69 1956-57 1964-65 1966-67 2006-07 2001-02 1954-55 1952-53 1952-53 1956-57 1966-67 2006-07 1964-65 1958-59 2001-02 1953-54 1952-53 1955-65 1965-66 1995-96 2002-03 2006-07 1960-61 1991-92 1991-92 1991-72
1. 2. 3. 4. 5. 6. 7. 8. 9. 10. Free 1. 2. 3. 5. 6. 7. 8. 9. 10. Free 1. 2. 3. 4. 5. 6. 7. 8.	143 141 131 130 126 123 114 107 104 103 e Throws Attemp 233 199 192 187 184 179 171 155 146 140 e Throw Pct. (min 88.1% (104-118) 86.0% (86-100) 84.9% (90-106) 81.3% (74-91) 77.6% (90-119) 75.6% (90-119) 75.4% (95-126)	Wesley Matthews Dean Meminger Mike Moran Bob Wolf George Thompson Dominic James Dwyane Wade Bob Walczak Rube Schulz Nted Dean Meminger Russ Wittberger Mike Moran George Thompson Dominic James Bob Wolf Don Kojis Dwyane Wade Terry Rand Rube Schulz .70 att.) Bob Walczak Brian Brunkhorst Aaron Hutchins Travis Diener Wesley Matthews Ron Glaser Damon Key Jim McIlvaine	2006-07 1968-69 1956-57 1964-65 1966-67 2001-02 1954-55 1952-53 1952-53 1956-57 1966-67 2006-07 1964-65 1958-59 2001-02 1953-54 1952-53 1955-56 1995-96 2002-03 2006-07 1960-61 1991-92 1991-92

Reb	ounds		
1.	376	Don Kojis	1958-59
2.	333	Jim Chones	1970-71
3.	315	Maurice Lucas	1972-73
4.	305	Paul Carbins	1964-65
5.	284	Bo Ellis	1974-75
6.	268	Terry Rand	1953-54
7.	266	Larry McNeill	1971-72
8.	264	Tom Flynn	1963-64
9.	256	Mike Moran	1956-57
10.	230	Grant Wittberger	1950-51

Rebounding Average

Reb	ounding Average		
1.	13.0	Don Kojis	1958-59
2.	11.7	Paul Carbins	1964-65
3.	11.4	Jim Chones	1970-71
4.	11.1	Mike Moran	1956-57
5.	10.8	Maurice Lucas	1972-73
6.	10.51	Bo Ellis	1974-75
7.	10.45	Grant Wittberger	1950-51
8.	10.3	Terry Rand	1953-54
9.	10.1	Tom Flynn	1963-64
10.	10.0	Jay Schauer	1955-56
Assi	ctc		
1.	215	Aaron Hutchins	1995-96
2.	213	Tony Miller	1992-93
2. 3.	184	Travis Diener	2002-03
4.	170	Glenn Rivers	1981-82
4. 5.	167	Dominic James	2006-07
5. 6.	138	Lloyd Walton	1973-74
0. 7.	133	Kerry Trotter	1973-74
7. 8.		Allie McGuire	
	112		1970-71
9.	110	Dwyane Wade	2001-02
10.	109	Marcus Washington Jerel McNeal	2006-07
	109	Jerei Iviciveai	2006-07
	ked Shots		
1.	86	Jim McIlvaine	1991-92
2.	36	Dwyane Wade	2001-02
3.	32	Amal McCaskill	1993-94
	32	Trevor Powell	1988-89
5.	30	Faisal Abraham	1994-95
6.	27	Scott Merritt	2001-02
7.	22	Ron Curry	1990-91
	22	Dwayne Johnson	1982-83
9.	21	Tom Copa	1984-85
10.	18	John Mueller	1998-99
Stea	ls		
1.	79	Dwyane Wade	2001-02
2.	76	Jerel McNeal	2006-07
3.	71	Michael Wilson	1979-80
4.	65	Glenn Rivers	1981-82
5.	52	Tony Smith	1987-88
	52	Mandy Johnson	1982-83
7.	47	Travis Diener	2002-03
8.	46	Kerry Trotter	1983-84
9.	45	Michael Sims	1985-86
10.	43	Aaron Hutchins	1995-96

JUNIOR SEASON RECORDS

Poir	nts		
L.	710	Dwyane Wade	2002-03
2.	664	George Thompson	1967-68
3.	628	Butch Lee	1976-77
1.	584	Travis Diener	2003-04
5.	573	Bob Wolf	1965-66
5.	546	Dean Meminger	1969-70
	523	-	1959-60
7.		Don Kojis	
3.	511	Larry McNeill	1972-73
Э.	491	Maurice Lucas	1973-74
LO.	483	Trevor Powell	1989-90
Sco	ring Average		
ι.	22.8	George Thompson	1967-68
2.	22.0	Bob Wolf	1965-66
2. 3.	21.5	Dwyane Wade	2002-03
1 .	20.9	Don Kojis	1959-60
5.	20.5	Jim Chones	1971-72
5.	19.6	Butch Lee	1976-77
7.	18.8	Dean Meminger	1969-70
	18.8	Travis Diener	2003-04
Э.	17.7	Gene Berce	1947-48
LO.	17.6	Larry McNeill	1972-73
			10.2.75
	d Goals Made	Coorgo Themes	1067.00
L.	252	George Thompson	1967-68
2.	251	Dwyane Wade	2002-03
3.	239	Butch Lee	1976-77
1.	219	Don Kojis	1959-60
5.	215	Bob Wolf	1965-66
5.	211	Maurice Lucas	1973-74
7.	209	Larry McNeill	1972-73
3.	192	Trevor Powell	1989-90
).	191	David Boone	1985-86
LO.	184	Dean Meminger	1969-70
Fiel	d Goals Attemp	ted George Thompson	1967-68
	501		
2.		Dwyane Wade	2002-03
	501	Butch Lee	1976-77
1.	481	Don Kojis	1959-60
5.	457	Bob Wolf	1965-66
5.	441	Larry McNeill	1972-73
7.	430	Tom Flynn	1964-65
3.	429	Maurice Lucas	1973-74
).).	424	Walt Mangham	1958-59
	424	Travis Diener	2003-04
	424	ITAVIS DIETIET	2003-04
	d Goal Pct. (min.		1004 55
L.	59.2% (138-233)	Ron Curry	1991-92
2.	56.2% (141-251)	Tyrone Baldwin	1988-89
3.	55.6% (153-275)	Tony Smith	1988-89
1.	55.4% (158-289)	Michael Wilson	1980-81
5.	53.5% (139-260)	Gary Brell	1969-70
5.	51.7% (150-290)	Jerome Whitehead	1976-77
	51.6% (180-349)	Jim Chones	
7.			1971-72
3.	51.5% (136-264)	Damon Key	1992-93
Э.	51.3% (177-345)	Dwayne Johnson	1983-84
LO.	51.1% (134-262)	Amal McCaskill	1994-95

	ee-Point Field G		
1.	90	Travis Diener	2003-04
2. 3.	89 65	Steve Novak Aaron Hutchins	2004-05 1996-97
э.	65	Mark Anglavar	1990-97
5.	62	Anthony Pieper	1995-96
6.	55	John Cliff	1998-99
7.	52	Dan Fitzgerald	2006-07
8.	50	Brian Wardle	1999-00
9.	49	Roney Eford	1994-95
10.	48	Mike Flory	1986-87
Thr	ee Point Field G	oals Attempted	
1.	200	Travis Diener	2003-04
2.	193	Steve Novak	2004-05
3.	185	Mark Anglavar	1989-90
4.	184	Aaron Hutchins	1996-97
5.	162	Anthony Pieper	1995-96
6. 7.	143 132	John Cliff Roney Eford	1998-99 1994-95
8.	125	Brian Wardle	1999-00
9.	124	Robb Logterman	1992-93
10.	123	Joe Chapman	2004-05
	123	Dan Fitzgerald	2006-07
The	an Daint Field C	a al Data () an u	
$\frac{1}{1}$	46.1% (89-193)	oal Pct. (min. 40 att Steve Novak	2004-05
2.	45.0% (90-200)	Travis Diener	2004-05
3.	43.6% (48-110)	Mike Flory	1956-87
4.	42.3% (52-123)	Dan Fitzgerald	2006-07
5.	40.0% (50-125)	Bran Wardle	1999-00
6.	38.5% (55-143)	John Cliff	1998-99
7.	38.3% (62-162)	Anthony Pieper	1995-96
8. 9.	37.1% (49-124) 37.1% (46-124)	Roney Eford Robb Logterman	1994-95 1992-93
9. 10.	35.3% (65-184)	Aaron Hutchins	1992-93
10.	001070 (00 10 1)		1000 07
Fre	e Throws Made		
-			
1.	194	Dwyane Wade	2002-03
2.	194 178	Dean Meminger	1969-70
2. 3.	194 178 160	Dean Meminger George Thompson	1969-70 1967-68
2. 3. 4.	194 178 160 150	Dean Meminger George Thompson Butch Lee	1969-70 1967-68 1976-77
2. 3.	194 178 160	Dean Meminger George Thompson	1969-70 1967-68
2. 3. 4. 5.	194 178 160 150 143	Dean Meminger George Thompson Butch Lee Bob Wolf	1969-70 1967-68 1976-77 1965-66
2. 3. 4. 5. 6.	194 178 160 150 143 136 112 110	Dean Meminger George Thompson Butch Lee Bob Wolf Travis Diener Terry Rand Brian Brunkhorst	1969-70 1967-68 1976-77 1965-66 2003-04 1954-55 1966-67
2. 3. 4. 5. 6. 7. 8.	194 178 160 150 143 136 112 110 110	Dean Meminger George Thompson Butch Lee Bob Wolf Travis Diener Terry Rand Brian Brunkhorst Rube Schulz	1969-70 1967-68 1976-77 1965-66 2003-04 1954-55 1966-67 1953-54
2. 3. 4. 5. 6. 7.	194 178 160 150 143 136 112 110	Dean Meminger George Thompson Butch Lee Bob Wolf Travis Diener Terry Rand Brian Brunkhorst	1969-70 1967-68 1976-77 1965-66 2003-04 1954-55 1966-67
2. 3. 4. 5. 6. 7. 8. 10.	194 178 160 150 143 136 112 110 106	Dean Meminger George Thompson Butch Lee Bob Wolf Travis Diener Terry Rand Brian Brunkhorst Rube Schulz Tom Flynn	1969-70 1967-68 1976-77 1965-66 2003-04 1954-55 1966-67 1953-54
2. 3. 4. 5. 6. 7. 8. 10.	194 178 160 150 143 136 112 110 110	Dean Meminger George Thompson Butch Lee Bob Wolf Travis Diener Terry Rand Brian Brunkhorst Rube Schulz Tom Flynn	1969-70 1967-68 1976-77 1965-66 2003-04 1954-55 1966-67 1953-54
2. 3. 4. 5. 6. 7. 8. 10. Fre (1. 2.	194 178 160 150 143 136 112 110 110 106 e Throws Attem 279 249	Dean Meminger George Thompson Butch Lee Bob Wolf Travis Diener Terry Rand Brian Brunkhorst Rube Schulz Tom Flynn pted Dean Meminger Dwyane Wade	1969-70 1967-68 1976-77 1965-66 2003-04 1954-55 1966-67 1953-54 1964-65 1964-65
2. 3. 4. 5. 6. 7. 8. 10. Fre (1. 2. 3.	194 178 160 150 143 136 112 110 110 106 e Throws Attem 279 249 247	Dean Meminger George Thompson Butch Lee Bob Wolf Travis Diener Terry Rand Brian Brunkhorst Rube Schulz Tom Flynn pted Dean Meminger Dwyane Wade George Thompson	1969-70 1967-68 1976-77 1965-66 2003-04 1954-55 1966-67 1953-54 1964-65 1969-70 2002-03 1967-68
2. 3. 4. 5. 6. 7. 8. 10. Fre (1. 2. 3. 4.	194 178 160 150 143 136 112 110 110 106 e Throws Attem 279 249 247 198	Dean Meminger George Thompson Butch Lee Bob Wolf Travis Diener Terry Rand Brian Brunkhorst Rube Schulz Tom Flynn pted Dean Meminger Dwyane Wade George Thompson Bob Wolf	1969-70 1967-68 1976-77 1965-66 2003-04 1954-55 1966-67 1953-54 1964-65 1969-70 2002-03 1967-68 1965-66
2. 3. 4. 5. 6. 7. 8. 10. Fre (1. 2. 3. 4. 5.	194 178 160 150 143 136 112 110 110 106 e Throws Attem 279 249 247 198 180	Dean Meminger George Thompson Butch Lee Bob Wolf Travis Diener Terry Rand Brian Brunkhorst Rube Schulz Tom Flynn pted Dean Meminger Dwyane Wade George Thompson Bob Wolf Terry Rand	1969-70 1967-68 1976-77 1965-66 2003-04 1954-55 1966-67 1953-54 1964-65 1969-70 2002-03 1967-68 1965-66 1954-55
2. 3. 4. 5. 6. 7. 8. 10. Fre (1. 2. 3. 4. 5. 6.	194 178 160 150 143 136 112 110 106 e Throws Attem 279 249 247 198 180 172	Dean Meminger George Thompson Butch Lee Bob Wolf Travis Diener Terry Rand Brian Brunkhorst Rube Schulz Tom Flynn Pted Dean Meminger Dwyane Wade George Thompson Bob Wolf Terry Rand Butch Lee	1969-70 1967-68 1976-77 1965-66 2003-04 1954-55 1966-67 1953-54 1964-65 1964-65 2002-03 1967-68 1965-66 1954-55 1954-55
2. 3. 4. 5. 6. 7. 8. 10. Fre 1. 2. 3. 4. 5. 6. 7.	194 178 160 150 143 136 112 110 106 e Throws Attem 279 249 247 198 180 172 162	Dean Meminger George Thompson Butch Lee Bob Wolf Travis Diener Terry Rand Brian Brunkhorst Rube Schulz Tom Flynn Dean Meminger Dwyane Wade George Thompson Bob Wolf Terry Rand Butch Lee Ric Cobb	1969-70 1967-68 1976-77 1965-66 2003-04 1954-55 1966-67 1953-54 1964-65 1969-70 2002-03 1967-68 1954-55 1976-77 1976-77 1976-89
2. 3. 4. 5. 6. 7. 8. 10. Fre (1. 2. 3. 4. 5. 6.	194 178 160 150 143 136 112 110 106 e Throws Attem 279 249 247 198 180 172	Dean Meminger George Thompson Butch Lee Bob Wolf Travis Diener Terry Rand Brian Brunkhorst Rube Schulz Tom Flynn Pted Dean Meminger Dwyane Wade George Thompson Bob Wolf Terry Rand Butch Lee	1969-70 1967-68 1976-77 1965-66 2003-04 1954-55 1966-67 1953-54 1964-65 1964-65 2002-03 1967-68 1965-66 1954-55 1954-55
2. 3. 4. 5. 6. 7. 8. 10. Fre 1. 2. 3. 4. 5. 6. 7. 8.	194 178 160 150 143 136 112 110 106 e Throws Attem 279 249 247 198 180 172 162 159	Dean Meminger George Thompson Butch Lee Bob Wolf Travis Diener Terry Rand Brian Brunkhorst Rube Schulz Tom Flynn pted Dean Meminger Dwyane Wade George Thompson Bob Wolf Terry Rand Butch Lee Ric Cobb Gene Berce	1969-70 1967-68 1976-77 1965-66 2003-04 1954-55 1966-67 1953-54 1964-65 2002-03 1967-68 1965-66 1954-55 1976-77 1968-69 1954-8
2. 3. 4. 5. 6. 7. 8. 10. Free 1. 2. 3. 4. 5. 6. 7. 8. 9. 10.	194 178 160 150 143 136 112 110 106 e Throws Attem 279 249 247 198 180 172 162 159 154 149	Dean Meminger George Thompson Butch Lee Bob Wolf Travis Diener Terry Rand Brian Brunkhorst Rube Schulz Tom Flynn Dean Meminger Dwyane Wade George Thompson Bob Wolf Terry Rand Butch Lee Ric Cobb Gene Berce Travis Diener Tom Flynn	1969-70 1967-68 1976-77 1965-66 2003-04 1954-55 1966-67 1953-54 1964-65 1964-65 1967-68 1967-68 1965-66 1954-55 1976-77 1968-69 1947-48 2003-04
2. 3. 4. 5. 6. 7. 8. 10. Free 1. 2. 3. 4. 5. 6. 7. 8. 9. 10. Free	194 178 160 150 143 136 112 110 110 106 e Throws Attem 279 249 247 198 180 172 162 159 154 149 e Throw Pct. (min	Dean Meminger George Thompson Butch Lee Bob Wolf Travis Diener Terry Rand Brian Brunkhorst Rube Schulz Tom Flynn pted Dean Meminger Dwyane Wade George Thompson Bob Wolf Terry Rand Butch Lee Ric Cobb Gene Berce Travis Diener Tom Flynn	1969-70 1967-68 1976-77 1965-66 2003-04 1954-55 1966-67 1953-54 1964-65 1969-70 2002-03 1967-68 1954-55 1976-77 1968-69 1954-55 1976-77 1968-69 1947-48 2003-04 1964-65
2. 3. 4. 5. 6. 7. 8. 10. Free 1. 2. 3. 4. 5. 6. 7. 8. 9. 10.	194 178 160 150 143 136 112 110 110 106 e Throws Attem 279 249 247 198 180 172 162 159 154 149 e Throw Pct. (min 90.5% (76-84)	Dean Meminger George Thompson Butch Lee Bob Wolf Travis Diener Terry Rand Brian Brunkhorst Rube Schulz Tom Flynn Dean Meminger Dwyane Wade George Thompson Bob Wolf Terry Rand Butch Lee Ric Cobb Gene Berce Travis Diener Tom Flynn	1969-70 1967-68 1976-77 1965-66 2003-04 1954-55 1966-67 1953-54 1964-65 1954-55 1976-77 1968-69 1947-48 2003-04 1964-65
2. 3. 4. 5. 6. 7. 8. 10. Free 1. 2. 3. 4. 5. 6. 7. 8. 9. 10. Free 1. 2. S. Free 1. 2. S. 5. 5. 5. 5. 7. 8. 5. 7. 8. 7. 8. 7. 8. 7. 8. 7. 8. 7. 8. 7. 8. 7. 8. 7. 8. 7. 8. 7. 8. 7. 8. 7. 8. 7. 8. 8. 7. 7. 8. 7. 8. 7. 8. 7. 8. 7. 8. 7. 8. 7. 8. 7. 8. 7. 8. 7. 8. 7. 8. 7. 8. 7. 8. 8. 7. 8. 7. 7. 8. 8. 7. 7. 8. 8. 7. 7. 8. 8. 7. 7. 8. 8. 7. 7. 8. 8. 8. 7. 7. 8. 8. 7. 8. 8. 8. 7. 7. 8. 8. 7. 7. 8. 8. 8. 7. 7. 7. 8. 7. 7. 8. 8. 7. 7. 7. 8. 8. 7. 7. 8. 7. 7. 7. 8. 8. 7. 7. 8. 8. 7. 7. 7. 8. 8. 7. 7. 8. 7. 7. 8. 8. 7. 7. 7. 8. 8. 7. 7. 8. 7. 8. 9. 7. 8. 8. 7. 7. 8. 8. 7. 7. 8. 8. 8. 7. 8. 7. 8. 8. 8. 9. 7. 7. 8. 8. 9. 7. 8. 8. 8. 8. 8. 9. 8. 8. 7. 8. 9. 8. 8. 9. 8. 8. 8. 9. 8. 8. 8. 8. 9. 8. 8. 8. 8. 8. 8. 8. 8. 8. 8. 8. 8. 8.	194 178 160 150 143 136 112 110 110 106 e Throws Attem 279 249 247 198 180 172 162 159 154 149 e Throw Pct. (min	Dean Meminger George Thompson Butch Lee Bob Wolf Travis Diener Terry Rand Brian Brunkhorst Rube Schulz Tom Flynn pted Dean Meminger Dwyane Wade George Thompson Bob Wolf Terry Rand Butch Lee Ric Cobb Gene Berce Travis Diener Tom Flynn h. 70 att.) Steve Novak	1969-70 1967-68 1976-77 1965-66 2003-04 1954-55 1966-67 1953-54 1964-65 1969-70 2002-03 1967-68 1954-55 1976-77 1968-69 1954-55 1976-77 1968-69 1947-48 2003-04 1964-65
2. 3. 4. 5. 6. 7. 8. 10. Free 1. 2. 3. 4. 5. 6. 7. 8. 9. 10. Free 1. 2. 3. 4. 5. 6. 7. 8. 9. 10. 7. 8. 9. 10. 7. 8. 9. 10. 7. 8. 9. 10. 7. 8. 9. 10. 7. 8. 10. 10. 10. 10. 10. 10. 10. 10. 10. 10	194 178 160 150 143 136 112 110 110 106 e Throws Attem 279 249 247 198 180 172 162 159 154 149 e Throw Pct. (min 90.5% (76-84) 88.3% (136-154)	Dean Meminger George Thompson Butch Lee Bob Wolf Travis Diener Terry Rand Brian Brunkhorst Rube Schulz Tom Flynn Dean Meminger Dwyane Wade George Thompson Bob Wolf Terry Rand Butch Lee Ric Cobb Gene Berce Travis Diener Tom Flynn n. 70 att.) Steve Novak Travis Diener Butch Lee Damon Key	1969-70 1967-68 1976-77 1965-66 2003-04 1954-55 1966-67 1953-54 1964-65 1954-55 1967-68 1954-55 1976-77 1976-77 1976-77 1976-77 2003-04 1964-65 2003-04 1964-65
2. 3. 4. 5. 6. 7. 8. 10. Free 1. 2. 3. 4. 5. 6. 7. 8. 9. 10. Free 1. 2. 3. 4. 5. 6. 7. 8. 9. 10. 5. 6. 7. 8. 9. 10. 5. 5. 5. 5. 5. 5. 5. 5. 5. 5. 5. 5. 5.	194 178 160 150 143 136 112 110 110 106 e Throws Attem 279 249 247 198 180 172 162 159 154 149 e Throw Pct. (min 90.5% (76-84) 88.3% (136-154) 87.2% (150-172) 86.9% (93-107) 81.4% (110-135)	Dean Meminger George Thompson Butch Lee Bob Wolf Travis Diener Terry Rand Brian Brunkhorst Rube Schulz Tom Flynn pted Dean Meminger Dwyane Wade George Thompson Bob Wolf Terry Rand Butch Lee Ric Cobb Gene Berce Travis Diener Tom Flynn n. 70 att.) Steve Novak Travis Diener Butch Lee Damon Key Brian Brunkhorst	1969-70 1967-68 1976-77 1965-66 2003-04 1954-55 1966-67 1953-54 1964-65 1954-55 1976-77 1968-69 1947-48 2003-04 1968-65 1947-48 2003-04 1968-65
2. 3. 4. 5. 6. 7. 8. 10. Free 1. 2. 3. 4. 5. 6. 7. 8. 9. 10. Free 1. 2. 3. 4. 5. 6. 7. 8. 9. 10. Free 1. 5. 6. 7. 8. 9. 10. 7. 8. 8. 9. 10. 7. 8. 8. 9. 10. 8. 8. 9. 10. 8. 8. 9. 10. 8. 8. 8. 10. 8. 8. 10. 8. 8. 10. 10. 10. 10. 10. 10. 10. 10. 10. 10	194 178 160 150 143 136 112 110 110 106 e Throws Attem 279 249 247 198 180 172 159 154 149 e Throw Pct. (min 90.5% (76-84) 88.3% (136-154) 87.2% (150-172) 86.9% (93-107) 81.4% (110-135) 80.3% (102-127)	Dean Meminger George Thompson Butch Lee Bob Wolf Travis Diener Terry Rand Brian Brunkhorst Rube Schulz Tom Flynn pted Dean Meminger Dwyane Wade George Thompson Bob Wolf Terry Rand Butch Lee Ric Cobb Gene Berce Travis Diener Tom Flynn n. 70 att.) Steve Novak Travis Diener Butch Lee Damon Key Brian Brunkhorst Ron Glaser	1969-70 1967-68 1976-77 1965-66 2003-04 1954-55 1966-67 1953-54 1964-65 1967-70 2002-03 1967-68 1965-66 1954-55 1976-77 1964-65 2003-04 1974-85 2003-04 1976-77 1992-93 1966-67 1966-62
2. 3. 4. 5. 6. 7. 8. 10. Fre e 1. 2. 3. 4. 5. 6. 7. 8. 9. 10. Fre e 1. 2. 3. 4. 5. 6. 7. 8. 9. 10. 7. 8. 7. 8. 7. 8. 8. 7. 8. 8. 7. 8. 7. 8. 8. 8. 9. 7. 7. 8. 8. 7. 8. 8. 7. 8. 8. 8. 7. 7. 7. 8. 8. 7. 7. 8. 8. 7. 7. 8. 8. 7. 7. 8. 8. 7. 7. 8. 8. 7. 7. 8. 8. 7. 7. 7. 8. 7. 7. 8. 8. 7. 7. 7. 8. 7. 7. 7. 8. 8. 7. 7. 8. 7. 7. 8. 8. 7. 7. 8. 7. 8. 8. 7. 7. 8. 8. 8. 7. 8. 8. 7. 7. 8. 8. 7. 8. 7. 8. 8. 7. 8. 8. 7. 8. 8. 8. 7. 8. 7. 8. 8. 7. 8. 8. 8. 8. 8. 8. 8. 8. 8. 8. 8. 8. 8.	194 178 160 150 143 136 112 110 110 106 e Throws Attem 279 249 247 198 180 172 162 159 154 149 e Throw Pct. (min 90.5% (76-84) 88.3% (136-154) 87.2% (150-172) 86.3% (102-127) 80.3% (102-127) 80.2% (85-106)	Dean Meminger George Thompson Butch Lee Bob Wolf Travis Diener Terry Rand Brian Brunkhorst Rube Schulz Tom Flynn pted Dean Meminger Dwyane Wade George Thompson Bob Wolf Terry Rand Butch Lee Ric Cobb Gene Berce Travis Diener Tom Flynn n. 70 att.) Steve Novak Travis Diener Butch Lee Damon Key Brian Brunkhorst Ron Glaser Michael Sims	1969-70 1967-68 1976-77 1965-66 2003-04 1954-55 1966-67 1953-54 1964-65 1967-68 1967-68 1967-68 1954-55 1976-77 1968-69 1947-48 2003-04 1964-65 2003-04 1947-85 2003-04 1964-65 2003-04 1976-77 1992-93 1966-67 1992-93 1966-67 1992-93
2. 3. 4. 5. 6. 7. 8. 10. Free 1. 2. 3. 4. 5. 6. 7. 8. 9. 10. Free 1. 2. 3. 4. 5. 6. 7. 8. 9. 10. Free 1. 2. 8. 9. 10. Free 1. 5. 6. 7. 8. 9. 10. 7. 8. 9. 10. 7. 8. 9. 10. 7. 8. 9. 10. 7. 8. 10. 7. 8. 10. 7. 8. 10. 7. 8. 10. 7. 8. 10. 7. 8. 10. 7. 8. 10. 7. 8. 10. 7. 8. 10. 7. 8. 10. 7. 8. 10. 7. 8. 10. 7. 8. 10. 10. 7. 8. 10. 7. 8. 10. 7. 8. 10. 8. 10. 10. 7. 8. 10. 10. 10. 10. 10. 10. 10. 10. 10. 10	194 178 160 150 143 136 112 110 106 e Throws Attem 279 249 247 198 180 172 162 159 154 149 e Throw Pct. (mir 90.5% (76-84) 88.3% (136-154) 87.2% (150-172) 86.9% (93-107) 81.4% (110-135) 80.3% (102-127) 80.2% (85-106) 78.3% (101-129)	Dean Meminger George Thompson Butch Lee Bob Wolf Travis Diener Terry Rand Brian Brunkhorst Rube Schulz Tom Flynn Dean Meminger Dwyane Wade George Thompson Bob Wolf Terry Rand Butch Lee Ric Cobb Gene Berce Travis Diener Tom Flynn n. 70 at.) Steve Novak Travis Diener Butch Lee Damon Key Brian Brunkhorst Ron Glaser Michael Sims Oluoma Nnamaka	1969-70 1967-68 1976-77 1965-66 2003-04 1954-55 1966-67 1953-54 1964-65 1954-55 1967-68 1954-55 1976-77 1968-69 1974-78 2003-04 1976-77 1992-93 1966-67 1992-93 1966-67 1986-87 2000-01
2. 3. 4. 5. 6. 7. 8. 10. Fre e 1. 2. 3. 4. 5. 6. 7. 8. 9. 10. Fre e 1. 2. 3. 4. 5. 6. 7. 8. 9. 10. 7. 8. 7. 8. 7. 8. 8. 7. 8. 8. 7. 8. 7. 8. 8. 8. 9. 7. 7. 8. 8. 7. 8. 8. 7. 8. 8. 8. 7. 7. 7. 8. 8. 7. 7. 8. 8. 7. 7. 8. 8. 7. 7. 8. 8. 7. 7. 8. 8. 7. 7. 8. 8. 7. 7. 7. 8. 7. 7. 8. 8. 7. 7. 7. 8. 7. 7. 7. 8. 8. 7. 7. 8. 7. 7. 8. 8. 7. 7. 8. 7. 8. 8. 7. 7. 8. 8. 8. 7. 8. 8. 7. 7. 8. 8. 7. 8. 7. 8. 8. 7. 8. 8. 7. 8. 8. 8. 7. 8. 7. 8. 8. 7. 8. 8. 8. 8. 8. 8. 8. 8. 8. 8. 8. 8. 8.	194 178 160 150 143 136 112 110 110 106 e Throws Attem 279 249 247 198 180 172 162 159 154 149 e Throw Pct. (min 90.5% (76-84) 88.3% (136-154) 87.2% (150-172) 86.3% (102-127) 80.3% (102-127) 80.2% (85-106)	Dean Meminger George Thompson Butch Lee Bob Wolf Travis Diener Terry Rand Brian Brunkhorst Rube Schulz Tom Flynn pted Dean Meminger Dwyane Wade George Thompson Bob Wolf Terry Rand Butch Lee Ric Cobb Gene Berce Travis Diener Tom Flynn n. 70 att.) Steve Novak Travis Diener Butch Lee Damon Key Brian Brunkhorst Ron Glaser Michael Sims	1969-70 1967-68 1976-77 1965-66 2003-04 1954-55 1966-67 1953-54 1964-65 1967-68 1967-68 1967-68 1954-55 1976-77 1968-69 1947-48 2003-04 1964-65 2003-04 1947-85 2003-04 1964-65 2003-04 1976-77 1992-93 1966-67 1992-93 1966-67 1992-93

Rel	pounds		
1.	396	Terry Rand	1954-55
2.	384	Don Kojis	1959-60
3.	372	Walt Mangham	1958-59
4.	349	John Glaser	1956-57
5.	328	Maurice Lucas	1973-74
6.	319	David Boone	1985-86
7.	297	Paul Carbins	1965-66
8.	288	Larry McNeill	1972-73
9.	281	Ric Cobb	1968-69
10.	279	Amal McCaskill	1994-95
	pounding Averag	e Dan Kalia	1959-60
1. 2.	15.4	Don Kojis Terry Rand	1959-60
3.	14.7	John Glaser	1954-55
4.	12.8	Walt Mangham	1958-57
5.	11.9	Jim Chones	1958-59
6.	11.9	Paul Carbins	1965-66
7.	10.6	David Boone	1985-86
/.	10.6	Maurice Lucas	1985-86
9.	10.5		1964-65
9. 10.	9.9	Tom Flynn	1964-65
10.	9.9	Larry McNeill	1972-75
Ass	ists		
1.	274	Tony Miller	1993-94
2.	209	Sam Worthen	1978-79
3.	187	Travis Diener	2003-04
4.	172	Aaron Hutchins	1996-97
5.	159	Lloyd Walton	1974-75
6.	158	Tony Smith	1988-89
7.	150	Kevin Johnson	1985-86
8.	145	Dwyane Wade	2002-03
9.	128	Cordell Henry	2000-01
10.	126	Glenn Rivers	1982-83
Blo	cked Shots		
1.	79	Jim McIlvaine	1992-93
2.	76	Amal McCaskill	1994-95
3.	58	Faisal Abraham	1995-96
4.	47	Dwayne Johnson	1983-84
5.	43	, Dwyane Wade	2002-03
6.	40	Walter Downing	1984-85
7.	39	Scott Merritt	2002-03
8.	32	Trevor Powell	1989-90
9.	31	Roney Eford	1994-95
10.	30	Tyrone Baldwin	1988-89
Ste	alc		
$\frac{5te}{1}$	89 89	Michael Wilson	1980-81
2.	89 77	Glenn Rivers	1980-81
3.	75	Mandy Johnson	
3. 4.	75 73	Michael Sims	1983-84 1986-87
4. 5.	73 71	Dwyane Wade	2002-03
5. 6.	62		
	62 55	Aaron Hutchins Kevin Johnson	1996-97
7.	55 52		1985-86
8. 9.	52 45	Tony Miller	1993-94 1988-89
9.	45 41	Tony Smith Mike Bargen	1988-89 1997-98
10.	41 41	Travis Diener	2003-04
	41	I I AVIS DIETIET	2003-04
1			

ALL FOR ONE.



SENIOR SEASON RECORDS

Points			
1.	689	Tony Smith	1989-90
2.	616	, Dean Meminger	1970-71
3.	586	George Thompson	1968-69
4.	578	Don Kojis	1960-61
5.	548	Oliver Lee	1980-81
6.	544	Brian Wardle	2000-01
7.	543	Bernard Toone	1978-79
8.	541	Steve Novak	2005-06
9.	534	Bob Wolf	1966-67
10.	531	Earl Tatum	1975-76
10.	551	Luir rutum	137370
Sco	ring Average		
1.	23.8	Tony Smith	1989-90
2.	21.4	Don Kojis	1960-61
3.	21.2	Dean Meminger	1970-71
4.	20.3	Terry Rand	1955-56
5.	20.2	George Thompson	1968-69
6.	19.7	Travis Diener	2004-05
7.	18.8	Brian Wardle	2000-01
8.	18.7	Bernard Toone	1978-79
9.	18.4	Bob Wolf	1966-67
10.	18.3	Earl Tatum	1975-76
Fiel	d Goals Made		
1.	241	Earl Tatum	1975-76
2.	240	Tony Smith	1989-90
3.	236	Bernard Toone	1978-79
4.	232	Oliver Lee	1980-81
	232	Don Kojis	1960-61
6.	216	Dean Meminger	1970-71
7.	206	George Thompson	1968-69
8.	205	Bob Wolf	1966-67
9.	203	Ron Glaser	1962-63
10.	201	Michael Wilson	1981-82
	d Goals Attempt		
1.	536	Don Kojis	1960-61
2.	493	Earl Tatum	1975-76
3.	485	Tony Smith	1989-90
4.	483	Bernard Toone	1978-79
5.	468	Walt Mangham	1959-60
6.	458	Oliver Lee	1980-81
7.	443	George Thompson	1968-69
8.	433	Brian Wardle	2000-01
9.	428	Dick Nixon	1962-63
10.	427	Bob Wolf	1966-67
Fiel	d Cool Det /		
1.	d Goal Pct. (min. 2 59.8% (165-276)	Jerome Whitehead	1977-78
1. 2.	59.8% (165-276)	Trevor Powell	1977-78
2. 3.	58.0% (158-272)	Ric Cobb	1990-91
э. 4.	55.7% (191-343)	Robert Jackson	2002-03
4. 5.	55.2% (137-248)	Odell Ball	1978-79
5. 6.	54.1% (164-303)	Ron Curry	1978-79
ь. 7.	54.1% (164-303) 52.8% (170-322)	Jim McIlvaine	1992-93
7. 8.	52.8% (170-322) 52.0% (180-346)	David Boone	
8. 9.			1986-87 1983-84
	51.3% (177-345)	Dwayne Johnson	
10.	50.9% (142-279)	Tyrone Baldwin	1989-90

MECONDO			
Thr	ee-Point Field Go	oals Made	
1.	121	Steve Novak	2005-06
2.	75	Robb Logterman	1993-94
3.	68	Travis Diener	2004-05
4.	67	John Cliff	1999-00
5.	65	Brian Wardle	2000-01
6.	63	Tony Miller	1994-95
7.	59	Aaron Hutchins	1997-98
8.	55	Mark Anglavar	1990-91
9.	50	Cordell Henry	2001-02
10.	46	Anthony Pieper	1996-97
Thr	ee Point Field Go	oals Attempted	
1.	259	Steve Novak	2005-06
2.	187	Tony Miller	1994-95
3.	178	John Cliff	1999-00
4.	170	Brian Wardle	2000-01
5.	168	Travis Diener	2004-05
	168	Robb Logterman	1993-94
7.	144	Aaron Hutchins	1997-98
8.	133	Cordell Henry	2001-02
9.	116	Mark Anglavar	1990-91
10.	114	Anthony Pieper	1996-97
_ .	. .		
	ee Point Field Go		
1.	47.4% (55-116)	Mark Anglavar	1990-91
2.	46.7% (121-259)	Steve Novak	2005-06
3.	46.0% (23-50)	David Diggs	2001-02
4.	44.6% (75-168)	Robb Logterman	1993-94
5.	41.4% (36-87)	Tony Smith	1989-90
6.	41.0% (59-144)	Aaron Hutchins	1997-98
7.	40.5% (68-168)	Travis Diener	2004-05
8.	40.4% (46-114)	Anthony Pieper	1996-97
9.	38.4% (33-86)	Chris Crawford	1996-97
10.	38.2% (65-170)	Brian Wardle	2000-01
F re	a Thuasua Mada		
$\frac{rre}{1.}$	e Throws Made	Deen Meminger	1070 71
1. 2.	184	Dean Meminger	1970-71
	174	George Thompson	1968-69
3.	173	Tony Smith	1989-90
4. 5.	150 136	Rube Schulz	1954-55 1958-59
5. 6.		Mike Morgan	1958-59
о. 7.	132 131	Terry Rand Butch Lee	1955-56
7. 8.	129	Brian Wardle	2000-01
8. 9.	125	Robert Jackson	2000-01
9. 10.	127	Travis Diener	2002-03
10.	124	Brad Luchini	1967-68
	124	Bob Wolf	1966-67
	124		1900-07
Fre	e Throws Attemp	oted	
1.	250	Dean Meminger	1970-71
2.	240	George Thompson	1968-69
3.	206	Mike Moran	1958-59
4.	205	Terry Rand	1955-56
5.	203	Rube Schulz	1954-55
6.	202	Tony Smith	1989-90
7.	174	Don Kojis	1960-61
8.	172	Bob Wolf	1966-67
9.	166	Ric Cobb	1969-70
10.	164	Jim McIlvaine	1993-94
Fre	e Throw Pct. (min	. 70 att.)	
1.	87.9% (131-149)	Butch Lee	1977-78
2.	86.3% (107-124)	Brad Luchini	1967-68
3.	85.6% (173-202)	Tony Smith	1989-90
4.	83.8% (129-154)	Brian Wardle	2000-01
	83.8% (124-148)	Travis Diener	2004-05
6.	83.0% (88-106)	Cordell Henry	2001-02
7.	81.6% (101-124)	David Boone	1986-87
8.	81.0% (85-105)	Brian Brunkhorst	1967-68
9.	80.2% (105-131)	Terry Trotter	1985-86
10.	79.8% (91-114)	Pat Foley	1987-88

Reb	ounds		
1.	462	Don Kojis	1960-61
2.	341	Walt Mangham	1959-60
3.	314	Terry Rand	1955-56
4.	273	Jim McIlvaine	1993-94
5.	269	Robert Byrd	1979-80
6.	266	Amal McCaskill	1995-96
0.	266	Bo Ellis	1976-77
7.	264	Ric Cobb	1969-70
7. 8.	262	Marcus Jackson	2004-05
о. 9.	260	Damon Key	1993-94
9.	200	Damon Key	1993-94
Reb	ounding Average		
1.	17.1	Don Kojis	1960-61
2.	13.7	Walt Mangham	1959-60
3.	13.0	Terry Rand	1955-56
4.	10.1	John Glaser	1957-58
. 5.	10.0	Robert Byrd	1979-80
5. 6.	9.0	Tom Flynn	
			1965-66
7.	8.9	Gary Brell	1970-71
~	8.9	Amal McCaskill	1995-96
9.	8.8	David Boone	1986-87
	8.8	Dave Erickson	1962-63
Assi	icte		
1.	248	Tony Miller	1994-95
2.	183	Lloyd Walton	1975-76
3.	175	Sam Worthen	1979-80
3. 4.	167	Tony Smith	1989-90
4. 5.	160	Travis Diener	2004-05
5. 6.	144		
		Jim Boylan	1977-78
7.	143	Mark Anglavar	1990-91
8.	137	Butch Lee	1977-78
9.	123	Michael Wilson	1981-82
10.	122	Allie McGuire	1972-73
Blog	ked Shots		
1.	142	Jim McIlvaine	1993-94
2.	84	Faisal Abraham	1996-97
3.	55	Amal McCaskill	1995-96
4.	40	Marcus Jackson	2004-05
4	0	Walter Downing	1985-86
- 6.	37	Mike Bargen	1998-99
0. 7.	32	Richard Shaw	1997-98
7. 8.	27	Abel Joseph	1997-98
9.	24 24	Tyrone Baldwin Terrell Schlundt	1989-90
	24	Terrell Schlundt	1982-83
Stea	als		
1.	87	Mandy Johnson	1984-85
2.	65	Michael Wilson	1981-82
3.	53	Tony Smith	1989-90
4.	52	Tony Miller	1994-95
5.	47	Kerry Trotter	1985-86
6.	41	Marcus West	1997-98
0. 7.	40	Ron Curry	1992-93
7. 8.	38	Michael Sims	1992-93
5.	38	Sam Worthen	1979-80
10.	36	Mike Bargen	1979-80
10.	36	Artie Green	1998-99
	50		100-01

ALL-TIME CONFERENCE HONORS/RECORDS

Midwestern Collegiate Conference 1989-90 to 1990-91

1989-90, 9-5, third place

Trevor Powell Tony Smith

All-MCC Second Team All-MCC First Team

1990-91, 7-7, fifth place (tie)

Damon Key MCC All-Newcomer Team

Great Midwest Conference 1991-92 to 1994-95

1991-92, 5-5, third place Ron Curry Damon Key **Tony Miller**

1992-93, 6-4, third place Ron Curry **Roney Eford**

> Damon Key Tony Miller Kevin O'Neill

1993-94, 10-2, first place Abel Joseph Damon Key Jim McIlvaine

Tony Miller Kevin O'Neill 1994-95, 7-5, third place **Roney Eford Tony Miller**

All-Great Midwest Second Team All-Great Midwest Second Team Great Midwest All-Newcomer Team

All-Great Midwest First Team Great Midwest Newcomer of the Year Great Midwest All-Newcomer Team All-Great Midwest Second Team All-Great Midwest Second Team Ray Meyer Co-Coach of the Year

Great Midwest All-Academic Team All-Great Midwest Second Team Great Midwest Player of the Year All-Great Midwest First Team All-Great Midwest Second Team Ray Meyer Coach of the Year

All-Great Midwest Second Team All-Great Midwest Second Team

Conference USA 1995-96 - 2004-05

1995-96, 8-4, third place;	C-USA Tournament Runners-Up
Amal McCaskill	All C-USA Second Team
Aaron Hutchins	All C-USA Honorable Mention
	C-USA All-Tournament Team
Anthony Pieper	C-USA All-Tournament Team
1996-97, 9-5, fifth place, C	-USA Tournament Champions
Chris Crawford	All C-USA Third Team
	C-USA All-Tournament Team
Aaron Hutchins	All C-USA Second Team
	C-USA All-Tournament Team
	C-USA Tournament MVP
Bart Miller	C-USA Commissioner's Academic Medal
John Polonowski	C-USA Commissioner's Honor Roll

1997-98, 8-8, seventh place

Aaron Hutchins Bart Miller John Polonowski Brian Wardle

All C-USA Second Team C-USA Commissioner's Academic Medal C-USA Commissioner's Honor Roll C-USA Sixth Man of the Year C-USA All-Freshmen Team

1998-99, 6-10, 10th place

Bart Miller	C-USA Commissioner'sAcademic Medal
David Diggs	C-USA Commissioner's Honor Roll
Pat Duffy	C-USA Commissioner's Honor Roll
John Polonowski	C-USA Commissioner's Honor Roll

1999-00, 8-8, 4th place American Divsion

Brian Wardle	All C-USA Second Team
Bart Miller	C-USA Men's Basketball Scholar-Athlete of the Year
	C-USA Commissioner's Academic Medal
David Diggs	C-USA Commissioner's Honor Roll

2000-01, 9-7, 3rd place American Division

Brian Wardle	All C-USA First Team
Cordell Henry	All C-USA Third Team
Odartey Blankson	C-USA All-Freshman Team
Brian Barone	C-USA Commissioner's Honor Roll
David Diggs	C-USA Commissioner's Honor Roll
Pat Duffy	C-USA Commissioner's Honor Roll

2001-02, 13-3, 2nd place American Division

Dwyane Wade	All C-USA First Team
Cordell Henry	All C-USA Second Team
	C-USA All-Tournament Team
Travis Diener	C-USA All-Freshman Team
David Diggs	C-USA Commissioner's Honor Roll
Tom Crean	Ray Meyer Coach of the Year

2002-03, 14-2, 1st place American Division • C-USA Regular-Season Champions

Dwyane Wade

Travis Diener **Robert Jackson** Steve Novak

Tom Crean

C-USA Player of the Year C-USA Defensive Player of the Year All C-USA First Team All C-USA Second Team All C-USA Second Team C-USA All-Freshman Team C-USA Sixth Man of the Year Ray Meyer Coach of the Year

2003-04, 8-8, 8th place **Travis Diener** Dameon Mason

All C-USA First Team C-USA All-Freshman Team

2004-05, 7-9, 9th place **Travis Diener**

All C-USA First Team

BIG EAST 2005-06 - Present

2005-06, 10-4, 4th place **Dominic James**

> lerel McNeal Steve Novak

2006-07, 10-6, 6th place Dominic James Jerel McNeal

> **Tommy Brice** David Cubillan Mike Kinsella

BIG EAST Rookie of the Year BIG EAST All-Rookie Team **BIG FAST Honorable Mention BIG EAST Academic All-Star BIG EAST All-Rookie Team BIG EAST First Team BIG EAST Academic All-Star**

BIG FAST First Team BIG EAST Defensive Player of the Year **BIG FAST Second Team BIG EAST Academic All-Star BIG FAST Academic All-Star BIG EAST Academic All-Star**



BRADLEY CENTER TEAM RECORDS

Marquette

Marquette	
Points	
105 vs. Grambling	Dec. 28, 2002
105 vs. Delaware State	Jan. 20, 1993
104 vs. Prairie View A&M	Dec. 6, 1996
Field Goals Made	
40 vs. Eastern Illinois	Nov. 26, 2002
39 vs. Grambling	Dec. 28, 2002
37 vs. Prairie View A&M	Dec. 6, 1996
37 vs. Illinois-Chicago	Jan. 15, 1996
36 vs. Lewis	Dec. 28, 2005
36 vs. South Dakota State	Dec. 3, 2005
36 vs. IPFW	Jan. 2, 2005
36 vs. Appalation State	Dec. 7, 2002
36 vs. Dayton	Dec. 21, 1997
36 vs. Northwestern	Dec. 3, 1994
36 vs. Dayton	Jan. 6, 1993
36 vs. Prairie View A&M	Nov. 22, 1991
36 vs. Loyola (III.) (OT)	Feb. 28, 1989
36 vs. Dayton	Jan. 14, 1989
Field Cools Attomated	
Field Goals Attempted	D 10, 1000
77 vs. Prairie View A&M 76 vs. Memphis	Dec.19, 1990
	March 4, 1995
76 vs. Northwestern	Dec. 3, 1994
Field Gool Percentage	
Field Goal Percentage	lan 14 1080
65.5% (36-55)vs. Dayton 65.0% (39-60)vs. Grambling	Jan. 14, 1989
64.0% (32-50)vs. Maryland-Baltimore County	Dec. 28, 2002
64.0% (52-50)vs. Maryland-Baltimore County	Feb. 23, 1989
Three-Point Field Goals Made	
15 vs. Fairleigh Dickinson	Dec. 6, 1994
	Dec. 0, 1994
Three Doint Field Cools Attempted	
Three-Point Field Goals Attempted	D C 1004
31 vs. Fairleigh Dickinson	Dec. 6, 1994
Thuse Deint Field Coal Deventees	
Three-Point Field Goal Percentage	1 27 2004
80.0% (12-15) vs. Tulane	Jan. 27, 2001
70.0% (7-10) vs. Rice	Dec. 2, 1988
Free Throws Made	
	Nov. 21, 2002
35 vs. Savannah St.	Nov. 21, 2003
35 vs. Memphis 33 vs. UAB	Jan. 23, 1993 Mar. 1, 2003
33 vs. Chicago State	Nov.18, 2001
33 vs. Notre Dame	Dec. 9, 1989
	5001 5) 1505
Free Throws Attempted	
50 vs. Savannah St.	Nov. 21, 2003
47 vs. Northern Illinois	Nov. 28, 1991
46 vs. Chicago State	Nov. 18, 2001
Free Throw Percentage	
97.2% (35-36) vs. Memphis	Jan. 23, 1993
Rebounds	
63 vs. Wisconsin	Dec. 31, 1994
60 vs. Morgan State	Dec. 31, 1989
59 vs. Chicago State	Nov. 18, 2001
Assists	
29 vs. Grambling	Dec. 28, 2002
27 vs. DePaul	March 6, 1993
27 vs. Dayton	Jan. 6, 1993
Blocked Shots	
16 vs. Butler	March 2, 1991
Steals	
18 vs. Prairie View A&M	Dec. 6, 1996
17 vs. Texas Southern	Nov. 30, 2001

Opponents	
Points	
98 Xavier (Ohio)	Jan. 19, 1991
96 Virginia (OT)	Feb. 3, 1990
Field Goals Made	
37 Cincinnati (2OT)	Feb. 13, 1994
Field Goals Attempted	
87 Cincinnati (2OT)	Feb. 13, 1994
Field Cool Devecutors	
Field Goal Percentage	March 21, 1002
62.5% (30-48) Georgia Tech vs. USC	March 21, 1992
Three-Point Field Goals Made	
16 Memphis	Feb. 14, 2004
Three-Point Field Goals Attempted	
33 Houston	Mar. 2, 2005
33 Florida A&M	Dec. 22, 2003
Three-Point Field Goal Percentage	
88.9% (8-9) Memphis	Jan. 5, 1994
Free Throws Made	
35 Butler	Feb. 2, 1991
35 Maryland-Baltimore County	Feb. 23, 1989
	100120, 1000
Free Throws Attempted	
40 Detroit-Mercy vs. Texas Southern	Dec. 4, 1994
Free Throw Percentage	
100.0% (12-12) Wisconsin	Dec. 4, 1990
100.0% (11-11) Notre Dame	Dec. 8, 1989
Deheunde	
Rebounds 54 Wisconsin	Dec. 31, 1994
	Dec. 51, 1994
Assists	
27 Georgia Tech vs. USC	March 21, 1992
Blocked Shots	
18 Cincinnati	Jan. 7, 2006
Steals	
19 UAB	Jan. 15, 2002
18 Louisville vs. Tulsa	March 15, 1996

19 18 Louisville vs. Tulsa 18 Northeastern Illinois


Dec. 9, 1992



Marquette matched a Bradley Center record when they scored 105 points against Grambling during the 2002-03 campaign.

BRADLEY CENTER INDIVIDUAL RECORDS

Marquette	
Points 43 Tony Smith vs. Butler 41 Steve Novak vs. Connecticut	March 3, 1990 Jan. 3, 2006
Field Goals Made 15 Tony Smith vs. Butler	March 3, 1990
Field Goals Attempted 27 Tony Smith vs. Butler	March 3, 1990
Field Goal Percentage* 90.9% (10-11) Trevor Powell vs. Chicago State	Dec. 20, 1989
 Three-Point Field Goals Made Travis Diener vs. Nebraska Anthony Pieper vs. Morgan State 	Dec. 21, 2004 Jan. 2, 1996
Three-Point Field Goal Attempts 14 Aaron Hutchins vs. Maine	Feb. 5, 1997
Three-Point Field Goal Percentage# 100.0% (5-5) Brian Wardle vs. UNC Charlotte 100.0% (5-5) Anthony Pieper vs. Cincinnati 100.0% (5-5) Aaron Hutchins vs. Prairie View A&M	Jan. 19, 2000 Feb. 27, 1997 Dec. 6, 1996
Free Throws Made 16 Brian Wardle vs. UNC Charlotte	Feb. 13, 1999
Free Throw Attempts 17 Jim McIlvaine vs. DePaul	Feb. 27, 1994
Free Throw Percentage& 100.0% (16-16) Brian Wardle vs. Charlotte 100.0% (13-13) Jarrod Lovette vs. Louisville (OT) 100.0% (12-12) Steve Novak vs. Houston 100.0% (12-12) Damon Key vs. Mississippi Valley State 100.0% (11-11) Steve Novak vs. Connecticut	Feb. 13, 1999 Feb. 20, 1997 Mar. 2, 2005 Dec. 17, 1991 Jan. 3, 2006
Rebounds 19 Amal McCaskill vs. WisMilwaukee 19 Ron Curry vs. Saint Louis	Nov. 26, 1995 Feb. 22, 1992
Assists 17 Tony Miller vs. Memphis	March 4, 1995
Blocked Shots 13 Jim McIlvaine vs. Northeastern Illinois	Dec. 9, 1992
Steals 7 Dwayne Wade vs. DePaul 7 Aaron Hutchins vs. Appalachian State 7 Aaron Hutchins vs. WisMilwaukee *min. 10 FGA #min. 5 3FGA &min. 10 FTA	Jan. 25, 2003 Dec. 19, 1996 Nov. 24, 1996



Opponents

Points	
41 Tony Tolbert (Detroit-Mercy) vs. WisGreen Bay (OT)	Dec. 3, 1993
Field Goals Made	
16 Tony Tolbert (Detroit-Mercy) vs. WisGreen Bay (OT)	Dec. 3, 1993
Field Goals Attempted 33 Tony Tolbert (Detroit-Mercy) vs. WisGreen Bay (OT)	Dec. 3, 1993
Field Goal Percentage* 90.9% (10-11) Oliver Miller (Arkansas) vs. Murray State	March 19, 1992
Three-Point Field Goals Made	
 Andre Owens (Houston) Jeremy Brown (Idaho State) vs. Coppin State 19 different players 	Mar. 2, 2005 Nov. 23, 2002
Three-Point Field Goals Attempted	
 Demon Brown (Charlotte) Chris Funchess (Loyola, Ill.) 	Feb. 20, 2003 Feb. 28, 1989
Three-Point Field Goal Percentage#	
100.0% (5-5) Matt McCraw (Air Force) 85.7% (6-7) Brian Earl (Princeton)	Nov. 16, 2004 Dec. 7, 1996
Free Throws Made	
15 Chad Angeli (WisMilwaukee)	Dec. 8, 1998
Free Throws Attempted	
18 Chad Angeli (WisMilwaukee)	Dec. 8, 1998
Free Throw Percentage&	
100.0%(10-10) Jeff Parris (Cal State Northridge) 100.0% (10-10) Alphonso Ford (Mississippi Valley State)	Dec. 2, 2000 Dec. 7, 1990
Rebounds	
24 Aaron Johnson (Penn State) vs. Western Carolina	Nov. 15, 2004
 Scott Henry (Idaho State) vs. Texas San-Antonio Michael Ruffin (Tulsa) 	Nov. 22, 2002 Dec. 5, 1998
Assists	
13 Negele Knight (Dayton)	Jan. 14, 1989
Blocked Shots	
10 Eric Hicks (Cincinnati)	Jan. 7, 2006
Steals	
7 Ramone Jones (Maine)	Feb. 5, 1997
 Antoine Brockington (Coppin State) Phillip Allen (North Carolina A&T) vs. TCU 	Dec. 6, 1995 Dec. 5, 1992
*min. 10 FGA	Dec. 5, 1552
#min. 5 3FGA	

&min. 10 FTA

- 198
- 100

LLFOROR

MEDIA INFORMATION

MARQUETTE MEDIA RELATIONS

Credentials: Working media in need of credentials for Marquette home games should contact the Athletics Media Relations Office. Credential requests must be received at least 24 hours in advance of the game, and may be made via fax (414.288.6519)or email (scott.kuykendall@marquette.edu).

Credentials will be held at the Media Entrance (Arena Control at the Bradley Center) for pick up on the day of the game approximately two hours prior to tip-off.

Credentials are for WORKING MEDIA ONLY and will be allocated with the appropriate work space in the media seating areas according to the following priority:

- 1. Originating radio and television outlets;
- 2. Daily newspapers providing regular coverage of Marquette and its opponent;
- 3. National news agencies servicing the print and electronic media;
- 4. Radio and television outlets providing regular coverage of Marquette and its opponent;
- 5. National or regional print and electronic media:
- 6. Officially-sanctioned student media, specialty publications and broadcast publications of Marquette and its opponents;
- 7. Other types of print and electronic media.

Parking: Parking is not available to home and visiting members of the media. There are several parking structures available within walking distance of the Bradley Center.

Photographers: Photographers are limited to working in the designated areas at each baseline, unless other arrangements have been made with the Athletics Media Relations Office.

Radio & TV: All requests for broadcasting a Marquette game from the Bradley Center must be made through Scott Kuykendall, Assistant Athletic Director. Two analog and one ISDN line are available on a courtesy basis for visiting radio.

Postgame: Per BIG EAST Conference policy, the head coaches for both teams will be made available to the media in the interview room. The order of appearance will be determined by postgame radio/television commitments of the coaches.

The Marguette locker room is closed to all members of the media. Marquette players that are requested by the media will be brought to the interview room. The Bradley Center press room is located in the west corridor on the floor level of the arena.

Game Services: The Marquette Athletics Media Relations Office will provide game programs, notes, statistics and media guides for both teams prior to each home game. An NCAA box score, play-by-play and shot chart will be made available at halftime and post game. Television monitors displaying in-game statistics are available and located along press row.

Telephones: A limited number of telephones for media to use are available in the press room on a first-come, first-serve basis. Media requiring personal phone service should contact the Bradley Center (414.227.0794).

Internet Services: Marquette University's athletic website is designed and hosted by CSTV's College Sports Online. Located at www.gomarquette.com, the site contains updated game notes, statistics, box scores and other helpful information related to Marquette basketball. A PDF version of the 2007-08 media guide is also available on-line.

Interview Policy: All requests for interviews with Marquette head coach Tom Crean or players on non-game days should be made a minimum of one day in advance and directed through Scott Kuykendall (414-288-4794). Coach Crean and selected player(s) are available to the media on the day prior to each game.

The Athletics Media Mailing Address: Relations Office is located on the second floor of the Al McGuire Center and the mailing address is:

Athletics Media Relations Al McGuire Center P.O. Box 1881 Milwaukee, WI 53201

Marguette Athletic Media Relations

Scott Kuykendall

Assistant AD/Media Relations (414) 288-4794 scott.kuykendall@marquette.edu



Amy Ufnowski

Assistant Director, Media Relations (414) 288-7419 amy.ufnowski@marquette.edu



Luke LeNoble

Assistant Director, Media Relations (414) 288-6980 llenoble@gmail.com

Megan Miller

Media Relations Assistant (414) 288-7447 megan.e.miller@marquette.edu



Student Assistants

David Kennison Andrew Metz David Sim Michael Wittliff

david.kennison@mu.edu andrew.metz@mu.edu david.sim@mu.edu michael.wittliff@mu.edu

Shipping Address: Al McGuire Center 770 N. 12th Street Milwaukee, Wisconsin 53233

Phone: (414) 288-7447 Fax: (414) 288-6519 Website: www.gomarquette.com



MARQUETTE RADIO NETWORK

From Northern Wisconsin to Illinois, Marquette basketball fans can listen to all the team's games on the Marquette Radio Network. Steve "The Homer" True partners with former Marquette great Jim McIlvaine on all Golden Eagles broadcasts.

Kent Sommerfeld is in his 17th season as Director of the Marquette Basketball Radio Network.

In 2007-08, Marquette basketball can be heard on the following stations:

Flagship: ESPN Radio 1510 AM/1290 AM (Milwaukee)

Fox Sports Radio 100.5 FM (Madison, Wis.) WDUZ 107.5 FM (Green Bay, Wis.) WXCO 1230 AM (Wausau, Wis.) WPJP 100.1 FM (Port Washington, Wis.) WFHR 1230 AM (Wisconsin Rapids, Wis.) ESPN Radio 1380 AM (Rockford, III.) WSCO 1570 AM (Appleton, Wis.) WOMT 1240 AM (Manitowoc, Wis.) WPRN 1600 AM (Ripon, Wis.) WDLB 1450 AM (Marshfield, Wis.) WKBV 1490 AM (Richmond, Ind.)

MEDIA COVERING MARQUETTE

Wire Service

Associated Press

111 E. Wisconsin Ave., Milwaukee, WI 53202 (414.225.3580; Fax: 414.225.3599; email: apmlw@ap.org). Chris Jenkins, Sports Editor; Dave DeGrace, Editorial Assistant; Colin Fly, Writer.

Newspapers

Milwaukee Journal Sentinel 333 W. State Street, Milwaukee, WI 53201 (414.224.2310; Fax: 414.224.2049; email: jssports@journalsentinel.com). Garry D. Howard, Sports Editor; Todd Rosiak, Marquette Beat Writer; Michael Hunt, Columnist, Bob Wolfley, TV & Radio Columnist.

Racine Journal Times

212 4th Street, Racine, WI 53403 (262.631.1750; Fax: 262.631.1780). Susan Shemanske, Sports Editor; Jerry Karpowicz, Marquette Beat Writer; Gery Woelfel, Columnist.

Appleton Post Crescent

P.O. Box 59, Appleton, WI 54912 (920.993.1000 ext. 230; Fax: 920.733.1945; email: pcsports@postcrescent.com). Brad Zimanek, Sports Editor; Ben Wideman, Marquette Beat Writer.

Marquette Tribune

Johnston Hall, Room 009, P.O. Box 1881, Milwaukee, WI 53201 (414.288.5603). Steve Yanda, Sports Editor/Marquette Beat Writer; John Borneman, Asst. Sports Editor.

Television

WTMJ 4 (NBC)

720 E. Capitol Drive, Milwaukee, WI 53201 (414.967.5399; Fax: 414.967.5466). Rick Rietbrock, Executive Producer; Lance Allen, Sports Director; Rod Burks, Anchor.

WITI 6 (FOX)

9001 N. Green Bay Road, Milwaukee, WI 53209 (414.586.2181; Fax: 414.586.2141). Tom Pipines, Sports Director/Anchor; Tim Van Vooren, Anchor.

WISN 12 (ABC)

759 N. 19th Street, Milwaukee, WI 53233 (414.937.3337; Fax: 414.342.7505). Dan Needles, Sports Director/Anchor; Andy Kendeigh, Anchor; Stephanie Sutton; Anchor.

WDJT 58 (CBS)

809 S. 60th Street, Milwaukee, WI 53214 (414.607.8127; Fax: 414.777.5802). Rock Rote, Sports Director/Anchor; Matt Engel, Anchor.

Radio

ESPN Radio 1510 Days/1290 Nights 770 N. Jefferson St., Milwaukee, WI 53202 (800.990.3776; Fax: 414.291.3776). C.J. Knee, Executive Producer/Operations Manager; Steve Haywood, Host; Bill Johnson, Host; Steve True, Host; John Babalola, Producer; Erich Dochterman, Producer; Kyndra de St. Aubin, Reporter.

WISN 1130 AM 12100 Howard Ave., Greenfield, WI 53220



Jim McIlvaine & Steve "The Homer" True

(414.944.5432; Fax: 414.944.5484).

WTMJ 620 AM

720 E. Capitol Drive, Milwaukee, WI 53201 (414.967.5310; Fax: 414.967.5561). Bill Michaels, Sports Director/Host; Todd Welter, Producer.

WSSP 1250 AM

11800 W. Grange Ave., Hales Corners, WI 53130 (414.529.1250). Ryan Maguire, Program Director; Doug Russell, Host; Mike Wickett, Host; Macus Brody, Producer; Steve Pfifer, Host; Cliff Saunders, Host; Garry Ellerson, Host; Josh Vernier, Producer.

Internet

MarquetteHoops.com (Scout Network) 611 N. Broadway, Suite 412, Milwaukee, WI 53202 (414-276-2601). John Dodds and Jim Ganzer, Site Administrators.

THE BRADLEY CENTER



STEVE COSTELLO President and CEO

Bradley Center – Home of the Golden Eagles

The Bradley Center, one of the premier facilities in the country, serves as home to Marquette Basketball. Opened in 1988-89, it seats 18,850 for basketball.

If you enjoy the atmosphere that surrounds college basketball, then the Bradley Center is the place for you. Since its opening, over 3.5 million fans have witnessed Marquette Basketball games and given the Blue and Gold a definite home court advantage.

The Bradley Center is a gift to the state of Wisconsin from Jane and Lloyd Pettit in memory of her late father, Harry Lynde Bradley. Bradley was co-founder and chairman of the Allen-Bradley Company. The Bradley Center is the only major, public assembly facility in North America with construction underwritten through the philanthropy of a single family.

The Bradley Center is the home of three sports teams; the Milwaukee Bucks of the NBA, the AHL's Milwaukee Admirals, and the Marquette University men's basketball team. The \$91 million structure features glass-enclosed lobbies, three concourses, movable seats and accommodates both sports and

Marquette Attendance in the Bradley Center

		Total	Average
Season	W-L	Attendance	Attendance
1988-89	10-7	203,337	11,961
1989-90	11-5	213,088	13,318
1990-91	8-7	201,495	13,433
1991-92	13-5	227,037	12,613
1992-93	13-3	215,089	13,443
1993-94	13-3	229,562	14,347
1994-95	12-6	225,396	13,258
1995-96	14-0	167,105	11,936
1996-97	12-4	195,961	12,247
1997-98	13-5	207,150	11,508
1998-99	10-5	182,176	12,145
1999-00	11-3	159,528	9,971
2000-01	10-5	170,397	11,360
2001-02	15-0	191,650	12,777
2002-03	15-1	248,851	15,553
2003-04	15-3	275,241	15,291
2004-05	15-6	251,274	11,965
2005-06	14-2	223,983	13,999
2006-07	16-4	306,893	14,345
TOTALS	240-74	4,085,213	13,010

non-sports events, such as concerts, ice shows, family entertainment and even motor sports events.

Bradley Center patrons won't miss a moment of action with the Center's use of state-of-the art video technology. In September, 1995, the Bradley Center unveiled a new Sony Jumbo Tron large screen video display system. The four-sided Jumbo Tron is the largest center-hung system in North America. Supplementing the scoreboard are two 14foot by 10-foot videowalls that are used during events for replays and split-screen action. In addition, there are over 120 video monitors located throughout the center.

The Bradley Center Video Suite/Press Box, located on the west side of the Suite Concourse, contains the production facilities for the Center's video and audio systems. The video system receives signals from multiple,

high-resolution CCD cameras placed in various locations in the Center. The Bradley Center sound system is capable of delivering 100 decibels to all areas of the arena. It features distributed speaker clusters suspended 85 feet over the seating area and floor.

Top 10 Marquette Crowds in the Bradley Center

Attendance		Opponent	Date	Result
1.	19,021	Pittsburgh	Mar. 3, 2007	W, 75-71
2.	19,020	Wisconsin	Dec. 9, 2006	L, 70-66
3.	19,007	Pittsburgh	Feb. 18, 2006	W, 84-82
4.	18,874	Notre Dame	Jan. 20, 2006	W, 67-65
5.	18,850	Louisville	Feb. 15, 2003	L, 70-73
6.	18,790	Cincinnati	Mar. 1, 2003	W, 70-61
7.	18,920	Providence	Feb. 3 <i>,</i> 2007	W, 69-62
8.	18,904	Louisville	Feb. 17, 2007	L, 62-59
9.	18,788	DePaul	Mar. 1, 2002	W, 72-53
10.	18.753	Louisville	Feb. 16. 2002	W. 75-63

Bradley Center Facts

- The Bradley Center hosts approximately 200 events a year. Nearly 60-percent are sporting events that feature the facility's three home athletic teams.
- In addition to serving as an outstanding venuefor athletics, the Bradley Center has hosted concerts featuring the world of entertainment's biggest names including Bruce Springsteen, Garth Brooks, The Rolling Stones, U2, Eric Clapton, Janet Jackson, Paul McCartney, Elton John, The Dave Matthews Band, John Mellencamp and WWE.
- Marquette's first game at the Bradley Center took place on Dec. 2, 1988, when it recorded a 76-60 win over Rice.
- The largest crowd for a regular-season Marquette game was on March 3, 2007, when 19,021 saw Marquette defeat Pittsburgh, 75-71. It was also the largest crowd to witness a college basketball game in Wisconsin. Four of the top 10 marks in school history occured in 2006-07.
- In addition to regular-season games, Marquette also has hosted postseason competition at the



Bradley Center. The Golden Eagles have a 5-1 record in National Invitation Tournament (NIT) games in the Bradley Center.

 Marquette has hosted the first and second rounds of the NCAA Men's Basketball Championship four times; in 1992, 1996, 1999, and 2004.

Directions to Bradley Center

Bradley Center (BC) Parking Structure - 1030 North Sixth Street.

The Bradley Center Parking Structure is adjacent to the Bradley Center.

Madison / Points West:

Take I-94 east to the Civic Center/J. Lovell exit (Exit #1-H); travel 3 blocks north on J. Lovell to Wells Street; turn right on Wells to 6th Street; turn left on 6th; travel 2 1/2 blocks. BC Parking Structure is located to your right.

Chicago / Points South:

Take I-94 north to I-43 north; travel north on I-43 to the Civic Center / Kilbourn Avenue tunnel exit (Exit #72-C). At the first traffic light, turn left onto 6th Street; travel 2 blocks. BC Parking Structure is located to your right.

Green Bay / Points North:

Take I-43 south to the 4th and Broadway exit (Exit #73-A); follow left lane to 4th Street / Civic Center exit; exit curves down to the right; turn right at the traffic light (Juneau Avenue) to 5th Street; turn left on 5th which curves into Highland. Entrance to the BC Parking Structure is located to your left.



TOM CREAN SUMMER CAMPS

The Tom Crean/Marquette Basketball Day Camp for Boys has established itself as one of the most popular and enriching camps in the country. Last summer, over 2,000 campers attended four sold-out sessions and came away with better basketball skills while making friends and having fun in the process.

Next summer, the Camp continues with three outstanding weeks of great basketball instruction from the Marquette coaching staff, Golden Eagle players and special guests. For more information on the Tom Crean/Marquette Basketball Day Camp for Boys, call (414) 288-7130.









2008 Camp Dates June 16-20 June 23-27 July 14-18










scott|christopherson Freshman 6-3 | 200

Guard LaCrosse, WI LaCrosse Aquinas HS



dan fitzgerald

Senior 6-9 | 220 Forward St. Paul. MN St. Thomas HS/Tulane



jerel mcneal





ousmane barro Senior 6-10 | 235 Forward Dakar, Senegal Chicago Julian HS



dominic james

Junior 5-11 | 185 Guard Richmond, IN Richmond HS




david|cubillan Sophomore 6-0 | 175 Guard Mara Caibo, Venezuela St. Benedict's Prep



wesley|matthews





tommy|brice Senior 5-11 | 175 Guard Bloomingdale, IL Lake Park, HS



maurice acker

Sophomore 5-8 | 165 2 Guard Hazelcrest, IL Hillcrest HS/Ball State



dwight|burke

Junior 6-8 | 250 Forward Brooklyn, NY St. Benedict's Prep



lazar hayward Sophomore 6-6 | 225 いん Forward Buffalo, NY Notre Dame Prep



tom crean Head Coach Ninth Season




patrick|hazel

Freshman 6-7 | 220




Queens, NY Blair Academy



lawrence|blackledge

Senior 6-8 | 185 Forward Carbondale. IL Carbondale HS/Southwestern IL Coll.



trevor mbakwe

Freshman 6-7 | 240 Forward St. Paul, MN St. Bernard's HS

Pronunciation Guide

Dominic James David Cubillan

Jerel McNeal Lazar Hayward **Trevor Mbakwe Ousmane Barro**